



LOGAN WILSON, LB Cincinnati Bengals, Super Bowl LVI



MARCUS EPPS, S Philadelphia Eagles, Super Bowl LVII Las Vegas Raiders, 2023

JOSH ALLEN, QB Cover of Madden '24 **BUFFALO BILLS**

Wyoming's Highest NFL Draft Pick in History — No. 7 Overall in 2018 NFL Draft

CURRENT ROWBOYS

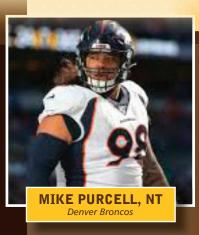


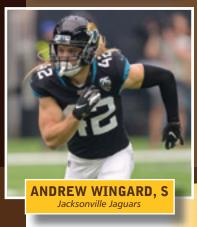


CHAD MUMA. LB Jacksonville Jaguars

Josh Allen, QB, Buffalo Bills Marcus Epps, S, Las Vegas Raiders Tashaun Gipson, S, San Francisco 49ers Carl Granderson, DE, New Orleans Saints Tyler Hall, CB, Las Vegas Raiders

Chad Muma, LB, Jacksonville Jaguars Mike Purcell, NT, Denver Broncos Logan Wilson, LB, Cincinnati Bengals **Andrew Wingard, S**, Jacksonville Jaguars







Mick and Susie McMurry High Altitude Performance Center Featured on Cover of Athletics Administration Magazine

One of the premier college athletics facilities in the country, the Mick and Susie McMurry High Altitude Performance Center was featured on the cover of the March 2019 issue of Athletics Administration Magazine, the official magazine of the National Association of Collegiate Directors of Athletics.

Wyoming's \$44 million state-of-the-art Mick and Susie McMurry High Altitude Performance Center opened in August

2018. The new facility, located at the north end of War Memorial Stadium, expanded the original Rochelle Athletics Center by 71,000 square feet to a total of 118,000 square feet.

LUNIEN13	
THE WYOMING WAY1-	47
2023 SEASON OUTLOO	K
Season Outlook49-	50
Cowboys by Position51-	55
2023 Rosters 56-	60
Personnel Picture61-	66
COWBOY COACHES	
Head Coach Craig Bohl 67-	71
Assistant Coaches72-	
Administrative Staff84-	85
Support Staff	86
Graduate Assistants	87
Cowboy Coaches Records	88
THE COWBOYS	
Biographical Sketches	50
THE OPPONENTS	
The Opponents	5/1
Series Records	
2022 SEASON IN REVIEW	
2022 Statistics 170-1	
Game-by-Game 179-1	വ
	91
RECORDS & HISTORY	91
RECORDS & HISTORY UW's NCAA Records193-1	94
RECORDS & HISTORY UW's NCAA Records	94 04
RECORDS & HISTORY UW's NCAA Records 193-1 Top 10 All-Time 195-2 Year-by-Year Leaders 205-2	94 04 06
RECORDS & HISTORY UW's NCAA Records	94 04 06 07
RECORDS & HISTORY UW's NCAA Records 193-1 Top 10 All-Time 195-2 Year-by-Year Leaders 205-2 Team Records 2 All-Time Scores 208-2	94 04 06 07
RECORDS & HISTORY UW's NCAA Records 193-1 Top 10 All-Time 195-2 Year-by-Year Leaders 205-2 Team Records 2 All-Time Scores 208-2 Larry Birleffi Press Box 2	94 04 06 07 18
RECORDS & HISTORY UW's NCAA Records 193-1 Top 10 All-Time 195-2 Year-by-Year Leaders 205-2 Team Records 2 All-Time Scores 208-2 Larry Birleffi Press Box 2 Conference Standings 219-2	94 04 06 07 18 18 25
RECORDS & HISTORY UW's NCAA Records	94 04 06 07 18 18 25 26
RECORDS & HISTORY UW's NCAA Records	94 04 06 07 18 18 25 26 30
RECORDS & HISTORY UW's NCAA Records 193-1 Top 10 All-Time 195-2 Year-by-Year Leaders 205-2 Team Records 2 All-Time Scores 208-2 Larry Birleffi Press Box 2 Conference Standings 219-2 UW All-Time Assistant Coaches 2 UW All-Time Lettermen 227-2 Pokes in the Pros 231-2	94 04 06 07 18 18 25 26 30
RECORDS & HISTORY UW's NCAA Records	94 04 06 07 18 18 25 26 30 32
RECORDS & HISTORY UW's NCAA Records	94 04 06 07 18 18 25 26 30 32
RECORDS & HISTORY UW's NCAA Records	94 04 06 07 18 18 25 26 30 32
RECORDS & HISTORY UW's NCAA Records	94 04 06 07 18 18 25 26 30 32 34 36
RECORDS & HISTORY UW's NCAA Records 193-1 Top 10 All-Time 195-2 Year-by-Year Leaders 205-2 Team Records 2 All-Time Scores 208-2 Larry Birleffi Press Box 2 Conference Standings 219-2 UW All-Time Assistant Coaches 2 UW All-Time Lettermen 227-2 Pokes in the Pros 231-2 Award Winners 233-2 Hall of Fame Inductees 235-2	94 04 06 07 18 18 25 26 30 32 34 36
RECORDS & HISTORY UW's NCAA Records	94 04 06 07 18 18 25 26 30 32 34 36
RECORDS & HISTORY UW's NCAA Records 193-1 Top 10 All-Time 195-2 Year-by-Year Leaders 205-2 Team Records 2 All-Time Scores 208-2 Larry Birleffi Press Box 2 Conference Standings 219-2 UW All-Time Assistant Coaches 2 UW All-Time Lettermen 227-2 Pokes in the Pros 231-2 Award Winners 233-2 Hall of Fame Inductees 235-2 MOUNTAIN WEST MW Commissioner & Staff 2 All-Conference 2	94 04 06 07 18 18 25 26 30 32 34 36
RECORDS & HISTORY UW's NCAA Records 193-1 Top 10 All-Time 195-2 Year-by-Year Leaders 205-2 Team Records 2 All-Time Scores 208-2 Larry Birleffi Press Box 2 Conference Standings 219-2 UW All-Time Assistant Coaches 2 UW All-Time Lettermen 227-2 Pokes in the Pros 231-2 Award Winners 233-2 Hall of Fame Inductees 235-2 MOUNTAIN WEST MW Commissioner & Staff 2 All-Conference 2 Academic All-Conference 2	94 04 06 07 18 18 25 26 30 32 34 36
RECORDS & HISTORY UW's NCAA Records 193-1 Top 10 All-Time 195-2 Year-by-Year Leaders 205-2 Team Records 2 All-Time Scores 208-2 Larry Birleffi Press Box 2 Conference Standings 219-2 UW All-Time Assistant Coaches 2 UW All-Time Lettermen 227-2 Pokes in the Pros 231-2 Award Winners 233-2 Hall of Fame Inductees 235-2 MOUNTAIN WEST MW Commissioner & Staff 2 All-Conference 2 Academic All-Conference 2 UW ADMINISTRATION	94 04 06 07 18 18 25 26 30 32 34 36 38 39 40

<u>Date</u>	Opponent	Time (M.T.)	<u>Television</u>
SAT., SEPT. 2	TEXAS TECH	5:30 P.M.	CBS
SAT., SEPT. 9	PORTLAND STATE	2:00 P.M.	Mountain West Network
Sat., Sept. 16	at Texas	6:00 p.m.	Longhorn Network
SAT., SEPT. 23	APPALACHIAN STATE	5:00 P.M.	CBSSN
SAT., SEPT. 30	NEW MEXICO* (Homecoming)	2:00 P.M.	Mountain West Network
SAT., OCT. 7	FRESNO STATE*	TBA	Fox Networks
Sat., Oct. 14	at Air Force*	5:00 p.m.	CBSSN
Sat., Oct. 28	at Boise State*	TBA	Fox-Networks
FRI., NOV. 3	COLORADO STATE*	6:00 P.M.	CBSSN
Fri., Nov. 10	at UNLV*	8:45 p.m.	FS1 \ \ / \ \ /
SAT., NOV. 18	HAWAI'I*	TBA	TBA \backslash \backslash \backslash
Sat., Nov. 25	at Nevada*	7:00 p.m.	CBSSN
Sat., Dec. 2 All game times listed	Mountain West Championship Game+ are Mountain Time	1:00 p.m.	FOX

Additional game times and television coverage will be announed in the future

NORTH TEXAS

UCONN

NORTHERN COLORADO

at Central Michigan

Sept. 5

Sept. 12

Sept. 19

Nov. 28

	2024		2027		2030
Date	Opponent	Date	Opponent	Date	Opponent
Aug. 31	at Arizona State	Sept. 4	at Utah	Sept. 14	at Arizona
Sept. 7	IDAHO	Sept. 11	SOUTHERN UTAH	Sept. 21	NORTH TEXAS
Sept. 14	BYU	Sept. 18	at North Texas		2032
Sept. 21	at North Texas	Sept. 25	CENTRAL MICHIGAN	Date	Opponent
	2025		2028	Sept. 4	at California
Date	Opponent	Date	Opponent	Sept. 18	NEW MEXICO STATE
Aug. 30	at Akron	Sept. 2	IDAHO STATE	•	2033
Sept. 6	CAL POLY	Sept. 9	AKRON	Date	Opponent
Sept. 13	UTAH	Sept. 16	at Texas Tech	Sept. 17	ARIZONA
Sept. 20	at Colorado	Sept. 23	UTEP	•	
	2026		2029		nedules are tentative and
Date	Opponent	Date	<u>Opponent</u>	subject to change.	
Comt E	NODTH TEVAC	Court O	CALIFORNIA	All vvyoming	Home games are in CAPS

CALIFORNIA

at UConn

and BOLD.

Sept. 8

Sept. 15

Sept. 29

Design Credit: Hugh West of Hugh West Design designed both the cover and editorial pages for this year's Wyoming Football Media Guide. It is always a pleasure to work with you, Hugh. We can't thank you enough for your creativity and the extra time and effort you put into making this publication the best it can be.

Photography Credits: We want to extend our sincere thanks to Troy Babbitt, who provides us exceptional action photos. Thanks to Paul Kanaly for the professional, high-quality head shots of our coaches and players. Also thanks to Ted Brummond at UW Photo Service for your quality photo contributions, and thanks to Nick Seeman, John Durgee and Cobe Wastler of our Athletics Media Relations staff for the outstanding photos they provided to this year's publication.

Content Credits: The 2023 University of Wyoming Football Media Guide was produced by the University

of Wyoming Athletics Media Relations Office. It was edited by Tim Harkins, Associate Athletics Director for Media Relations, and Nick Seeman, Assistant Athletics Director for Media Relations. Many thanks to Diane Dodson, Media Relations Assistant Director for Operations, and Bud Denega, Assistant Media Relations Director, for their contributions to this year's guide.

BOLD AND CAPS Indicate Home games

^{*}Indicates Mountain West Conference games

⁺The Mountain West Football Championship Game will feature the two teams with the highest Conference winning percentages beginning in 2023.

THE COWBOY U WYOMING-SPORTS-NETWORK-FAST FACTS



Keith Kelley and Kevin McKinney

All Wyoming Cowboy Football games may be heard live on the affiliate radio stations of the Cowboy Sports Network throughout the states of Wyoming, Colorado and South Dakota. The flagship station for the network is KFBC 1240 AM in Cheyenne, Wyo.

Each Wyoming Football game is also broadcast on the official University of Wyoming athletics website: www.gowyo.com.

Keith Kelley enters his second season as the "Voice of the Cowboys" for Wyoming Football and Basketball in 2023. He has been selected by his peers of the National Association of Sportswriters and Sportscasters as the Wyoming Sportscaster of the Year four times. Kelley is a long-time sportscaster and newscaster for KFBC Radio in Cheyenne, Wyo. He has been the sports director at KFBC since 2004 where he also hosts the SportsZone, Cheyenne's longest running daily sports talk show. Kelley was the play-by-play voice of Cowgirl Basketball for the 2020-21 and 2021-22 seasons, before taking over as the voice of Cowboy Football and Basketball in the 2022-23 season.

Kevin McKinney first served as color analyst for Cowboy Basketball beginning with the 1973-74 season and continues as color analyst today. The upcoming 2023-24 basketball season will be McKinney's 51st season providing color commentary. Since 1996, he has also added color analysis on Cowboy Football games and will continue in that role in 2023. McKinney was inducted into the Wyoming Association of Broadcasters (WAB) Hall of Fame in the summer of 2015. He was inducted into the University of Wyoming Intercollegiate Athletics Hall of Fame in the fall of 2013. In 2000, he was named Wyoming's Sportscaster of the Year, and in 2011 he was honored with a lifetime achievement award from the Wyoming State Athletics Hall of Fame. McKinney is a Cheyenne, Wyo., native and University of Wyoming graduate.

Erick Pauley will be entering his second season as sideline reporter for Cowboy Football in 2023. He is currently the Vice President of Operations for The Radio Network in Green River, Wyo. Pauley, like Kelley and McKinney, is a former Wyoming Sportscaster of the Year, winning the award in 2018. He brings a unique perspective to Cowboy Sports Network broadcasts as he is a former football lettermen at the University of Wyoming where he played defensive line. A native of Green River, Wyo., Pauley was a standout prep athlete in the state of Wyoming.

2023 Cowboy Sports Network Affiliates





University of Wyoming Sports Properties



Brad Poe General Manager

University of Wyoming Sports Properties (UWSP) is the multimedia rights holder and sports marketing arm for University of Wyoming Athletics. In addition to managing the statewide radio broadcast programing for UW Athletics, UWSP offers corporate customers a multitude of marketing and media sponsorship opportunities that include: television advertising, venue signage, event sponsorship, gameday promotions, video board features, hospitality, overall marketing partnerships and marketing opportunities on the UW official athletics website: www.gowyo.com.

Brad Poe, serves as General Manager of University of Wyoming Sports Properties. UWSP is a property of LEARFIELD, which manages multimedia rights for nearly 200 collegiate institutions and associations

Travis Hawks Manager of Business

LEARFIELD offers more than 50K hours of programming across 200+ networks and 5,000 affiliates, many of which can be found through The Varsity Network app. Listen to the local radio broadcasts alongside televised games with Sync My Game. To learn more about the company and its collegiate portfolio, visit www.learfield.com.

Manager of Business Development

James Van Dyke Associate - Business Development

GENERAL INFORMATION

Laramie, Wyo. Location: Founded: 1886 **Enrollment:** 11,100 President: Dr. Edward Seidel

Athletics Director: Tom Burman Colors: Brown & Gold Cowboys, Pokes Nickname: Mountain West Conference: Stadium: Jonah Field at

War Memorial Stadium

Capacity: 29 181

FieldTurf Revolution Surface:

FOOTBALL HISTORY

The 2023 season will mark the 127th season of Wyoming Football.

Wyoming All-Time Football Record 558-594-28 (.485) — 1,180 Total Games Wyoming All-Time Home Football Record

331-206-18 (.613) — 555 Home Games Wyoming All-Time Road Football Record 217-376-10 (.368) — 603 Road Games

Wyoming Neutral-Site Football Record 10-12-0 (.455) — 22 Neutral-Site Games

2023 TEAM INFORMATION

Pro-Style, West Coast Offensive Scheme:

Defensive Scheme: Starters Returning: 17 Total

(5 Offense, 10 Defense, 2 Special Teams)

7 Total Starters Lost:

(6 Offense, 1 Defense, 0 Special Teams Lettermen Returning: 48 Total

(22 Offense, 22 Defense, 4 Special Teams) Lettermen Lost: 16 Total

(11 Offense, 5 Defense, 0 Special Teams)

Other Returners: 28 Total

(15 Offense, 13 Defense, 0 Special Teams)

First-Year Transfers: 10 Total (6 Offense, 4 Defense, 0 Special Teams)

28 Total

2023 Signings:

(15 Offense, 13 Defense, 1 Special Teams)

2023 COACHING STAFF

Head Coach: Craig Bohl (Nebraska '82) 156-88 (.639), 21st season Overall Record: Record at Wyoming: 52-56 (.482), 10th season

Offensive Coaching Staff

Associate Head Coach/

Offensive Passing-Game Coordinator/WRs

Mike Grant (Nebraska '93) Offensive Coordinator/OBs

Tim Polasek (Concordia '02) Executive Director of Recruiting/RBs

Gordie Haug (Bemidji State '09) Co-Special Teams Coordinator/TEs/FBs

Shannon Moore (Black Hills State '00) Offensive Line

Joe Tripodi (Northwestern '06)

Defensive Coaching Staff

Associate Head Coach/

Defensive Run-Game Coordinator/DTs/NTs

Oscar Giles (Texas '91)

Defensive Coordinator/Safeties Jay Sawvel (Mount Union '93)

Linebackers

Aaron Bohl (MSU Moorhead '16) Co-Special Teams Coordinator/Cornerbacks Benny Boyd (Aurora '00)

Defensive Ends

Brian Hendricks (Wyoming '11)

Administrative Staff

Associate A.D. for Football Operations Nick Fulton (Sioux Falls '04)

Director of Player Personnel

Kirby O'Meara (Central Arkansas '13)

Director of On-Campus Recruiting Samantha Patten (Florida '20)

YOUR_HOSTS

Tim Harkins Associate Athletics Director

Cell Phone: (307) 760-7847 tharkins@uwyo.edu

(Football Contact)

Kevin DeVries Assistant Media Relations Director

Cell Phone: (641) 512-1847 kdevrie3@uwyo.edu



Cell Phone: (972) 849-0715 idurgee@uwyo.edu



Cell Phone: (719) 338-6105 cwastler@uwyo.edu



Nick Seeman Assistant Athletics Director (Secondary Football Contact)

Cell Phone: (612) 741-0550 nseeman@uwyo.edu

Diane Dodson

Assistant Media Relations Director for Operations



wyosid@uwyo.edu



Bud Denega Assistant Media Relations

Cell Phone: (440) 223-8892 jdenega@uwyo.edu



Media Relations Office

Phone: (307) 766-2256 Press Box Phone: (307) 766-2222 Fax Number: (307) 766-2346

Media Relations Mailing Address:

University of Wyoming Athletics Dept. 3414, 1000 E. University Ave. Laramie, WY 82071

Media Relations Shipping Address:

University of Wyoming Athletics 16th & Gibbon Streets Laramie, WY 82071

helogmetion for Modie

Information on University of Wyoming Football is available through the following sources. We at the Wyoming Media Relations Office hope you continue to consider our staff as your primary source for information. Call us anytime at (307) 766-2256 or on our cell phones: Harkins (307) 760-7847 and Seeman (612) 741-0550.

1. Official Website

University of Wyoming Athletics may be accessed on the web at the following address: www.gowyo.com

2. Email Addresses

You can e-mail the Wyoming Media Relations Office at: tharkins@uwyo.edu nseeman@uwyo.edu wyosid@uwyo.edu

3. Audio and Video at www.gowyo.com

Live radio broadcasts of the Wyoming Cowboys, as well as video features are available over the internet by going to the official University of Wyoming Athletics website at: www.gowyo.com

Cowboy Football and Basketball broadcasts, as well as Cowgirl Basketball broadcasts can all be heard there.

4. Social Media



Follow Us on Twitter twitter.com @wyo football



Follow Us on Facebook facebook.com/wyofootball



Follow Us on Instragram wyo football

University of Wyoming Primary Media

NEWSPAPERS/WEBSITES

Laramie Daily Boomerang/WyoSports

314 S. 4th Street, Laramie, WY 82070 Alex Taylor, Sports Writer David Watson, Managing Editor Phone: (307) 742-2176 Fax: (307) 721-2973

Casper Star-Tribune

P.O. Box 80, Casper, WY 82602 Jack Nowlin, Sports Editor Ryan Thorburn, Sports Writer Phone: (307) 266-0573 or (800) 442-6916 Fax: (307) 266-0568

Wyoming Tribune-Eagle/WyoSports

702 W. Lincolnway, Cheyenne, WY 82001 Alex Taylor, Sports Writer Jeremiah Johnke, Sports Editor Phone: (307) 634-3361 Fax: (307) 778-7163

The Branding Iron (Student Newspaper)

Dept. 3625, 1000 E. University Ave., Laramie, WY 82071 Sports Editor: TBD Phone: (307) 766-3856 Fax: (307) 766-4027

Email: bi@uwyo.edu Welcometo7220.com

Tracy Ringolsby, Owner and Publisher ringolsby@aol.com

7220Sports.com

Cody Tucker, Publisher cody@7220sports.com



WYOMING NEWS NOW (CBS)

2923 E. Lincolnway, Cheyenne, WY 82001 Phone: (307) 634-7755 Jackson McCarty, Sports Anchor Reporter Jackson.McCarty@wyomingnewsnow.tv Alex Eisman, Sports Anchor/Reporter Alex.eisman@gray.tv

WIRE SERVICES

Associated Press

320 W. 25th St., Suite 310, Cheyenne, WY 82001 Mead Gruver, News Correspondent Phone: (800) 442-2451 or (307) 632-9351 Fax: (307) 637-8538

apcheyenne@ap.org mgruver@ap.org

RADIO

KFBC 1240 AM

(Flagship Station for Cowboy Sports Network)

1806 Capitol Ave., Cheyenne, WY 82001 Dave Montgomery, Owner/General Manager Keith Kelley, Sports Director Phone: (307) 634-4461 Fax: (307) 632-8586 Email: sports@kfbcradio.com

KOWB 1290 AM

P.O. Box 1290, Laramie, WY 82070 David Settle, Sports Director Phone: (307) 745-4888 Fax: (307) 742-4576

Email: david.settle@townsquaremedia.com

KTWO 1030 AM

150 N. Nichols, Casper, WY 82601 Phone: (307) 266-5252 Fax: (307) 235-9143

KUWR 91.9 FM/Wyoming Public Radio

Dept. 3984, 1000 E. University Ave., Laramie, WY 82071 Jeff Victor, Reporter ivictor@uwyo.edu Phone: (307) 766-4240 or 766-6626 Fax: (307) 766-6184 Email: jvictor@uwyo.edu



collegepressbox is the official media website for Division I football. Access and download game notes, quotes, statistics, media guides, headshots, logos and more for all FBS schools, conferences, postseason games, awards and the College Football Playoff. For access, please register for an account at collegepressbox.com/register.

MEDIA-INFORMATION

elcome to the University of Wyoming, and Cowboy Football. The information on these pages is presented to assist the working media in its coverage of the upcoming season. The Wyoming Media Relations Office will be available throughout the year to assist you.

Credential Requests

Requests for press box and photo credentials should be directed to the University of Wyoming Media Relations Office. To ensure consideration, requests should be submitted on company letterhead — either by email, fax or mail — two weeks prior to the game. Requests made the week of the game will be handled as space allows. No requests will be processed later than noon on the day prior to the game. Credentials will either be mailed, or will be held at Will Call.

Media Parking at Jonah Field at War Memorial Stadium

Wyoming's Jonah Field at War Memorial Stadium is located on the north side of Grand Ave. at the intersection of Grand and 22nd Street in Laramie, Wyo. Most media members will be assigned parking in the FA or S lots on the west side of War Memorial Stadium and the Arena-Auditorium. The FA or S lots may both be accessed by taking Willett Drive, which runs on the north side of War Memorial Stadium. On the west side of the Arena-Auditorium turn south off of Willett Drive into the FA or S parking lots.

Media Facilities

The War Memorial Stadium Press Box facility is located on the top of the Stadium's West Stands. Working media are accommodated in the main "Larry Birleffi Media Area", while broadcast personnel are assigned booth space as available. The Press Box is accessible via an elevator, located in the southwest corner of War Memorial Stadium.

Photographic Services

Photographers can either shoot from designated areas on the sidelines or from the camera deck that is located in front of the press box and is accessible from the main press area. Wireless internet access is available in the press box. There is also a room available to photographers during and after games on field level in the former Stadium Club room located underneath the southwest corner of War Memorial Stadium. Wireless internet and high speed data lines will also be available in this room.

Media Services

Complete team and individual stats, running play-by-play and postgame coach and player quotes are provided for working media. A media folder including flip-card, updated statistics and game-day notes will be provided pregame. An internal public

address is provided for updated information and notes throughout the game. A pregame meal is served through the first quarter, and coffee, soft drinks and snacks are available during and following the game. For radio, internet lines, as well as regular land lines are available. Ample phone lines and wireless internet are available in the press box.

Ticket Information

Tickets to all University of Wyoming Athletics' events may be purchased through the UW Athletics Ticket Office. Tickets may be ordered over the phone by calling 307-766-7220, or online at www.gowyo.com, and go to the ticket links on the front page.

Practice

Media members are required to check with the Wyoming Media Relations Office prior to attending a practice sesson.

Craig Bohl Weekly Press Conference and Interviews

Wyoming head coach Craig Bohl will be available on a weekly press conference each Monday during the season from Noon-12:30 p.m. The press conference will be held in the High Altitude Performance Center Team Room. Contact the UW Media Relations Office for details regarding the weekly press conference.

Player and Assistant Coach Weekly Interviews

Requested Wyoming football players and assistant coaches will be available to the media to interview during the weekly press conference each Monday following Coach Bohl's portion of the press conference.

Video Services

Media in need of assistance with video may contact the UW Athletics Media Relations Office.

Postgame Press Conferences

Wyoming postgame press conferences following Home Games will take place in the High Altitude Performance Center Team Room at the north end of War Memorial Stadium. Entrance for credentialed media members will be through the center doors immediately off the north end zone. Each press conference will begin approximately 10 minutes after conclusion of each home game. Wyoming head coach Craig Bohl will begin each press conference followed by select Wyoming players. Opponent postgame press conferences will be conducted in War Memorial Fieldhouse.

Wyoming postgame press conferences following Road Games will vary depending on the interview space provided by the host school.

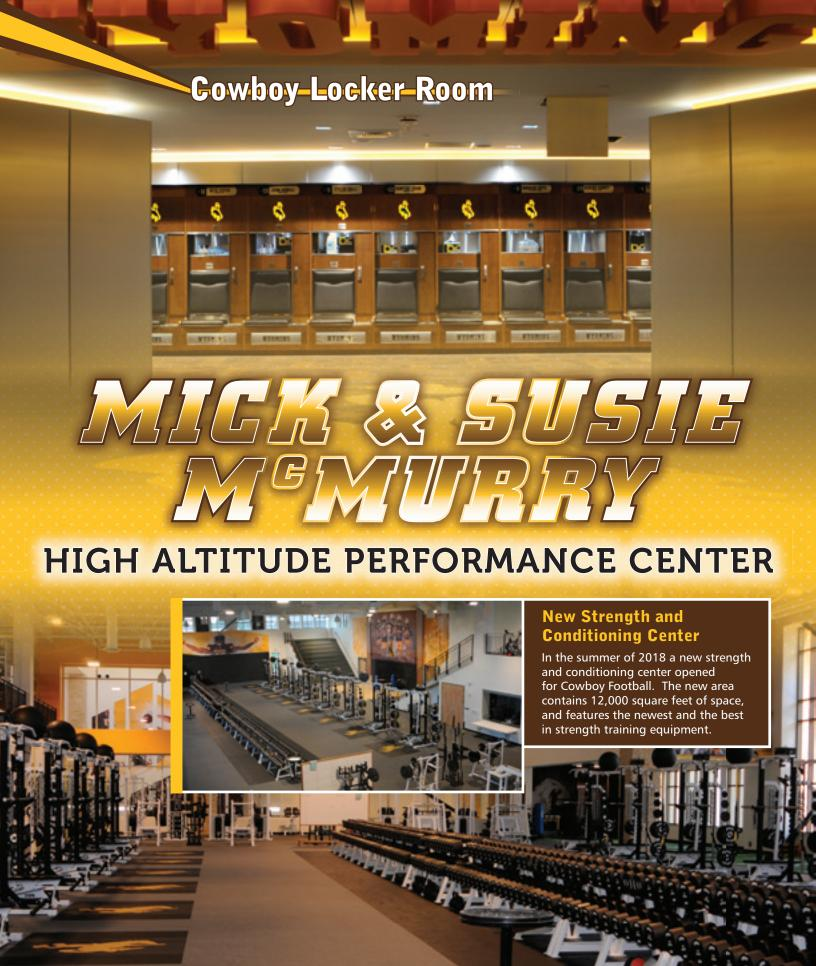
Real Time Data Rights Policy

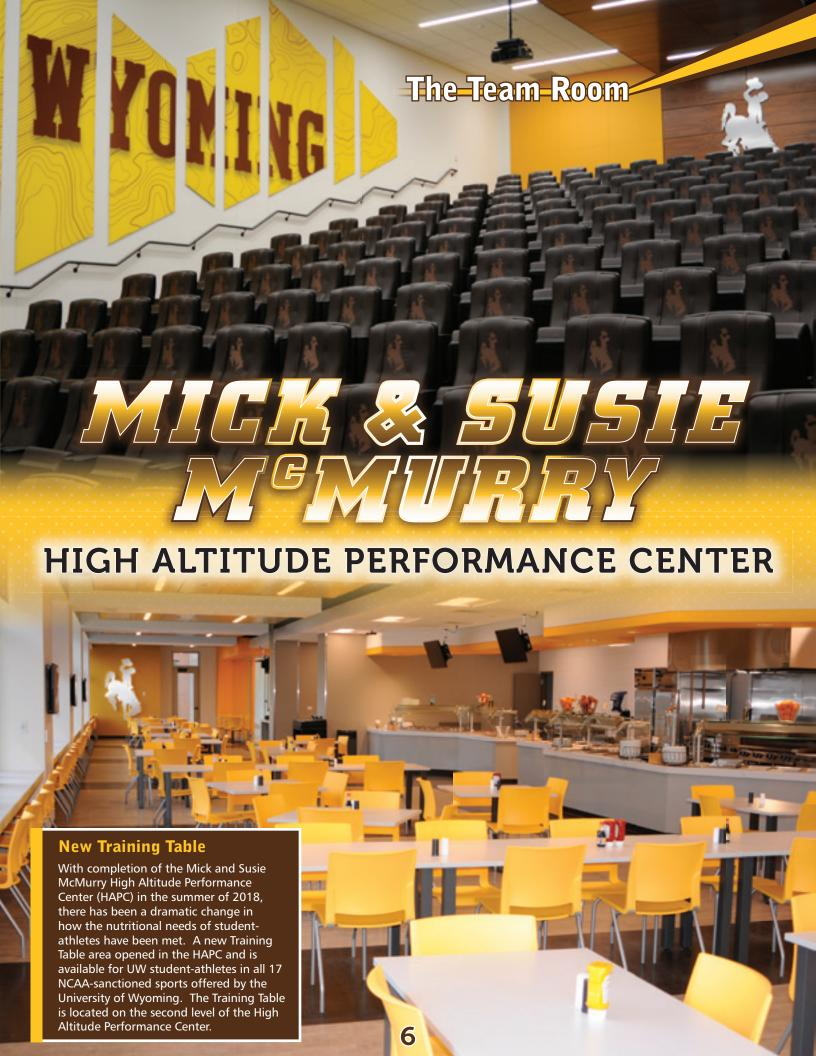
The acceptance of media credentials is an acknowledgment of the University of Wyoming's rights to the game and play-by-play coverage and your agreement to abide by any restrictions the University of Wyoming may place on real-time play-by-play coverage and use of comprehensive game statistics. Failure to abide by these restrictions implemented by the University of Wyoming may result in revocation of press credentials. The University of Wyoming reserves the right to grant approval for distribution of real time play-by-play, game-related statistics and information through the Internet.

Media Relations Office

The Wyoming Media Relations Office is located at the north end of the Intercollegiate Athletics Building in the Fieldhouse North Addition. The office is located on the second floor, Room 206. The phone number is 307-766-2256.







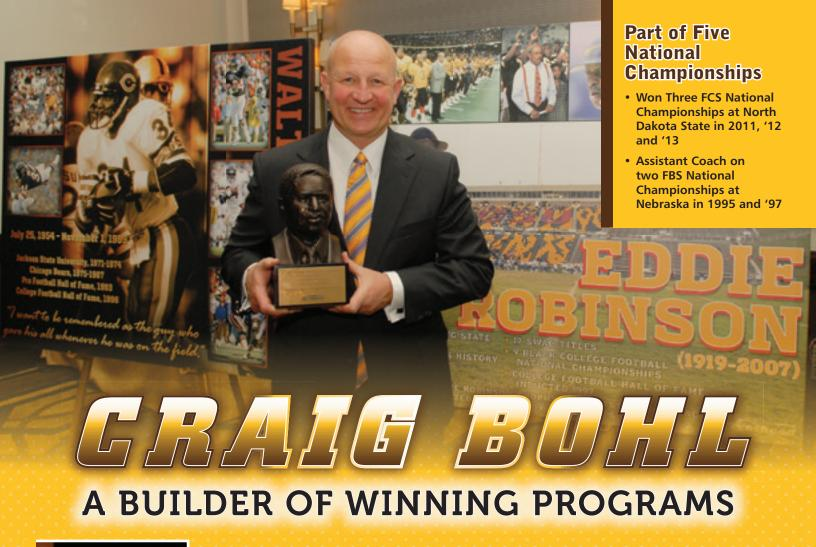




RECRUITING LOUNGE


A new addition to the High Altitude Performance Center is the Malcom Floyd Family Recruiting Lounge that was funded by a generous donation from former Wyoming Cowboy and San Diego Charger Malcom Floyd. The beautiful area overlooks Jonah Field at War Memorial Stadium and is used to host Wyoming football recruits when they come to visit campus.





Recognized as One of the Nation's Top Coaches

- Named the Eddie Robinson FCS National Coach of the Year in 2012 and '13, becoming the first coach to win the honor in consecutive seasons in the history of the award
- FCS National Coach of the Year in 2012 and '13 as selected by the American **Football Coaches Association (AFCA)**
- 2016 Mountain West Conference Coach of the Year



Has Built Consistent Winners

- Has led Wyoming to three eight win seasons in 2016, '17 and '19, five bowl appearances, bowl championships in 2017, '19 and '21 and six bowleligible seasons in 2016, '17, '18, '19 '21 and '22.
- North Dakota State posted a 43-2 (.956) record over Bohl's last three seasons
- NDSU won 76.5 percent of their games (104-32) record) in Bohl's 11 years as head coach
- NDSU became only the second team to win three consecutive FCS titles in NCAA history and was the first undefeated (15-0) FCS National Champion since 1<u>99</u>6
- Against FBS teams the last four seasons, Bohl's Bison went 4-0, including a 24-21 road win over defending Big 12 Conference Champion Kansas State in 2013.



MIKE

Associate Head Coach/ Offensive Pass-Game Coordinator/Wide Receivers

- •Two FBS National Championships
- Eightteen postseason appearances as a coach, including seventeen bowl games and four Orange Bowl appearances as a coach



OSCAR GILES

Associate Head Coach/ Defensive Run-Game Coordinator/Defensive Tackles

- Eightteen bowl appearances as a coach
- Twelve bowl wins as a coach
- Part of 2005 Texas BCS
 National Championship as a coach
- •Part of 2009 Texas BCS National Runner-up as a coach



TIM POLASEK

Offensive Coordinator/ Quarterbacks

- Four FCS National Championships
- Thirteen total postseason appearances, including seven bowl bids as a coach



JAY SAWVEL

Defensive Coordinator/ Safeties

•Twenty postseason appearances as a coach, including thirteen bowl appearances



AARON BOHL

Linebackers

•Four total postseason appearances as a coach, three resulting in bowl victories at Wyoming



BENNY BOYD

Co-Special Teams Coordinator/Cornerbacks

- Twenty-two years of college coaching experience
- •Three postseason appearances as a coach



GORDIE

Executive Director of Recruiting/Running Backs

- Two FCS National Championships
- Eight total postseason appearances as a coach, including five bowl appearances and three bowl wins



BRIAN HENDRICKS

Defensive Ends

- •Three postseason appearances as
- •Helped coach Illinois State to the Quarterfinals of the 2019 FCS Playoffs
- •Coached Montana to the Second Round of the 2015 FCS Playoffs
- Assistant on Colorado School of Mines staff that earned a First Round bid to the 2014 NCAA Division II Playoffs
- •Only current Wyoming coach to have played for the Cowboys (2008-11)



SHANNON MOORE

Co-Special Teams Coordinator/Tight Ends/ Fullbacks

- •Three FCS Playoff appearances
- •Three bowl game appearances at Wyoming and two bowl wins
- •Head-coaching experience at Wyoming Cavalry of the Indoor Football League



Offensive Line

- Ten bowl appearances as a coach
- •Part of a Northern Illinois coaching staff that guided the Huskies to the Orange Bowl at the conclusion of the 2012 season, which was part of the Bowl Championship Series (BCS)
- •Helped coach Northern Illinois to four MAC Championships in nine seasons



Associate Athletics Director for Football Operations


- •Five total postseason appearances as a coach, including two bowl appearances
- •As the Colorado School of Mines offensive coordinator, his 2016 and 2018 teams led the nation in total offense
- •He coached the 2016 NCAA Division II National Player of the Year in Harlon HIII Award winner, quarterback Justin Dvorak



KIRBY O'MEARA

Director of Player Personnel

- •Named Director of Player Personnel at University of Wyoming in January 2023
- Director of Player Personnel at University of Central Florida (UCF) in 2022
- •Assistant Director of Player Personnel at University of Florida from 2018-21
- •Personnel Quality Control at University of Arkansas in 2017
- •Recruiting Specialist at University of Arkansas 2014-16



If you are looking for a wonderful college environment, look no further than the University of Wyoming. From its beautiful mountain setting in Laramie, to its wide range of academic offerings and its nationally-respected football program, UW offers a memorable college experience to its students.

UW provides an atmosphere that allows you to achieve both your academic and athletic goals.

The University of Wyoming was founded in 1886. UW offers a wide range of both undergraduate and graduate degrees and majors through seven colleges and multiple interdisciplinary programs and departments. With a small student/faculty ratio of 14:1, UW is a community of scholars and learners committed to excellence.

Wyoming's seven colleges include: Agriculture, Life Sciences and Natural Resources; Arts and Sciences; Business; Education; Engineering and Physical Sciences; Health Sciences; and Law. This wide range of colleges allows each student to explore many options to find his or her career niche. Another way we contribute to the success of our students is by offering a large number of courses each semester, making it possible for students to graduate in four years.



The McMurry Family UW Legacy Hall in the Gateway Center

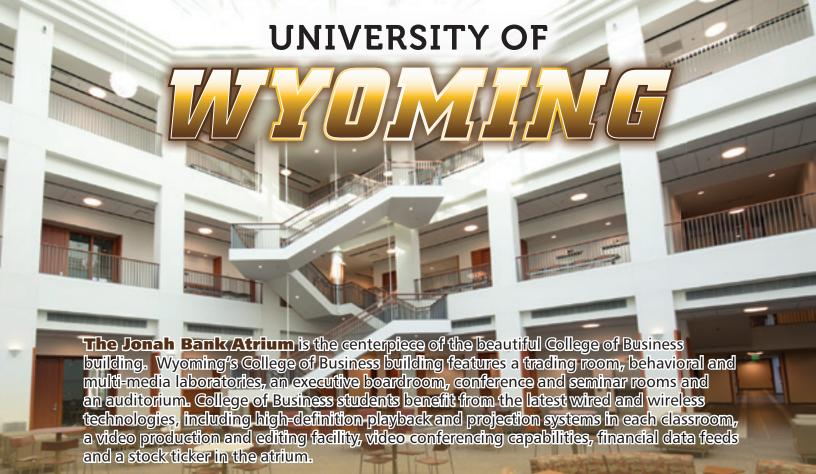


The Roy & Caryl Cline President's Room in the Gateway Center



The Marian H. Rochelle Gateway Center

Opened in the fall of 2014, the Marian H. Rochelle Gateway Center was built to be a "Gateway" to the University of Wyoming. It houses the UW Foundation, Alumni Association, Admissions Office and Career Services Center. The Gateway Center serves as a fantastic recruiting tool for UW Athletics. The Cowboy Football team hosts recruiting functions in the Gateway Center.





Wyoming's College of Business
Construction of the College of Business
Building was completed in

the Fall of 2010



The American Heritage Center, Home to UW's Art Gallery and Archives



The College of Health Sciences

At UW, we encourage students to develop their full potential by becoming involved as active members of the university, local community and the world. Opportunities for involvement in some 200 recognized student organizations include student government, publications, the speech and debate team and religious and cultural organizations. Many of our students also take advantage of exceptional international opportunities to become part of the world community through Study Abroad and International Programs. With so many choices, our students enjoy the benefits of meeting new people, making good friends, developing leadership skills and gaining invaluable life experiences.

UW offers a true college-town atmosphere. Laramie has a population of approximately 30,000 with a student enrollment of 11,100. The Laramie campus is composed of 80 major buildings on 785 beautifully landscaped acres. There is a pleasant mix of modern and traditional structures, many built of native Wyoming sandstone quarried northeast of Laramie. At the heart of the campus is the Wyoming Student Union. Fresh from a new multi-million dollar renovation, the Union is where students can kick back between classes, have a sandwich, meet friends, check out an art exhibit or study.

UW is the perfect place for learning in a friendly yet achievement-oriented environment. As the state's sole four-year educational institution, the university receives strong support from the state and its residents. There is a dedication to making UW the best it can be in terms of its facilities, programs, people and aesthetics. Capital improvements on campus are a high priority, reflecting a commitment to maintaining UW's world-class stature.

UNIVERSITY OF WYOMING DISTINGUISHED ALUMNI

The Late Dr. Jerry Buss,

The owner of the Los Angeles Lakers

Dick Cheney,

Former Vice President of the United States

The Late Curt Gowdy,

The Most Decorated National Sportscaster in History

Jay Novacek,

Former All-Pro Tight End with the Dallas Cowboys

Gen. Pete Schoomaker,

Former U.S. Army Chief of Staff

Alan Simpson,

Former United States Senator

Gerry Spence,

Noted attorney and television personality



to modernize the space and present a new image for Cowboy Football moving forward. Pictured here is a photo of head coach Craig Bohl's office.

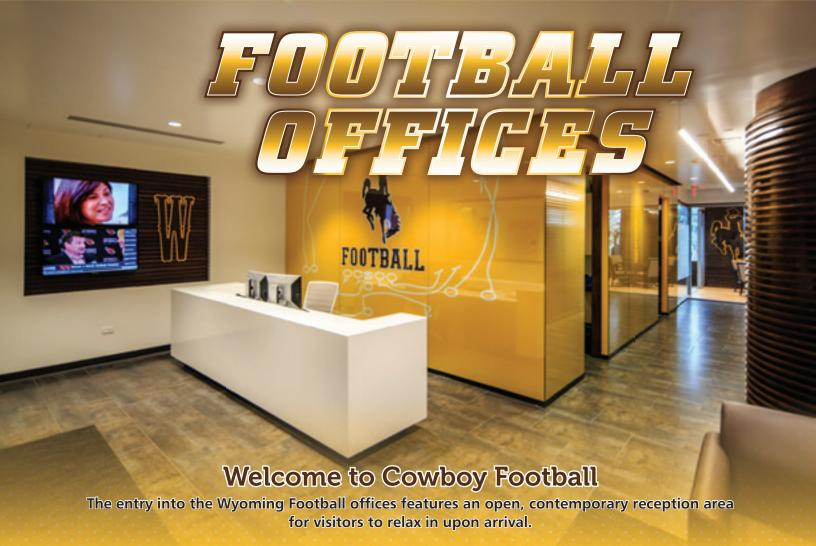
Entryway to Head Coach's OfficeJust outside the head coach's office is a glass entryway highlighted by modern wall graphics depicting the rich tradition of Cowboy Football.





View of Head Coach's Office Looking West

The Wyoming head football coach's office as seen looking toward the west window.



WYO Wall

The reception area also displays a beautiful wooden wall with the raised letters WYO. Behind the letters is the iconic image of Wyoming's Teton Mountain Range.

Hallway to Assistant Coaches' Offices

The hallway leading to the assistant football coaches' offices is filled with fresh new graphics of Cowboy Football.





In 2008, Wyoming defeated the Tennessee Volunteers, 13-7, in Knoxville's Neyland Stadium, becoming the first team from a non-automatic qualifying BCS conference to win there since 1986.





VS. THE FBS



In 2019, Logan Wilson (#30) and Cassh Maluia (#46) helped lead Wyoming to a 37-31 win over SEC member Missouri in Laramie.



The biggest home game in University of Wyoming school history was played in 2011, as Wyoming hosted Nebraska for the first time before a sellout crowd. In the 2009 season, Wyoming hosted the then No. 2 ranked Texas Longhorns. It was the Longhorns' first-ever appearance in Laramie, Wyo. Wyoming led the

Longhorns 10-6 late in the first half before losing to the eventual national runnerup in front of a sellout crowd in War Memorial Stadium.

Not only have the Cowboys played the best in the nation, but over the past 19 seasons, Wyoming has enjoyed success against those teams, recording victories over:

- Missouri of the Southeastern Conference (37-31 in Laramie, Wyo., in 2019)
- Tennessee of the Southeastern Conference (13-7 in Knoxville, Tenn., in 2008)
- Virginia of the Atlantic Coast Conference (23-3 in Laramie, Wyo., in 2007)
- Ole Miss of the Southeastern Conference (37-32 in Laramie, in 2004, and 24-14 in Oxford, Miss., in 2005)
- UCLA of the Pacific-10 Conference (24-21 in the Pioneer PureVision Las Vegas Bowl in 2004)

UW has faced numerous Top 25 ranked programs over the past 26 years, including: Ohio State (1997); Colorado (1997); Georgia (1998); Tennessee (1999, 2002 and 2008); Auburn (2000); Texas A&M (2000, 2001, 2004); Kansas (2001, 2003); Washington (2002); Oklahoma State (2003); Ole Miss (2004, 2005); Florida (2005); Virginia (2006, 2007), Texas (2009 and 2010), Nebraska (2011, 2013, 2016), Michigan State (2014), Oregon (2014 and 2017), Missouri (2018, 2019), Washington State (2018), Illinois (2022) and BYU (2022).

Looking to the future, Wyoming has upcoming games with: Texas (2023); Texas Tech (2023, 2028); Arizona State (2024); BYU (2024); Colorado (2025); Utah (2025, 2027); Cal (2029, 2032); and Arizona (2030, 2033). Texas Tech (2023), BYU (2024), Utah (2025), Cal (2029) and Arizona (2033) are scheduled to appear once each in Laramie.

IN THE NATIONAL SPOTLIGHT

©CBS SPORTS NETWORK

WYOMING VER MEERYASIVA Elignest Event in the Liletony of

On Sept. 24, 2011, Wyoming hosted Nebraska in the Cornhuskers' first-ever appearance in Wyoming's War Memorial Stadium.

The sellout crowd and regional appeal of the game made it the biggest event in the history of War Memorial Stadium.





National Television Coverage in 2016

This aerial view of the 2016 Mountain West Conference Championship Game was taken by ESPN during the game hosted by the University of Wyoming. The Cowboys were featured on ESPN networks seven times in 2016, and were featured on CBS Sports Network four times.



ESPN Televises MW Championship From Laramie

ESPN announcers (left to right) Steve Levy, Todd McShay and Brian Griese meet with Wyoming Cowboys Lucas Wacha and Josh Allen prior to the 2016 Mountain West Championship Game played in Laramie.


The Mountain West Conference's television package includes exciting partnerships with CBS Sports and FOX Sports for the coming season.

Wyoming Cowboy Football is accustomed to playing on national television and against some of the top college football programs in the country -- and they've enjoyed success against the best in the country.

The 2023 Wyoming football season will kick off on Sept. 2 from Laramie with a nationally-televised game on CBS between the Wyoming Cowboys and Texas Tech Red Raiders.

During the 2023 season, five Wyoming games will be televised by CBS or CBS Sports Network and three games will be televised on one of the FOX Sports Networks.

In addition to wide-ranging television coverage of University of Wyoming football games, CBS Sports Network aired a special on Wyoming Football entitled "College Football Confidential" in 2010.





Eddie "Boom Boom" Talboom

Tailback/Place-Kicker 1949-50

- Wyoming's First All-American in 1950
- Led Wyoming to School's First Bowl Game, the 1951 Gator Bowl
- Still Ranks No. 6 in NCAA History in Career Scoring Average
- Inducted Into the College Football Hall of Fame in 2000

Ken Fantetti

Linebacker, 1975-78

- 1978 Football Writers All-American
- WAC Defensive Player of the Year in 1978
- Two-time First Team All-Conference

For over 125 years, University of Wyoming Football has thrilled Cowboy fans with some of the greatest players and coaches in college football. Wyoming's Football Tradition has been built by such legendary coaches as Bowden Wyatt, Bob Devaney, Paul Roach and Joe Tiller, who all walked the sidelines of War Memorial Stadium.

Great All-Americans like Eddie Talboom (1950), Mike Dirks (1967), Ken Fantetti (1978), Galand Thaxton (1987), Ryan Yarborough (1993), Marcus Harris (1996), Brian Lee (1997), John Wendling (2006) and Logan Wilson (2019) were all recognized among the greatest players of their eras.

Other Cowboy greats like Jerry Hill, Jim Kiick, Jay Novacek, Logan Wilson and Marcus Epps went on to play for Super Bowl teams with the Baltimore Colts, Miami Dolphins, Dallas Cowboys, Cincinnati Bengals and Philadelphia Eagles, respectively.

The 2023 college football season will mark the 127th season of Wyoming Cowboy Football.

WYOMING

Conference Championships 2016 Mountain West Conference Mountain Division Champions 1996 Western Athletic Conference Pacific Division Champions 1993 Western Athletic Conference Tri-Champions 1988 Western Athletic Conference Champions 1987 Western Athletic Conference Champions 1976 Western Athletic Conference Co-Champions 1968 Western Athletic Conference Champions 1967 Western Athletic Conference Champions 1966 Western Athletic Conference Champions 1961 Skyline Conference Co-Champions 1960 Skyline Conference Co-Champions 1959 Skyline Conference Champions 1958 Skyline Conference Champions 1956 Skyline Conference Champions 1950 Skyline Conference Champions 1949 Skyline Conference Champions



Paul Roach

Head Coach 1987-90

- Won Back-to-Back Conference Championships in 1987 and '88
- Took Wyoming to three bowl games in four years as head coach
- Also a Wyoming assistant coach in the late 1960s and later Athletics Director in the 1980s and 90s, he was part of six of Wyoming's bowl appearances and six of seven WAC titles



Head Coach 1957-61

- Won Four Skyline Conference Championships in Five Seasons
- Best Winning Percentage in School History, 35-10-5 (.750)
- Inducted Into the College Football Hall of Fame in 1981



Mitch Donahue

Defensive End 1987-90

- 1990 First Team All-American and placed Fourth in 1990 Outland Trophy Balloting
- Wyoming's only two-time WAC Defensive Player of the Year (1989 and '90)
- Played in three bowl games in four seasons at Wyoming
- Wyoming's career sack leader with 49





- 1984 Consensus All-American
- Still Holds NCAA Record for Average Yards per Catch by a Tight End in a Single Season (22.6 yards per catch)
- Inducted Into College Football Hall of Fame in 2008





Linebacker 1984-87



Bowden Wyatt

Head Coach 1947-52

- · Coached Wyoming's First Bowl Game, the 1951 Gator Bowl
- Won Back-to-Back Skyline Championships in 1949 and '50
- Inducted Into the College Football Hall of Fame in 1997

1996 Marcus Harris, WR, Offensive Player of the Year 1990 Mitch Donahue, DE, Defensive Player of the Year 1989 Mitch Donahue, DE, Defensive Player of the Year 1988 Randy Welniak, QB, Offensive Player of the Year

1988 Pat Rabold, DT, Defensive Player of the Year 1978 Ken Fantetti, LB, Defensive Player of the Year 1967 Paul Toscano, QB, Offensive Player of the Year

ATMOSPHERE



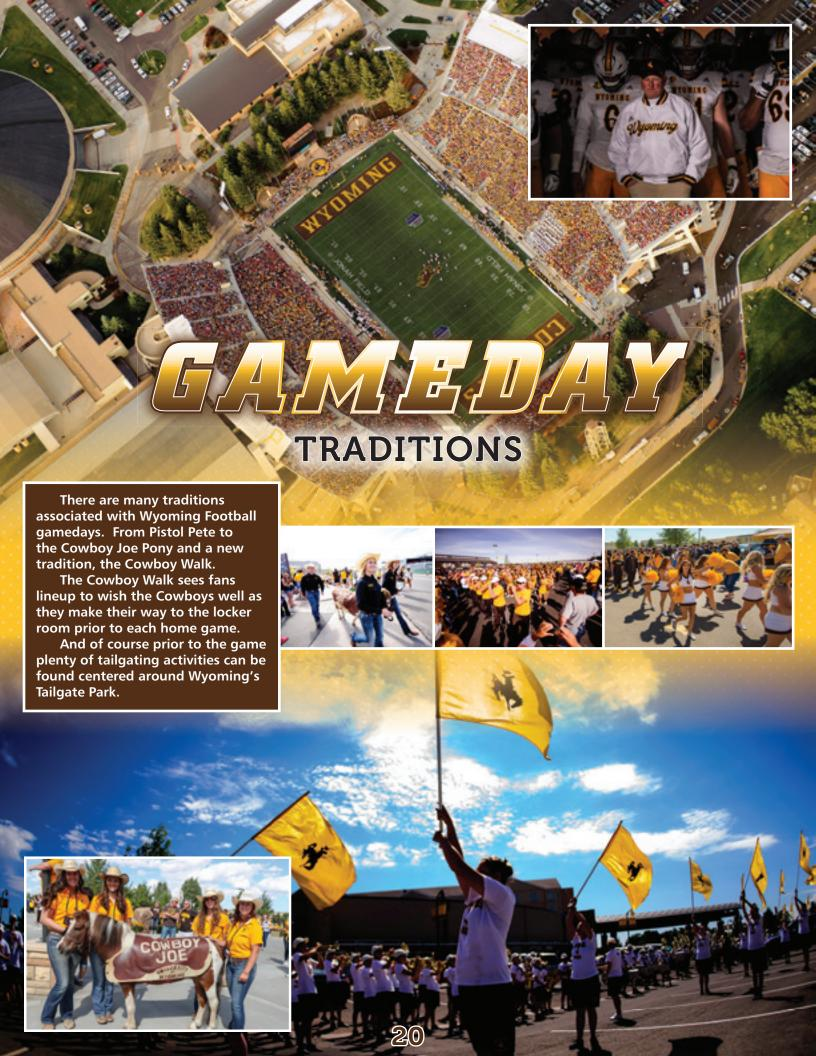
Gameday at War Memorial Stadium is the place to be in the state of Wyoming on Saturdays. As the only NCAA Division I university in Wyoming, everyone is a Cowboy fan.

There is nothing like a college football gameday. From pregame tailgating to the pageantry of bands, cheerleaders and mascots entertaining loyal fans, college football is unmatched in the excitement it generates.

Sharing the day with a group of close friends makes the experience that much more exciting.

And when the game is over and another Wyoming home victory is a reality, the team and Cowboy fans celebrate together by singing the traditional victory song — Ragtime Cowboy Joe.







Marcus Harris

1996 Biletnikoff Award Winner and Consensus All-American

Marcus Harris accepts the Biletnikoff Award in 1996. The award is symbolic of the nation's outstanding receiver. Harris also finished ninth in the 1996 Heisman Trophy balloting, and was named a Consensus All-American.



AND CONFERENCE AWARD HONOREES



Logan Wilson was awarded the 2016 Mountain West Conference Freshman of the Year Trophy.



Awards Show. Rothe was one of three national finalists for the

Lou Groza Award.

Mitch Donahue finished fourth in balloting for the Outland Trophy his senior season of 1990. The Outland Trophy is given to the top college lineman in the nation each season. Donahue was also a two-time conference Defensive Player of the Year for the Cowboys in 1989 and '90.



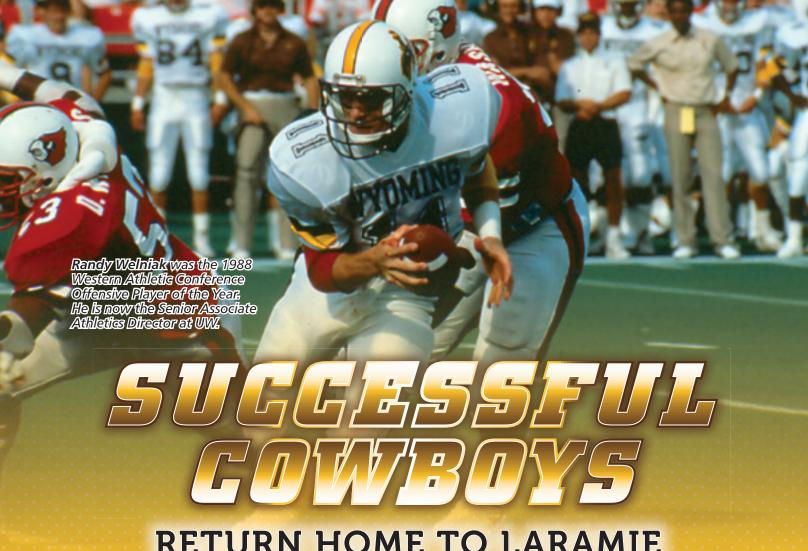
Marcus Epps was one of three national finalists for the 2018 Burlsworth Trophy, honoring the most outstanding football player in America who began his career as a walk-on. Epps is pictured with his son Braxton, wife Megan and the Burlsworth Trophy.

WYOMING Conference Award Winners

2018 Cooper Rothe, K, Special Teams Player of the Year 2018-19 Nick Smith, MW Scholar-Athlete of the Year 2016 Logan Wilson, LB, Freshman of the Year 2012-13 Luke Ruff, MW Scholar-Athlete of the Year 2011 Brett Smith, QB, Freshman of the Year 2009 Austyn Carta-Samuels, QB, Freshman of the Year 1996 Marcus Harris, WR, Offensive Player of the Year 1993 Steve Scifres, OT, Freshman of the Year 1991 Robert Rivers, RS, Special Teams Player of the Year 1990 Mitch Donahue, DE, Defensive Player of the Year 1989 Mitch Donahue, DE, Defensive Player of the Year 1989 Randy Welniak, QB, WAC Student-Athlete of the Year 1988 Randy Welniak, QB, Offensive Player of the Year 1988 Pat Rabold, DT, Defensive Player of the Year 1988 Dabby Dawson, RB, Newcomer of the Year 1986 Anthony Sargent, WR, Newcomer of the Year 1984 Galand Thaxton, LB, Newcomer of the Year 1982 Jay Haynes, OLB, Newcomer of the Year 1978 Ken Fantetti, LB, Defensive Player of the Year 1977 Myron Hardeman, RB, Newcomer of the Year 1967 Paul Toscano, QB, Offensive Player of the Year



Randy Welniak earned accolades on and off the field his senior season. He was selected as the conference's Offensive Player of the year in the fall of '88, and was named conference Student-Athlete of the Year at the conclusion of the 1988-89 academic year.



RETURN HOME TO LARAMIE

Matt Lehning



Julius Stinson

The wonderful college experience that is offered by attending the University of Wyoming is one that remains with student-athletes long after they complete their eligibility as Wyoming Cowboys. The University, the Laramie community and the beauty of the Rocky Mountains draw UW alumni back to the region.

Included among the many former Cowboys who have returned to Wyoming to make their homes is the Cowboys' all-time leading tackler, Galand Thaxton. Thaxton was an Associated Press All-American in 1987 as a middle linebacker. He was part of the Cowboys' 1987 WAC Championship season. Thaxton returned to Laramie in 1999 to establish his own State Farm Insurance agency. He is a native of Denver, Colo.

Randy Welniak returned to Laramie in the summer of 2007. The 1988 WAC Offensive Player of the Year as a quarterback, Welniak led the Cowboys to the 1988 WAC Championship. A native of Ord, Neb., he is currently a Senior Associate Athletics Director at UW.

Eric Worden, a four-year letterwinner from 1988 through 1991, is an engineer for the TriHydro Corporation, an environmental engineering firm located in Laramie. A native of Loveland, Colo., Worden was an outstanding offensive linemen for the Cowboys during that era. He was a member of the 1988 WAC Championship

Matt Lehning, owner of Brown 'N Gold Outlet, a retail apparel company in Laramie, was a standout player for the Cowboys. Lehning, who lettered in 1998 and 1999, was a First Team All-MW free safety in 1999. Lehning's hometown is Sublette, Kan.

Julius Stinson was a First Team All-Conference cornerback in 2007, and was one of 12 semifinalists for the 2007 Jim Thorpe award, which honors the top defensive back in the nation each season. Stinson currently works for Cathedral Home for Children in Laramie.

These individuals are only a few of the former Cowboys who make Wyoming their home.



Eric Worden

Galand Thaxton waves to the War Memorial Stadium crowd at a recent reunion of his 1987 conference championship team.

ALL-AMERICANS

Brian Lee, Free Safety

1997 Consensus All-American and First Team Academic All-American

Brian Lee was voted a Consensus All-American in 1997, while leading the nation in interceptions as a free safety. In addition, he earned First Team Academic All-America honors, becoming the first Cowboy to achieve both honors in the same season.



Jack Weil, Punter

1983 Consensus All-American

Jack Weil led the nation in punting in 1983, averaging 45.6 yards per punt. He became the first Cowboy in history to earn Consensus All-America honors. The other three are Jay Novacek (1984), Marcus Harris (1996) and Brian Lee (1997).



End, 1950 & 1951 All-American

Dewey McConnell led the nation in receiving in 1951, earning him Associated Press All-America honors. He grew up in the hometown of the Cowboys, Laramie, Wyo. He was also an AP Honorable Mention All-American in 1950.



Ken Fantetti

Linebacker, 1978 All-American

Ken Fantetti was a Football Writers Association of America All-American in 1978. He also was the WAC Defensive Player of the Year that season.



Ryan Yarborough

Wide Receiver, 1992 and '93 All-American

Ryan Yarborough became the first Cowboy to receive First Team All-America honors in consecutive seasons. He was a First Team selection by the Football Writers Association of America in 1992. In '93, he was a First Team honoree by both the Associated Press and the Football Writers.

WYOMING

Consensus All-Americans

1997 Brian Lee, Free Safety

1996 Marcus Harris, Wide Receiver

1984 Jay Novacek, Tight End

1983 Jack Weil, Punter

(Consensus All-Americans are those individuals who received First Team All-America honors from the majority of All-America teams that received nationwide circulation in a given year as determined by the NCAA.)



Logan Wilson

Linebacker, 2019 All-American

Logan Wilson was selected as an All-American in 2019. A native of Casper, Wyo., Wilson was one of only six finalists for the 2019 Butkus Award, which honors the nation's best college linebacker. Wilson was named a First Team All-American by Pro Football Focus, a Second Team All-American by USA Today and a Third Team All-American by Associated Press. He ended his career with 421 career tackles to rank No. 4 in both Wyoming school history and Mountain West Conference history. Wilson was selected as the first pick in the third round of the 2020 NFL Draft by the Cincinnati Bengals.





Mike Dirks

Defensive Tackle, 1967 All-American

Mike Dirks, #66 in the photo, was one of the leaders of a Wyoming defense that led the nation in rushing defense in both 1966 and '67. His senior season the Cowboys earned a berth in the Sugar Bowl, and Dirks was named an All-American by the Football Writers and Look Magazine.



Steve Scifres

offensive linemen in school history, starting every game of his college career - 47 consecutive. He was selected by the Football Writers of America as a First Team All-American in 1996.

WYOMING ALL-AMERICANS

- Chad Muma Linebacker Second Team Pro Football Focus and Walter Camp, Third Team Associated Press 2021: 2019: Logan Wilson – Linebacker – First Team Pro Football Focus, Second Team USA Today, Third Team Associated Press
- 2016: Chase Roullier – Center – Second Team USA Today All-American
 - Brian Hill Running Back Third Team College Sports Madness All-American
- 2006: John Wendling – Strong Safety – Second Team CollegeFootballNews.com All-American
- 2005: Jovon Bouknight - Wide Receiver - Honorable Mention College Football News All-American
- J.D. Wallum Place-kicker Second Team Football News All-Amecrian 2001:
- 1997: Brian Lee - Free Safety - Consensus & First Team FWAA, Football News, AP & Walter Camp All-American
- Marcus Harris Wide Receiver Consensus & First Team AP, FWAA, AFCA, Walter Camp & Football News 1996:
- Steve Scifres Offensive Tackle First Team FWAA All-American Cory Wedel - Place-kicker - First Team AFCA, Walter Camp All-American
- 1995: Marcus Harris - Wide Receiver - First Team AFCA All-American
- Brian Gragert Punter Second Team AFCA All-American
- Ryan Yarborough Wide Receiver First Team AP & FWAA All-American 1993:
- Ryan Yarborough Wide Receiver First Team FWAA All-American 1992:
- Mitch Donahue Defensive End First Team FWAA, Sporting News and NFL Draft Report All-American 1990: Pat Rabold - Defensive Tackle - Second Team AP All-American 1988:
- Galand Thaxton Linebacker Third Team AP All-American 1987:
- Jay Novacek Tight End Consensus & First Team Kodak All-American 1984:
- Jack Weil Punter Consensus & First Team FWAA & AP All-American 1983:
- Ken Fantetti Linebacker First Team FWAA All-American 1978:
- Dennis Baker Offensive Tackle First Team AP All-American 1977:
- 1976: Paul Nunu – Linebacker – First Team Football News All-American
- **Bob Jacobs Place-Kicker** First Team Sporting News and FWAA-Look Magazine All-American 1969:
- Jerry DePoyster Place-Kicker First Team AP and Sporting News All-American
 Mike Dirks Defensive Tackle First Team FWAA, NEA & Look Magazine All-American 1967:
- 1962: Glen Hopkins – Tackle – Honorable Mention AP All-American
 - Joe Vitale Guard Honorable Mention AP All-American
- 1961: Chuck Lamson – Quarterback – Honorable Mention UPI, NEA, Williamson Rating System All-American
- 1960: Jerry Hill - Running Back - Honorable Mention AFCA All-American
 - Marty Hamilton End Honorable Mention Williamson Rating System All-American
- Richard Williams Center Honorable Mention Williamson Rating System All-American
- Jerry Hill Running Back Honorable Mention All-American 1959:
 - Len Kuczewski Guard/Linebacker Honorable Mention AP All-American
 - Jim Walden Quarterback Honorable Mention AP All-American
- 1956: Jim Crawford - Halfback - First Team Look & NEA, Second Team Williamson Rating and INS
 - & Third Team AP, UPI and Football Digest All-American
 - Buster Elder End Honorable Mention AP All-American
 - Vince Guinta Center Honorable Mention AP All-American
 - John Watts Quarterback Honorable Mention AP All-American
 - Larry Zowada Back Honorable Mention AP All-American Joe Mastrogiovanni – Back – Honorable Mention UPI All-American
- **Dewey McConnell** End First Team AP All-American
 - Harry Geldien Back Honorable Mention UPI All-American
- Doug Reeves Center Honorable Mention UPI All-American 1950: Eddie Talboom - Tailback - First Team NEA & INS All-American, Second Team AP All-American
 - C.T. Hewgley Tackle Second Team AP All-American
 - Dick Campbell Back Honorable Mention AP All-American
 - Tom Drost End Honorable Mention AP All-American

 Dewey McConnell End Honorable Mention AP All-American
 - Selmer Pederson Safety Honorable Mention AP All-American
 - Doug Reeves Center Honorable Mention AP All-American Marlin Smith Guard Honorable Mention AP All-American
 - Marvin Strauch Tackle Honorable Mention AP All-American
 - Jerry Taylor Guard Honorable Mention AP All-American



Offensive Tackle, 1996 All-American

Steve Scifres was one of the greatest

Jim Crawford

Running Back, 1956 All-American


A native of Greybull, Wyo., Jim Crawford led the nation in rushing his senior season of 1956 to earn All-America recognition from the Football

Writers Association of America. Among the running backs he beat for the rushing title in '56 were Jim Brown of Syracuse and Tommy McDonald of Oklahoma.



FORMER GREAT

COWBOYS



Eric Coleman

New England Patriots Cornerback

Second Round Pick of Patriots in 1989 NFL Draft



Malcom Floyd

San Diego Chargers (2004-2015)

Wide Receiver

Jay Novacek

Member of Dallas Cowboy Super Bowl Championships in 1992, '93 and '95 Inducted Into the National Football Foundation College Hall of Fame in 2008

Dallas Cowboys

Tight End



Adam Goldberg

Minnesota Vikings/ St. Louis Rams (2003-2011) Offensive Lineman



Fritz Shurmur

Green Bay Packers

Defensive Coordinator of 1996 Super Bowl Champions Former Wyoming Head Coach From 1971-74 (Deceased)

Ken Fantetti

Detroit Lions

Linebacker

Seven-Year NFL Veteran Football Writers Association All-American in 1978



Jim Kiick

Miami Dolphins Running Back

Member of NFL's Last Undefeated Championship Team With the Dolphins in 1972



COWBOYS



Chad Muma

Jacksonville Jaguars (2022-Present)

Linebacker



Cincinnati Bengals (2020-Present)

Linebacker



Mike Purcell

San Francisco 49ers/ Denver Broncos (2014-Present)

Nose Tackle



Marcus Epps

Minnesota Vikings/Philadelphia Eagles/ Las Vegas Raiders (2019-Present) Safety



Andrew Wingard

Jacksonville Jaguars (2019-Present)

Safety

Tashaun Gipson

Cleveland Browns/Jacksonville Jaguars/ Houston Texans/Chicago Bears/ San Francisco 49ers (2012-Present)


Safety



Carl Granderson

New Orleans Saints (2019-Present)


Defensive End





1968 Sugar Bowl

Wyoming had posted a perfect 10-0 record in 1967 entering its game versus LSU in the 1968 Sugar Bowl on Jan. 1, 1968. While Wyoming lost to the Tigers, 13-20, the Cowboys appearance in the Sugar Bowl is still remembered by Cowboy fans as one of the greatest moments in school history.



Bowden Wyatt

Wyoming Head Coach of 1951 Gator Bowl Champions

Bowden Wyatt guided the Wyoming Cowboys to their first-ever bowl appearance in the 1950 season, when on Jan. 1, 1951, Wyoming defeated Washington & Lee, 20-7, to complete an undefeated, 10-0, season.

1987 Holiday Bowl

The Wyoming defense, seen swarming an lowa ballcarrier here, played an outstanding game in the 1987 Holiday Bowl. UW's defense held the Hawkeyes to only one offensive touchdown. But lowa returned a blocked punt for a TD and returned an interception for another score to give the Hawkeyes a one-point, 20-19, victory.





2004 Pioneer PureVision Las Vegas Bowl Champions

Wyoming seniors Guy Tuell, Trenton Franz, J.J. Raterink and Zach Morris helped lead the Cowboys to the biggest upset of the 2004 bowl season as Wyoming defeated UCLA, 24-21, in the Pioneer PureVision Las Vegas Bowl.

WYOMING BULLSTORY




Bowl Championships in the Craig Bohl Era

The Wyoming Cowboys have won three bowl championships during the time Craig Bohl has been head coach. Pictured here from left to right are the: 2017 Famous Idaho Potato Bowl Trophy, 2019 Arizona Bowl Trophy and the 2021 Famous Idaho Potato Bowl Trophy.



1955 Wyoming Cowboys

Capture Sun Bowl Championship, Jan. 2, 1956
The 1955 Wyoming Cowboys defeated Texas Tech, 21-14, on Jan. 2, 1956, to capture the 1956 Sun Bowl Championship. The following season of 1956, Wyoming posted a perfect 10-0 record.



2017 Famous Idaho Potato Bowl Champions

Wyoming quarterback Josh Allen accepts the Most Valuable Player Award for his performance in Wyoming's 37-14 win over Central Michigan in the 2017 Famous Idaho Potato Bowl.

Jim Kiick

MVP of the 1966 Sun Bowl

Wyoming running back Jim Kiick scored two touchdowns, including one on a 43-yard run in leading Wyoming to a 28-20 victory over Florida State in the 1966 Sun Bowl to earn Most Valuable Player honors.

WYOMING BOWL APPEAREANCES

2022	Arizona Bowl	Wyoming 27, Ohio 30 (10T)
2021	Idaho Potato Bowl	Wyoming 52, Kent State 38
2019	Arizona Bowl	Wyoming 38, Georgia State 17
2017	Idaho Potato Bowl	Wyoming 37, Central Michigan 14
2016	Poinsettia Bowl	Wyoming 21, BYU 24
2011	New Mexico Bowl	Wyoming 15, Temple 37
2009	New Mexico Bowl	Wyoming 35, Fresno State 28 (2OT)
2004	Las Vegas Bowl	Wyoming 24, UCLA 21
1993	Copper Bowl	Wyoming 17, Kansas State 52
1990	Copper Bowl	Wyoming 15, California 17
1988	Holiday Bowl	Wyoming 14, Oklahoma State 62
1987	Holiday Bowl	Wyoming 19, lowa 20
1976	Fiesta Bowl	Wyoming 7, Oklahoma 41
1968	Sugar Bowl	Wyoming 13, LSU 20
1966	Sun Bowl	Wyoming 28, Florida State 20
1958	Sun Bowl	Wyoming 14, Hardin-Simmons 6
1956	Sun Bowl	Wyoming 21, Texas Tech 14
1951	Gator Bowl	Wyoming 20, Washington & Lee 7

IN THE COLLEGE FOOTBALL HALL OF FAME

Jay Novacek

receives his Hall of Fame Award from NFF Board of Director and 1974 and '75 Heisman Trophy Winner Archie Griffin



Bob Devaney



Eddie Talboom



The University of Wyoming is proud to have seven former football greats inducted into the National Football Foundation's College Football Hall of Fame. Former Cowboy head coaches Bob Devaney (Inducted 1981), William H. "Lone Star" Dietz (2012), Pat Dye (2005), Dennis Erickson (2019) and Bowden Wyatt (1972 Player, 1997 Coach), along with former Wyoming All-Americans Eddie "Boom Boom" Talboom (2000) and Jay Novacek (2008) have all been elected to the distinguished Hall.

Devaney coached five five years (1957-61) as head coach at Wyoming, posting a record of 35-10-5 and a winning percentage of 75.0 percent, which still ranks as the best winning percentage in Wyoming Football history. Devaney became head coach at Nebraska after leaving Wyoming, and he led the Cornhuskers to two national championships in 1970 and '71, a 32-game unbeaten streak and a 101-20-2 (.829) record. He was named the National Coach of the Year in 1971. His combined head-coaching record was 136-30-7 (.806), which when he retired in 1972 was the winningest among active coaches at the time.

Dietz coached Washington State to a 7-0 mark and a Rose Bowl victory over Brown in 1915. He coached three seasons at Wyoming from 1924-26, where he also spent time coaching the baseball team

Dye was Named National Coach of the Year in 1983 at Auburn. He is one of only seven coaches in history to have coached a winner of the Heisman, Outland and Lombardi trophies. Dye was the head coach at Wyoming for one season in 1980.

Erickson's 23-year career as a head coach was highlighted by two national titles at Miami in 1989 and '91, He coached the Cowboys for one season in 1986.

Wyatt was elected to the College Football Hall of Fame as a player in 1972 and as a coach in 1997. He became the third man to be elected in both categories. In this respect he followed A.A. Stagg and Bobby Dodd. He played end for Tennessee 1936-38 and in his senior year was a team captain and All-American. Wyatt served in the Navy in World War II. He was head coach at Wyoming 1947-52. His 1949 and 1950 teams won Skyline Conference championships. The 1950 team went to the Gator Bowl, beating Washington & Lee 20-7, and finished with a 10-0 record.

Talboom was Wyoming's first All-American in 1950 and led the Cowboys to their first bowl appearance and bowl victory that season in the Gator Bowl.

Novacek was a Consensus All-America tight end at Wyoming in 1984. He went on to win three Super Bowls with the Dallas Cowboys following the 1992, '93 and '95 seasons.

The mission of the National Football Foundation is to promote the power of amateur football in developing the qualities of leadership, sportsmanship, competitive zeal and the drive for academic excellence in America's young people. The NFF was founded in 1947.


The Wyoming Chapter of the National Football Foundation (NFF) was founded in 1993 by former UW head coach and athletics director Paul Roach when he gathered a group of interested ex-players, businessmen, coaches, athletic administrators, educators and football fans together.

The Wyoming Chapter is currently the largest in the nation out of 120 chapters. If you would like to become a member or help support the Wyoming Chapter as it strives to continue to be No. 1 please contact the Wyoming Chapter at: wyofootballfoundation@gmail.com



Bowden Wyatt







National Football Foundation and College Hall of Fame Coaches

in 1997; Devaney, inducted in 1981; Pat Dye,

who went on to great success at Auburn and was inducted in 2005; Lone Star Dietz in 2012

and Dennis Erickson in 2019.

Bob Devaney

Inducted in 1981 Years at Wyoming: 1957-61

Bowden Wyatt

Inducted in 1997 Years at Wyoming: 1947-52

Pat Dye

Inducted in 2005 Year at Wyoming: 1980

William H. "Lone Star" Dietz

Inducted in 2012 Years at Wyoming: 1924-26

Dennis Erickson Inducted in 2019 Year at Wyoming: 1986

American Football Coaches Association District/ Regional Coaches of the Year

1996 Joe Tiller, AFCA Region 4

1993 Joe Tiller, AFCA Region 5

1988 Paul Roach, AFCA Region 5

1987 Paul Roach, AFCA Region 5

1976 Fred Akers, AFCA District 8

1967 Lloyd Eaton, AFCA District 6

Conference Coaches of the Year

Wyoming before he went on to great success at the University of Nebraska

2016 Craig Bohl, Mountain West

2011 Dave Christensen, Mountain West

1996 Joe Tiller, Western Athletic

1988 Paul Roach, Western Athletic

1987 **Paul Roach,** Western Athletic

1976 Fred Akers, Western Athletic

1967 Lloyd Eaton, Western Athletic

1966 Lloyd Eaton, Western Athletic

1959 **Bob Devaney**, Skyline

1958 Bob Devaney, Skyline

1950 Bowden Wyatt, Skyline

ALL-AMERICANS

Trenton Franz was a First Team Academic All-American in 2004, and earned a presticious Postgraduate Fellowship from the National Football Foundation. After completing his bachelor's degree in civil engineering, he pursued his graduate studies at Princeton where he earned his master's degree in divil and environmental engineering in June 2007 and his Ph.D. in January 2011. Franz was also a team captain of Wyoming's 2004 Las Vegas Bowl Championship Team.



The University of Wyoming Football program has enjoyed a rich tradition of attracting outstanding student-athletes to UW. The quality of these young men is perhaps best represented by the number of Academic All-Americans who have worn the Cowboy colors.

Since 1952, when the College Sports Information Directors of America began selecting Academic All-America teams, the University of Wyoming

has produced 18 First Team Academic All-Americans.

In both 1996 and 1997, Wyoming's football program led the nation in First Team honorees with two First Team selections in 1996 and three in 1997. The most recent honoree was senior free safety Luke Ruff in 2012. Ruff graduated from UW in 2013, earning a bachelor's degree in civil engineering with a 3.66 cumulative grade-point average. He chose to continue his graduate studies at the University of Wyoming, where he completed his master's degree in environmental engineering in December 2014.

At the conclusion of his undergraduate studies, Ruff was chosen to receive an NCAA Postgraduate Scholarship, helping him to pursue his graduate studies in engineering at Wyoming.

Among his other honors were: being named a semifinalist for the National Football Foundation's William V. Campbell Trophy, also referred to as the "Academic Heisman"; being selected as one of 30 football national finalists for the Senior CLASS Award; and being honored by the National Football Foundation as a 2013 Hampshire Honor Society member. He was a 2012 Preseason First Team All-Mountain West Conference selection by conference media members. His junior season, Ruff earned Second Team All-Mountain West Conference honors for his achievements on the football field.



Cory Wedel and Jay Korth

Two-Time Academic All-Americans

Teammates Jay Korth and Cory Wedel share the distinction of being the only two Wyoming Cowboys to earn First Team Academic All-America honors twice. Wedel and Korth were both named to the Academic All-America First Team in 1996 and 1997.





Brian Lee

First Team Academic All-American and Consensus All-American

In 1997, Brian Lee accomplished a very rare feat as he earned First Team Academic All-America honors and Consensus All-America honors in the same season. He is the only Cowboy in school history to achieve both those honors.

1959 Marty Hamilton, End 1960 Marty Hamilton, End Fran Miknis, Guard 1965 Bob Dinges, Defensive End George Mills, Offensive Guard

Year

1967 1973 Mike Lopiccolo, Offensive Tackle 1984 Bob Gustafson, Offensive Tackle/Tight End

WYOMING

First Team Academic All-Americans

Academic All-Americans

Pat Arndt, Offensive Guard 1987 1994 Ryan Christopherson, Running Back

1995 Joe Cummings, Defensive End

1996 Jay Korth, Offensive Lineman Cory Wedel, Place-kicker

1997 Jay Korth, Offensive Lineman Brian Lee, Free Safety

Cory Wedel, Place-kicker 1998 Brian Brown, Linebacker

2004 Trenton Franz, Center Luke Ruff, Free Safety 2012

MATIONATION FOOTBALL FOUNDATION

SCHOLAR-ATHLETES

John Wendling was one of only 17 national finalists for the National Football Foundation's Draddy Trophy in 2006. The Draddy Trophy, renamed the Campbell Trophy in 2009, is often referred to as the "Academic Heisman". It is awarded each year to the top football scholar athlete in the country. Here Wendling is platured with 2006 NFF College Football Hall of Fame Inductee Emmitt Smith at the annual NFF & College Hall of Fame Awards Dinner.



Chris Prosinski

2006 NFF High School West Region Scholar-Athlete

Chris Prosinski (far right) with two-time Heisman Trophy winner Archie Griffin and fellow 2006 NFF High School Scholar-Athletes Barry Gallup Jr. (far left) and Bryant Browning (second from right)

Each year since 1959, the National Football Foundation (NFF) has honored the nation's best all-around college football players with its National Scholar-Athlete program. The top college football student-athletes have been recognized by the NFF for their athletic ability, academic prowess and civic leadership.

Through the years, four Wyoming Cowboys have received this prestigious honor. Pat Smyth in 1959, Marty Eliopulos in 1986, Trenton Franz in 2004 and John Wendling in 2006 were chosen by the National Football Foundation for this elite honor.

Wyoming's most recent honoree, John Wendling, was named one of only 17 national finalists for the NFF's Draddy Trophy in 2006. The Draddy Trophy, renamed the Campbell Trophy in 2009, is presented annually by the NFF to the top football scholar-athlete in the country. It is often referred to as the "Academic Heisman". By being named a finalist, Wendling was also named to the NFF's National Scholar-Athlete team, and he was awarded an \$18,000 postgraduate scholarship.

Former Cowboy center Trenton Franz earned the honor in 2004. Franz went on to pursue his graduate studies in engineering at Princeton University, where he earned a master's degree in civil and environmental engineering in June 2007 and then received his Ph.D. in January 2011.

Former Wyoming Cowboy Chris Prosinski joined some very elite company when the National Football Foundation (NFF) selected him as one of only five high school student-athletes in the nation to be honored in its 2006 NFF High School Scholar-Athlete Class. Prosinski was the West Region honoree.

Over one million high school student-athletes play football each season. The NFF, through its 120 chapters nationwide, honor approximately 2,500 of these high school student-athletes with over \$800,000 in annual scholarships.

From that group of 2,500 scholarship recipients, the NFF chooses only five for the distinct honor of National High School Scholar-Athlete.

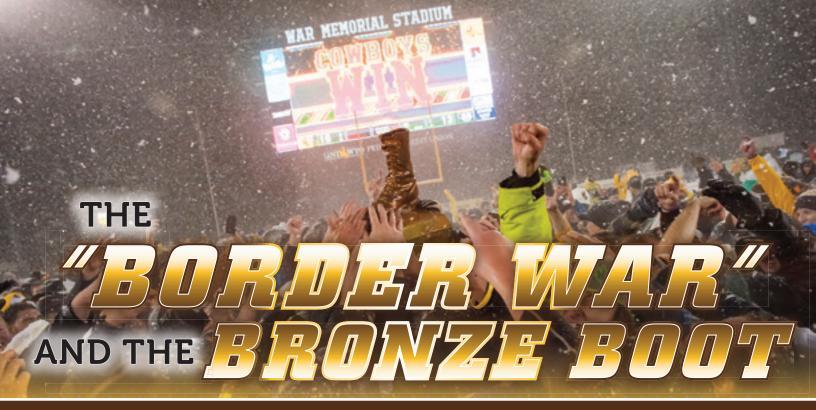
NFF National Scholar-Athletes From the University of Wyoming

Beginning in 1959, the National Football Foundation (NFF) has honored the nation's best all-around college football players with its National Scholar-Athlete program.

The top college football student-athletes have been recognized by the NFF for their athletic ability, academic prowess and civic leadership.

Four Wyoming Cowboys have been honored as NFF National Scholar-Athletes through the years. Those four are listed below.

Pat Smyth	1959
Marty Eliopulos	1986
Trenton Franz	2004
John Wendling	2006





1996

Wyoming 25, Colorado State 24

The annual Wyoming-Colorado State "Border War" football game has evolved into one of the most bitterly contested rivalries in college football.

The series began in 1899, and has been played in three different centuries. Wyoming and CSU have waged the "Border War" every year but six since the schools began playing, and the 2023 season will mark the 78th consecutive season the two border rivals will meet, dating back to 1946. This year will mark the 115th overall meeting.

In 1968, the ROTC detachments of the respective schools initiated the "Bronze Boot", traveling trophy awarded to the winner of the contest each year. The Boot was originally worn in Vietnman by Dan Romero, a CSU ROTC instructor. The boot has rested in UW's possession in 30 of the 55 years since its inception.

The "Bronze Boot" has become one of the most famous traveling trophies in college football. This year's 2023 meeting will be the 56th time the trophy has been fought over.

<u>Year</u>	Outcome	<u>Site</u>	<u>Year</u>	Outcome	<u>Site</u>
1968	Wyoming 46, Colorado State 14	Ft. Collins	1997	Colorado State 14, Wyoming 7	Laramie
1969	Wyoming 39, Colorado State 3	Laramie	1998	Wyoming 27, Colorado State 19	Ft. Collins
1970	Wyoming 16, Colorado State 6	Ft. Collins	1999	Colorado State 24, Wyoming 13	Laramie
1971	Wyoming 17, Colorado State 6	Laramie	2000	Colorado State 37, Wyoming 13	Ft. Collins
1972	Wyoming 28, Colorado State 9	Ft. Collins	2001	Colorado State 42, Wyoming 14	Laramie
1973	Wyoming 35, Colorado State 3	Laramie	2002	Colorado State 44, Wyoming 36	Ft. Collins
1974	Colorado State 11, Wyoming 6	Ft. Collins	2003	Wyoming 35, Colorado State 28	Laramie
1975	Colorado State 3, Wyoming 0	Laramie	2004	Colorado State 30, Wyoming 7	Ft. Collins
1976	Colorado State 19, Wyoming 16	Ft. Collins	2005	Colorado State 39, Wyoming 31	Ft. Collins
1977	Wyoming 29, Colorado State 13	Laramie	2006	Wyoming 24, Colorado State 0	Laramie
1978	Wyoming 13, Colorado State 3	Ft. Collins	2007	Colorado State 36, Wyoming 28	Ft. Collins
1979	Colorado State 20, Wyoming 16	Laramie	2008	Colorado State 31, Wyoming 20	Laramie
1980	Colorado State 28, Wyoming 25	Ft. Collins	2009	Wyoming 17, Colorado State 16	Ft. Collins
1981	Wyoming 55, Colorado State 21	Laramie	2010	Wyoming 44, Colorado State 0	Laramie
1982	Colorado State 9, Wyoming 3	Ft. Collins	2011	Wyoming 22, Colorado State 19	Ft. Collins
1983	Wyoming 42, Colorado State 17	Laramie	2012	Wyoming 45, Colorado State 31	Laramie
1984	Wyoming 43, Colorado State 34	Ft. Collins	2013	Colorado State 52, Wyoming 22	Laramie
1985	Colorado State 30, Wyoming 19	Laramie	2014	Colorado State 45, Wyoming 31	Ft. Collins
1986	Colorado State 20, Wyoming 15	Ft. Collins	2015	Colorado State 26, Wyoming 7	Laramie
1987	Wyoming 20, Colorado State 15	Laramie	2016	Wyoming 38, Colorado State 17	Ft. Collins
1988	Wyoming 48, Colorado State 14	Ft. Collins	2017	Wyoming 16, Colorado State 13	Laramie
1989	Wyoming 56, Colorado State 35	Laramie	2018	Wyoming 34, Colorado State 21	Ft. Collins
1990	Colorado State 17, Wyoming 8	Ft. Collins	2019	Wyoming 17, Colorado State 7	Laramie
1991	Wyoming 35, Colorado State 28	Laramie	2020	Colorado State 34, Wyoming 24	Ft. Collins
1992	Wyoming 31, Colorado State 14	Ft. Collins	2021	Wyoming 31, Colorado State 17	Laramie
1993	Colorado State 41, Wyoming 21	Laramie	2022	Wyoming 14, Colorado State 13	Ft. Collins
1994	Colorado State 35, Wyoming 24	Ft. Collins	The Pre	onze Boot Series	
1995	Colorado State 31, Wyoming 24	Laramie	THE BI		
1996	Wyoming 25, Colorado State 24	Ft. Collins		Wyoming 30 Wins, CSU 25 Wins	

Ft. Collins



The statue "Fanning a Twister", depicting the great Wyoming bucking horse Steamboat was erected in 1991 north of War Memorial Stadium to welcome visitors to the University of Wyoming Athletics complex. Sculptor Peter Fillerup from Cody, Wyo., created "Fanning a Twister".

BUGAME MORSE AND RUBA

SYMBOL OF WYOMING

Cowboy Tough Statue

The sculpture "Cowboy Tough" was added to the UW Athletics facilities in the early 2000s. Casper, Wyo., artist Chris Navarro created this new bucking horse and rider sculpture. There are two full-size originals of the statue that are located in the UW Athletics Department — one is on the second floor of the Rochelle Athletics Center and the second sits at the north endzone of War Memorial Stadium. It has become a tradition for the Wyoming Cowboy players and coaches to touch "Cowboy Tough" as they enter and exit the field at War Memorial Stadium on gamedays.

The symbol on the Wyoming Cowboy football helmet depicts a Cowboy riding a bucking horse. That symbol has been a part of the University of Wyoming Athletics Department since the early 1920s, when UW equipment manager Deane Hunton obtained a photograph of cowboy Guy Holt riding the world famous bucking horse "Steamboat" at the Albany County fairgrounds in 1903. Hunton traced the photo of Steamboat and Holt and turned it into a logo for use on athletics equipment. Steamboat was born on a ranch between Laramie and Bosler, Wyo., in 1901, and is regarded as one of the greatest bucking horses in history.

In later years, the symbol used by Wyoming Athletics more closely resembled the logo on the state's automobile license plates., which depicted another famous bucking horse "Deadman" with a rider by the name of "Stub" Farlow atop it. "Deadman" was owned by the Jackson Hole Frontier Association. The license plate design was developed by the then Secretary of State, Lester C. Hunt, who later became the Governor of Wyoming and a United States Senator in 1935. Hunt utilized a photograph of "Deadman" and Farlow for the design of the state's license plates, which first appeared in 1936.

While there are differing opinions on exactly which horse and rider are depicted on all of UW's athletics uniforms today, it is the symbol that is important. The bucking horse and rider represents the toughness, and the never-say-die spirit that is Wyoming. Whether it is "Steamboat" or "Deadman", the bucking horse and rider logo is without a doubt one of the best and most distinctive symbols in college sports.

STADIUM

War Memorial Stadium, Circa 1990s

Tihis aerital photo of War Memorital Stadium, looking toward the southwest, shows a sellout crowd in the 1990s, prior to critifidal turi being installed in "The War^m, and prior to the Rochelle Athletics Center being built at the north end of the field.



Stadium Dedication

Sept. 23, 1950, Versus Baylor

War Memorial Stadium was dedicated on Sept. 23, 1950, in a game versus Baylor. The Bears came to Laramie nationally ranked. They were led by quarterback Hayden Fry, who later went on to a College Hall of Fame career as head coach at SMU and Iowa. But Wyoming recorded a 7-0 victory over the Bears led by single-wing tailback Eddie "Boom Boom" Talboom, who would also later be inducted into the College Football Hall of Fame as a player. Wyoming went on to achieve an undefeated season, 10-0-0, and earned the school's first bowl bid to the 1951 Gator Bowl.



Jonah Field at War Memorial Stadium

2005 — First Season of Artificial Turf

In 2005, artificial turf was installed in War Memorial Stadium for the first time after 55 seasons of featuring a natural grass surface in the stadium. This photo from the 2005 TCU game shows the artificial surface that was installed in the summer of 2005 at a cost of slightly more than \$1 million.

In conjunction with the installation of the artificial surface, the field at War Memorial Stadium was named Jonah Field to recognize a very generous gift of \$5 million by the John and Mari Ann Martin and Mick and Susie McMurry families to the UW Athletics Department. The Martin and McMurry families developed the Jonah Field natural gas field in western Wyoming.

War Memorial Stadium Attendance Highs

Single Game Attendance

34,745 vs. Colorado State (10/18/97) 34,231 vs. BYU (11/10/90) 32,617 vs. Nebraska (9/24/11)

32,210 vs. UTEP (11/5/88)

31,742 vs. BYU (10/18/86)

31,620 vs. Virginia (9/1/07)

31,017 vs. Texas (9/12/09)

Season Attendance

149,625 in 1990 (7 games) 148,860 in 2016 (7 games) 144,299 in 2017 (7 games)

142,516 in 1988 (6 games)

138,042 in 2019 (6 games)

137,484 in 1987 (6 games)

133,138 in 2007 (6 games)

132,974 in 2011 (6 games)

130,205 in 1983 (6 games)

Attendance Average

24,831 in 1977 (5 games)

23,753 in 1988 (6 games)

23,007 in 2019 (6 games)

22,965 in 1978 (5 games)

22,914 in 1987 (6 games)

22,190 in 2007 (6 games) 22,162 in 2011 (6 games)

War Memorial Stadium Sellouts

<u>Year</u>	<u>Opponent</u>	<u>Attendance</u>	Stadium Capacity
1959	Air Force Academy	20,257	20,000
1960	Air Force Academy	21,217	20,000
1967	Air Force Academy	21,623	20,000
	Colorado State	20,063	20,000
1968	Utah State	20,709	20,000
1969	Arizona	20,400	20,000
1990	Brigham Young	34,231	33,500
1997	Colorado State	34,745	33,500
2007	Virginia	31,620	30,514
2009	Texas	31,017	30,514
2011	Nebraska	32.617	29.181

Million Milestones

Attendance Entering 2023 Season: 7,067,201

The First Million:

Oct. 7, 1967 vs. Brigham Young (UW won 26-10) (75th game in stadium)

The Second Million:

Sept. 17, 1977 vs. UTEP (UW won 27-17) (128th game in stadium)

The Third Million:

Oct. 11, 1986 vs. Utah (UW won 38-14) (181st game in stadium)

The Fourth Million:

Oct. 28, 1995 vs. Colorado State (UW lost 24-31) (231st game in stadium)

The Fifth Million: Oct. 8, 2005 vs. TCU (UW lost 14-28) (289th game in stadium)

The Sixth Million: Oct. 19, 2013 vs. Colorado State (UW lost 22-52) (338th game in stadium)

The Seventh Million:

Sept. 16, 2022 vs. Air Foce (UW won 17-14) (389th game in stadium)

STADIUM

War Memorial Stadium, 2021

Wyoming's Jonah Field is pictured as it appeared during the 2021 season. The Mick and Susie McMurry High Altitude Performance Center (HAPC) can be seen in the north end zone. The HAPC opened in 2018. Pictured in the upper center of the photo is Wyoming's Indoor Practice Facility, which opened in 2007. Wyoming's uniquely designed FieldTurf Vertex CORE playing surface was installed in 2023.



F

War Memorial Stadium, 2010

Wyoming's night game versus Boise State was played on Sept. 18, 2010. The game, played before a capacity crowd, put on display Wyoming's newly-constructed Wildcatter Stadium Club & Suites, which opened in 2010.

First Night Game in War Memorial

Sept. 1, 1988, Versus BYU

The first night game played in War Memorial Stadium took place on Sept. 1, 1988, versus Brigham Young. The Cowboys captured a 24-14 victory over the Cougars on way to an 11-2-0 season and the 1988 Western Athletic Conference Championship.

WYOMING'S RECORD IN WAR MEMORIAL STADIUM

Number of Games Played in The War Entering 2023 Season	392 games
Wyoming's Home Record in the 1950s	30- 9- 4 (.744)
Wyoming's Home Record in the 1960s	37- 4- 1 (.893)
Wyoming's Home Record in the 1970s	26-25- 1 (.510)
Wyoming's Home Record in the 1980s	44-16- 0 (.733)
Wyoming's Home Record in the 1990s	45-15- 1 (.746)
Wyoming's Home Record in the 2000s	28-30- 0 (.483)
Wyoming's Home Record in the 2010s	36-26- 0 (.581)
Wyoming's Home Record in the 2020s	8- 6- 0 (.571)

Wyoming's All-Time Home Record in War Memorial Stadium 254-131-7 (.657)

AT WAR MEMORIAL STADIUM

The words Joneth Field are displayed prominently on the playing surface in War Memorial Stadium to recognize the generous gift of the John and Mari Ann Martin and Mick and Susie McMuny families.



Martin and McMurry Gift Makes Jonah Field Surface Possible

The University of Wyoming named the playing surface at War Memorial Stadium, "Jonah Field" following a \$5 million gift from the John and Mari Ann Martin and Mick and Susie McMurry families. Pictured at the press conference are left to right: UW's former NCAA 400-meter hurdle champion Shauna Smith, Senator Alan K. Simpson, the late Susie McMurry, the late Mick McMurry, John Martin, Mari Ann Martin and former UW quarterback Corey Bramlet.

In the summer of 2023, a new FieldTurf Vertex CORE playing surface was installed in War Memorial Stadium. The new Jonah Field replaced the FieldTurf

Revolution playing surface that was installed in June 2013. The new Jonah Field will once again include a distinctive Wyoming design that was originally unveiled in 2013. FieldTurf has been installed at many of the top NCAA and NFL football stadiums in the country for its grass-like performance and safety.

Jonah Field will continue as the name of Wyoming Football's playing surface to commemorate the generous donations to UW Athletics by Casper entrepreneurs the late Susie McMurry and the late Mick McMurry and John and Mari Ann Martin and their families.

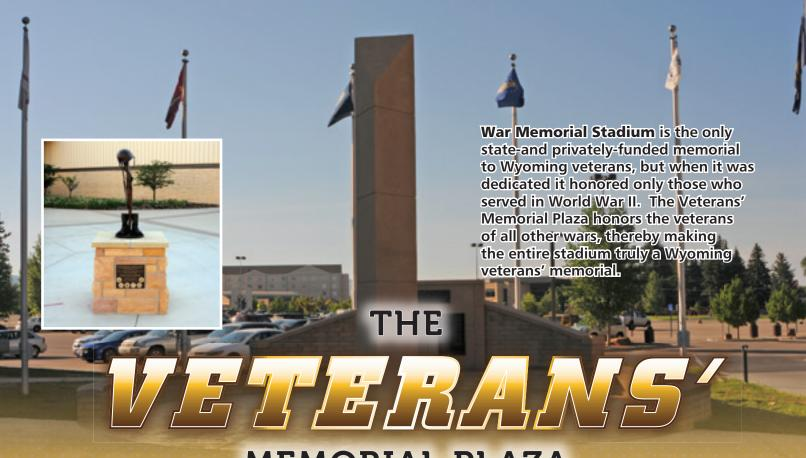
Sporting one of the finest grass gridirons for its first 55 seasons, the initial switch to artificial turf, in one of the most picturesque stadiums in the country, was completed in August of 2005.

The Martin and McMurry families donated \$5 million to UW Athletics in May 2005. That gift was matched by the state of Wyoming for a total of \$10 million. The new surface was originally named Jonah Field to recognize not only the prolific natural gas field in Sublette County (Wyoming) that made the Martin-McMurry gift possible, but also to recognize the financial contributions to state funding projects, including higher education, made over time by Wyoming's extractive industries.

Gifts totalling \$2 million by George and Dianna Archuleta of La Barge and Ron and Linda Flack of Cheyenne, launched UW's Intercollegiate Athletics capital campaign for facilities. Their gifts were made in March of 2004. Many other alumni, friends and Cowboy supporters also contributed through the Strategic Plan for Intercollegiate Athletics,

The elements of the 2023 design include the words "Jonah Field" prominently displayed on both sidelines. A depiction of Wyoming's iconic mountains are prevalent in both end zones along with the traditional words "WYOMING" and "COWBOYS" in brown on a gameday gold background in opposite end zones. Those words appear in a western-style font. Also included is the lettering "7220 Feet" on both sidelines, indicating the elevation of War Memorial Stadium as the highest NCAA Football Bowl Subdivision field in the nation. Wyoming's traditional "Steamboat" symbol of a bucking horse and rider will remain at midfield in brown, outlined in white and gameday gold.

The original 2013 field design was provided by award-winning graphic designer David Coleman, who is a Wyoming native and UW graduate. The project was supervised by the Mountain West Regional Vice President for FieldTurf Jed Easterbrook, who is also a UW graduate and Cowboy baseball letterwinner.



MEMORIAL PLAZA

Gen. Pete Schoomaker, former U.S. Army Chief of Staff who lettered for the Cowboys from 1966 to 1968, spoke to the team prior to a game.

Cowboy fans have witnessed the glory of Wyoming Football in the beautiful confines of War Memorial Stadium since 1950. However, the magnificent football venue, along with its fieldhouse counterpart, had very humble beginnings. The very thought of the two structures started out as just a dream by the UW Board of Trustees at the end of World War II in 1946.

The 'War to End All Wars' hit the University of Wyoming hard, as many of its students left school to serve their country. But at the conclusion of the war, UW President George 'Duke' Humphrey, Athletics Director Glenn 'Red' Jacoby and the UW Board of Trustees started a state-wide campaign to help raise additional money for the construction of a new football stadium and basketball fieldhouse for the Cowboys. The two structures would be living memorials to honor those Wyoming natives who served in World War II. The Board of Trustees believed that such facilities would serve an important role in the physical development of Wyoming's future generations.

On September 16, 1950, the Cowboys downed Montana State 61-13 in their new stadium. A week later, September 23, 1950, President Humphrey, along with Athletics Director Jacoby, dedicated War Memorial Stadium to over thirty-thousand Wyoming veterans who bravely served in World War II. The Pokes went on to win their second home game in the stadium, 7-0 over Baylor.

"War Memorial Stadium is a state memorial to our war heroes. Surely, there could be no better way the people of Wyoming could memorialize the men and women of our state who served so bravely in World War II," said Jacoby in 1950.

Since World War II, many citizens of Wyoming have served their country during times of conflict. Some even gave the ultimate sacrifice for the values of freedom, independence and liberty — values every person in Wyoming holds close to their heart.

The University of Wyoming, along with the Veterans' Memorial Plaza committee dedicated an addition to this beautiful stadium in 2003.

The Veterans' Memorial Plaza recognizes all Wyoming veterans who have bravely and faithfully served their country in any time of armed conflict. This dedication makes true to the title "War Memorial Stadium". In 2017, the Veterans' Memorial Plaza was moved to the northeast corner of War Memorial Stadium.

The Veterans' Memorial Plaza was funded almost identically to how the stadium was funded. The committee received funds from the Wyoming State Legislature, University of Wyoming, the Wyoming Governor's Office, along with veterans, corporations and general public donations. War Memorial Stadium was funded in the same manner as the Wyoming State Legislature and public donations footed much of the cost of its construction.

Prior to its move to the northeast corner of War Memorial Stadium in 2017, the Plaza was separated into two sections in the north end zone. As you looked north, the section on the right displayed flags of every military branch: Army, Navy, Marines, Air Force, Coast Guard and Merchant Marines. That structure also featured a dedication plaque to all Wyoming veterans, as well as two plaques listing all contributors to the memorial funding. The section to the left proudly displayed the United States flag and Wyoming's state flag, along with the P.O.W./M.I.A. banner. The original plaque that dedicated War Memorial Stadium to the veterans of World War II on September 23, 1950, also is located there as is a plaque presented to UW by Vice President Dick Cheney on Veterans Day 1999 (during the 20th Century Commemorative of Veterans celebration.)

The Veterans' Memorial Plaza honors the bravery and faithful service Wyoming veterans have given our country for over half a century. A nation, along with the state of Wyoming, will forever be indebted.

Opened in the fall of 2010, the Wildester Stadium Club & Suites features 12 individual suites and 256 dub seats.



The beautiful Wildcatter Stadium Club & Suites under the lights.

WAR MEMORIAL STADIUM'S

STADIUM CLUB AND SUITES



A look inside one of the 12 suites contained in the Wildcatter Stadium Club & Suites.

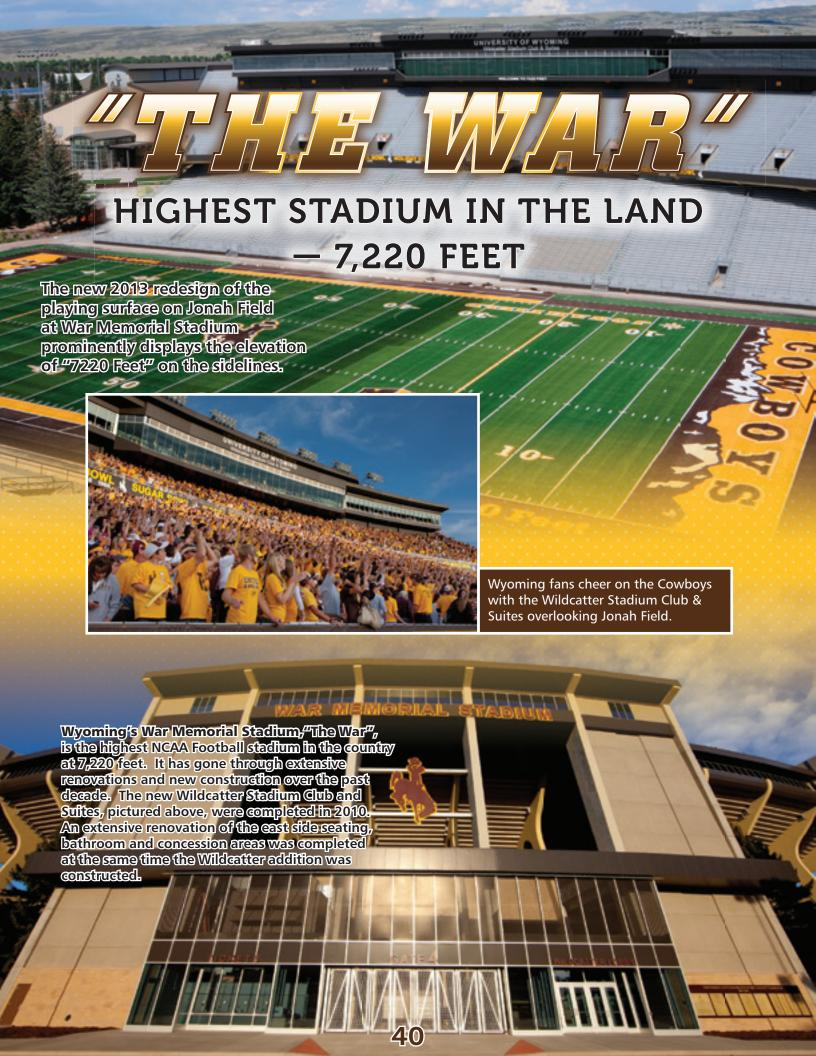


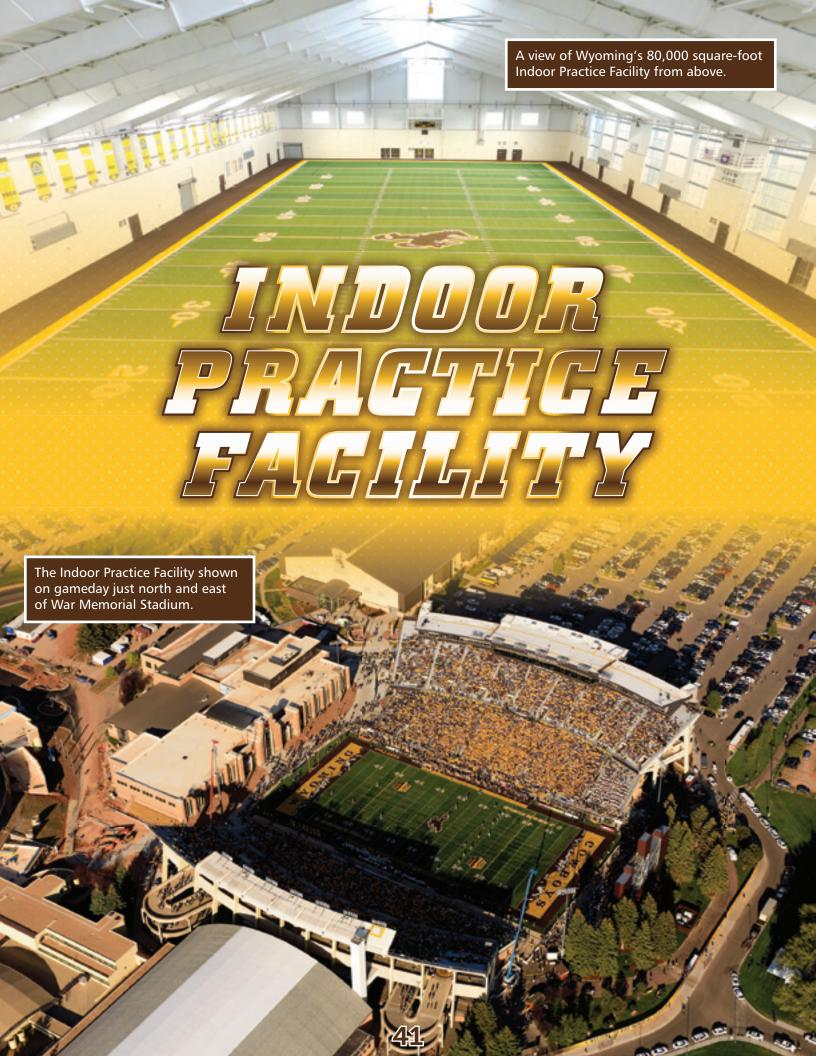
An exciting new facility, offering University of Wyoming Football fans the advantages of indoor, luxury seating, began construction in the spring of 2009 and was named the Wildcatter Stadium Club & Suites at War Memorial Stadium. The new facility project was completed for the start of the 2010 football season.

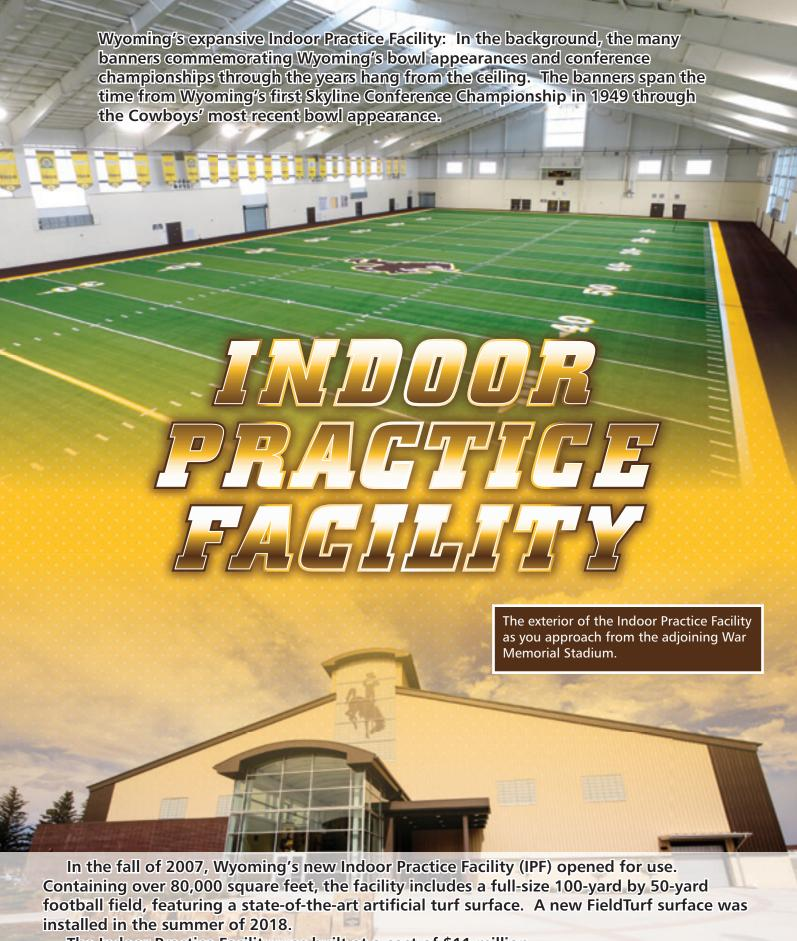
A total of 12 individual suites along with a stadium-club area that contains 256 indoor seats is located on the upper east side of War Memorial Stadium and is named after the many successful "Wildcatters" of Wyoming. A Wildcatter is a person who displays the strength and courage to risk drilling oil or gas wells in areas where there is no guarantee that oil or gas will be found.

The project was funded with private donations and matching funds appropriated by the Wyoming State Legislature. The world-renown architecture and design firm Populous served as designer for the Wildcatter Stadium Club & Suites at War Memorial Stadium. Populous has designed athletic facilities around the world for the past 25 years. Included in its recent projects are: the University of Phoenix Stadium, home of the Arizona Cardinals of the NFL; Heinz Field, home of the Pittsburgh Steelers; a renovation of the University of Oklahoma Stadium; the new Busch Stadium, home of the St. Louis Cardinals; AT&T Park, home of the San Francisco Giants; the new Yankee Stadium; and the London 2012 Olympic Stadium.

In connection with the Wildcatter Stadium Club & Suites at War Memorial Stadium, the new War Memorial Stadium east side renovation was completed at the same time. The renovation of the east side of War Memorial included improved seating, enhanced concession areas and improved and expanded restroom facilities for fans.

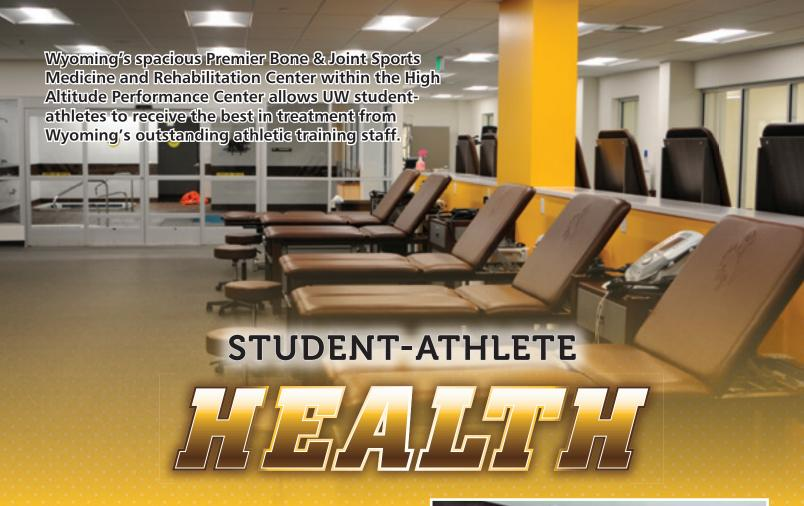






The Indoor Practice Facility was built at a cost of \$11 million.

Wyoming's Indoor Practice Facility is a full-size football field, allowing the Cowboys' workouts to be as efficient as possible with no limitations due to size.



Hydrotherapy Area

The hydrotherapy area, contained within the High Altitude Performance Center, assists student-athletes in prevention, treatment and rehabilitation of injuries.





Underwater Treadmill

In 2014, a new underwater treadmill pool was added to the hydrotherapy area to further aid all UW student-athletes in injury treatment and rehabilitation. This new pool also features an underwater camera system that allows the athletic-training staff to evaluate and monitor rehab sessions on the treadmill.

The Premier Bone & Joint Sports Medicine and Rehabilitation Center is located in Wyoming's High Altitude Performance Center.

The University of Wyoming athletic-training staff utilizes the most current preventive and rehabilitative techniques in treating UW student-athletes.

A staff of full-time certified athletic trainers, work to meet the needs of Wyoming's student-athletes.

WYOMING'S ORTHOPEDIC EXPERTS



DR. AUKERMANSports Medicine | Knee
Shoulder | UW Team Physician



DR. BIENZ
Hand & Upper Extremity
Total Joint Replacement
Nerve and Microvascular Surgery



DR. FOURNIER
Sports Medicine | Shoulder
Knee & Hip Specialist
UW Team Physician



DR. GUERAMY
Foot & Ankle Specialist
Sports Medicine

1-800-446-5684



www.premierboneandjoint.com



DR. HARRIS
Spinal Surgery
Spinal Injections
Minimally Invasive Surgery



DR. THURMAN
Interventional Pain Management

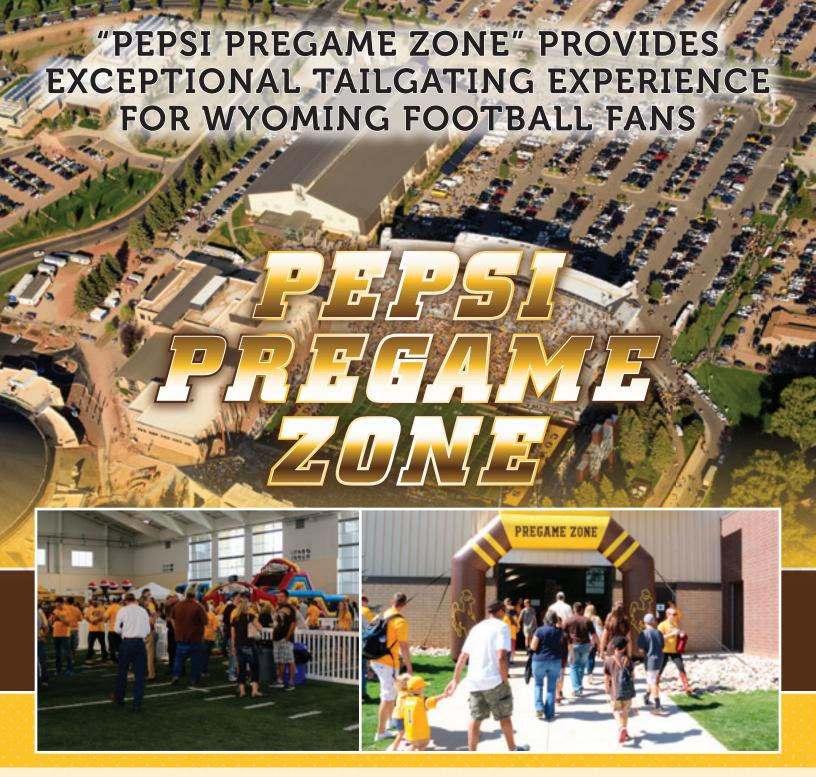


DR. LEVENE
Sports Medicine
Knee | Shoulder
Total Joint Replacement



DR. MCKENNA
Hand & Upper Extremity
Total Joint Replacement
UW Team Physician





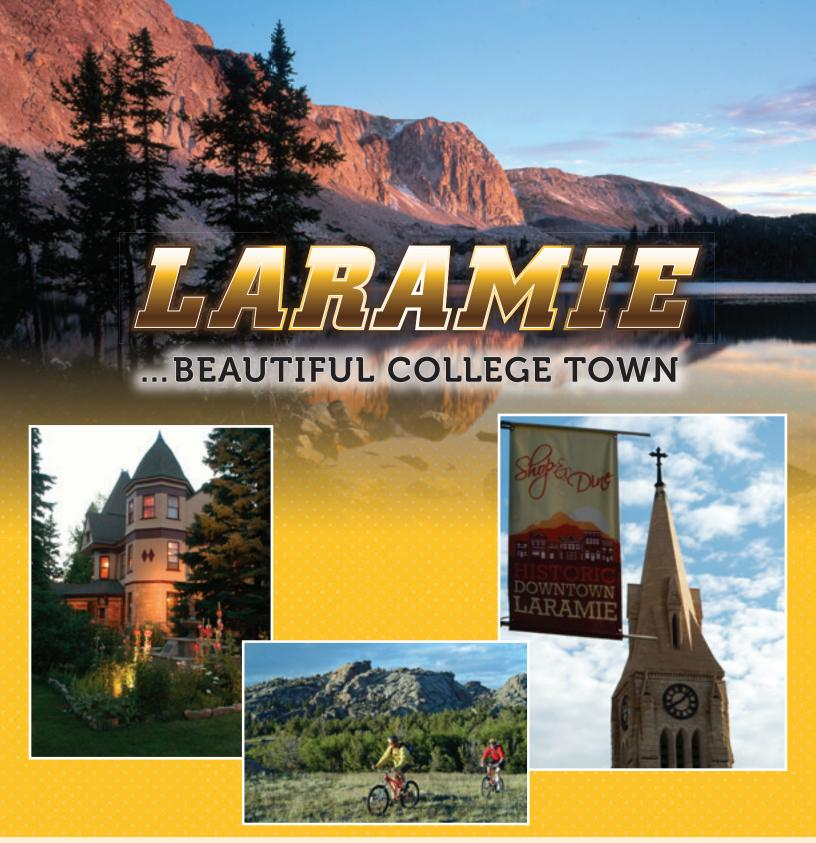
Wyoming football fans were offered a new tailgating experience in 2014 as the "Pepsi Pregame Zone" kicked off a new era of Cowboy Football. The "Pepsi Pregame Zone" shifted the pregame tailgating area to the Indoor Practice Facility and Ford Stadium Lot, and incorporated a new "Tailgate Alley" adjacent to Indoor Practice Facility.

"Fan Fest" was held for all six home games in 2014. It was open to all fans, and kicked off three hours prior to each home football game in the Indoor Practice Facility. Food and drink vendors, WYO merchandise sales, kids' games and activities, live music and televised national football games were featured for fans' enjoyment.

"Taligate Alley", adjacent to the south side of the Indoor Practice Facility and at the north end of the Ford Stadium Lot, was a reserved area for the truest of tailgaters. Reserved spots in "Tailgate Alley" are limited, so make your reservations with the Cowboy Joe Club now for the coming season.

The "Pepsi Pregame Zone" provides a fun, family atmosphere for Wyoming fans — many of whom drive several hours from every corner of the Equality State to come cheer on their Pokes.

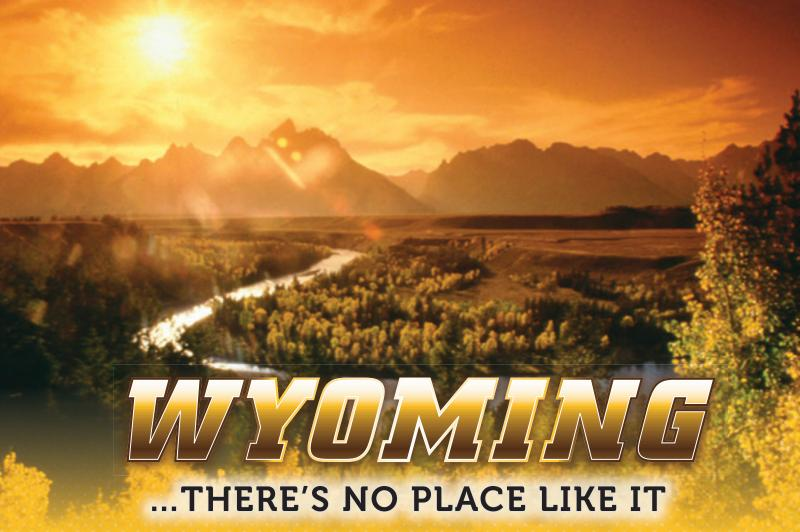
Fans can share some food and drink as they talk about the day's upcoming game, while their kids play a game of catch. Others listen to a local band, or wait to see Wyoming's marching band, "Western Thunder", make their regular appearance prior to every home game.



One of the best things about Laramie is its location between two beautiful mountain ranges — the Snowy Range to the west and the Laramie Range to the east. It's a place of blue skies and clean air. Much of the area surrounding Laramie is public National Forest land. That means great access! You can head for the nearby mountains and find yourself on a hiking, biking or skiing trail within 15 minutes. There's also nearby rock climbing at the impressive Vedauwoo formations. You can be downhill skiing in the Snowy Range within 45 minutes. Laramie is convenient to the world-class skiing offered in Steamboat Springs and other nearby resorts.

For a different kind of fun, you can be in Denver within two and a half hours. There is an amazing array of culture throughout the area, plus the tremendous sports heritage of the Rockies, Broncos, Nuggets and Avalanche.

With its colorful Western heritage, cultural activities and outstanding outdoor recreation, the Laramie area captivates visitors from all over the world.





They say it's beauty is like no other, and you fall in love with its people.

Wyoming, it is like no place on earth. Within it's boundaries is America's first and largest national park, Yellowstone. The unbounding beauty there includes "Old Faithful" geyser and Yellowstone Lake, the world's largest high-mountain lake. There is Yellowstone Falls, so awe-inspiring, it'll take your breath away. There are over 260 different species of animals and birds located there.

Wyoming's wonders seem to be unending. There is Grand Teton National Park, whose centerpiece is the spectacular Teton Mountain Range. There is Devil's Tower, America's first national monument. There is the world's largest mineral hot springs located in Thermopolis. There is the beauty of Ten Sleep Canyon and a hundred other places.

For breathtaking beauty, Wyoming is unmatched. Its reputation brings millions of visitors to its borders each year. Plus, some of the best skiing in America can be found in Wyoming. Tourists and sportsmen can't wait to get here to enjoy the clean mountain air and limitless outdoor attractions.

The history of the great American West can be heard whistling through the trees of Wyoming. Wyoming had an historic place in the taming of the West in the late 1800's. Butch Cassidy and the Sundance Kid were two of Wyoming's most famous citizens during the era of lawlessness. There remain plenty of reminders of an age that will live forever in American lore.

People are Wyoming's strongest resource. These folks are down to earth, friendly and helpful. And, oh how proud they are of their Cowboys. Wyoming has some of the best fans in America. As their only four-year university, Wyoming folks are tremendously supportive of their teams.



For great people, great scenery and a great education, there is no place quite like Wyoming.



SEASON OUTLOOK



2023 SEASON OUTLOOK Will Feature a Deep and Experienced Defense and an Offense Blending Key Returnees With Exciting Newcomers

year ago, the Wyoming Cowboys entered the 2022 college football season as one of the youngest teams in the country. But given that, the Cowboys went on to record a 7-6 record, finish second in the Mountain West Conference Mountain Division and earn a spot in the Barstool Sports Arizona Bowl. Along the way the '22 Pokes defeated rivals Air Force, Colorado State, Hawai'i, Utah State and American Athletic Conference member Tulsa.


As Wyoming approaches the 2023 season, the outlook is much different than it was a year ago. A total of 17 of 24 starters return this season, with 10 of 11 starters returning on defense, a group of five starters on offense plus starting place-kicker John Hoyland and starting punter Clayton Stewart.

Those 17 returning starters are among 48 returning letterwinners -- 22 on offense, 22 on defense and four on special teams.

The Pokes will not be shy of leadership either. While team captains for the 2023 season will not be voted on until fall camp, all four team captains return from last year in linebacker **Easton Gibbs** and nose tackle **Cole Godbout** on defense and quarterback **Andrew Peasley** and tight end **Treyton Welch** on offense.

Nine returning Cowboys earned some type of All-Conference recognition last season. Gibbs, Hoyland, Peasley, Stewart and Welch were among those returners honored. Defensive tackle Jordan Bertagnole, offensive tackle Frank Crum, defensive end DeVonne Harris and center Nofoafia Tulafono also received All-Conference accolades in 2022. A 10th Cowboy, Godbout, earned All-Conference recognition in 2021 and was well on his way to earning honors again last year before he was injured mid-season.





Overall Team Evaluation

With an experienced defense returning and an offense that will blend a group of key returnees with exciting newcomers, it is easy to be optimistic about the 2023 Wyoming Cowboys.

Head coach Craig Bohl not only likes the talent and depth coming back from last season, but he likes the mental make-up and of his 2023 team.

"I like the attitude of this team. They're a hard-working group and we do have good ability," said Bohl. "I think our conference is a great conference. We certainly have a very competitive non-conference schedule this year, but I'm excited about coaching this team and we'll see how far we go."


Part of the chemistry that has developed in the Wyoming Football program during Bohl's tenure has come about due to building a team with players who have a passion for being Wyoming Cowboys and adding transfers who fit the team identity that Bohl and his staff have fostered.

"What has occurred is we've been able to distill the players who really want to be here and appreciate that it's a privilege for them to wear the Brown and Gold," said Bohl. "They work hard. They play together. They're the type of team that I got into coaching for. This has been a really good group. They want to learn. They want to play together and want to do things the Wyoming way.

"What we've done with the transfers is we've done our homework and got some really good character references from people we knew and trusted who had worked with these guys before. I think that has helped. We haven't hit on 100 percent of them, but for the most part these guys have fit into our program.

"One of the reasons we had another winning season last year is we had good chemistry in the locker room, and that wasn't by chance.

"Every year is a new year, but it (2022) was probably one of the most enjoyable years I've had as a head football coach because I thought the team chemistry was outstanding. We had a lot of guys who achieved close to their potential, which is one of the things you always look for in a program. It was a good year for us."



Challenging 2023 Schedule

Regarding the 2023 schedule, it is without a doubt a challenging schedule, but it also offers the Cowboys the advantage of having seven home games.

The non-conference portion of the schedule will kick off with a nationally-televised game on CBS from Laramie versus Big 12 opponent Texas Tech on Saturday, Sept. 2 at 5:30 p.m. Two weeks later, the Cowboys will face another Big 12 opponent in the Texas Longhorns. That game will be on the road in Austin, Texas on Saturday, Sept. 16.

In between the two games vs. Texas Tech and Texas, Wyoming will host FCS member Portland State of the Big Sky Conference on Saturday, Sept. 9. The Cowboys' other non-conference contest will be a home game on Sept. 23 vs. Appalachian State of the Sun Belt Conference, who has been a team that has recorded some of the biggest upsets in college football in recent history. Last season, the Mountaineers went on the road and defeated Texas A&M, 17-14, and nearly upset North Carolina before losing a two-point game to the Tar Heels, 63-61.

Wyoming will have five of its first six games of the season at home, including their Mountain West opener on Sept. 30 vs. New Mexico followed by a home game against defending MW Champion Fresno State on Oct. 7. UW's other two home games will include a Friday night showdown with rival Colorado State on Friday, Nov. 3 and a Saturday, Nov. 18 game vs. the Hawai'i Rainbow Warriors.

The Pokes will face conference road games against Air Force (Sat., Oct. 14), Boise State (Sat., Oct. 28), UNLV on a Friday night, Nov. 10 and Nevada (Sat., Nov. 25).



"It is a favorable schedule from a home game perspective, which we feel is great for our players and our fans," said Bohl. "The non-conference schedule is certainly daunting. Texas Tech played really well in their bowl game against Ole Miss and had an exceptional year overall. Portland State is going to be a very competitive team. The University of Texas on the road is always going to be a challenge and then App State I think has made a name for itself winning some of the games they have in recent years. It is no doubt going to be one of the most challenging non-conference schedules we've played since we've been at Wyoming. It is great having the number of home games we have this season and particularly having them early in the season."

No More Divisions

One of the biggest changes for the 2023 Mountain West Football season is there are no longer Mountain and West Divisions. The 2023 MW season will feature a single division format for the first time since 2012 and the two teams with the highest Conference winning percentage will compete in the championship game.



OFFENSE


Quarterbacks

The quarterback room for the Wyoming Cowboys has three familiar faces back and three newcomers. Returning starter **Andrew Peasley** is back for his final college season after earning Honorable Mention All-Mountain West honors last season. He is joined by two other returners in junior **Jayden Clemons** and sophomore **Evan Svoboda**. The newcomers include redshirt freshman **Carson May**, who transferred from the University of Iowa in the summer of 2023; true freshman **Kaden Anderson** from Southlake, Texas, who signed with Wyoming in the early signing period in December of 2022; and true freshman **Gage Brook**, who comes to Wyoming from Rocky Mountain High School in Fort Collins, Colo.

"Andrew (Peasley) will be a sixth-year player. He is a resilient player and earned the respect of his teammates last year by being elected a captain," said Bohl. "He had a good spring, but he needs to play better this year. We have high expectations for Andrew to take another step forward.

"Behind Andrew is a young man in Evan Svoboda, who came to us a year ago from Snow Junior College and physically has the stature of what you're looking for in an NFL quarterback. Evan has tremendous arm strength. I keep looking at the number 17 that he's wearing and have tried to draw some comparisons (to former Wyoming QB Josh Allen who wore #17), even though that is kind of hard to do. But I do think Evan could be an emerging player. Hopefully, we're not going to be in a position to have to call on him in the first game, with Andrew (Peasley) out there leading us, but we're excited with Evan's progress.

"I feel good about the quarterback room and am optimistic about that group, but we need to improve from last year."



Running Backs

The running back position for Wyoming has been one of the most productive over the last several years. There have been six 1,000-yard rushing seasons posted by Cowboy running backs in the nine previous seasons that Craig Bohl and his staff have coached at Wyoming -- two by Brian Hill (2015, '16), two by Xazavian Valladay (2019, '21), one by Nico Evans (2018) and one by Titus Swen (2022). When you eliminate the six-game, COVID-shortened season of 2020, that equates to six 1,000-yard rushers in eight full seasons.

This year's Cowboy backfield will be led by junior Dawaiian McNeely, who rushed for 356 yards in 10 games last season and averaged 5.7 yards per carry. At 6-2, 208 pounds, McNeely provides Wyoming with a big back who is both physical but also possesses good speed. He exploded for a 61-yard TD run against Hawai'i last season. Another exciting returner is sophomore D.Q. James. James rushed for 346 yards as a redshirt freshman in 2022. He averaged an amazing 8.7 yards per carry on only 40 carries. James provides Wyoming with a break-away threat at running back. At 5-7 and 170 pounds, his speed and quickness are his main weapons, but he has shown the strength to break tackles. He had two 100-yard rushing games in 2022, running for 179 yards on 14 carries at Hawai'i, including a seasonlong run of 74 yards. James rushed for 120 yards on only 10 carries against Utah State. The Cowboys also added an experienced back this offseason through the transfer portal. Junior Harrison Waylee comes to Wyoming from Northern Illinois. As a sophomore in 2022, Waylee earned Third Team All-Mid-American Conference (MAC) honors at running back in voting by MAC head coaches. He also was named to the Pro Football Focus (PFF) Third Team All-MAC squad. Waylee led NIU in rushing for the 2022 season, with 899 rushing yards on 165 carries and scored five rushing touchdowns. The third-year sophomore had three 100-yard rushing games in 2022, including a career best 230-yard game at Ball State in which he also scored three rushing TDs. His other 100-yard rushing games in '22 were 158 rushing yards at Eastern Michigan and 138 yards vs. Central Michigan. He has eight career 100-yard rushing games.

"Dawaiian McNeely, before he got hurt last year, was in the midst of having a heck of a year," said Bohl. "He's gotten bigger -- he's about 210 pounds now. He runs with great forward lean. He's a slasher. Dawaiian has capable hands out of the backfield catching the ball.

"We've added a transfer from Northern Illinois in Harrison Waylee. Harrison rushed for over 150 yards (179 yards) when he played against us in 2021. I know he also had a big game against Georgia Tech (144 yards) during that season. Anytime that we've been successful, we've always had a 1-2 punch. Harrison is a very capable running back, and Dawaiian, we think, has a huge upside.

"Behind those two, we have a young man, D.Q. James, who gives us an element of change of direction and acceleration that is different from Dawaiian and Harrison. D.Q. is an under-sized guy but he can go sideways and forward as fast as about anyone that I've ever coached.

"Those will be our top three running backs. We feel really good about our group of running backs when they're all healthy. I think that will be the strength of our offense."



Dae shed Mgir steedhii

Wyoming will return one of the top tight ends in the Mountain West Conference this season in graduate Treyton Welch. Welch was named First Team All-Mountain West in 2022 by Pro Football Focus. He was the only Mountain West tight end to rank in the Top 10 in the MW in TD receptions last season. He tied for No. 4 in the Mountain West in TD receptions, with five total. Welch received an "A" grade from PFF (Pro Football Focus) for the 2022 season. He caught 22 passes for 308 yards, averaging 14.0 yards per reception. His best game of the season was in the Arizona Bowl vs. Ohio, catching five passes for 91 yards and 1 TD. John Michael Gyllenborg is a sophomore who had an excellent spring after playing a limited role as a redshirt freshman in '22. The Cowboys also return senior Colin O'Brien, who was limited last season due to injury, but gives Wyoming another experienced tight end.

BACKFIELD 18 Kaden Anderson Gage Brook 185 Fr. Jayden Clemons 210 Jr. Carson May 221 RFr. **Andrew Peasley** 213 Gr. 17 Evan Svoboda So. Ht. CI. Mitchell Anderson 183 190 5-8 Jr. Jamari Ferrell 210 Jeremy Hollingsworth 5-9 Jr. Tyler <u>Jacklich</u> 6-3 205 Fr. D.Q. James 170 So. Dawaiian McNeely Jr. 180 **Keany Parks** Fr. L.J. Richardson 215 RFr. 22 Sam Scott 230 So. Harrison Waylee 5-10 198 Jr. Caleb Driskill 235 220 Kimball Madsen 6-1 6-2 Cooper Mailand



The Pokes also return a veteran fullback in junior Caleb Driskill. He will be utilized at fullback and can also be used in some different formations as he is an effective receiver, as well as being an outstanding blocker.

"Our two tight ends, Treyton Welch and John Mike (Gyllenborg), we think are exceptional. Treyton is a very experienced player and John Mike played a little bit last year. Colin O'Brien is another veteran who has shown good ability when healthy. Like the running backs, we're strong at the tight end position.

"At fullback, Čaleb Driskill is going to be our main guy. We will line up with a fullback at times, but we're going to move him around some."

Wide Receivers

There are a number of wide receivers who return for the Cowboys in 2023 and UW also added two experienced wideouts through the transfer portal. Graduates Wyatt Wieland and Ryan Marquez are back and are joined by a third graduate in Gunner Gentry. Gentry missed all of last season due to injury. Juniors Alex Brown and Will Pelissier are two Cowboys who have seen a lot of playing time. Wieland is UW's top returning receiver, catching 23 passes in 2022 for 299 yards. Marquez provides the Pokes with a smart player who also has outstanding leadership qualities. Gentry has struggled with injuries throughout his career. but came out of spring practice healthy and is eager to contribute in his final season. Brown began to come into his own toward the end of last season and caught the winning touchdown pass in Wyoming's "Border War" win over Colorado State. Pelissier, who missed four games a year ago due to injury, possesses excellent speed and gives the Pokes a legitimate deep threat.

The two transfers who joined the Wyoming roster this offseason are **Ayir Asante** from Holy Cross and **Devin Boddie Jr.** from Vanderbilt. Asante earned Second Team All-Patriot League honors at wide receiver for the Crusaders in three consecutive seasons (2019, '20 and '21). Boddie Jr. was part of the Commodores' program the past four seasons as a wide receiver. His

best season came in 2021 when he ranked fourth on the team, catching 29 passes for 263 yards.

Three other receivers with some playing experience include: junior Caleb Cooley, who is also UW's punt returner; sophomore Jaylen Sargent; and redshirt freshman Caleb Merritt. A number of young wide receivers are also waiting for their opportunity to prove themselves.

There is no denying that being more productive in the passing game was a focus for the Wyoming coaching staff in the offseason.

"This is a group that needs to improve in their play-making ability," said Bohl. "Wyatt Wieland is a sixth-year player, who has shown a really good ability to make plays. Ryan Marquez is another veteran who has graduated already and will provide us good experience. Alex Brown possesses really good down-field speed. The other guy who has good speed is Will Pelissier.

RECEIVERS (20) Wide Receivers Ht.

<u>Wide</u>	Receivers	Ht.	Wt.	<u>CI.</u>
	Ayir Asante	6-0	174	Jr.
	Devin Boddie Jr.	5-11	175	Jr.
	Bricen Brantley	6-3	175	Fr.
9	Alex Brown	6-4	198	Jr.
24	Charlie Coenen	6-0	194	RFr.
19	Caleb Cooley	5-7	168	Jr.
16	Gunner Gentry	6-3	208	Gr.
	Kayden LaFramboise	6-4	195	Fr.
85	Chase Locke	6-3	204	Jr.
20	Ryan Marquez	6-1	200	Gr.
23	Caleb Merritt	5-11	187	RFr.
83	Will Pelissier	6-3	205	Jr.
8	Jaylen Sargent	6-2	183	So.
14	Justin Stevenson	6-1	184	Fr.
11	Wyatt Wieland	6-1	207	Gr.
<u>Tigh</u>	t Ends	Ht.	Wt.	<u>CI.</u>
84	John Michael Gyllenborg	6-5	243	So.
86	Nick Miles	6-5	259	Jr.
88	Colin O'Brien	6-6	245	Sr.
87	Isaac Schoenfeld	6-5	256	RFr.
81	Treyton Welch	6-3	241	Gr.

"This group is going to need to emerge. We have some older, experienced guys but now it's time for them to shine.

"We watched an extensive amount of tape on both Ayir (Asante) and Devin (Boddie Jr.). We've got quite a bit of experience in FCS football -- Asante was at Holy Cross -- and watching the teams that he played against we got a good feel for him. There are a lot of really good players in FCS football and when they're hungry and you can identify the right ones they can add great value to your team.

"Boddie showed some play-making ability at Vanderbilt where he was able to stretch the field. They're both going to be on campus this summer, and it will be good to have them here to get acclimated to our program."



Offensive Line

Wyoming's offensive line is another unit that has been very productive the last several seasons. Wyoming's offense ranked third in the Mountain West in rushing for the '22 season, averaging 181.4 rushing yards per game, and paved the way for another 1,000yard rusher. The O-Line also ranked No. 3 in the MW and No. 30 in the nation in fewest sacks allowed (only 1.46 per game) and were No. 3 in the conference and No. 25 in the FBS in fewest tackles for loss allowed (4.46 per game). The leaders of the offensive line in 2023 will be graduate offensive tackle Frank Crum and junior center Nofoafia Tulafono. Crum has started 36 of 43 career games he has played as a Cowboy. He will be making a change this year, moving from right tackle, where he has played throughout his college career, to left tackle. Tulafono started all 13 games at center for the Cowboys a year ago and will return to make the offensive line calls for the Pokes. Tulafono was selected by Pro Football Focus (PFF) as a Second Team All-Mountain West performer in 2022 and Crum earned Third Team honors from PFF. Sophomore Jack Walsh may be the most versatile member of the offensive line unit. Walsh can play both quard and tackle.

He started two games at right guard as a redshirt freshman last season and is slotted to start at that spot entering the '23 season. Another sophomore, Caden Barnett, earned a start in '22 as a redshirt freshman, filling in for Crum when he was injured for one game. Barnett is the projected starter at right tackle heading into the '23 season. The projected starter at left guard is redshirt freshman Wes King.

"Our left tackle, Frank Crum, is another graduate and sixth-year player," said Bohl. "He'll move over from right tackle to left tackle this season. He was on the trajectory of having a great year a year ago and then received a hit that had an effect on his neck. He came back from that but didn't play as well toward the end of the season. We anticipate that Frank is going to have a great year. We list him at 6' 7" but I think he may be closer to 6' 8" and 315 pounds. He has excellent feet and great range. He's what you're looking for in a prototypical left tackle.

"The left guard, Wes King, is an emerging player. He redshirted last year. He had a really exceptional spring, and I think he is up a little over 300 pounds now.

"Fia (Nofoafia Tulafono), our center, was really capable last year. He's cut down a little bit of weight and is an experienced player.

"Jack Walsh can play both tackle and guard. We're going to start him out at right guard. He also had an excellent spring.

"Caden Barnett played some right tackle last year when Frank (Crum) was down. Caden had shoulder surgery this offseason, so he missed spring football, but overall I think this group is going to be an imposing offense line. With our non-conference schedule, it is going to be important to provide good protection for our quarterback and then also provide the ability to pop some lanes open for our running backs.

"I would say the sixth guy for us on the offensive line would be Rex Johnsen (redshirt freshman offensive guard) and Luke Sandy (redshirt freshman center/offensive guard) would be our seventh. Between Forrest Scheel (redshirt freshman offensive tackle) and JJ Uphold (sophomore offensive tackle) we're trying to find out who our eighth would be."

0	FI	2 2	NS	W	21	IN	13	М	B	N	(19	n
												1

	Cent	ers	Ht.	Wt.	<u>CI.</u>
ı	57	Luke Sandy	6-2	289	RFr.
ı	77	Nofoafia Tulafono	6-2	323	Jr.
	<u>Guar</u>	ds	Ht.	Wt.	<u>CI.</u>
ı	55	Ethan Drewes	6-3	278	Jr.
ı	70	Rex Johnsen	6-5	294	RFr.
ı	78	Wes King	6-5	292	RFr.
ı	66	Ethan Shipp	6-4	308	So.
ı	79	Jack Walsh	6-3	309	So.
	<u>Tack</u>	les	Ht.	Wt.	<u>CI.</u>
١	72	Caden Barnett	6-5	305	So.
ı	75	Frank Crum	6-7	315	Gr.
ı		Jake Davies	6-7	250	Fr.
d		Quinn Grovesteen-Matchey	6-6	240	Fr.
ı	74	Forrest Scheel	6-7	295	RFr.
ı	61	JJ Uphold	6-5	285	So.
	<u>Offe</u>	nsive Linemen	Ht.	Wt.	<u>CI.</u>
ı		Abraham Bangoura	6-5	250	Fr.
ı	53	Dante Gavito	6-3	291	So.
		Nathan Geiger	6-5	265	Fr.
١		Brandt Rice	6-5	290	Fr.
ı		Kuba Tyszka	6-6	275	Fr.
ı		Wyatt Walters	6-4	290	Fr.



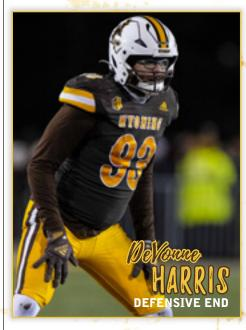
DEFENSE

Defensive Line

A dynamic group of players returns for the Cowbovs on the defensive line. On the interior, the nose tackle and defensive tackle positions will be manned by graduate Cole Godbout and junior Jordan Bertagnole, respectively. Both were named to the Athlon Sports First Team Preseason All-Mountain West Team for 2023. Godbout entered the 2022 season as a leading All-Conference candidate and the leader of the UW defensive line. He had earned Honorable Mention All-Mountain West honors in 2021 from Mountain West head coaches and media and was voted a 2022 team captain by his teammates. Godbout was outstanding in the first six games of the '22 campaign, recording 32 tackles, 11 quarterback hurries, 4.5 tackles for loss and one pass breakup. He suffered a foot injury against San Jose State that forced him to miss the final six regular-season games, before returning to start in the Arizona Bowl. He is poised for a big year in his final season for the Cowboys in '23. Bertagnole has started 21 of 30 career games at defensive tackle entering his junior season. He recorded 51 total tackles, 5.5 sacks and 7.5 tackles for loss in 11 games during the 2022 season. He was forced to miss the Boise State and Fresno State games late in the season due to injury, but returned for the Arizona Bowl. A very disruptive force in the middle of the Cowboy defense, Bertagnole earned Second Team All-Conference honors from Phil Steele in 2022. They will be backed up by junior Gavin Meyer and sophomore Ben Florentine. Meyer stepped in for Godbout in the second half of the season and totaled 40 tackles, recorded 4.0 sacks and 5.0 tackles for loss. Florentine saw action in two games at the end of the season. Junior Caleb Robinson returns after playing in all 13 games in '22 and starting two. Redshirt freshman Jaden Williams appeared in the final three games of the year.

Wyoming returns both of its starting defensive ends from last season in junior DeVonne Harris and sophomore Braden Siders. Harris earned Honorable Mention All-MW honors as a sophomore from MW media and coaches. He was also named to the 2023 First Team Preseason All-Mountain West Team by Phil Steele. Siders was selected an Honorable Mention Freshman All-American last season by College Football News (CFN). The duo led the Cowboys in sacks and tackles for loss. Harris was the team leader in sacks with 8.0 and ranked second in TFLs with 13.0. Siders was the team leader in tackles for loss (13.5) and was second in sacks (7.0). They will be joined this season by sophomore Sabastian Harsh, who is back healthy. Harsh missed the entire 2022 season after being injured in fall camp a year ago.

"I think our strength is going to be our defensive front this year," said Bohl. "We have three defensive tackles who we believe are really bona fide quality players. Cole Godbout is a sixth-year guy who got hurt last year. He's right at 290. Cole was having an outstanding year before he got hurt and played very well for us two years ago. Jordan Bertagnole, like Cole, is an experienced and talented interior D-lineman for us, and Gavin Meyer really played well last year and had a great spring. Those three have separated themselves as our three best interior defensive linemen. Ben Florentine, a sophomore, would be our fourth. We feel really good about the defensive tackle position.



"Our defensive end group is another one where we believe we will have good depth. The top guy coming into last season, Sabastian Harsh, got hurt in our last scrimmage in fall camp and missed the entire season. But he is back full speed. We feel really good about his ability. We have DeVonne Harris back from an outstanding season, and we have another young defensive end in Braden Siders, who played extremely well last year as a redshirt freshman. Those three will provide us with a strong core of talent at defensive end. They are all good pass rushers. They drop into coverage at times, and we're anticipating great things from them. We're looking for a fourth guy right now to include in that rotation.


"Our front, between our defensive tackles and defensive ends, have good depth with experienced and talented players."

The state of the s	11-41	4-4-6	1 i -i 7 i	4 -4 1 4	пп
DEFE			3 F 171	- 7	

Nose	Tackles	Ht.	Wt.	CI.
63	Ben Florentine	6-1	268	So.
94	Cole Godbout	6-4	290	Gr.
90	Gavin Meyer	6-4	280	Jr.
<u>Defe</u>	nsive Tackles	Ht.	Wt.	<u>CI.</u>
96	Jordan Bertagnole	6-4	287	Jr.
	Cody Crawford	6-1	280	Fr.
	Dante Drake	6-3	267	Fr.
95	Caleb Robinson	6-2	296	Jr.
-	Lucas Samsula	6-4	255	Fr.
91	Jaden Williams	6-4	278	RFr.
	Jayden Williams	6-3	270	Fr.
<u>Defe</u>	nsive Ends	Ht.	Wt.	<u>CI.</u>
99	Keelan Cox	6-5	243	So.
59	Ethan Day	6-4	244	So.
	Jaxon Galica	6-5	230	Fr.
93	DeVonne Harris	6-4	230	Jr.
54	Sabastian Harsh	6-3	242	So.
34	Braden Siders	6-3	235	So.
55	Kevin Sjogren	6-5	240	RFr.
	Jordan Turnbull	6-5	215	Fr.
	Tell Wade	6-3	250	Fr.
40	Tyce Westland	6-5	240	So.

Linebackers

Wyoming returns both of its starting linebackers in junior middle linebacker Easton Gibbs and junior weak-side linebacker Shae Suiaunoa. The two also return as the Cowboys' two leading tacklers. Gibbs led the Pokes with 121 tackles in 2022 and Suiaunoa was second with 70. Gibbs also ranked No. 3 in the Mountain West Conference and 22nd nationally in tackles last season, averaging 9.3 tackles per game. With his 121 tackles he became only the 61st Cowboy in the 126-year history of Cowboy Football to record 100 tackles in a single season. Gibbs' 121 tackles tied him for the 18th best single-season tackle total in school history with former UW linebackers Bruce Mowry (1983) and Jim Talich (1997). Gibbs was named to the First Team All-Mountain West team in voting by MW head coaches and media, and was selected



First Team All-MW by Phil Steele. He has been named to 2023 First Team Preseason All-MW teams by both Athlon Sports and Phil Steele. In his first season as a starter, Suiaunoa had an outstanding season, including being named MW Defensive Player of the Week for his performance versus Northern Colorado. The two will be backed up by two other Cowboys with playing experience in sophomore weak-side linebacker Cole DeMarzo and junior middle linebacker Connor Shay.

"Our bell cow is going to be Easton Gibbs. He's a pro prospect," said Bohl. "Our MIKE (middle) linebacker position through the years has produced quite a few good players for us. Easton stepped into that position last year after moving over from the WILL (weak-side) position. He had some big shoes to fill in Chad Muma, who is now playing for the Jacksonville Jaguars. Of course, Logan Wilson played for us and now starts at middle linebacker for the Cincinnati Bengals. Both Logan and Chad started their careers here playing the WILL position and transitioned over to MIKE. Easton is on the same track as those two. He really played well last year, and we certainly think he'll have another good year for us this year.

"Shae Suiaunoa had a good season last year on the weak-side, and Cole DeMarzo also played well for us at that position. Those two give us an experienced tandem there. The guy who really had a great spring was Connor Shay, so we'll keep an eye on him to contribute. He started to step into his own."

LINEBACKERS (

Line	backers	Ht.	Wt.	<u>CI.</u>
25	Cole DeMarzo	6-4	228	So.
28	Easton Gibbs	6-2	235	Jr.
41	Cayden Hawkins	6-3	210	RFr.
	Brady Hultman	6-1	215	Fr.
33	Connor Shay	6-2	230	Jr.
43	Shae Suiaunoa	6-3	231	Jr.
45	Read Sunn	6-2	232	So.
49	Nic Talich	6-0	221	So.
44	Micah Young	6-2	210	So.

Nickel Backs

In the seventh game of the 2022 season, redshirt freshman **Wrook Brown** stepped into the starting lineup and he held onto the starting spot for the final seven games of the season. Brown continued to grow into his starting role as the season progressed and will enter the 2023 season with the confidence of his coaches and teammates. He will be joined at the nickel back position by redshirt freshman **Malique Singleton** and sophomore **Jovan Marsh**.

"Wrook (Brown) was inserted into the starting lineup midway through last season and finished off on a really high note," said Bohl. "He improved his man coverage skills, and he's an excellent tackler. Wrook is competitive, and I'm really happy for him that he emerged and came into his own. Wrook is legit and is a good player for us. Malique Singleton is a talented young player but still has a ways to develop. We moved Jovan Marsh over from corner and he will provide us some good depth."

Cornerbacks

Wyoming's top two returners at cornerback both missed 2023 spring practice due to injury. Graduate

Deron Harrell and senior Jakorey Hawkins split starting time in their first season as Cowboys in 2022. Harrell transferred to Wyoming prior to the '22 season from the University of Wisconsin. He started four games for the Pokes last season. Hawkins also transferred to UW a year ago. He came from Ole Miss and started nine games for Wyoming in '22. While the two returners were rehabbing during '23 spring drills,' it provided an opportunity for two younger players to gain valuable experience. Sophomore Kolbey Taylor began to emerge toward the end of the 2022 season. He started his first game as a Cowboy in the 2022 Arizona Bowl, but unfortunately was called for targeting on Wyoming's first defensive series of that game and missed the remainder of the game. During 2023 spring drills, Taylor made great strides and drew the attention of the Wyoming coaching staff. The other newcomer who performed well in '23 spring practice was junior-college transfer Tyrecus Davis, who joined the Cowboys in January 2023 from Navarro Community College in Texas. Between Harrell, Hawkins, Taylor and Davis, the Wyoming cornerback position should be as competitive and deep as it has been for many years.

"We have two players returning who started for us last year in Deron Harrell and Jakorey Hawkins," said Bohl. "Both played well at times last year. Jakorey is probably the fastest guy on our team. So we have a couple experienced guys coming back. The next two guys we have at corner are talented young players. Kolbey Taylor had an exceptional spring. He's a 6-4 corner who is really long and took to coaching well this past spring. When we're really good on defense, we've had two good corners. If Kolbey keeps developing in the direction he is, he could be an outstanding corner in the Mountain West. The other guy who came in really hungry this spring was a junior-college transfer, Tyrecus Davis. He plays with a chip on his shoulder. He competes well and had a pick six in our spring game."

Salelies

The last nine games of the 2022 season, Isaac White and Wyett Ekeler started beside each other at safety and both return in 2023 for their junior seasons. White first earned his starting spot at the end of his redshirt freshman season of '21 when he started four of the final five games of the season. He started all 13 games in '22. Ekeler started 10 of the final 11 games a year ago. The two were very productive in their sophomore seasons. Ekeler ranked third on the team in tackles with 67, and White ranked fourth with 66. Ekeler added seven pass break-ups and one interception. White excelled in run support, recording 4.0 tackles for loss and 0.5 sack, while also breaking up three passes. Their experience playing side-by-side should be a big plus for Wyoming this season. Behind them are two sophomores. Buck Coors came out of spring practice as the back-up to Ekeler at free safety. Andrew Johnson is listed as the back-up to White at strong safety.

"Wyett Ekeler is the younger brother of Austin Ekeler, who plays running back for the Los Angeles Chargers," said Bohl. "Wyett runs well and hits well. He is an emerging player for us. Next to him is Isaac White. Isaac may be the smartest football player on our team. His dad was a college coach at Notre Dame and Washington and was a head coach at the FCS level."



"Isaac is a really capable tackler and is always one step ahead of everyone else. The guy who is kind of the wild card right now is Buck Coors. He got hurt last season, but he is a heat-seeking missile. Andrew Johnson is backing up Isaac and is a Wyoming native from Cheyenne."

SECONDARY (23)

è				,	
9	Corr	<u>ierbacks</u>	Ht.	Wt.	<u>CI.</u>
		Ian Bell	6-1	180	Fr.
		Chauncey Carter	6-0	175	Fr.
	9	Tyrecus Davis	5-10	181	Jr.
į	11	Josh Dixon	5-11	178	RFr.
	5	Deron Harrell	6-2	182	Gr.
	7	Jakorey Hawkins	5-11	187	Sr.
		Naz Hill	6-3	180	Fr.
	29		5-10	194	So.
	6	Kolbey Taylor	6-4	186	So.
	26	Daylen Wilson	5-11	181	Jr.
	<u>Free</u>	<u>Safeties</u>	Ht.	Wt.	<u>CI.</u>
	8	Buck Coors	5-11	190	So.
	32	Jevon Davis	6-0	203	So.
		Wyett Ekeler	5-11	197	Jr.
	37	Brenndan Warady	5-11	192	So.
	<u>Stro</u>	ng Safeties	Ht.	Wt.	<u>CI.</u>
	3	Andrew Johnson	6-1	192	So.
	21	Koa McIntyre	6-0	206	RFr.
		TJ Urban	6-1	203	RFr.
	42	Isaac White	6-1	205	Jr.
,	Safe	ties	Ht.	Wt.	<u>CI.</u>
		Jones Thomas	6-2	180	Fr.
		Miles Tucker	6-0	190	Fr.
	Nick	el Backs	Ht.	Wt.	<u>CI.</u>
	2	Wrook Brown	5-11	185	So.
	22	Jovan Marsh	5-11	195	So.
W.	24	Maligue Singleton	6-0	190	RFr.

SPECIAL TEAMS

Place-lifekers, Punters, Long Snappers and Holders

One of the nation's best place-kickers will return for the Cowboys in 2023. Junior John Hoyland made 22 of 25 field goals (88.0 percent) in 2022. In addition to leading the Mountain West and ranking No. 7 in the nation in field goals made at 1.69 per game. His 22 field goals set a new Wyoming single-season school record. He broke the record of former Cowboy All-America kickers Cory Wedel, who made 20 field goals in 1996, and J.D. Wallum, who made 20 in 2001. Hoyland's field-goal percentage of 88.0 percent in 2022 was No. 2 in the MW and No. 18 nationally. He made four field goals of over 50 yards in the 2022 season -- 51, 53, 53 and 55. His 55-yarder was tied for the fifth longest in the FBS last season and was the longest in the Mountain West in '22. Hoyland was named a Semifinalist for the 2022 Lou Groza Award. He was named a 2022 PFF (Pro Football Focus) Second Team Mid-Season All-American. Hoyland was selected First Team All-Mountain West by MW media and head coaches and he was the MW Special Teams Player of the Week three times last season. He has been named a 2023 Preseason Second Team All-American by Athlon Sports and Preseason Third Team All-American by Phil Steele.

Clayton Stewart is back as Wyoming's returning starter at punter. The graduate punter was an Honorable Mention All-MW selection by MW media and coaches in 2022. He ranked No. 3 in the conference

and No. 33 in the nation in punting in '22, averaging 43.8 yards per punt. He will be ably backed up by junior Ralph Fawaz, who served as UW's starting punter in 2021.

Stewart will once again serve as the holder for PATs and field goals. Sophomore Carson York will handle all long-snapping duties for the second consecutive season. He was Wyoming's long snapper for all 13 games in his true freshman season of 2022.

"John (Hoyland) had an exceptional year last year," said Bohl. "He does our field goals, PATs and kickoffs. John has really good accuracy. We've been blessed to have some very good place-kickers. A couple of years ago, Cooper Rothe, was one of three finalists for the Lou Groza Award. John has begun to rival Cooper's competency. John hit a 55-yarder last year, and we're excited about having him back.

"At the punting position, Clayton Stewart servedus well last season. He did a nice job, and we have a lot of confidence in him.

"When you're talking about the wins that we had last season, a couple of the key components in those wins were making our field goals: and turning the field over with our punting game. Both Clayton and John are experienced players and we're going to have to leverage their strengths going into this year."

SP	SPECIALISTS (4)								
Place-kickers Ht. Wt. C									
46	John Hoyland	5-10	194	Jr.					
Punt	ters	Ht.	Wt.	<u>CI.</u>					
27		6-1	200	Jr.					
39	Clayton Stewart	6-1	215	Gr.					
Long Snappers Ht. Wt. Cl.									
52	Carson York	6-1	201	So.					



ZOZ3 SEASON OUTLOOK ALPHABETICAL ROSTER

1							The state of the s
No.		Pos.	Ht.			Ex.	Hometown (Last School)
							Southlake, Texas (Southlake Carroll)
							Folsom, Calif. (Folsom)
		OT	6-5				Justin, Texas (Northwest)
	Jordan Bertagnole	DT	6-4	287	Jr.	3L	Casper, Wyo. (Natrona County)
	Alex Brown		6-4		Jr.		Spring, Texas (Klein Collins)
		N	5-11	186	So.	1L	Salado, Texas (Salado)
12		QB	6-1	210	Jr.	1L	Lehi, Utah (University of Utah)
24D	Charlie Coenen	WR	6-0	194	RFr.		Chanhassen, Minn. (Chanhassen)
19	Caleb Cooley	WR	5-7	168	Jr.	2L	Chico, Calif. (Butte C.C., Calif.)
8D	Buck Coors	FS	5-11	190	So.	SQ	Loveland, Colo. (Resurrection Christian)
99	Keelan Cox	DE	6-5	243	So.	SQ	Missouri City, Texas (University of Alabama)
75	Frank Crum	OT TO	6-7	315	Gr.	4L	Laramie, Wyo. (Laramie)
32	Jevon Davis*	FS	6-0	203	So.	TR	Casper, Wyo. (Black Hills State)
9D	Tyrecus Davis*	СВ	5-10	181	Jr.	JC	Greenville, Texas (Navarro C.C., Texas)
59	Ethan Day*	DE	6-4	244	So.	JC	Copperopolis, Calif. (Modesto C.C, Calif.)
25	Cole DeMarzo	LB	6-4	228	So.	1L	Hilton Head, S.C. (Michigan State University)
11D	Josh Dixon	СВ	5-11	178	RFr.	RS	McKinney, Texas (McKinney)
55D	Ethan Drewes	OG	6-3	278	Jr.	1L	Longmont, Colo. (University of Northern Colorado)
36	Caleb Driskill	FB	6-2	244	Jr.	2L	Gillette, Wyo. (Thunder Basin)
31	Wyett Ekeler	FS	5-11	197	Jr.	2L	Windsor, Colo. (Windsor)
27	Ralph Fawaz	Р	6-1	200	Jr.	1L	Cache, Okla. (Cache)
63	Ben Florentine	NT	6-1	268	So.	1L	Anaheim, Calif. (Servite)
53	Dante Gavito*	0L	6-3	291	So.	TR	Fort Lupton, Colo. (Fort Lewis College)
16	Gunner Gentry	WR	6-3	208	Gr.	3L	Aurora, Colo. (Grandview)
28	Easton Gibbs	LB		235			Temecula, Calif. (Temecula Valley)
	Cole Godbout						Hudson, Wis. (Hudson)
	John Michael Gyllenborg	TE					Leawood, Kan. (Rockhurst)
							Denver, Colo. (University of Wisconsin)
							Big Lake, Minn. (Big Lake)
							Scottsbluff, Neb. (Scottsbluff)
							Highlands Ranch, Colo. (Valor Christian)
							Montgomery, Ala. (Ole Miss)
							Longmont, Colo. (Skyline)
							Broomfield, Colo. (Legacy)
							Lancaster, Texas (Lancaster)
							Logan, Iowa (Logan-Magnolia)
							Cheyenne, Wyo. (Central)
							Appleton, Wis. (Appleton North)
							San Antonio, Texas (USC)
							Mountain View, Wyo. (Mountain View)
							Arvada, Colo. (Pomona)
							Robbins, Ill. (Marist)
							Fremont, Neb. (Archbishop Bergan Catholic)
					The second second		Ceres, Calif. (Central Catholic)
					30.00		St. Louis, Mo. (John Burroughs)
90	Gavin ivieyer	IVI	6-4	280	Jr.	JL	Franklin, Wis. (Franklin)
	18 25D 72 96 9 2 12 24D 19 8D 99 75 32 9D 59 25 11D 55D 36 31 27 63 53	18 Kaden Anderson* 25D Mitchell Anderson 72 Caden Barnett 96 Jordan Bertagnole 9 Alex Brown 2 Wrook Brown 12 Jayden Clemons 24D Charlie Coenen 19 Caleb Cooley 8D Buck Coors 99 Keelan Cox 75 Frank Crum 32 Jevon Davis* 9D Tyrecus Davis* 59 Ethan Day* 25 Cole DeMarzo 11D Josh Dixon 55D Ethan Drewes 36 Caleb Driskill 31 Wyett Ekeler 27 Ralph Fawaz 63 Ben Florentine 53 Dante Gavito* 16 Gunner Gentry 28 Easton Gibbs 94 Cole Godbout 84 John Michael Gyllenborg 5 Deron Harrell 93 DeVonne Harris 54 Sabastian Harsh 41 Cayden Hawkins 7D Jakorey Hawkins 7D Jakorey Hawkins 7D Jakorey Hawkins 14 Cayden Hollingsworth 15 Jenny Hollingsworth 16 John Hoyland 17 D.Q. James 18 Chase Locke 18 Kimball Madsen 20 Ryan Marquez 22 Jovan Marsh 21 Koa McIntyre 30 Dawaiian McNeely 23 Caleb Merritt	18Kaden Anderson*QB25DMitchell AndersonRB72Caden BarnettOT96Jordan BertagnoleDT9Alex BrownWR2Wrook BrownN12Jayden ClemonsQB24DCharlie CoenenWR19Caleb CooleyWR8DBuck CoorsFS99Keelan CoxDE75Frank CrumOT32Jevon Davis*FS9DTyrecus Davis*CB59Ethan Day*DE25Cole DeMarzoLB11DJosh DixonCB55DEthan DrewesOG36Caleb DriskillFB31Wyett EkelerFS27Ralph FawazP63Ben FlorentineNT53Dante Gavito*OL16Gunner GentryWR28Easton GibbsLB94Cole GodboutNT84John Michael GyllenborgTE5Deron HarrellCB93DeVonne HarrisDE54Sabastian HarshDE41Cayden HawkinsLB7DJakorey HawkinsCB21Jeremy HollingsworthRB46John HoylandPK7D.Q. JamesRB70Rex JohnsenOG3Andrew JohnsonSS78Wes KingOG85Chase Loc	18 Kaden Anderson* QB 6-4 25D Mitchell Anderson RB 5-8 72 Caden Barnett OT 6-5 96 Jordan Bertagnole DT 6-4 9 Alex Brown WR 6-4 2 Wrook Brown N 5-11 12 Jayden Clemons QB 6-1 24D Charlie Coenen WR 6-0 19 Caleb Cooley WR 5-7 8D Buck Coors FS 5-11 99 Keelan Cox DE 6-5 75 Frank Crum OT 6-7 32 Jevon Davis* FS 6-0 9D Tyrecus Davis** CB 5-10 59 Ethan Day* DE 6-4 25 Cole DeMarzo LB 6-4 11D Josh Dixon CB 5-11 55D Ethan Drewes OG 6-3 36 Caleb Dris	18 Kaden Anderson* QB 6-4 221 25D Mitchell Anderson RB 5-8 183 72 Caden Barnett OT 6-5 305 96 Jordan Bertagnole DT 6-4 287 9 Alex Brown WR 6-4 198 2 Wrook Brown N 5-11 186 12 Jayden Clemons QB 6-1 210 24D Charlie Coenen WR 6-0 194 19 Caleb Cooley WR 5-7 168 8D Buck Coors FS 5-11 190 99 Keelan Cox DE 6-5 243 75 Frank Crum OT 6-7 315 32 Jevon Davis* FS 6-0 203 9D Tyrecus Davis* CB 5-10 181 59 Ethan Day* DE 6-4 244 25 Cole DeMarzo <	18 Kaden Anderson* QB 6-4 221 Fr. 25D Mitchell Anderson RB 5-8 183 So. 72 Caden Barnett OT 6-5 305 So. 96 Jordan Bertagnole DT 6-4 287 Jr. 9 Alex Brown WR 6-4 198 Jr. 9 Alex Brown N 5-11 186 So. 12 Jayden Clemons QB 6-1 210 Jr. 24D Charlie Coenen WR 6-0 194 RFr. 19 Caleb Cooley WR 5-7 168 Jr. 19 Caleb Cooley WR 5-7 168 Jr. 19 Caleb Cooley WR 5-7 168 Jr. 29 Keelan Cox DE 6-5 213 So. 99 Keelan Cox DE 6-6 243 So. 10 Tyrecus Davis**<	18 Kaden Anderson* QB 6-4 221 Fr. HS 25D Mitchell Anderson RB 5-8 183 So. SQ 72 Caden Barnett OT 6-5 305 So. 1L 96 Jordan Bertagnole DT 6-4 287 Jr. 3L 96 Jordan Bertagnole DT 6-4 287 Jr. 3L 9 Alex Brown WR 6-4 198 Jr. 3L 2 Wrook Brown N 5-11 186 So. 1L 12 Jayden Clemons QB 6-1 210 Jr. 1L 24 Wrook Brown RB 6-0 194 RFr. RS 24 Caleb Cooley WR 6-7 168 Jr. 2L 240 Chacle Cooley WR 6-7 165 Jr. 1L 190 So. SQ 6-8 243 So. JR

SEASON OUTLOOK

Z3 SEASON LPHABETIGAL

<.■			1					
	No.	Name	Pos.	Ht.	Wt.	Class	Ex.	Hometown (Last School)
4	86	Nick Miles	TE	6-5	259	Jr.	2L	Parker, Colo. (Chaparral)
	88	Colin O'Brien	TE	6-6	245	Sr.	2L	Mission Viejo, Calif. (Saddleback C.C., Calif.)
ī	6	Andrew Peasley	QB	6-2	213	Gr.	1L	La Grande, Ore. (Utah State)
	83	Will Pelissier	WR	6-3	205	Jr.	2L	Big Horn, Wyo. (Big Horn)
Ī	26	L.J. Richardson	RB	6-1	215	RFr.	RS	Bellevue, Neb. (Bellevue West)
	95	Caleb Robinson	DT	6-2	296	Jr.	3L	Omaha, Neb. (Burke)
Ī	57	Luke Sandy	C/OG	6-2	289	RFr.	RS	Elizabeth, Colo. (Legend)
	8	Jaylen Sargent	WR	6-2	183	So.	SQ	Logan, Utah (Logan)
>	•74	Forrest Scheel	0T	6-7	295	RFr.	RS	Cambridge, Minn. (Iowa Central C.C., Iowa)
	87	Isaac Schoenfeld	TE	6-5	256	RFr.	RS	Rock Springs, Wyo. (Rock Springs)
7	22	Sam Scott	RB	6-2	230	So.	1L	Omaha, Neb. (Skutt Catholic)
	29	Isaac Sell	СВ	5-10	194	So.	SQ	Laramie, Wyo. (Laramie)
	33	Connor Shay	LB	6-2	230	Jr.	2L	Danville, Calif. (Monte Vista)
	66	Ethan Shipp)	OG	6-4	308	So.	SQ	Bakersfield, Calif. (Garces Memorial)
	34	Braden Siders	DE	6-3	235	So.	1L	Thornton, Colo. (Ralston Valley)
	24	Malique Singleton	N	6-0	190	RFr.	RS	East Anchorage, Alaska (Grandview, Colo.)
	55	Kevin Sjogren	DE	6-5	240	RFr.	1L	Palisade, Colo. (Palisade)
	14	Justin Stevenson*	WR	6-1	184	Fr.	HS	Katy, Texas (Paetow)
į	39	Clayton Stewart	P/Holder	6-1	215	Gr.	1L	Flower Mound, Texas (Texas State University)
	43	Shae Suiaunoa	LB	6-3	231	Jr.	3L	Houston, Texas (Clear Lake)
Ī	45	Read Sunn	LB/LS	6-2	232	So.	2L	Wasilla, Alaska (Christ School, N.C.)
	17	Evan Svoboda	QB	6-5	245	So.	SQ	Mesa, Ariz. (Snow C.C., Utah)
-	49	Nic Talich	LB	6-0	221	So.	1L	Cody, Wyo. (Cody)
	6D	Kolbey Taylor	СВ	6-4	186	So.	1L	Houston, Texas (Pasadena Memorial)
	77	Nofoafia Tulafono	С	6-2	323	Jr.	3L	Victorville, Calif. (Oak Hills)
	61	JJ Uphold	0T	6-5	285	So	SQ	Bakersfield, Calif. (Garces Memorial)
	15	TJ Urban	SS	6-1	203	RFr.	RS	Omaha, Neb. (Millard South)
	79	Jack Walsh	OG/OT	6-3	309	So.	1L	Palatine, Ill. (Fremd)
	37	Brenndan Warady	FS	5-11	192	So.	SQ	Rancho Santa Margarita, Calif. (Mission Viejo)
١	4	Harrison Waylee*	RB	5-10	198	Jr.	TR	Johnston, Iowa (Northern Illinois University)
Ī	81	Treyton Welch	TE	6-3	241	Gr.	4L	Buffalo, Minn. (Buffalo)
	40	Tyce Westland	DE	6-5	240	So.	SQ	Pleasanton, Neb. (Pleasanton)
	42	Isaac White	SS	6-1	205	Jr.	2L	Pottstown, Pa. (Malvern Prep)
	11	Wyatt Wieland	WR	6-1	207	Gr.	3L	Colorado Springs, Colo. (Pine Creek)
Ī	91	Jaden Williams	DT	6-4	278	RFr.	RS	Inglewood, Calif. (Campbell Hall)
	26D	Daylen Wilson*	СВ	5-11	181	Jr.	TR	Pasadena, Calif. (Cal Lutheran)
Ī	52	Carson York	LS	6-1	201	So.	1L	McKinney, Texas (Rock Hill)
	44	Micah Young	LB	6-2	210	So.	1L	San Antonio, Texas (Southside)
		2 1. 2 2. 22 1. 2						

*Indicates members of the 2023 Wyoming Signing Class who were on campus at Wyoming for the 2023 Spring Semester

EXPERIENCE GODES

One-Year Letterman 1L 2L 3L HS Two-Year Letterman Three-Year Letterman JC RS SQ

High School Player the Previous Season Junior College Player the Previous Season

Redshirted Previous Season Squad Member Previous Season But Didn't Earn Letter Transfer From Another Four-Year School

SEASON OUTLOOK

ZOZ3 SEASON OUTLOOK NUMERICAL ROSTER

4_	14 0 1				~ #	_ '	n o b a a a n
No.	Name	Pos.	Ht.	Wt.	Class	Ex.	Hometown (Last School)
2	Wrook Brown	N	5-11	186	So.	1L	Salado, Texas (Salado)
3	Andrew Johnson	SS	6-1	192	So.	SQ	Cheyenne, Wyo. (Central)
4	Harrison Waylee*	RB	5-10	198	Jr.	TR	Johnston, Iowa (Northern Illinois University)
5	Deron Harrell	CB	6-2	182	Gr.	1L	Denver, Colo. (University of Wisconsin)
6	Andrew Peasley	QB	6-2	213	Gr.	1L	La Grande, Ore. (Utah State)
6D	Kolbey Taylor	СВ	6-4	186	So.	1L	Houston, Texas (Pasadena Memorial)
7	D.Q. James	RB	5-7	170	So.	1L	Lancaster, Texas (Lancaster)
7D	Jakorey Hawkins	СВ	5-11	187	Sr.	1L	Montgomery, Ala. (Ole Miss)
8	Jaylen Sargent	WR	6-2	183	So.	SQ	Logan, Utah (Logan)
8D	Buck Coors	FS	5-11	190	So.	SQ	Loveland, Colo. (Resurrection Christian)
9	Alex Brown	WR	6-4	198	Jr.	3L	Spring, Texas (Klein Collins)
9D	Tyrecus Davis*	СВ	5-10	181	Jr.	JC	Greenville, Texas (Navarro C.C., Texas)
11	Wyatt Wieland	WR	6-1	207	Gr.	3L	Colorado Springs, Colo. (Pine Creek)
11D	Josh Dixon	СВ	5-11	178	RFr.	RS	McKinney, Texas (McKinney)
1 2	Jayden Clemons	QB	6-1	210	Jr.	1L	Lehi, Utah (University of Utah)
14	Justin Stevenson*	WR	6-1	184	Fr.	HS	Katy, Texas (Paetow)
15	TJ Urban	_SS	6-1	203	RFr.	RS	Omaha, Neb. (Millard South)
16	Gunner Gentry	WR	6-3	208	Gr.	3L	Aurora, Colo. (Grandview)
17	Evan Svoboda	QB	6-5	245	So.	SQ	Mesa, Ariz. (Snow C.C., Utah)
18	Kaden Anderson*	QB	6-4	221	Fr.	HS	Southlake, Texas (Southlake Carroll)
19	Caleb Cooley	WR	5-7	168	Jr.	2L	Chico, Calif. (Butte C.C., Calif.)
20	Ryan Marquez	WR/Holder	6-1	200	Gr.	3L	Arvada, Colo. (Pomona)
21	Jeremy Hollingsworth	RB	5-9	210	Jr.	2L	Longmont, Colo. (Skyline)
21D	Koa McIntyre	SS	6-0	206	RFr.	RS	Fremont, Neb. (Archbishop Bergan Catholic)
22	Sam Scott	RB	6-2	230	So.	1L	Omaha, Neb. (Skutt Catholic)
22D	Jovan Marsh	N	5-11	195	So.	SQ	Robbins, III. (Marist)
23	Caleb Merritt	WR	5-11	187	RFr.	RS	St. Louis, Mo. (John Burroughs)
24	Malique Singleton	N	6-0	190	RFr.	RS	East Anchorage, Alaska (Grandview, Colo.)
24D	Charlie Coenen	WR	6-0	194	RFr.	RS	Chanhassen, Minn. (Chanhassen)
25	Cole DeMarzo	LB	6-4	228	So.	1L	Hilton Head, S.C. (Michigan State University)
25D	Mitchell Anderson	RB	5-8	183	So.	SQ	Folsom, Calif. (Folsom)
26	L.J. Richardson	RB	6-1	215	RFr.	RS	Bellevue, Neb. (Bellevue West)
26D	Daylen Wilson*	СВ	5-11	181	Jr.	TR	Pasadena, Calif. (Cal Lutheran)
27	Ralph Fawaz	Р	6-1	200	Jr.	1L	Cache, Okla. (Cache)
28	Easton Gibbs	LB	6-2	235	Jr.	3L	Temecula, Calif. (Temecula Valley)
29	Isaac Sell	СВ	5-10	194	So.	SQ	Laramie, Wyo. (Laramie)
30	Dawaiian McNeely	RB	6-2	208	Jr.	3L	Ceres, Calif. (Central Catholic)
31	Wyett Ekeler	FS	5-11	197	Jr.	2L	Windsor, Colo. (Windsor)
32	Jevon Davis*	FS	6-0	203	So.	TR	Casper, Wyo. (Black Hills State)
33	Connor Shay	LB	6-2	230	Jr.	2L	Danville, Calif. (Monte Vista)
34	Braden Siders	DE	6-3	235	So.	1L	Thornton, Colo. (Ralston Valley)
35	Kimball Madsen	FB	6-1	235	So.	SQ	Mountain View, Wyo. (Mountain View)
36	Caleb Driskill	FB	6-2	244		2L	Gillette, Wyo. (Thunder Basin)
37	Brenndan Warady	FS		192	Jr.	SQ	Rancho Santa Margarita, Calif. (Mission Viejo)
			5-11		So.		
39	Clayton Stewart	P/Holder	6-1	215	Gr.	1L	Flower Mound, Texas (Texas State University)
40	Tyce Westland	DE	6-5	240	So.	SQ	Pleasanton, Neb. (Pleasanton)
41	Cayden Hawkins	LB	6-3	210	RFr.	RS	Highlands Ranch, Colo. (Valor Christian)

ZOZ3 SEASON OUTLOOK NUMERICAL ROSTER

	No.	Name	Pos.	Ht.	Wt.	Class	Ex.	Hometown (Last School)
-	42	Isaac White	SS	6-1	205	Jr.	2L	Pottstown, Pa. (Malvern Prep)
	43	Shae Suiaunoa	LB	6-3	231	Jr.	3L	Houston, Texas (Clear Lake)
7	44	Micah Young	LB	6-2	210	So.	1L	San Antonio, Texas (Southside)
	45	Read Sunn	LB/LS	6-2	232	So.	2L	Wasilla, Alaska (Christ School, N.C.)
	46	John Hoyland	PK	5-10	194	Jr.	3L	Broomfield, Colo. (Legacy)
	49	Nic Talich	LB	6-0	221	So.	1L	Cody, Wyo. (Cody)
Ī	52	Carson York	LS	6-1	201	So.	1L	McKinney, Texas (Rock Hill)
	53	Dante Gavito*	0L	6-3	291	So.	TR	Fort Lupton, Colo. (Fort Lewis College)
,	54	Sabastian Harsh	DE	6-3	242	So.	1L	Scottsbluff, Neb. (Scottsbluff)
	55	Kevin Sjogren	DE	6-5	240	RFr.	1L	Palisade, Colo. (Palisade)
5	55D	Ethan Drewes	OG	6-3	278	Jr.	1L	Longmont, Colo. (University of Northern Colorado)
	57	Luke Sandy	C/OG	6-2	289	RFr.	RS	Elizabeth, Colo. (Legend)
Ī	59	Ethan Day*	DE	6-4	244	So.	JC	Copperopolis, Calif. (Modesto C.C, Calif.)
	61	JJ Uphold	OT TO	6-5	285	So.	SQ	Bakersfield, Calif. (Garces Memorial)
ī	63	Ben Florentine	NT	6-1	268	So.	1L	Anaheim, Calif. (Servite)
Ì	66	Ethan Shipp	OG	6-4	308	So.	SQ	Bakersfield, Calif. (Garces Memorial)
Ī	70	Rex Johnsen	0G	6-5	294	RFr.	RS	Logan, Iowa (Logan-Magnolia)
	72	Caden Barnett	OT TO	6-5	305	So.	1L	Justin, Texas (Northwest)
	74	Forrest Scheel	OT	6-7	295	RFr.	RS	Cambridge, Minn. (Iowa Central C.C., Iowa)
	75	Frank Crum	OT TO	6-7	315	Gr.	4L	Laramie, Wyo. (Laramie)
	77	Nofoafia Tulafono	С	6-2	323	Jr.	3L	Victorville, Cal <mark>if</mark> . (Oak Hills)
	78	Wes King	OG	6-5	292	RFr.	RS	Appleton, Wis. (Appleton North)
1	79	Jack Walsh	OG/OT	6-3	309	So.	1L	Palatine, III. (Fremd)
	81	Treyton Welch	TE	6-3	241	Gr.	4L	Buffalo, Minn. (Buffalo)
N	83	Will Pelissier	WR	6-3	205	Jr.	2L	Big Horn, Wyo. (Big Horn)
	84	John Michael Gyllenborg	TE	6-5	243	So.	1L	Leawood, Kan. (Rockhurst)
	85	Chase Locke	WR	6-3	204	Jr.	SQ	San Antonio, Texas (USC)
	86	Nick Miles	TE	6-5	259	Jr.	2L	Parker, Colo. (Chaparral)
	87	Isaac Schoenfeld	TE	6-5	256	RFr.	RS	Rock Springs, Wyo. (Rock Springs)
1	88	Colin O'Brien	TE	6-6	245	Sr.	2L	Mission Viejo, Calif. (Saddleback C.C., Calif.)
	90	Gavin Meyer	NT	6-4	280	Jr.	3L	Franklin, Wis. (Franklin)
	91	Jaden Williams	DT	6-4	278	RFr.	RS	Inglewood, Calif. (Campbell Hall)
Ī	93	DeVonne Harris	DE	6-4	230	Jr.	3L	Big Lake, Minn. (Big Lake)
	94	Cole Godbout	NT	6-4	290	Gr.	4L	Hudson, Wis. (Hudson)
	95	Caleb Robinson	DT	6-2	296	Jr.	3L	Omaha, Neb. (Burke)
	96	Jordan Bertagnole	DT	6-4	287	Jr.	3L	Casper, Wyo. (Natrona County)
	99	Keelan Cox	DE	6-5	243	So.	SQ	Missouri City, Texas (University of Alabama)
	*Indio		Wyoming S	igning Cl	ass who v	were on c	ampus at	t Wyoming for the 2023 Spring Semester

RONUNCIATION GUIDE

Player	Pronunciation
Ayir Asante	eye-EAR, uh-SANT-aye
Abraham Bangoura	bang-OR-uh
Jordan Bertagnole	burt-uh-NO-lee
Devin Boddie Jr	BAH-dee (BODY)
Keelan Cox	KEE-lun
Tyrecus Davis	tie-REEK-us (Rhymes with SEEK)
Ralph Fawaz	fuh-WAZ (Rhymes with PAUSE)
Jaxon Galiga	gul-EE-cha
Cole Godbout	GOOD- bo (Bo rhymes with No)
John Michael Gyllenborg .	GILL-un-borg (GILL not JILL)
Deron Harrell	(dur-ON, HAIR-ul)
DeVonne Harris	(duh-VONN)
	and and the second seco

Player	<u>Pronunciation</u>
Ryan Marquez	MAR-cus
Dawaiian McNeely	duh-WHY-un (Rhymes with Hawaiian)
Keany Parks	kee-ON-ee
Will Pelissier	pell-uh-SEAR (Rhymes with DEAR)
Lucas Samsula	sam-SOO-luh
Forrest Scheel	(Rhymes with FEEL)
Kevin Sjogren	SHOE-green (Like a shoe you wear)
Shae Suiaunoa	SUE-ee-ow-noah (Ow Rhymes with Wow)
	nuh-fo-FEE-hu, two-luh-PHONO
Kuba Tyska	KOO-buh, TISH-kuh
Brenndan Warady	WORE-uh-dee (Rhymes with MORE)
Wyatt Wieland	WEE-lund

ZOZZ SEASON OUTLOOK ALPHABETICAL LISTING

Members of the 2023 Wyoming Signing Class
Who Joined Wyoming Football in the Summer of 2023

No.	Name	Pos.	Ht.	Wt.	Class	Ex.	Hometown (Last School)
	Ayir Asante	WR	6-0	174	Jr.	TR	Franklin Township, N.J. (Holy Cross)
	Abraham Bangoura	0L	6-5	250	Fr.	HS	Laramie, Wyo. (Laramie)
	Ian Bell	СВ	6-1	180	Fr.	HS	La Verne, Calif. (Damien)
	Devin Boddie Jr.	WR	5-11	175	Jr.	TR	Memphis, Tenn. (Vanderbilt)
>	Bricen Brantley	WR	6-3	175	Fr.	HS	Houston, Texas (Ailef Taylor)
	Gage Brook	QB	6-4	185	Fr.	HS	Fort Collins, Colo. (Rocky Mountain)
	Chauncey Carter	СВ	6-0	175	Fr.	HS	Garland, Texas (Garland)
	Cody Crawford	DT	6-1	280	Fr.	HS	Casper, Wyo. (Natrona County)
	Jake Davies	OT .	6-7	250	Fr.	HS	Yorkville, Ill. (Yorkville)
	Dante Drake	DT	6-3	267	Fr.	HS	Robinson, Texas (Robinson)
	Jamari Ferrell	RB	5-8	190	Jr.	JC	MIssion Viejo, Calif. (Saddleback C.C., Calif.)
	Jaxon Galica	DE	6-5	230	Fr.	HS	Oshkosh, Wis. (Oshkosh West)
	Nathan Geiger	0L	6-5	265	Fr.	HS	Highlands Ranch, Colo. (Thunder Ridge)
	Quinn Grovesteen-Matchey	OT TO	6-6	240	Fr.	HS	Evansville, Wis. (Evansville)
	Naz Hill	СВ	6-3	180	Fr.	HS	Kankakee, III. (Kankakee)
	Brady Hultman	LB	6-1	215	Fr.	HS	Saint Charles, Mo. (Francis Howell)
	Tyler Jacklich	RB	6-3	205	Fr.	HS	Modesto, Calif. (Central Catholic)
	Kayden LaFramboise	WR	6-4	195	Fr.	HS	Gillette, Wyo. (Thunder Basin)
	Carson May	QB	6-4	221	RFr.	TR	Jones, Okla. (Iowa)
	Cooper Mailand	FB/TE	6-2	220	Fr.	HS	Dallas, Texas (Parish Episcopal)
	Keany Parks	RB	6-1	180	Fr.	HS	Kenosha, Wis. (Bradford)
	Brandt Rice	0L	6-5	290	Fr.	HS	Wausau, Wis. (West)
11/1	Lucas Samsula	DT	6-4	255	Fr.	HS	Plano, Texas (Plano West)
	Jones Thomas	S	6-2	180	Fr.	HS	Fort Collins, Colo. (Poudre)
9	Miles Tucker	S	6-0	190	Fr.	HS	Pleasanton, Calif. (Amador Valley)
	Jordan Turnbull	DE	6-5	215	Fr.	HS	Evergreen, Colo. (Evergreen)
	- Kuba Tyszka	0L 😘	6-6	275	Fr.	HS	Norridge, III. (Ridgewood)
	Tell Wade	DE	6-3	250	Fr.	HS	Wray, Colo. (Wray)
	Wyatt Walters	0L	6-4	290	Fr.	HS	Aurora, Colo. (Grandview)
	Jayden Williams	DT	6-3	270	Fr.	HS	Bryan, Texas (Rudder)

SEASON OUTLO

ZOZ3 SEASON OUTLOOK PERSONNEL PICTURE

Starters Returning (17)

(5 Offense, 10 Defense, 2 Special Teams)

OFFENSIVE STARTERS RETURNING (5)

	No.	Name	Pos.	Ht.	Wt.	CI.	Ex.	Hometown (Last School)	
	9	Alex Brown	WR	6-4	198	Jr.	3L	Spring, Texas (Klein Collins)	
.	75	Frank Crum	0T	6-7	315	Jr.	3L	Laramie, Wyo. (Laramie)	
	6	Andrew Peasley	QB	6-2	213	Gr.	1L	La Grande, Ore. (Utah State)	
×	77	Nofoafia Tulafono	С	6-2	323	Jr.	3L	Victorville, Calif. (Oak Hills)	
	81	Treyton Welch	TE	6-3	242	Jr.	3L	Buffalo, Minn. (Buffalo)	

DEFENSIVE STARTERS RETURNING (10)

No.	Name	Pos.	Ht.	Wt.	CI.	Ex.	Hometown (Last School)
96	Jordan Bertagnole	DT	6-4	287	Jr.	3L	Casper, Wyo. (Natrona County)
2	Wrook Brown	N	5-11	186	So.	1L	Salado, Texas (Salado)
31	Wyett Ekeler	FS	5-11	197	Jr.	2L	Windsor, Colo. (Windsor)
28	Easton Gibbs	LB	6-2	235	Jr.	3L	Temecula, Calif. (Temecula Valley)
94	Cole Godbout	NT	6-4	290	Gr.	4L	Hudson, Wis. (Hudson)
93	DeVonne Harris	DE	6-4	230	Jr.	3L	Big Lake, Minn. (Big Lake)
7D	Jakorey Hawkins	СВ	5-11	187	Sr.	1L	Montgomery, Ala. (Ole Miss)
34	Braden Siders	DE	6-3	235	So.	1L	Thornton, Colo. (Ralston Valley)
43	Shae Suiaunoa	LB	6-3	231	Jr.	3L	Houston, Texas (Clear Lake)
42	Isaac White	SS	6-1	205	Jr.	2L	Pottstown, Pa. (Malvern Prep)

SPECIAL TEAMS STARTERS RETURNING (2)

No.	Name	Pos.	Ht.	Wt.	CI.	Ex.	Hometown (Last School)
46	John Hoyland	PK	5-10	194	Jr.	3L	Broomfield, Colo. (Legacy)
39	Clayton Stewart	P/Holde	r 6-1	215	Gr.	1L	Flower Mound, Texas (Texas State University)

Starters Lost (7)

(6 Offense, 1 Defense, 0 Special Teams)

OFFENSIVE STARTERS LOST (6)

No.	Name	Pos.	Ht.	Wt.	CI.	Ex.	Hometown (Last School)
69	Eric Abojei	OT	6-5	330	Sr.	5L	New Hope, Minn. (Robbinsdale Cooper)
80	Parker Christensen	FB/TE	6-2	235	So.	3L	Sheridan, Wyo. (Sheridan)
8	Joshua Cobbs	WR	6-4	204	So.	2L	San Antonio, Texas (Wagner)
76	Emmanuel Pregnon	0G	6-6	312	RFr.	1L	Denver, Colo. (Thomas Jefferson)
2	Titus Swen	RB	5-11	206	Jr.	2L	Fort Worth, Texas (Eaton)
65	Zach Watts	0G	6-5	307	Sr.	4L	Windsor, Colo. (Windsor)

DEFENSIVE STARTERS LOST (1)

No.	Name	Pos.	Ht.	Wt.	CI.	Ex.	Hometown (Last School)
4	Cam Stone	CB	5-10	188	So.	2L	Angleton, Texas (Angleton)

SPECIAL TEAMS STARTERS LOST (0)

No. Name	Pos.	Ht.	Wt.	CI.	Ex.	Hometown	<u>(Last School)</u>
							-
None				ALC: NAME OF TAXABLE PARTY.			

All positions listed are the positions started in 2022.

SEASON O

Lettermen Returning (48)

(22 Offense, 22 Defense, 4 Special Teams)

NECENCIVE	-ettedmen	RETURNING	(99)
OLLENDIAE .	LEIIERMEN	11E I UKNINU	

-							()	
	No.	Name	Pos.	Ht.	Wt.	CI.	Ex.	Hometown (Last School)
	72	Caden Barnett	OT	6-5	305	So.	1L	Justin, Texas (Northwest)
	9	Alex Brown	WR	6-4	198	Jr.	3L	Spring, Texas (Klein Collins)
Ī	12	Jayden Clemons	QB	6-1	210	Jr.	1L	Lehi, Utah (University of Utah)
	19	Caleb Cooley	WR	5-7	168	Jr.	2L	Chico, Calif. (Butte C.C., Calif.)
Ī	75	Frank Crum	0T	6-7	315	Gr.	4L	Laramie, Wyo. (Laramie)
	55D	Ethan Drewes	OG	6-3	278	Jr.	1L	Longmont, Colo. (University of Northern Colorado)
	36	Caleb Driskill	FB	6-2	244	Jr.	2L	Gillette, Wyo. (Thunder Basin)
	16	Gunner Gentry	WR	6-3	208	Gr.	3L	Aurora, Colo. (Grandview)
	84	John Michael Gyllenborg	TE	6-5	243	So.	1L	Leawood, Kan. (Rockhurst)
	21	Jeremy Hollingsworth	RB	5-9	210	Jr.	2L	Longmont, Colo. (Skyline)
	7	D.Q. James	RB	5-7	170	So.	1L	Lancaster, Texas (Lancaster)
	20	Ryan Marquez	WR/Holder	6-1	200	Gr.	3L	Arvada, Colo. (Pomona)
J	30	Dawaiian McNeely	RB	6-2	208	Jr.	3L	Ceres, Calif. (Central Catholic)
	86	Nick Miles	TE	6-5	259	Jr.	2L	Parker, Colo. (Chaparral)
Ī	88	Colin O'Brien	TE	6-6	245	Sr.	2L	Mission Viejo, Calif. (Saddleback C.C., Calif.)
	6	Andrew Peasley	QB	6-2	213	Gr.	1L	La Grande, Ore. (Utah State)
Ī	83	Will Pelissier	WR	6-3	205	Jr.	2L	Big Horn, Wyo. (Big Horn)
À.	22	Sam Scott	RB	6-2	230	So.	1L	Omaha, Neb. (Skutt Catholic)
	77	Nofoafia Tulafono	С	6-2	323	Jr.	3L	Victorville, Calif. (Oak Hills)
	79	Jack Walsh	OG/OT	6-3	309	So.	1L	Palatine, Ill. (Fremd)
	81	Treyton Welch	TE	6-3	241	Gr.	4L	Buffalo, Minn. (Buffalo)
	11	Wyatt Wieland	WR	6-1	207	Gr.	3L	Colorado Springs, Colo. (Pine Creek)
_								

DEFENSIVE LETTERMEN RETURNING (22)

⊕ <i>f</i> .						,		
A STORES	No.	Name	Pos.	Ht.	Wt.	CI.	Ex.	Hometown (Last School)
	96	Jordan Bertagnole	DT	6-4	287	Jr.	3L	Casper, Wyo. (Natrona County)
1 / 4	2	Wrook Brown	N	5-11	186	So.	1L	Salado, Texas (Salado)
at E	25	Cole DeMarzo	LB	6-4	228	So.	1L	Hilton Head, S.C. (Michigan State University)
	31	Wyett Ekeler	FS	5-11	197	Jr.	2L	Windsor, Colo. (Windsor)
	63	Ben Florentine	NT	6-1	268	So.	1L	Anaheim, Calif. (Servite)
	28	Easton Gibbs	LB	6-2	235	Jr.	3L	Temecula, Calif. (Temecula Valley)
$\sum_{i=1}^{n} a_i = \sum_{i=1}^{n} a_i$	94	Cole Godbout	NT	6-4	290	Gr.	4L	Hudson, Wis. (Hudson)
	5	Deron Harrell	CB	6-2	182	Gr.	1L	Denver, Colo. (University of Wisconsin)
	93	DeVonne Harris	DE	6-4	230	Jr.	3L	Big Lake, Minn. (Big Lake)
1.0	54	Sabastian Harsh	DE	6-3	242	So.	1L	Scottsbluff, Neb. (Scottsbluff)
	* 7D	Jakorey Hawkins	CB	5-11	187	Sr.	1L -	Montgomery, Ala. (Ole Miss)
	90	Gavin Meyer	NT	6-4	280	Jr.	3L	Franklin, Wis. (Franklin)
	95	Caleb Robinson	DT	6-2	296	Jr.	3L	Omaha, Neb. (Burke)
	33	Connor Shay	LB	6-2	230	Jr.	2L	Danville, Calif. (Monte Vista)
	34	Braden Siders	DE	6-3	235	So.	1L	Thornton, Colo. (Ralston Valley)
	55	Kevin Sjogren	DE	6-5	240	RFr.	1L	Palisade, Colo. (Palisade)
OUTLOOK	43	Shae Suiaunoa	LB	6-3	231	Jr.	3L	Houston, Texas (Clear Lake)
	45	Read Sunn	LB/LS	6-2	232	So.	2L	Wasilla, Alaska (Christ School, N.C.)
	49	Nic Talich	LB	6-0	221	So.	1L	Cody, Wyo. (Cody)
	6D	Kolbey Taylor	CB	6-4	186	So.	1L	Houston, Texas (Pasadena Memorial)
	4 2	Isaac White	SS	6-1	205	Jr.	2L	Pottstown, Pa. (Malvern Prep)
	44	Micah Young	LB	6-2	210	So.	1L	San Antonio, Texas (Southside)
SEASON	Gne	CIAL TEAMS	Legger	MEN	Rem	IIDA	IING	(4)
	<u>No.</u>	Name	Pos.	<u>Ht.</u>	Wt.	CI.	Ex.	Hometown (Last School)
1	27	Ralph Fawaz	P	6-1	200	Jr.	1L	Cache, Okla. (Cache)
	46	John Hoyland	PK	5-10	194	Jr.	3L	Broomfield, Colo. (Legacy)
	39	Clayton Stewart	P/Holde		215	Gr.		Flower Mound, Texas (Texas State University)
1.30	52	Carson York	LS	6-1	201	So.	1L	McKinney, Texas (Rock Hill)

No.	Name	Pos. Ht	t. Wt.	CI.	Ex.	Hometown (Last School)
27	Ralph Fawaz	P 6-	1 200	Jr.	1L .	Cache, Okla. (Cache)
46	John Hoyland	PK 5-	10 194	Jr.	3L	Broomfield, Colo. (Legacy)
39	Clayton Stewart	P/Holder 6-	1 215	Gr.	1L -	Flower Mound, Texas (Texas State University)
52	Carson York	LS 6-1	1 201	So.	1L	McKinney, Texas (Rock Hill)

(11 Offense, 5 Defense, 0 Special Teams)

OFFENSIVE LETTERMEN LOST (11)

	No.	Name	Pos.	Ht.	Wt.	CI.	Ex.	Hometown (Last School)
	69	Eric Abojei	OT	6-5	330	Sr.	5L	New Hope, Minn. (Robbinsdale Cooper)
1	80	Parker Christensen	FB/TE	6-2	235	So.	3L	Sheridan, Wyo. (Sheridan)
	8	Joshua Cobbs	WR	6-4	204	So.	2L	San Antonio, Texas (Wagner)
	13	Hank Gibbs	QB/Holder	6-5	237	RFr.	1L	Fayetteville, Ark. (Fayetteville)
Ţ	18	Tyrese Grant	WR	6-0	185	So.	1L	Daingerfield, Texas (Daingerfield)
1	71	Carlos Harrison	0T	6-4	295	So.	1L	Carlsbad, Calif. (Carlsbad)
	60	Marco Machado	С	6-4	301	Sr.	3L	Waco, Neb. (Nebraska Lutheran)
	82	Jackson Marcotte	TE	6-7	263	Sr.	3L	Mt. Carmel, III. (Mt. Carmel)
	76	Emmanuel Pregnon	0G	6-6	312	RFr.	1L	Denver, Colo. (Thomas Jefferson)
	2	Titus Swen	RB	5-11	206	Jr.	2L	Fort Worth, Texas (Eaton)
	65	Zach Watts	0G	6-5	307	Sr.	4L	Windsor, Colo. (Windsor)
								and the second s

DEFENSIVE LETTERMEN LOST (5)

40	No.	Name	Pos.	Ht.	Wt.	CI.	Ex.	Hometown (Last School)	
	2	Keonte Glinton	N	6-0	190	So.	2L	Bakersfield, Calif. (Bakersfield Christian)	
	29	Mathew Posas	CB	5-8	170	So.	1L	Madera, Calif. (Madera South)	
7	4	Cam Stone	СВ	5-10	188	So.	2L	Angleton, Texas (Angleton)	WE.
1	14	Miles Williams	SS	6-1	196	Sr.	5L	Oxnard, Calif. (Pacifica)	
	34	Tommy Wroblewski	SS/LS	6-2	203	So.	1L	Saint Paul, Neb. (Saint Paul)	

SPECIAL TEAMS LETTERMEN LOST (0)

					-	-	
AI -	A1	D	111	14/4	01	E	11 (1 C-l I)
No.	Name	POS.	HT.	Wt.	UI.	EX.	Hometown (Last School)
-			-				

None

All positions listed are the positions played in 2022.



ZOZ3 SEASON OUTLOOK PERSONNEL PICTURE

Other Returning Players (28)

(15 Offense, 13 Defense, 0 Special Teams)

REDSHIRTS AND SQUADMEN RETURNING ON OFFENSE (15)

	No.	Name	Pos.	Ht.	Wt.	CI.	Ex.	Hometown (Last School)
-	25D	Mitchell Anderson	RB	5-8	183	So.	SQ	Folsom, Calif. (Folsom)
	24D	Charlie Coenen	WR	6-0	194	RFr.	RS	Chanhassen, Minn. (Chanhassen)
	70	Rex Johnsen	0G	6-5	294	RFr.	RS	Logan, Iowa (Logan-Magnolia)
	78	Wes King	OG	6-5	292	RFr.	RS	Appleton, Wis. (Appleton North)
-	85	Chase Locke	WR	6-3	204	Jr.	SQ	San Antonio, Texas (USC)
\ \	35	Kimball Madsen	FB	6-1	235	So.	SQ	Mountain View, Wyo. (Mountain View)
	23	Caleb Merritt	WR	5-11	187	RFr.	RS	St. Louis, Mo. (John Burroughs)
	26	L.J. Richardson	RB	6-1	215	RFr.	RS	Bellevue, Neb. (Bellevue West)
	57	Luke Sandy	C/OG	6-2	289	RFr.	RS	Elizabeth, Colo. (Legend)
	8	Jaylen Sargent	WR	6-2	183	So.	SQ	Logan, Utah (Logan)
	74	Forrest Scheel	0T	6-7	295	RFr.	RS -	Cambridge, Minn. (Iowa Central C.C., Iowa)
	87	Isaac Schoenfeld	TE	6-5	256	RFr.	RS	Rock Springs, Wyo. (Rock Springs)
	66	Ethan Shipp	0G	6-4	308	So.	SQ	Bakersfield, Calif. (Garces Memorial)
	17	Evan Svoboda	QB	6-5	245	So.	SQ	Mesa, Ariz. (Snow C.C., Utah)
	61	JJ Uphold	0T	6-5	285	So	SQ	Bakersfield, Calif. (Garces Memorial)

REDSHIRTS AND SQUADMEN RETURNING ON DEFENSE (13)

	No.	Name	Pos.	Ht.	Wt.	CI.	Ex.	Hometown (Last School)
J	8D	Buck Coors	FS	5-11	190	So.	SQ	Loveland, Colo. (Resurrection Christian)
4	99	Keelan Cox	DE	6-5	243	So.	SQ	Missouri City, Texas (University of Alabama)
Ī	11D	Josh Dixon	CB	5-11	178	RFr.	RS	McKinney, Texas (McKinney)
	41	Cayden Hawkins	LB	6-3	210	RFr.	RS	Highlands Ranch, Colo. (Valor Christian)
	3	Andrew Johnson	SS	6-1	192	So.	SQ	Cheyenne, Wyo. (Central)
	22D	Jovan Marsh	N	5-11	195	So.	SQ	Robbins, III. (Marist)
	21D	Koa McIntyre	SS	6-0	206	RFr.	RS	Fremont, Neb. (Archbishop Bergan Catholic)
	29	Isaac Sell	СВ	5-10	194	So.	SQ	Laramie, Wyo. (Laramie)
9	24	Malique Singleton	N	6-0	190	RFr.	RS	East Anchorage, Alaska (Grandview, Colo.)
1	15	TJ Urban	SS	6-1	203	RFr.	RS	Omaha, Neb. (Millard South)
	37	Brenndan Warady	FS	5-11	192	So.	SQ	Rancho Santa Margarita, Calif. (Mission Viejo)
	40	Tyce Westland	DE	6-5	240	So.	SQ	Pleasanton, Neb. (Pleasanton)
	91	Jaden Williams	DT	6-4	278	RFr.	RS	Inglewood, Calif. (Campbell Hall)

REDSHIRTS AND SQUADMEN RETURNING ON SPECIAL TEAMS (0)

No. Name Pos. Ht. Wt. Cl. Ex. Hometown (Last School)

All positions listed are 2023 projected positions.



ZOZ3 SEASON OUTLOOK PERSONNEL PICTURE

2023 First-Year Transfers (10)

(6 Offense, 4 Defense, 0 Special Teams)

Transfers on Offense (6)

	No.	Name	Pos.	Ht.	Wt.	CI.	Ex.	Hometown (Last School)	
		Ayir Asante	WR	6-0	174	Jr.	TR	Franklin Township, N.J. (Holy Cross)	
		Devin Boddie Jr.	WR	5-11	175	Jr.	TR	Memphis, Tenn. (Vanderbilt)	
		Jamari Ferrell	RB	5-8	190	Jr.	JC	MIssion Viejo, Calif. (Saddleback C.C., Calif.)	
	53	Dante Gavito*	0L	6-3	291	So.	TR	Fort Lupton, Colo. (Fort Lewis College)	
آخ	9	Carson May	QB	6-4	221	RFr.	TR	Jones, Okla. (Iowa)	
	4	Harrison Waylee*	RB	5-10	198	Jr.	TR	Johnston, Iowa (Northern Illinois University)	

Transfers on Defense (4)

Hometown (Last School)
Casper, Wyo. (Black Hills State)
Greenville, Texas (Navarro C.C., Texas)
Copperopolis, Calif. (Modesto C.C, Calif.)
Pasadena, Calif. (Cal Lutheran)

All positions listed are 2023 projected positions.

2023 High School Signing Glass (28)

(15 Offense, 13 Defense, 0 Special Teams)

HIGH SCHOOL SIGNEES ON OFFENSE (15)

d	No.	Name	Pos.	Ht.	Wt.	C	lass	Hometown (Last School)	H 18.1
7	18	Kaden Anderson*	QB	6-4	221	Fr.	HS	Southlake, Texas (Southlake Carroll)	
		Abraham Bangoura	0L	6-5	250	Fr.	HS	Laramie, Wyo. (Laramie)	
		Bricen Brantley	WR	6-3	175	Fr.	HS	Houston, Texas (Ailef Taylor)	
		Gage Brook	QB	6-4	185	Fr.	HS	Fort Collins, Colo. (Rocky Mountain)	
Ţ	1	Jake Davies	0T	6-7	250	Fr.	HS	Yorkville, III. (Yorkville)	
4		Nathan Geiger	0L	6-5	265	Fr.	HS	Highlands Ranch, Colo. (Thunder Ridge)	
	×1.	Quinn Grovesteen-Matchey	0T	6-6	240	Fr.	HS	Evansville, Wis. (Evansville)	
		Tyler Jacklich	RB	6-3	205	Fr.	HS	Modesto, Calif. (Central Catholic)	
2.		Kayden LaFramboise	WR	6-4	195	Fr.	HS	Gillette, Wyo. (Thunder Basin)	
		Cooper Mailand	FB/TE	6-2	220	Fr.	HS	Dallas, Texas (Parish Episcopal)	
		Keany Parks	RB	6-1	180	Fr.	HS	Kenosha, Wis. (Bradford)	
		Brandt Rice	0L	6-5	290	Fr.	HS	Wausau, Wis. (West)	
	14	Justin Stevenson*	WR	6-1	184	Fr.	HS	Katy, Texas (Paetow)	
		Kuba Tyszka	0L	6-6	275	Fr.	HS	Norridge, III. (Ridgewood)	
		Wyatt Walters	0L	6-4	290	Fr.	HS	Aurora, Colo. (Grandview)	

HIGH SCHOOL SIGNEES ON DEFENSE (13)

No.	Name	Pos.	Ht.	Wt.	Cla	ass	Hometown (Last School)
	Ian Bell	CB	6-1	180	Fr.	HS	La Verne, Calif. (Damien)
	Chauncey Carter	CB	6-0	175	Fr.	HS	Garland, Texas (Garland)
4. 01	Cody Crawford	DT	6-1	280	Fr.	HS	Casper, Wyo. (Natrona County)
	Dante Drake	DT	6-3	267	Fr.	HS	Robinson, Texas (Robinson)
	Jaxon Galica	DE	6-5	230	Fr.	HS	Oshkosh, Wis. (Oshkosh West)
7	Naz Hill	CB	6-3	180	Fr.	HS	Kankakee, III. (Kankakee)
	Brady Hultman	LB	6-1	215	Fr.	HS	Saint Charles, Mo. (Francis Howell)
	Lucas Samsula	DT	6-4	255	Fr.	HS	Plano, Texas (Plano West)
	Jones Thomas	S	6-2	180	Fr.	HS	Fort Collins, Colo. (Poudre)
	Miles Tucker	S	6-0	190	Fr.	HS	Pleasanton, Calif. (Amador Valley)
	Jordan Turnbull	DE	6-5	215	Fr.	HS	Evergreen, Colo. (Evergreen)
	Tell Wade	DE	6-3	250	Fr.	HS	Wray, Colo. (Wray)
	Jayden Williams	DT ,	6-3	270	LFr.	HS	Bryan, Texas (Rudder)

All positions listed are 2023 projected positions.

^{*}Indicates members of the 2023 Wyoming Signing Class who were on campus at Wyoming for the 2023 Spring Semester

SEASON

BY	STATE
----	-------

Graduates (9)		
Frank Crum	OT	
Gunner Gentry	WR	
Cole Godbout	NT	
Deron Harrell	CB	
Ryan Marquez	WR/Holder	
Andrew Peasley	QB	
Clayton Stewart	P	
Treyton Welch	TE	
Wyatt Wieland	WR	

Jakorey Hawkins Colin O'Brien CB ŤΕ

UNIORS (**28**)

WR Ayir Asante Jordan Bertagnole DT Devin Boddie Jr. WR Alex Brown WR Jayden Clemons QΒ Caleb Cooley WR Tyrecus Davis СВ 0G FB **Ethan Drewes** Caleb Driskill Wyett Ekeler FS Ralph Fawaz Jamari Ferrell RB Easton Gibbs LB DeVonne Harris DE Jeremy Hollingsworth RB John Hoyland PK Chase Locke WR Dawaiian McNeely RBGavin Meyer NT Nick Miles ΤE Will Pelissier WR Caleb Robinson DT Connor Shay I B Shae Suiaunoa LB Nofoafia Tulafono Harrison Waylee ŘΒ Isaac White Daylen Wilson SS CB

SOPHOMORES (31)

Mitchell Anderson	RB
Caden Barnett	0T
Wrook Brown	N
Buck Coors	FS
Keelan Cox	DE
Jevon Davis	FS
Ethan Day	DE
Cole DeMarzo	LB
Ben Florentine	NT
Dante Gavito	0L
John Michael Gyllenborg	ΤE
Sabastian Harsh	DE
D.Q. James	RR

Andrew Johnson	33
Kimball Madsen	FB
Jovan Marsh	N
Jaylen Sargent	WR
Sam Scott	RB
Isaac Sell	CB
Ethan Shipp	OG
Braden Siders	DE
Read Sunn	LB/LS
Evan Svoboda	QB
Nic Talich	LB
Kolbey Taylor	CB
JJ Uphold	OT.
Jack Walsh	OG/OT
Brenndan Warady	FS
Tyce Westland	DE
Carson York	LS
Micah Young	LB

REDSHIRT FRESHMEN (16)

Freshmen (28)

Kaden Anderson	QB
Abraham Bangoura	0L
Ian Bell	CB
Bricen Brantley	WR
Gage Brook	QB
Chauncey Carter	ĊВ
Cody Crawford	DT
Jake Davies	OT
Dante Drake	DT
Jaxon Galica	DE
Nathan Geiger	0L
Quinn Grovesteen-Matchey	OT
Naz Hill	CB
Brady Hultman	LB
Tyler Jacklich	RB
Kayden LaFramboise	WR
Cooper Mailand	FB/TE
Keany Parks	RB
Brandt Rice	0L
Lucas Samsula	DT
Justin Stevenson	WR
Jones Thomas	S
Miles Tucker	S
Jordan Turnbull	DE
Kuba Tyszka	0L
Tell Wade	DE
Wyatt Walters	0L
Jayden Williams	DT

Alabama (1)

Jakorey Hawkins CB

Alaska (2)

Malique Singleton Read Sunn N LB/LS

QΒ

Arizona (1)

Evan Svoboda

CALIFORNIA (18)

Mitchell Anderson	RB
Ian Bell	CB
Caleb Cooley	WR
Ethan Day	DE
Jamari Ferrell	RB
Ben Florentine	NT
Easton Gibbs	LB
Tyler Jacklich	RB
Dawaiian McNeely	RB
Colin O'Brien	TE
Connor Shay	LB
Ethan Shipp	0G
Nofoafia Tulafono	С
Miles Tucker	S
JJ Uphold	OT
Brenndan Warady	FS
Jaden Williams	DT
Daylen Wilson	CB

COLORADO (21)

Gage Brook	QB	
Buck Coors	FS	
Ethan Drewes	0G	
Wyett Ekeler	FS	
Dante Gavito	0L	
Nathan Geiger	0 L	
Gunner Gentry	WR	
Deron Harrell	CB	
Cayden Hawkins	LB	
Jeremy Hollingsworth	RB	
John Hoyland	PK	
Ryan Marquez	WR/	Holde
Nick Miles	TE	
Luke Sandy	C/00	à
Braden Siders	DE	
Kevin Sjogren	DE	
Jones Thomas	Š	
Jordan Turnbull	ĎE	
Tell Wade	DE	
Wyatt Walters	0L	
Wyatt Walters Wyatt Wieland	WR	
vv yatt vv icialiu	4 V I X	

ILLINOIS (5)

OT
CB
0L
OG/OT

Iowa (2)

Rex Johnsen 0G Harrison Waylee RB

KANSAS (1)

John Michael Gyllenborg TE

MINNESOTA (4)

Charlie Coenen	WR
DeVonne Harris	DE
Forrest Scheel	OT.
Trevton Welch	TF

MISSOURI (2)

Brady Hultman	LB
Caleb Merritt	WR

Nebraska (7

Sabastian Harsh	DE
Koa McIntyre 📒	SS
LJ Richardson	RB
Caleb Robinson	DT
Sam Scott	RB
TJ Urban	SS
Tyce Westland	DE

New Jersey (1)

OKLAHOMA (2)	

Ralph Fawaz	P
Carson May	QB
7 (1)	

Oregon (1)

Andrew Peasley QB

Pennsylvania (1) Isaac White

SOUTH CAROLINA (1) Cole DeMarzo

Tennessee (1)

Devin Boddie Jr. WR

TEXAS (21)

I	EXAS (ZI)	
	Kaden Anderson	QB
	Caden Barnett	OT
	Bricen Brantley	WR
	Alex Brown	WR
	Wrook Brown	N
	Chauncey Carter	CB
	Keelan Cox	DE
	Tyrecus Davis	CB
	Josh Dixon	CB
	Dante Drake	DT
	D.Q. James	RB
	Chase Locke	WR
	Cooper Mailand	FB/TI
	Lucas Samsula	DT
	Justin Stevenson	WR
	Clayton Stewart	Р
	Shae Suiaunoa	LB
	Kolbey Taylor	CB
	Jayden Williams	DT

Micah Young **U**TAH (2)

Carson York

**** (=)	
Jayden Clemons	QB
Jaylen Sargent	WR

LS

Wisconsin (7)

Jaxon Galica	DE
Cole Godbout	NT
Quinn Groveste	en-Matchey OT
Wes King	0 G
Gavin Meyer	NT
Keany Parks	RB
Brandt Rice	0L

WYOMING (13)

L	Abraham Bangoura	0L
J	lordan Bertagnole	DT
(Cody Crawford	DT
F	Frank Crum	0T
J	levon Davis	FS
(Caleb Driskill	FB
A	Andrew Johnson	SS
k	Kayden LaFramboise	WF
k	Kimball Madsen	FB
٧	Will Pelissier	WF
Ι	saac Schoenfeld	TE
I	saac Sell	CB
N	Nic Talich	LB

COWBOY COACHES



COWBOY COACHES GRAIG BOHL

(Nebraska '82)
Head Coach, University of Wyoming

raig Bohl will enter his 10th season leading the University of Wyoming Football program in 2023 and with his 10th season will become the longest tenured head football coach in school history. He was previously tied with former Cowboy head coaches John Corbett (1915-23) and Lloyd Eaton (1962-70), who each served nine seasons as head coach of the Cowboys. The 2023 season will be Bohl's 21st as a head coach at the collegiate level. During the past nine seasons under the direction of Bohl, Wyoming Football has enjoyed a level of excellence that has never been reached in the rich history of Cowboy Football.

Bohl and his coaching staff became the first Wyoming Football staff to lead UW to three straight bowl victories — the 2017 Famous Idaho Potato Bowl, the 2019 NOVA Home Loans Arizona Bowl and the 2021 Famous Idaho Potato Bowl.

He and his staff are the only football staff in Wyoming history to lead five different teams to bowl appearances. Wyoming's 2022 appearance in the Barstool Sports Arizona Bowl marked the fifth time in seven seasons (2016, '17, '19, '21 and '22) that Bohl has guided the Cowboys to a bowl bid, which is a first in school history. The Cowboys earned bowl eligibility a sixth time in the 2018 season.

In terms of success, the Cowboys have become regular contenders in the race for the Mountain West Conference title. The Pokes concluded the 2022 season in second place in the Mountain Division. UW also finished second in its division in 2017. In 2016, Wyoming won the Mountain Division and hosted the 2016 Mountain West Championship Game by virtue of being the highest ranked team in the conference at the time of the championship game. UW has enjoyed five winning seasons in the seven seasons since 2016, winning eight games in 2016, '17 and '19 and recording seven wins in 2021 and '22.

Bohl served as President of the American Football Coaches Association (AFCA) for the 2022 college football season, having been elected as President at the 2022 AFCA Convention. He also served on the AFCA Board of Trustees Bohl was appointed to the 13-member NCAA Division I Football Competition Committee in January of 2017 and has served on the NCAA Division I Football Oversight Committee.

During Bohl's tenure, Wyoming has had more former Cowboys on NFL rosters than at any other period in Wyoming history. There were a total of 16 former Cowboys on NFL rosters as of Jan. 1, 2022 — some on active rosters and others on developmental squads.

In terms of NFL Draft picks, UW's most recent was linebacker Chad Muma, who was selected as the 6th pick in the 3rd round of the 2022 NFL Draft by the Jacksonville Jaguars. Muma became the eighth Wyoming Cowboy to

be selected in the NFL Draft during the first eight seasons Bohl was the head coach at Wyoming. The previous NFL Draft picks during the Bohl era include: 2015 Mark Nzeocha, LB (Dallas Cowboys, 7th Round, 19th Pick); 2017 Brian Hill, RB (Atlanta Falcons, 5th Round 12th Pick); 2017 Chase Roullier, C (Washington Commanders, 6th Round 15th Pick); 2018 Josh Allen, QB (Buffalo Bills, 1st Round, 7th Pick); 2019 Marcus Epps, S (Minnesota Vikings, 6th Round, 18th Pick); 2020 Logan Wilson, LB (Cincinnati Bengals, 3rd Round, 1st Pick); and 2020 Cassh Maluia, LB

(New England Patriots, 6th Round, 25th Pick).

Wyoming has had at least one player selected in six of the last eight NFL Drafts (2015, '17, '18, '19, '20 and '22) and twice had two players taken in the same draft (2017 and 2020). Three of Bohl's Cowboys have been part of Super Bowl Teams (Epps, Philadelphia Eagles' Super Bowl LVII team; Wilson, Cincinnati Bengals' Super Bowl LVI team; Tyler Hall, CB, L.A. Rams' Super Bowl LVI Champions).

The success that Cowboy Football has enjoyed and the excitement generated around the program under Bohl's direction is just what UW Athletics Director Tom Burman had hoped for when he hired Bohl on Dec. 8, 2013.

When Bohl was hired as head football coach at Wyoming, he was open in saying that he wanted to bring Cowboy Football back to a place of national prominence.

The excitement surrounding Wyoming Football included the extensive coverage of former Cowboy quarterback Josh Allen, who was selected as the No. 7 overall pick in the 2018 NFL Draft by the Buffalo Bills. That marked the highest selection by a Wyoming Cowboy in the history of the program and was the second highest selection by a Mountain West player since Utah's Alex Smith was selected No. 1 in 2005 by the San Francisco 49ers. Leading up to Allen being drafted, Wyoming's Pro Day was covered live by both ESPN and the NFL Network. Beginning with the 2017 football season through the 2018 NFL Draft, media coverage of Wyoming Football for that time period was estimated by Joyce Julius & Associates at over \$159 million.

Cowboy linebackers Wilson (in 2019) and Muma (in

2021) were each one of only six national finalists for the 2019 and 2021 Butkus Awards, respectively. The Butkus Award honors the nation's top collegiate linebacker. Wilson earned multiple All-America honors, including being named a First Team All-American by Pro Football Focus, Second Team by USA Today and Third Team by the Associated Press. Muma was named a Second Team All-American by both the Walter Camp Football Foundation and Pro Football Focus, while earning Third Team All-America honors from the Associated Press.

In 2018, Wyoming had two finalists for national awards for the first time in program history. Place-kicker Cooper Rothe was one of three

ESPN's Todd McShay and Mark Schwarz with Coach Bohl at Wyoming's NFL Pro Day

national finalists for the Lou Groza Collegiate Place-Kicker Award, that honors the nation's top collegiate place-kicker each year. Free safety Marcus Epps was one of only three national finalists for the Burlsworth Trophy, which is awarded to the most outstanding football player in America who began his career as a walk-on. Epps went on to be drafted by the Minnesota Vikings in the sixth round of the 2019 NFL Draft.

A total of four Cowboys have earned All-America honors during Bohl's tenure. Two Cowboys earned All-America honors in 2016 in running back Brian Hill (Third Team by College Sports Madness), and center Chase Roullier (Second Team by USA Today). They joined linebackers Wilson in 2019 and Muma in 2021 in being selected as All-Americans

During Bohl's tenure as Wyoming's head coach, he has had a freshman earn Freshman All-America honors from the Football Writers Association of America (FWAA) five times. The most recent Cowboy freshman to receive the honor was place-kicker John Hoyland in 2020. The other four Pokes coached by Bohl to be named Freshman All-Americans by the FWAA were: safety Andrew Wingard (2015), linebacker Logan Wilson (2016), center Keegan Cryder (2018) and defensive end Solomon Byrd (2019). College Football News (CFN) named offensive guard Emmanuel Pregnon a Second Team Freshman All-American in 2022 and defensive end Braden Siders joined him as a CFN Honorable Mention selection.

The Wyoming Cowboys entered the 2022 college football season as the fourth youngest team in the country. But given that, the Cowboys went on to record a 7-6 record, finish second in the Mountain West Conference Mountain Division and earn a spot in the Barstool Sports Arizona Bowl. Along the way the '22 Pokes defeated rivals Air Force, Colorado State, Hawai'i, Utah State and American Athletic Conference member Tulsa. Wyoming's 7-6 record gave them their fifth winning season in the past seven seasons.

The 2021 season saw the Cowboys score its most points ever in a bowl game in a dominant 52-38 win over Kent State. The Cowboy rushing attack once again ranked among the best in the nation at No. 20, and the Wyoming pass defense ranked No. 12 in the country in fewest passing yards allowed. Wyoming was again one of the most disciplined teams in the country, ranking No. 26 in fewest penalties committed. Linebacker Chad Muma earned All-America honors. The Pokes concluded the season with a 7-6 record.

In the COVID-shortened season of 2020, Wyoming's defense ranked among the Top 30 teams in the nation in 10 defensive categories, including ranking: No. 16 in total defense, No. 21 in rushing defense, No. 24 in scoring defense and No. 29 in pass defense. Wyoming's 2020 offense ranked No. 7 in the NCAA in passing yards per completion, No. 14 in rushing offense and No. 24 in fewest



Craig Bohl and former FOX Sports and current ESPN color analyst Troy Aikman talk during Wyoming's NFL Pro Day.

COWBOY COACHES

turnovers committed.

The Cowboy defense ranked No. 11 in the nation in scoring defense and No. 11 in rushing defense in 2019. Wyoming's defense also was No. 6 in the country in red-zone defense and scored three defensive touchdowns to rank No. 12 in the FBS. The UW offense ranked No. 10 in the nation in passing yards per completion, was No. 23 in the country in rushing offense and No. 32 in third-down conversions. Senior linebacker Logan Wilson was named an All-American by multiple media outlets. That combination of offensive and defensive balance led to an 8-5 record and a victory in the NOVA Home Loans Arizona Bowl.

Wyoming was also one of the best defensive teams in the nation in 2018. The Cowboys ranked No. 19 in the nation in total defense, No. 25 in rushing defense, No. 28 in scoring defense and No. 32 in pass defense on way to a 6-6 record to earn bowl eligibility for the third straight season.

The 2017 season saw the Cowboys post an 8-5 record and finish second in the MW Mountain Division. The Pokes were led by their defense in 2017, ranking No. 1 in the nation in forcing turnovers (38) and leading the Mountain West and ranking No. 9 in the nation in scoring defense, allowing opponents only 17.5 points per game. Wyoming's defense also ranked No. 1 in fumbles recovered (18), No. 2 in interceptions (20), No. 8 in defensive touchdowns scored, 13th in the NCAA in pass defense, and 23rd in total defense. UW captured the 2017 Famous Idaho Potato Bowl in a convincing 37-14 win over Central Michigan.

In 2016, Bohl's team defeated two Top 25 ranked opponents, was named the National Team of the Week by the Football Writers Association of America (FWAA) for one of those wins and received votes itself in the national polls. Wyoming also captured the Mountain Division title of the Mountain West Conference, earned the right to host the 2016 MW Football Championship Game as the highest ranked team in the conference and was invited to the San Diego County Credit Union Poinsettia Bowl. His Cowboys ended the year with an 8-6 record and featured one of the NCAA's top scoring offenses, averaging 35.9 points per game to rank No. 25 in the nation. Bohl was recognized for his turnaround of Cowboy Football by being named the 2016 Mountain West Conference Coach of the Year in voting by conference head coaches and media.

Two Cowboys earned All-America honors in 2016 in running back Brian Hill and center Chase Roullier. Linebacker Logan Wilson earned Freshman All-America honors in 2016, joining Andrew Wingard, who earned Freshman All-America honors a year earlier.

Bohl, who was part of building National Championship teams at North Dakota State and Nebraska, was introduced by University of Wyoming Athletics Director Tom Burman as the new head football coach of the Wyoming Cowboys on Sunday, Dec. 8, 2013. Bohl became the 32nd head football coach in University of Wyoming history.

He came to Wyoming after building a national power at North Dakota State as a head coach for 11 seasons from 2003-13. His teams won three consecutive National Championships at the NCAA Football Championship Subdivision (FCS) level in 2011, '12 and '13. NDSU became only the second FCS school in NCAA history to win three consecutive national football titles, tied the FCS record for consecutive wins (24 from 2011-13) and became the first undefeated FCS National Champion since 1996.

"Rarely do you get an opportunity to hire a head coach who has won multiple National Championships and has a reputation as a program builder," said Burman.

"I am absolutely confident we hired one of the best football coaches in the country. All you have to do is look at Craig's record."

"I understand the awesome responsibility to lead this football team," said Bohl. "I also understand how important football is in the fabric of this institution and not only this institution but around the state. Whether you're in Sheridan, Casper or Thermopolis, this is the state team, and I embrace that.

"I'm looking forward to getting to know the people of our great state of Wyoming. It will be an exciting time for us. We understand that the bar is high. I also appreciate the vision that Tom (Burman) has, and I want to thank him for having faith in me to lead this football program. He was able to articulate to me where our football program needs to go and the resources that are going to be provided to allow



Craig Bohl pictured with the Eddie Robinson Coach of the Year trophy. Bohl became the first coach in the first 27 years of the award to win it in consecutive seasons (2012 and 2013).

us to experience success.

"I can't tell you how excited I am to embrace the Cowboy tradition." $\hfill \hfill \$

Not only did Bohl win three national titles at the FCS level, but he was the linebackers coach at his alma mater, Nebraska, when the Huskers won the 1995 and 1997 National Championships.

Bohl has served on the American Football Coaches Association (AFCA) Board of Trustees, having been elected by a vote of the membership at the 2012 AFCA national convention. Bohl served as President of the AFCA in 2022. He was also appointed to the 13-member NCAA Division I Football Competition Committee in January of 2017 and also served on the NCAA Division I Football Oversight Committee.

Bohl concluded his career as head coach of the NDSU Bison, with a 104-32 (.765) record. He guided the Bison to the FCS Playoffs each of his final four seasons, posting a 14-1 record in the FCS Playoffs. His last three teams posted records of 14-1 (2011), 14-1 (2012) and 15-0 (2013) for a combined record of 43-2 (.956) on way to their three consecutive FCS national titles.

By winning the 2013 FCS National Championship, North Dakota State extended its winning streak to 24 consecutive games, which tied both the NDSU and FCS records for consecutive victories. The Bison teams from 1964-66 originally set the school record with 24 straight victories. The University of Pennsylvania set the FCS record of 24 consecutive wins from 1992-95. That record was later tied by Montana from 2001-02.

The 2013 NDSU team also set a North Dakota State single-season record for wins, posting a perfect 15-0 record. The Bison became the first undefeated FCS National Champion since Marshall went 15-0 to win the 1996 FCS title.

The Bison had great success against FBS teams to go with their elite status at the FCS level. In each of his last four seasons at NDSU, Bohl's Bison defeated all four of the FBS teams they faced, and captured all of those wins on the road. NDSU won at Kansas in 2010 (by a score of 6-3), at Minnesota in 2011 (37-24), at Colorado State in 2012 (22-7), and at Kansas State in 2013 (24-21). Overall during his 11 years at North Dakota State, Bohl's teams built a 7-3 record against FBS teams.

Bohl's North Dakota State teams were ranked in The Sports Network or FCS Coaches Top 25 polls for 107 weeks since beginning FCS play in 2004, and earned the No. 1 ranking in both the final 2011, 2012 and 2013 polls, including being named a unanimous No. 1 following the 2013 campaign. The Bison's record versus FCS Top 25 ranked teams under Bohl's direction was 30-8.

In 2012 and '13, Bohl received both The Sports Network Eddie Robinson FCS National Coach of the Year Award and the American Football Coaches Association (AFCA) FCS National Coach of the Year Award. He became the first coach in the first 27 years of the Eddie Robinson Award to win it in consecutive seasons. In 2013, he also

received the Liberty Mutual FCS Coach of the Year Award, which is presented in partnership with the National Football Foundation and College Football Hall of Fame. His other National Coach of the Year honor came in 2006, when he was recognized by the Football Gazette as the FCS National Coach of the Year and the Northwest Region Coach of the Year.

He was a finalist for The Sports Network Eddie Robinson Award in 2011, 2007 and 2006, and was the 2011 and 2013 AFCA Region 4 FCS Coach of the Year.

In addition to his 18 years of experience as a head coach, Bohl has 19 years of experience as a full-time assistant coach at the collegiate level and three seasons as a graduate assistant. His last eight years as an assistant coach were spent at Nebraska. He was the linebackers coach underhead coach Tom Osborne for five of those seasons and was part of the 1995 and '97 Nebraska National Championship teams. Bohl's final three seasons (2000-02) at Nebraska, he served as the Cornhuskers' defensive coordinator under head coach Frank Solich, before accepting the head-coaching job at North Dakota State in 2003. Bohl was part of 11 bowl-game appearances while at Nebraska — eight as an assistant coach from 1995 to 2002 and three as a graduate assistant coach for the Huskers from 1981-83.

During his time in Fargo, N.D., Bohl coached 10 Academic All-Americans and 37 All-Americans, while six student-athletes in the last 10 years were named to the Allstate/AFCA Good Works team. He added a seventh Allstate/AFCA Good Works team member in 2014 at Wyoming, when senior wide receiver Dominic Rufran earned that honor.

Bohl grew up in Lincoln, Neb., and went on to attend the University of Nebraska where he was a reserve defensive back from 1977 to 1979 under head coach Tom Osborne. Bohl was part of Nebraska's 1979 Orange Bowl and 1980 Cotton Bowl teams.

He began his coaching career as a graduate assistant at his alma mater in 1981, assisting with the Nebraska linebackers and defensive backs for three seasons from 1981-83. His first full-time coaching position came at North Dakota State in 1984, coaching the defensive backs. He moved on to coach the linebackers at the University of Tulsa for the 1985 and '86 seasons. In 1987 and '88, Bohl was the linebackers coach at the University of Wisconsin. He earned his first defensive coordinator position in 1989 at Rice, where he served as the defensive coordinator for five seasons from 1989-93. In 1994. Bohl accepted the defensive coordinator position at Duke. The following season in 1995, he had the opportunity to return to Nebraska as the linebackers coach, and in his first season back in Lincoln the Huskers won the National Championship. Two seasons later, they captured their second National Championship during Bohl's time as an assistant coach.

Born July 27, 1958, Bohl will be 65 years old when the 2023 season kicks off. He earned his bachelor's degree in business administration from Nebraska in 1982. Bohl's family includes wife Leia, and children Mallory and Morgan, Aaron and Elijah.

COWBOY COACHES

Greig Bohl's Gereer Goeching Konors

- **2022** President of the American Football Coaches Association (AFCA) and a member of the Board of Trustees
- 2021 First Vice President of the American Football Coaches Association (AFCA) and member of the Board of Trustees

 Member of the NCAA Division I Football Oversight Committee
- 2017 Appointed to the NCAA Division I Football Competion Committee
- 2016 Mountain West Conference Coach of the Year
- The Sports Network Eddie Robinson FCS National Coach of the Year
 American Football Coaches Association (AFCA) FCS National Coach of the Year
 Liberty Mutual, National Football Foundation and College Football Hall of Fame FCS National Coach of the Year
 AFCA Region 4 Division I FCS Coach of the Year
 Missouri Valley Football Conference Bruce Craddock Coach of the Year
- The Sports Network Eddie Robinson FCS National Coach of the Year
 The American Football Coaches Association (AFCA) FCS National Coach of the Year
 Elected to the AFCA Board of Trustees
 Missouri Valley Football Conference Bruce Craddock Coach of the Year
- 2011 Finalist for The Sports Network Eddie Robinson FCS National Coach of the Year
 AFCA Region 4 Division I FCS Coach of the Year
 Missouri Valley Football Conference Bruce Craddock Coach of the Year
- **2007** Finalist for The Sports Network Eddie Robinson FCS National Coach of the Year
- 2006 Football Gazette FCS National Coach of the Year
 Football Gazette FCS Northwest Region Coach of the Year
 Finalist for The Sports Network Eddie Robinson FCS National Coach of the Year
 Great West Football Conference Coach of the Year



The Wyoming Cowboys receive the 2017 Famous Idaho Potato Bowl Trophy.

COWBOY COACHES

Greig Bohl's Gereer Goeching Elistory

College Head-Coaching Record

Ove		ral <mark>l R</mark> ecord			Conference Record			Reco	rd	Conference	Postseason	
Season	School	W		%		W		L		%	Finish • • • • • •	<u>Appearance</u>
2022	Wyoming	7	6	.539		5		3		.625	2nd in Mountain Div.	Arizona Bowl
2021	Wyoming	7	6	.539		2		6		.250	T4th in MW Mtn. Div.	Idaho Potato Bowl Champions
2020	Wyoming	2	4	.333		2		4		.333	9th in Mountain West	
2019	Wyoming	8	5	.615		4		4		.500	4th in MW Mtn. Div.	Arizona Bowl Champions
2018	Wyoming	6	6	.500		4		4		.500	3rd in MW Mtn. Div.	
2017	Wyoming	8	5	.615		5		3		.625	2nd in MW Mtn. Div.	Idaho Potato Bowl Champions
2016	Wyoming	8	6	.571		6		2		.750	1st in MW Mtn. Div.	MW Championship Game/ Poinsettia Bowl
2015	Wyoming	2	10	.167		2		6		.250	6th in MW Mtn. Div.	Tomsettia Bowi
2014	Wyoming	4	8	.333		2		6		.250	T5th in MW Mtn. Div.	
2013	North Dakota State	15	0	1.000		8		0		1.000	1st in MVFC	FCS National Champions
2012	North Dakota State	14	1	.933		7		1		.875	1st in MVFC	FCS National Champions
2011	North Dakota State	14	1	.933		7		1		.875	Tie 1st in MVFC	FCS National Champions
2010	North Dakota State	9	5	.643		4		4		.500	Tie 3rd in MVFC	FCS Quarterfinals
2009	North Dakota State	3	8	.273		2		6		.250	6th in MVFC	
2008	North Dakota State	6	5	.545		4		4		.500	Tie 4th in MVFC	大下 大年 四尺 点
2007	North Dakota State	10	1	.909		3		1		.750	2nd in GWFC	Reclassifying to FCS
2006	North Dakota State	10	1	.909		4		0		1.000	1st in GWFC	Reclassifying to FCS
2005	North Dakota State	7	4	.636		3		2		.600	3rd in GWFC	Reclassifying to FCS
2004	North Dakota State	8	3	.727		2		3		.400	3rd in GWFC	Reclassifying to FCS
2003	North Dakota State	8	3	.727		5		2	- 1	.714	2nd in NCC	14
Record a	s Head Coach (20 ye	ars) 156	88	.639		81		62		.566	5 Titles	3 National Titles

College Assistant-Coaching Record

		Overall Record			Confer	ence Re	cord	Conference	Postseason		
Seaso	n	School	W	L	T	%	W	L	%	Finish	<u>Appearance</u>
2002		Nebraska (Def. Coord./LB)	7	7	0	.500	3	5	.375	4th Big 12 North	Independence Bowl
2001		Nebraska (Def. Coord./LB)	11	2	0	.846	7	1	.875	Tie 1st Big 12 North	BCS Runnerup Rose Bowl
2000		Nebraska (Def. Coord./LB)	10	2	0	.833	6	2	.750	2nd Big 12 North	Alamo Bowl Champions
1999		Nebraska (Linebackers)	12	1	0	.923	7	1	.875	Big 12 Champs	Fiesta Bowl Champions
1998		Nebraska (Linebackers)	9	4	0	.692	5	3	.625	2nd Big 12 North	Holiday Bowl
1997		Nebraska (Linebackers)	13	0	0	1.000	8	0	1.000	Big 12 Champs	National Champs / Orange
1996		Nebraska (Linebackers)	11	2	0	.846	8	0	1.000	Big 12 Runner-up	Orange Bowl Champions
1995		Nebraska (Linebackers)	12	0	0	1.000	7	0	1.000	Big Eight Champs	National Champs / Fiesta
1994		Duke (Def. Coord./LB)	8	4	0	.667	_ 5	3	.625	Tie 3rd ACC	Hall of Fame Bowl
² 1993		Rice (Defensive Coord.)	6	5	0	.545	3	4	.429	Tie 4th SWC	
1992		Rice (Defensive Coord.)	6	5	0	.545	4	3	.571	Tie 2nd SWC	
1991		Rice (Defensive Coord.)	4	7	0	.364	2	6	.250	8th SWC	
1990		Rice (Defensive Coord.)	5	6	0	.455	- 3 -	5	.375	Tie 4th SWC	
1989		Rice (Defensive Coord.)	2	8	1	.227	2	6	.250	Tie 6th SWC	
1988		Wisconsin (Linebackers)	1	10	0	.091	1	7	.125	Tie 9th Big 10	
1987		Wisconsin (Linebackers)	3	8	0	.273	1	7	.125	10th Big 10	
1986		Tulsa (Lineb <mark>a</mark> ckers)	7	4	0	.636	0	0		Independent	
1985		Tulsa (Linebackers)	6	5	0	.545	5	0	1.000	1st MVC	
1984		North Dakota State (DB)	11	2	0	.846	8	1	.889	1st NCC	National Runner-up
1983		Nebraska (Grad Assistant)	12	1	0	.923	7	0	1.000	1st Big 8	Orange Bowl
1982		Nebraska (Grad Assistant)	12	1	0	.923	7	0	1.000	1st Big 8	Orange Bowl Champions
1981		Nebraska (Grad Assistant)	9	3	0	.750	7	0	1.000	1st Big 8	Orange Bowl
Record	as	Assistant Coach (22 years)	177	87	1	.670	106	54	.663		2 National Titles

Overall Record as a Head Coach
Overall Record as a College Assistant Coach

156-88 (.639), 20 seasons 177-87-1 (.670) in 22 seasons

2022 Emmanuel Pregnon, OG Second Team Freshman All-American, College Football News

Braden Siders, DE Honorable Mention Freshman All-American, College Football News

2021 Chad Muma, LB Second Team All-American, Walter Camp Football Foundation; Second Team All-American, Pro Football Focus;

Third Team All-American, Associated Press

2020 John Hoyland, PK First Team Freshman All-American, Football Writers Association of America

2019 Logan Wilson, LB First Team All-American, Pro Football Focus; Second Team All-American, USA Today; Third Team All-American AP Solomon Byrd, DE

First Team Freshman All-American, Football Writers Association of America

2018 Keegan Cryder, C First Team Freshman All-American, Football Writers Association of America

Brian Hill, RB Third Team All-American, College Sports Madness Chase Roullier, C Second Team All-American, USA Today

Logan Wilson, LB First Team Freshman All-American, Football Writers Association of America and USA Today

2015 Andrew Wingard, FS First Team Freshman All-American, Football Writers Association of America

2013 Billy Turner, OT Consensus Marcus Williams, CB Consensus

2016

2007

2004

2007

Andrew Grothmann, FB First Team, The Sports Network Ryan Drevlow, NT Second Team, Associated Press Third Team, The Sports Network Colten Heagle, S Third Team, Associated Press Brock Jensen, QB Grant Olson, LB Third Team, Associated Press

2012 Billy Turner, OT Consensus

Marcus Williams, CB Consensus, MVFC Defensive Player of the Year

2011 Marcus Williams, CB Consensus Paul Cornick, OT Consensus

John Prelvitz, P First Team, The Sports Network 2010

Matthew Gratzek, DT Third Team, Phil Steele

2009 Pat Paschall, RB Consensus

Joe Mays, LB

Keith Buckman, OG Honorable Mention, College Sporting News

2008 Nick Schommer, FS Second Team, College Sporting News Zach Harrington, C Honorable Mention, The Sports Network

First Team, Walter Camp, Great West Conference Defensive Player of the Year, Finalist for Buck Buchanan Award

Alijah Halliburton, Craig Bohl, Xazavian Valladay and Tom Burman

accept the NOVA Home Loans Arizona Bowl Championship trophy.

Nate Safe, OT First Team, Walter Camp

Mike Dragosavich, P Second Team, College Sporting News

Second Team, Associated Press, The Sports Network, Dopke.com, College Sporting News Tyler Roehl, RB

Keith Buckman, OT Honorable Mention, The Sports Network Shamen Washington, RS Honorable Mention, The Sports Network Jerimiah Wurzbacher, TE Honorable Mention, The Sports Network

2006 First Team, Football Gazette Jake Erickson, OG

Nate Safe, OT First Team, Dopke.com College Sports Report Mike Dragosavich, P Second Team, The Sports Network, Football Gazette

Justin Frick, DT Second Team, Football Gazette, Dopke.com, College Sporting News

Craig Dahl, SS Honorable Mention, Football Gazette

Kyle Steffes, HB Honorable Mention, Football Gazette

2005 Mike Dragosavich, P First Team, Dopke.com College Sports Report Justin Frick, DT Second Team, Football Gazette

Tim Popowski, OT Third Team, Football Gazette AJ Cooper, TE Honorable Mention, Football Gazette

Rob Hunt, C First Team, Football Gazette, NCAA IAA Dave Rimington Award Winner

Tim Popowski, OT Honorable Mention, Dopke.com

2003 Mike Wieser, TE First Team, Dopke.com College Sports Report

<u> Foached by</u>

2008 Nick Compton, DE Kole Heckendorf, WR Tyler Roehl, RB

> Kole Heckendorf, WR Tyler Roehl, RB

2006 Craig Dahl, SS 2005 Kole Zimmerman, LB

2004 Jared Essler, FS Jayd Kittelson, LB

Tony Stauss, QB

OYCOACHES KE GRA



Mike Grant

Career Profile

Coaching Experience

Years at Wyoming: Years as a College Coach:

31st

Personal

Wife: Children: Nina Mireia

Education

Nebraska '95 Nebraska '93

Bachelor's in Journalism/Advertising Bachelor's in Communication Studies

oordinator/WRs

oordinator/WRs

ead Coach/WRs

vers/Tight Ends

vers/Tight Ends

ebackers

ssistant

ssistant

Orange Bowl (National Champions)

Orange Bowl (National Champions)

vers vers/Rec

vers

Playing Experience

Nehraska

Ouarterback 1988-92

Year-by-Year Coaching History

2022-Present	Wyoming	Associate F
		Pass-Game C
2021	Wyoming	Pass-Game C
2016-20	Wyoming	Wide Recei
2014-15	North Texas	Wide Recei
		Coordinato
2013	North Texas	Wide Recei
2011-12	North Texas	Running Ba
2008-10	Western Michigan	Assistant He
2007	Southern Miss	Wide Recei
2001-06	Iowa State	Wide Receiv
2000	Iowa State	Running Ba
1999	Iowa State	Outside Lin
1998	Iowa State	Secondary
1997	James Madison	Wide Receiv
1994-96	Nebraska	Graduate A
1993	Nebraska	Recruiting A

ĺ	'05τ	season (.oacning Experience
	2022	Wyoming	Arizona Bowl
	2021	Wyoming	Famous Idaho Potato Bowl Champi
	2019	Wyoming	Arizona Bowl Champions
	2017	Wyoming	Famous Idaho Potato Bowl Champi
	2016	Wyoming	Poinsettia Bowl
	2016	Wyoming	MW Championship Game
	2013	North Texas	Heart of Dallas Bowl Champions
	2008	W. Michigan	Texas Bowl
	2007	Southern Miss	PapaJohn's.com Bowl
	2005	Iowa State	EV1.net Houston Bowl
	2004	Iowa State	Independence Bowl Champions
	2002	Iowa State	Humanitarian Bowl
	2001	Iowa State	Independence Bowl
	2000	Iowa State	Insight.com Bowl Champions
	1996	Nehraska	Orange Bowl Champions

Orange Bowl

Where He Recruits

Houston metropolitan area

Nebraska Nebraska

Nebraska

(Nebraska '93) Associate Head Coach/ Offensive Pass-Game Coordinator/Wide Receivers

Wyoming head football coach Craig Bohl announced on Jan. 21, 2022, the promotion of Mike Grant to the position of Associate Head Coach, Grant has been on the Wyoming coaching staff since 2016. The 2023 season will be Grant's eighth season with the Cowboys and his 31st in college coaching. He will continue to serve as the Offensive Passing Game Coordinator and Wide Receivers Coach for the Pokes

During his time at Wyoming, Grant has coached former Cowboy standout receivers Tanner Gentry, Isaiah Neyor, Austin Conway, Jake Maulhardt and Raghib Ismail Jr.

Among the 17 bowl bids he has been part of as a coach are five bowl appearances in his seven previous seasons at Wyoming. Grant has been part of 22 total bowl appearances as a player and coach, including five as a player at his alma mater, the University of Nebraska, where he played quarterback for the Huskers.

Grant was promoted to Offensive Pass-Game Coordinator in February of 2021. Prior to coming to Wyoming, Grant spent the previous five seas

at the University of North Texas where he coached the wide receivers, the running backs and served as recruiting coordinator during his time there. UW's passing game in 2022 was led by Honorable Mention All-Mountain West quarterback Andrew Peasley and tight end Treyton Welch, who earned First Team All-MW honors from Pro Football Focus. UW's offense ranked No. 1 in the MW and No. 14 in the nation in red-zone offense (90.6 percent) and No. 3 in the MW and No. 44 nationally in rushing offense (181.4 yards per game). The offense also ranked No. 3 in the league and No. 25 nationally in fewest tackles for loss allowed (4.46 per game) and ranked No. 3 in the conference and No. 30 in the nation in fewest sacks allowed (1.46 per game). The Wyoming Cowboys entered the 2022 college football season as the fourth youngest team in the country. But given that, the Cowboys went on to record a 7-6 record, finish second in the Mountain West Conference Mountain Division and earn a spot in the Barstool Sports Arizona Bowl. Along the way the '22 Pokes defeated rivals Air Force, Colorado State, Hawai'i, Utah State and American Athletic Conference member Tulsa. Wyoming's 7-6 record gave them their fifth winning season in the past seven seasons.

In 2021, Grant coached Cowboy wide receiver Isaiah Neyor, who earned Second Team All-Mountain West Conference honors while leading the conference and ranking No. 8 in the nation in touchdown receptions, with 12. Neyor also led the Mountain West and ranked No. 6 in the FBS in average yards per reception (19.95 yards per catch). Wyoming's rushing attack ranked No. 2 in the Mountain West and No. 20 in the NCAA in 2021, averaging 211.7 yards per game. UW's passing attack was fourth best in the MW and No. 38 in the nation in average yards per completion (13.06 yards). The Cowboys posted a 7-6 record and won their third consecutive bowl game, with a convincing 52-38 win over Kent State in the Famous Idaho Potato Bowl. The 52 points scored in the bowl victory was a school record for a bowl game. Wyoming scored 40 or more points four times during the season in victories at Northern Illinois (50 points), vs. Ball State (45), at eventual MW champion Utah State (44) and vs. Kent State.

Wyoming's 2020 offense featured one of the most effective rushing attacks in the country. The Pokes ranked No. 14 in the nation in rushing, averaging 219.5 rushing yards per game. UW's passing attack also ranked No. 7 nationally in passing yards per completion (14.84 yards per pass completion). The Cowboys ranked No. 24 in fewest turnovers committed (9 total turnovers) and were No. 32 in red-zone offense (converting 23 of 26 red-zone opportunities into points). Wide receiver Neyor earned Honorable Mention All-Mountain West honors from MW head coaches and media, while averaging 31.0 yards per reception. If Neyor would have caught four more passes, he would have met the NCAA minimum of 2.0 catches per game and would have led the nation in yards per catch.

The 2019 season saw the Cowboy offense rank No. 2 in the Mountain West and No. 23 in the nation in rushing offense, averaging 214. 8 yards per game. The Cowboy offense also ranked No. 10 in the NCAA in passing yards per completion (14.75 yards per completion), No. 14 in fewest tackles for loss allowed (4.62 per game), No. 26 in fewest fumbles lost (6), No. 32 in third-down conversions (43.3 percent), No. 32 in fewest sacks allowed (1.62 per game) and No. 33 in fewest turnovers committed (15). The Cowboys concluded the season with an 8-5 record and captured the Arizona Bowl championship.

In 2018, the Wyoming Cowboys would win their last four games of the season to earn bowl eligibility at 6-6. In spite of the UW offense being in transition after former Cowboy quarterback Josh Allen became the No. 7 overall selection in the 2018 NFL Draft, the Wyoming offense hit its stride during that four-game winning streak to end the 2018 season. During that four-game win streak, the Pokes averaged 31.0 points and 415.5 yards per game. UW's 2018 offense also ranked No. 1 in the MW and No. 4 in the nation in fewest turnovers, committing only 11 total turnovers for the year.

Grant helped coach a Wyoming offense in 2017 that was extremely efficient in the red zone, scoring on 33 of 34 red-zone opportunities to rank No. 2 in the nation. The offense also did an excellent job of protecting the ball, committing only 14 turnovers to rank No. 19 in the country. UW's offense combined with its defense (38 turnovers forced) to rank No. 1 in the nation in turnover margin, with a +24 turnover margin. Wyoming would record eight wins for the second straight season, and the Pokes posted a convincing 37-14 win in the Famous Idaho Potato Bowl over Central Michigan. In that bowl victory, all three of Wyoming's offensive touchdowns came on touchdown passes to Wyoming wide receivers.

During Grant's first season with the Wyoming Cowboys in 2016, he coached senior wide receiver Tanner Gentry, who earned Second Team All-

Mountain West honors and signed a free-agent contract with the Chicago Bears in the spring of 2017. Gentry was named to the Biletnikoff Award Watch List for the second consecutive year. He caught 14 touchdown passes in 2016 to lead the Mountain West Conference and rank No. 9 in the nation. Gentry's 1,326 receiving yards in 2016 also led the MW and ranked 12th in the NCAA. He averaged 94.7 receiving yards per game, ranking him No. 3 in the conference and No. 21 in the country. His 18.42 yards per reception was 27th best in the nation. Grant also coached senior wide receiver Jake Maulhardt, who was invited to the New Orleans Saints rookie camp in the spring of 2017.

Grant was part of a coaching staff that led the 2016 Cowboy offense to a very productive season. The Pokes averaged 35.9 points per game to

rank No. 2 in the Mountain West and No. 25 in the nation. The passing game, averaged 15.3 yards per completion to rank No. 8 in the NCAA, and in red-zone offense the Pokes converted 90.6 percent of their red-zone opportunities into scores to rank 14th in the country. Wyoming's offense ranked No. 1 in the MW and No. 22 in the NCAA in first downs (312), was No. 32 in the nation in time of possession (31:34), ranked No. 33 in the country in passing efficiency (143.82 rating) and No. 36 in the nation in rushing offense, averaging 205.4 yards per game.

Grant earned his first full-time coaching position in 1997, coaching the wide receivers and tight ends at James Madison University. Grant has coached at the Football Bowl Subdivision (FBS) level for the past 24 seasons, including: nine seasons at lowa State (1998-06), one season at Southern Miss (2007), three at Western Michigan (2008-10), five seasons at North Texas (2011-15) and now six seasons at Wyoming (2016-Present).

While at North Texas, Grant started out as the running backs coach for two seasons in 2011 and '12. As the running backs coach, Grant coached Lance Dunbar, who became the career rushing leader in North Texas history and earned All-Sun Belt Conference honors. Grant took over as the wide receivers coach from 2013-15 and added recruiting coordinator responsibilities in 2014 and '15. Among the top receivers he coached at North Texas were Brelan Chancellor, who in 2013 became the first player in Conference USA history to earn First Team All-Conference honors as both a punt returner and kickoff returner. Chancellor also earned Second Team All-Conference honors at wide receiver. Wide receiver Darnell Smith was an Honorable Mention All-Conference honoree in 2013. In 2015, wide receiver Carlos Harris finished his career No. 2 in North Texas school history in

career receptions, No. 5 in career receiving yards and No. 9 in career all-purpose yards.

While coaching the wide receivers at Western Michigan from 2008-10, Grant coached four All-Mid-American Conference receivers. In 2010, he had two receivers, Jordan White and Juan Nunez, record 1,000-yard receiving seasons and each caught over 90 passes. White set a school single-season record with 1,378 receiving yards in 2010 on way to earning Honorable Mention All-America honors from CNN/SI and First Team All-MAC honors. He also concluded his career as Western Michigan's career record holder for receiving yards. Nunez had 1,032 yards receiving in 2010 and also earned First Team All-MAC honors. In 2008, Grant coached wide receiver Jamarko Simmons, who led the MAC in receptions (98) and receiving yards (1,100). Simmons ranked No. 3 in the NCAA in receptions in 2008 and earned Second Team All-America honors.

Grant's time at Iowa State included him coaching two receivers who would break the Iowa State career receiving record. In 2002, Lane Danielson became the Cyclones' all-time leading receiver and earned All-Big 12 recognition. Then three years later in 2005, Todd Blythe broke Danielson's record on way to earning First Team All-Big 12 honors. Grant also coached First Team All-Big 12 running back

In his four seasons (1993-96) as a recruiting assistant and graduate assistant at his alma mater, the University of Nebraska, he was part of Husker teams that won National Championships in 1994 and '95. Nebraska posted backto-back undefeated seasons in 1994 (13-0) and '95 (12-0), and posted an 11-2 record in 1996, finishing that season ranked No. 6 in the national polls. Grant helped coach the tight ends and offensive tackles at NU. He was on the same staff at Nebraska in 1995 and '96 as current Wyoming head coach Craig Bohl.

Grant has continued to develop his coaching skills throughout his career. He participated in the 2009 NCAA Football Coach's Academy, the 2013 NCAA/NFL Coach's Academy and the Bill Walsh NFL Minority Internship Program, serving an internship in 2013 with the Buffalo Bills.

A quarterback at Nebraska from 1988-92, he was a three-year letterwinner and was named to the Phillips 66 Academic All-Big Eight Honor Roll. He earned his bachelor's degree in communication studies from Nebraska in 1993, added a second bachelor's degree in journalism with a concentration in advertising in 1995 and has completed his course work for his master's degree in mass com He and his wife, Nina, have one daughter, Mireia.

Grant recruits the Houston metropolitan area for Wyoming.

COWBOY COACHES SGAR GILES

(Texas '91)

Associate Head Coach/

Defensive Run-Game Coordinator/DTs and NT/Head Freashman Coach

Oscar Giles was promoted to the position of Associate Head Coach and Head Freshmen Coach for Wyoming Football on May 1, 2023. Giles will be entering his 24th season as a college coach in 2023 and will be in his second season with the Wyoming Football program. Giles will continue to coach the Wyoming defensive tackles and nose tackles and will continue to serve as the Defensive Run-Game Coordinator.

During his previous 23 seasons as a college coach, Giles has helped coach 18 teams to bowl appearances, including Wyoming's appearance in the 2022 Barstool Sports Arizona Bowl. Included in those postseason appearances was a BCS National Championship at the University of Texas in 2005 and a BCS National Runner-up finish at Texas in 2009.

Giles Joined the Wyoming coaching staff in February 2022 to serve as Defensive Run-Game Coordinator and Defensive Tackles Coach for the Cowboys. In 2022, Giles interior defensive linemen helped Wyoming rank No. 2 in the Mountain West and No. 21 in the nation in sacks, averaging 2.85 per game. He coached defensive tackle Jordan Bertagnole, who earned Second Team All-MW honors from Phil Steele in '22. The Wyoming Cowboys entered the 2022 college football season as the fourth youngest team in the country. But given that, the Cowboys went on to record a 7-6 record, finish second in the Mountain West Conference Mountain Division and earn a spot in the Barstool Sports Arizona Bowl. Along the way the '22 Pokes defeated rivals Air Force, Colorado State, Hawai'i, Utah State and American Athletic Conference member Tulsa. Wyoming's 7-6 record gave them their fifth winning season in the past seven seasons. Prior to coming to Wyoming, he coached at his alma mater, the University of Texas. Giles served as an assistant coach at Texas on two different coaching staffs. He originally coached on the staff of Texas head coach Mack Brown for nine seasons from 2005-

13. During that time, Texas won the National Championship in 2005 and played in the BCS National Championship Game at the conclusion of the 2009 season, finishing as the national runner-up. For four seasons from 2017-20, Giles returned to Texas to serve

as the defensive line coach on the staff of head coach Tom Herman.

While serving as the defensive line coach at Texas from 2017-20, Giles helped the Longhorns win four consecutive bowl games, including: the 2020 Alamo Bowl (winning 55-23 over Colorado); the 2019 Alamo Bowl (defeating Utah 38-10); the Sugar Bowl at the conclusion of the 2018 season (winning 28-21 over Georgia); and the 2017 Texas Bowl (defeating Missouri 33-16). UT's 2017 defense ranked No. 8 in the nation in rushing defense, allowing opponents only 106.8 rushing yards per game and holding seven of 13 opponents under 100 yards rushing. For three consecutive seasons from 2018-20, Texas ended the season ranked in the Top 25 -- No. 9 in 2018, No. 25 in 2019 and No. 19 in 2020. During that time, Giles coached 2020 Consensus All-America defensive end/ outside linebacker Joseph Ossai.

Prior to returning to his alma mater, Giles served as the assistant head coach and defensive line coach at the University of Houston under Herman for the 2015 and '16 seasons. Houston concluded the 2015 season with a 13-1 record, were ranked No. 8 in both the Associated Press and Coaches final polls and defeated Florida State, 38-24, in the Peach Bowl. The 2015 Cougar defense ranked No. 8 in the nation in rushing defense (108.9 yards allowed per game) and ranked No. 20 in scoring defense. In 2016, Houston posted a 9-4 record and played San Diego State in the Las Vegas Bowl. The Cougars defeated No. 3 ranked Oklahoma (33-23) in the . 2016 season opener and later in the season defeated then No. 3 ranked Louisville (36-10).

Giles spent one season coaching the defensive line at Louisiana Tech in 2014. The Bulldogs posted a 9-5 record, won the Western Division of Conference USA and defeated Illinois (35-18) in the Heart of Dallas Bowl. La Tech's defense led the nation in turnovers gained (42), ranked No. 4 in tackles for loss (8.1 per game) and ranked No. 17 in rushing defense (118.2 rushing yards allowed per game).

For nine seasons, from 2005-13, Giles coached the defensive ends and assisted with special teams at the University of Texas. During that time, Texas won the National Championship at the conclusion of the 2005 season, defeating USC, 41-38, in the Rose Bowl and posting a perfect 13-0 season. The Texas defense ranked No. 8 in the nation in scoring defense (16.4 points per game) and No. 10 in total defense (302.9 yards allowed per game). In 2006, the Longhorns finished with a 10-3 record and a 26-24 win over lowa in the Alamo Bowl.

The 2007 Longhorns also compiled a 10-3 record and defeated Arizona State, 52-34, in the Holiday Bowl. The Texas defense allowed opponents only 93.4 rushing yards per game in 2007 to rank No. 6 in the nation.

Giles 2008 defensive end group was led by unanimous All-America selection Brian Orakpo. Orakpo also won the Nagurski Award (nation's top defensive player), Lombardi Award (nation's top lineman) and Hendricks Award (nation's top defensive end). He was named the Big 12 Defensive Player of the Year and was a finalist for the Lott Trophy (nation's top defensive IMPACT player). Orakpo was a First Round pick of the Washington Redskins. Texas enjoyed an outstanding 12-1 season in 2008 and defeated Ohio State,

24-21, in the Fiesta Bowl. UT ended the season ranked No. 4 in the final Associated Press poll.

The 2009 campaign saw Texas go undefeated in the regular season before finishing as the national runner-up after losing to Alabama, 37-21, in the BCS National Championship Game at the Rose Bowl. The Longhorns finished the season with a 13-1 record and a No. 2 ranking in the national polls. Senior defensive end/linebacker Sergio Kindle became the first player in college football history to be a finalist for both the Hendricks Award (nation's top defensive end) and Butkus Award (nation's top linebacker) during the 2009 season. Kindle earned First Team All-America honors in '09.

In 2010, senior defensive end Sam Acho won the William V. Campbell Trophy as the nation's top scholar-athlete, won the Wuerffel Trophy and the ARA Sportsmanship Award. He also earned Academic All-America honors for the second straight year, and was drafted in the fourth round by the Arizona Cardinals. Texas ended the season with a 5-7 record for the 2010 season.

The 2011 campaign saw Texas post an 8-5 record and defeat Cal, 21-10, in the Holiday Bowl. Defensive end Alex Okafor earned

AFCA All-America honors and was a unanimous First Team All-Big 12 selection.

Texas went 9-4 in the 2012 season and defeated Oregon State, 31-27, in the Alamo Bowl.

Giles defensive line gro<mark>u</mark>p in 2013 included Jackson Jeffcoat, who won the Hendri<mark>ck</mark>s Awar<mark>d in</mark> 2013 and earned First Team All-America honors, while being named Big 12 Defensive Player of the Year. Texas finished the 2013 season with an 8-5 record and played Oregon in the Alamo Bowl.

In 2003 and '04, Giles coached the defensive line and special teams at the University of Houston. The 2003 Houston Cougars earned a bid to the Hawai'i Bowl. That was preceded by a three-year stint as the defensive line and special teams coach at SMU from 2000-02. He was a graduate assistant at his alma mater, Texas, in 1999 and was part of a coaching staff who led the Longhorns to the

Cotton Bowl. His first college coaching position was at Southwest Texas State (now Texas State) in 1998.

Giles was a four-year letterman at Texas from 1987-90. He was a three-year starter and earned Associated Press All-Southwest Conference (SWC) honors his senior season as he helped lead Texas to a 10-2 record the 1990 Southwest Conference Championship and an appearance in the Cotton Bowl where the Longhorns played Miami (Fla.). Texas was ranked as high as No. 3 in the Associated Press poll during the 1990 season and ended the season ranked No. 12 in the final AP poll. He also was part of Texas' <mark>1987 team than ended the season ranked No. 19 in the nation and captured a 32-27 victory over</mark> Pittsburgh in the 1987 Bluebonnet Bowl.

Giles was a semifinalist for the Outland Trophy and was a two-time GTE Academic All-SWC selection. He led Texas in sacks in 1988 (6.5) and '89 (7.0), finishing with 22.0 career sacks to tie for No. 10 on the Texas career list. He also recorded nine career fumble recoveries to tie for No. 2 in UT school history.

He later played professionally with the Atlanta Falcons as a defensive end and linebacker, and also played in the Canadian Football League from 1994-97. He was part of the Toronto Argonauts Grey Cup Championship team in 1996.

Giles and his wife, Kim, have two daughters, Olivia and Kourtney. A native of Palacios, Texas, he earned his bachelor's degree in speech communication from the University of Texas in 1991.

He recruits central Texas and the Fort Worth metropolitan area.



Oscar Giles

Career Profile

Coaching Experience

Years at Wyoming: Years as a College Coach: 24th

Personal

Wife: Kim

Children: Olivia and Kourtney

Education

Texas '91 Bachelor's in Speech Communication Playing Experience

Defensive Line, 1987-90

Year-by-Year Coaching History

2023-Present Wyoming Associate Head Coach Run-Game Coordinator/DTs 2022 Run-Game Coordinator/DTs 2017-20 Defensive Line Texas 2015-16 Assistant Head Coach/Defensive Line Houston 2014 La. Tech Defensive Line/Special Teams 2005-13 Defensive Ends/Special Teams Texas 2003-04 Houston Defensive Line/Special Teams

2000-02 SMU Defensive Line/Special Teams 1999 Texas **Graduate Assistant Coach** S.W. Texas St. Defensive Line/Strength Coach

Postseason Coaching Experience

2022 Wyoming Arizona Bowl Alamo Bowl Champions 2020 Texas 2019 Alamo Bowl Champions Texas 2018 Texas Sugar Bowl Champions 2017 **Texas Bowl Champions** Texas 2016 Houston Las Vegas Bowl **Peach Bowl Champions** 2015 Houston Heart of Dallas Bowl Champions 2014 La. Tech 2013 Texas Alamo Bowl Alamo Bowl Champions 2012 Texas 2011 Texas Holiday Bowl Champions 2009 Texas BCS National Runner-up (Rose Bowl) **Fiesta Bowl Champions** 2008 Texas 2007 Texas **Holiday Bowl Champions** 2006 Texas Alamo Bowl Champions 2005 Texas BCS National Champions (Rose Bowl) 2003 Houston Hawai'i Bowl 1999 Texas Cotton Bowl

Where He Recruits

Central Texas and the Fort Worth metropolitan area

BOYCOACHES

M_POLASI



Offensive Coordinator/Quarterbacks

Tim Polasek will serve as Wyoming's offensive coordinator and quarterbacks coach for the third season in 2022, Polasek was the offensive line coach at the University of Iowa the four seasons (2017-20) prior to coming to Wyoming. Before Iowa, Polasek (pronounced PAWL-uh-seck) was the offensive coordinator and running backs coach at North Dakota State for three years from 2014-16. He was a record-setting quarterback himself at Concordia University in Wisconsin.

Polasek coached Wyoming's Honorable Mention All-Mountain West quarterback Andrew Peasley in 2022, and Polasek's offense generated a 1,000-yard rusher in Titus Swen (1,039 yards). UW's offense ranked No. 1 in the MW and No. 14 in the nation in red-zone offense (90.6 percent) and No. 3 in the MW and No. 44 nationally in rushing offense (181.4 yards per game). The offense also ranked No. 3 in the league and No. 25 nationally in fewest tackles for loss allowed (4.46 per game) and ranked No. 3 in the conference and No. 30 in the nation in fewest sacks allowed (1.46 per game). Wyoming entered the 2022 college football season as the fourth youngest team in the country but went on to record a 7-6 record, finish second in the Mountain West Conference Mountain Division and earn a spot in the Barstool Sports Arizona Bowl. Along the way the '22 Pokes defeated rivals Air Force, Colorado State, Hawai'i, Utah State and American Athletic Conference member Tulsa. Wyoming's

7-6 record gave them their fifth winning season in the past seven seasons.

Other Cowboys on offense who earned All-Conference recognition in '22 from Pro Football Focus included: Zach Watts (First Team OG), Treyton Welch (First Team TE), Nofoafia Tulafono (Second Team C), Frank Crum (Third Team OT) and Emmanuel Pregnon (Third Team OG). Offensive guard Eric Abojei and running back Titus Swen were named Third Team All-MW by Phil Steele. Pregnon was also named a Second Team Freshman All-American by College Football News.

In his first season guiding the Wyoming offense in 2021, the Cowboys' rushing attack ranked No. 2 in the Mountain West and No. 20 in the NCAA, averaging 211.7 yards per game. UW's passing attack was fourth best in the MW and No. 38 in the nation in average yards per completion (13.06 yards). Wyoming's second all-time leading rusher, Xazavian Valladay, recorded a 1,000-yard rushing season (1,070 yards) and earned Second Team All-Mountain West honors in voting by MW head coaches and media and sophomore running back Titus Swen added 785 rushing yards and Second Team All-Conference honors from Pro Football Focus. Cowboy wide receiver Isaiah Neyor earned Second Team All-Mountain West Conference honors while leading the conference and ranking No. 8 in the nation in touchdown receptions, with 12. Neyor also led the Mountain West and ranked No. 6 in the FBS in average yards per reception (19.95 yards per catch). Three Cowboy offensive linemen earned All-Conference recognition — center Keegan Cryder (First Team by Pro Football Focus), guard Logan Harris (Second Team by PFF) and tackle Frank Crum (Honorable Mention by PFF). The Cowboys posted a 7-6 record and won their third consecutive bowl game, with a convincing 52-38 win over Kent State in the Famous Idaho Potato Bowl. The 52 points scored in the bowl victory was a school record for a bowl game. Wyoming scored 40 or more points four times during the season in victories at Northern Illinois (50 points), vs. Ball State (45), at eventual MW champion Utah State (44) and vs. Kent State.

Polasek was part of four FCS national championships, five Missouri Valley Football Conference titles and one Great West Football Conference title at North Dakota State.

At lowa in 2020, the Hawkeyes won six straight games, all in Big Ten play, to conclude the regular season. The Hawkeyes scored at least 26 points in each of those six wins. The winning streak included road wins at Minnesota, Penn State and Illinois, and trophy game victories over Minnesota, Nebraska and Wisconsin. The Hawkeyes were ranked No. 15 in the nation in the final College Football Playoff (CFP) rankings and the final Coaches Poll rankings, while ranking No. 16 in the final Associated Press media poll.

lowa won three straight postseason games and 12 straight non-conference games during Polasek's time in lowa City. The Hawkeyes were selected to compete in the 2020 Music City Bowl, but that event was canceled due to lowa's scheduled opponent, Missouri, having COVID issues. Iowa's streak of eight straight bowl invitations through the end of the 2020 season matched the longest in school history. The Hawkeyes won 27 games the last three seasons that Polasek was on the Hawkeye coaching staff.

lowa's offense in 2020 led the Big Ten in red-zone offense (0.917), ranked second in scoring (31.8) and third in fewest tackles for loss allowed (5.1). Sophomore center Tyler Linderbaum and senior tackle Alaric Jackson earned First Team All-Big Ten honors, while senior guard Cole Banwart was a Second Team selection. Linderbaum was one of three finalists for the Rimington Trophy. Linderbaum and Jackson each earned First and Second Team All-America honors from media outlets. Immediately following the conclusion of the 2021 NFL Draft, Jackson signed as a free agent with the Los Angeles Rams. Banwart signed with the Tennessee Titans as a free agent, and tackle Coy Cronk signed as a free agent with the Green Bay Packers.

In 2021 as a junior, Linderbaum would go on to be a unanimous Consensus All-America selection, won the Rimington Trophy as the nation's most outstanding center in the nation. Linderbaum declared for the 2022 NFL Draft and was selected as the 25th Pick in the First Round of the 2022 NFL Draft by the Baltimore Ravens.

The Hawkeyes won their final four games in 2019 and ranked 15th in the nation in the final Associated Press and Coaches Polls. Iowa concluded the 2019 campaign with a 10-3 record and defeated No. 22 USC, 49-24, in the Holiday Bowl. lowa's three losses were all to ranked opponents by a combined 14 points. The Hawkeyes were 4-1 in trophy games for the third straight season. Iowa ranked third in the Big Ten in fewest sacks allowed in 2019 (1.8), led the league in red-zone offense, ranked second in fourth-down conversions and fourth in time of possession.

lowa's efficient offense in 2019 featured junior tackle Tristan Wirfs, the Big Ten's Rimington-Pace Offensive Lineman of the Year. Wirfs earned First Team All-America honors from as many as three national outlets. Jackson earned Third Team All-Big Ten honors and Linderbaum was named Honorable Mention All-Big Ten. Wirfs declared for the 2020 NFL Draft following his junior season and was the 13th player selected in the first round. Wirfs started every game in his rookie season at right tackle for Tampa Bay, including starting in the 2021 Super Bowl victory.

lowa won six of its first seven games in 2018 and closed the season with wins in the final three games, including a 27-22 Outback Bowl

win over No. 18 Mississippi State. The Hawkeyes won three of four trophy games for the third time in four seasons. The four losses came by a total of 23 points and all were decided in the final minutes of play. Iowa's 5-4 Big Ten record earned a tie for second place in the West Division.

The lowa offense in 2018 set a school record for most points scored in road games, averaging 42.8 points in the five Big Ten contests. The

Hawkeyes averaged 31.2 points in all games, the ninth highest single-season total in school history. Iowa led the Big Ten and ranked 14th in the nation in fewest sacks allowed (1.2 per game).

Four of Iowa's offensive linemen earned postseason recognition in 2018. Jackson and senior guard Ross Reynolds earned Second Team All-Big Ten honors, while senior center Keegan Render earned Third Team honors and Wirfs gained Honorable Mention recognition. Render and Reynolds were invited to NFL camps immediately following the 2019 NFL Draft, with Reynolds earning a spot on the practice squad of the NFC champion San Francisco 49ers. Quarterback Nate Stanley passed for over 2,800 yards and 26 touchdowns, while Iowa's trio of running backs combined to rush for 1,723 yards and 16 touchdowns.

lowa won eight games in 2017, including a 27-20 Pinstripe Bowl victory over Boston College to conclude the season. The Hawkeyes scored over 50 points in November wins over third-ranked Ohio State (55-24) and Nebraska (56-14)

Due to injuries to returning senior starters Boone Myers and Ike Boettger in 2017, the Hawkeye offensive line included a redshirt freshman at left tackle and a true freshman at right tackle for the majority of the season. The offensive line paved the way for running back Akrum Wadley (1,109) to surpass 1,000 rushing yards for the second straight season, while Stanley passed for 2,437 yards and

Senior guard Sean Welsh earned First Team All-Big Ten honors, junior center James Daniels earned Honorable Mention recognition, and Jackson was named First Team Freshman All-American by the Football Writers Association of America (FWAA).

Daniels declared for the 2018 NFL Draft and was a second round selection of the Chicago Bears. Boettger and Myers, who both missed the majority of the season due to injury, signed free-agent contracts following the draft.

Polasek is the all-time leading passer at Concordia University in Wisconsin. He set single-game, single-season and career records in TD passes, passing yards, completions and completion percentage. Polasek was the 2000 Badger-Illini Conference Player of the Year. He was a two-time First Team All-Conference selection in 2000 and 2001 and was a Second Team selection in 1999.

Polasek graduated from Concordia in 2002 with a bachelor's degree in physical education. He earned his master's degree from Wisconsin-Stevens Point in 2005. A native of Iola, Wis., he and his wife, Jill, were married in

He recruits the states of Minnesota and Wisconsin for the Cowboy Football program.



Tim Polasek

Career Profile

Coaching Experience

Years at Wyoming: Years as a College Coach: 21st

Personal

Education

Wisconsin-Stevens Point '05 Concordia '02

Master's Degree Bachelor's in **Physical Education**

Playing Experience

Quaterback, 1998-2001

Year-by-Year Coaching History

2021-Present	Wyoming	Offensive Coordinator/QE
2017-20	lowa	Offensive Line
2014-16	North Dakota State	Offensive Coordinator/RB
2013	Northern Illinois	Tight Ends/Fullbacks
2012	North Dakota State	Special Teams/TEs/FBs
2007-11	North Dakota State	Running Backs
2006	North Dakota State	Graduate Assistant
2005	WisStevens Point	Special Teams
		Coordinator/DBs
2003-04	WisStevens Point	Passing Game
		Coordinator/OBs

Postseason Coaching Experience

2022	Wyoming	Arizona Bowl
2021	Wyoming	Famous Idaho Potato Bowl Champion
2020	lowa	Music City Bowl (Canceled due to COVID)
2019	lowa	Holiday Bowl Champions
2018	lowa	Outback Bowl Champions
2017	lowa	Pinstripe Bowl Champions
2016	NDSU	FCS Semifinals
2015	NDSU	FCS National Champions
2014	NDSU	FCS National Champions
2013	N. Illinois	Poinsettia Bowl
2012	NDSU	FCS National Champions
2011	NDSU	FCS National Champions
2010	NDSH	FCS Quarterfinals

Where He Recruits

Minnesota and Wisconsin

OWBOY COACHES

SAWVEL.

(Mount Union '93)

Defensive Coordinator/Safeties

Jay Sawvel will begin his fourth season as Wyoming's defensive coordinator and safeties coach in 2022. He joined the Wyoming coaching staff in February 2020 as defensive coordinator and safeties coach. Sawvel previously served as the defensive coordinator at the University of Minnesota and Wake Forest University. He will be entering his 29th season as a college coach in 2022. Over his career, he has been part of 20 teams who advanced to postseason play, including 13 bowl appearances and seven NCAA Playoff appearances.

Sawvel's 2022 defense ranked No. 2 in the Mountain West and No. 21 in the nation in sacks, averaging 2.85 per game. His defense also ranked No. 2 in the MW and No. 33 in the FBS in defensive touchdowns scored, with two. Sawvel's defense featured three All-MW honorees as selected by coaches and media. Those three were: Easton Gibbs (LB), who earned First Team All-MW; and defensive end DeVonne Harris and cornerback Cam Stone, who both earned Honorable Mention honors. Phil Steele's All-MW team included: Gibbs and Stone on his First Team; defensive tackle Jordan Bertagnole on his Second Team; and Harris on Steele's Fourth Team. Freshman defensive end Braden Siders was also named an Honorable Mention Freshman All-American by College Football News.

The Wyoming Cowboys entered the 2022 college football season as the fourth youngest team in the country. But given that, the Cowboys went on to record a 7-6 record, finish second in the Mountain West Conference Mountain Division and earn a spot in the Barstool Sports Arizona Bowl. Along the way the '22 Pokes defeated rivals Air Force, Colorado State, Hawai'i, Utah State and American Athletic Conference member Tulsa. Wyoming's 7-6 record gave them their fifth winning season in the past seven seasons.

The Cowboy defense in 2021 was one of the top pass defenses in the nation. Wyoming allowed opponents only 189.8 passing yards per game to rank No. 1 in the Mountain West and No. 12 in the nation. The Cowboy defense was also No. 13 in the nation in defensive touchdowns scored, with three. Wyoming held opponents to 23.7 points per game in the 2021 season to rank No. 5 in the MW and No. 43 in the country out of 130 FBS programs. The Cowboys posted a 7-6 record and won their third consecutive bowl game, with a convincing 52-38 win over Kent State in the Famous Idaho Potato Bowl.

Linebacker Chad Muma was one of six national finalists for the Butkus Award in 2021. Muma earned Second Team All-America honors from the Walter Camp Football Foundation and Pro Football Focus and was a Third Team selection by Associated Press. He was selected as the Sixth Pick in the Third Round (70th overall) by the Jacksonville Jaguars in the 2022 NFL Draft. Sawvel also had six of his defenders earn All-Mountain West Conference honors in 2021. Muma was a First Team selection (MW Coaches/Media and Pro Football Focus), cornerback C.J. Coldon (Second Team MW Coaches/Media), nose tackle Cole Godbout (Second Team Pro Football Focus and Honorable Mention MW Coaches/Media), cornerback Azizi Hearn (Second Team Pro Football Focus), defensive end Garrett Crall (Honorable Mention MW Coaches/Media), linebacker Easton Gibbs (Honorable Mention Pro Football Focus).

In his first season guiding the Wyoming defense as defensive coordinator in 2020, the Cowboys were among the best in the country, ranking No. 16 in the nation in total defense, allowing opponents only 328.0 yards per game. UW's defense also ranked No. 21 in rushing defense (125.3 yards per game), No. 24 in scoring defense (21.0 points per game) and No. 29 in pass defense (202.7 yards per game). Three of his Cowboy defenders earned All-Conference recognition in 2020. Junior linebacker Chad Muma earned First Team All-Mountain West honors from MW head coaches and media. Senior free safety Esaias Gandy earned Honorable Mention honors from the conference head coaches and media, and sophomore cornerback C.J. Coldon earned Fourth Team All-MW

Before coming to Wyoming, Sawvel served as the defensive coordinator at Wake Forest University in 2017 and '18. He was named the defensive coordinator at Wake Forest in January 2017 and helped the Deacons to the 2017 Belk Bowl. During his first season at the helm of the Wake Forest defense, the Deacons set school records for tackles for loss in a single season and finished the season ranked No. 7 nationally in tackles for loss.

As the cornerbacks coach in 2017, Sawvel coached Essang Bassey, who set a sophomore school record with 19 passes defended and earned Honorable Mention All-ACC honors.

Prior to coaching at Wake Forest, Sawvel served as the defensive coordinator at the University of Minnesota where he constructed a Top 25 ranked defense and helped the Gophers to their best record in 13 seasons in 2016. Minnesota posted a 9-4 record in 2016 and defeated Washington State, 17-12, in the Holiday Bowl. In the Holiday Bowl victory, Minnesota held Washington State's explosive passing offense to just 264 yards, 86 yards below its average, and held the Cougars to their lowest point total of the season.

Sawvel spent six seasons as an assistant at Minnesota. He was the defensive backs and special teams coach from 2011 to 2015. After Jerry Kill's retirement as the head coach at Minnesota, Tracy Claeys was elevated to head coach and Sawvel became the Gophers'

Under Sawvel's direction, the 2016 Golden Gopher defense was ranked in the Top 25 in a number of defensive categories including: rushing defense (14th), turnover margin (18th), scoring defense (21st), total defense (21st) and sacks (22nd). In addition, Minnesota ranked 27th nationally in team pass efficiency defense.

Sawvel has helped develop several players who went on to play in the NFL. In 2015, two of his players at Minnesota, Eric Murray and Briean Boddy-Calhoun, earned opportunities in the NFL. Murray was a fourth round pick of the Kansas City Chiefs while Boddy-Calhoun signed with the Jacksonville Jaguars as a free agent. In 2014, both Murray and Boddy-Calhoun were named to the All-Big Ten Team following a season in which the Gophers were 18th in the nation in pass

Brock Vereen, a 2014 First Team All-Big Ten selection and another one of Sawvel's pupils, was drafted in the fourth round of the NFL Draft by the Chicago Bears.

For three seasons from 2014 through 2016, Sawvel had at least one of his secondary players selected in the NFL Draft. Sawvel was part of teams that advanced to four conference championships as a collegiate coach.

Prior to his time at Minnesota, he served as the defensive backs coach on Kill's coaching staff at Northern Illinois for three seasons from 2008-10. As secondary coach at Northern Illinois, he mentored Jimmie Ward, a first round pick of the San Francisco 49ers.

Sawvel was a member of the Southern Illinois staff under Kill for seven seasons from 2001-07, working with the secondary and special

His first full-time coaching position came at Ferris State for two seasons from 1999-2000, where he coached the defensive backs and special teams.

Sawvel was a three-year letterwinner and an All-Conference linebacker in 1993 at Division III power Mount Union. He earned a bachelor's degree in 1993 in sports management with minors in business administration, information systems and physical education. He began his coaching career as a graduate assistant at Eastern Kentucky in 1994 and moved to Notre Dame as a graduate assistant coach for the 1996-98 seasons. Sawvel owns master's degrees from both Eastern Kentucky and Notre Dame, wh<mark>ere he</mark> completed his master's in

Sawvel has two daughters, Mackenzie and Miranda. He recruits central Illinois and the St. Louis metropolitan area for the Cowboys.



Jay Sawvel

Career Profile

Coaching Experience

Years at Wyoming: 4th Years as a College Coach: 29th

Personal

Children: Mackenzie and Miranda

Education

Master's in Administration Notre Dame '99 Eastern Kentucky '95 Master's Degree Mount Union '93 Bachelor's in Sports Management

Playing Experience

2020-Present Wyoming

Mount Union Linebacker, 1989-93

Year-by-Year Coaching History

2017-18 Wake Forest Defensive Coordinator/ Cornerbacks Defensive Coordinator/ 2016 Minnesota Secondary Secondary/Special Teams 2011-15 Minnesota 2008-10 N. Illinois Secondary/Special Teams 2001-07 S. Illinois Secondary/Special Teams 1999-2000 Secondary/Special Teams Ferris State Notre Dame **Graduate Assistant** 1994-95 Graduate Assistant E. Kentucky

Defensive Coordinator/Safeties

Postseason Coaching Experience

2022	Wyoming	Arizona Bowl
2021	Wyoming	Famous Idaho Potato Bowl Champio
2017	Wake Forest	Belk Bowl Champions
2016	Minnesota	Holiday Bowl Champions
2015	Minnesota	Quick Lane Bowl Champions
2014	Minnesota	Buffalo Wild Wings Citrus Bowl
2013	Minnesota	Texas Bowl
2012	Minnesota	Texas Bowl
2010	Northern Illinois	Humanitarian Bowl Champions
2009	Northern Illinois	International Bowl
2008	Northern Illinois	Independence Bowl
2007	Southern Illinois	FCS Semifinals
2006	Southern Illinois	FCS Quarterfinals
2005	Southern Illinois	FCS Quarterfinals
2004	Southern Illinois	FCS First Round
2003	Southern Illinois	FCS First Round
1998	Notre Dame	Gator Bowl
1997	Notre Dame	Independence Bowl
1995	Eastern Kentucky	FCS First Round
1994	Eastern Kentucky	FCS Quarterfinals

Where He Recruits

Central Illinois and the St. Louis metropolitan area

COWBOY COACHES AARON BOHL



Aaron Bohl

Career Profile

Coaching Experience

Years at Wyoming: 7th
Years as a College Coach: 7th

Personal

Wife: Anna

Children: Brynnlei Mae and Aubree Marie

Education

Minnesota St. Moorhead '16

Bachelor's in

Playing Experience

Minnesota St. Moorhead

Linebacker, 2013-16

Year-by-Year Coaching History

Wyoming

2020-Present Wyoming 2019 Wyoming

Linebackers Interim Linebackers Coach Graduate Assistant

Postseason Coaching Experience

2022 Wyoming2021 Wyoming2019 Wyoming2017 Wyoming

2017-18

Arizona Bowl Famous Idaho Potato Bowl Champions

g Arizona Bowl Champions
 g Famous Idaho Potato Bowl Champions

Where He Recruits

Nebraska and the Kansas City metropolitan area

(Minnesota State Moorhead '16)

Linebackers

Aaron Bohl is entering his fourth season as the linebackers coach of the Wyoming Cowboys in 2023. He was named the Wyoming Cowboys' full-time linebackers coach in January 2020. He originally joined the Wyoming coaching staff in the January of 2017 as a Defensive Graduate Assistant, making the 2023 season his seventh as a college coach. He was elevated to the position of interim linebackers coach in October of 2019. Bohl has been part of five bowl-eligible teams for the Cowboys in 2017, '18, '19, '21 and '22, three bowl championship teams -- the 2017 Famous Idaho Potato Bowl Champions, the 2019 NOVA Home Loans Arizona Bowl Champions and the 2021 Famous Idaho Potato Bowl Champs. He has helped coach the Pokes to four bowl appearances, including the 2022 Barstool Sports Arizona Bowl.

A former college linebacker himself at Minnesota State Moorhead from 2013-16, Bohl was a four-year starter and three-year captain. Wyoming's 2022 defense ranked No. 2 in the Mountain West and No. 21 in the nation in sacks, averaging 2.85 per game. UW's defense also ranked No. 2 in the MW and No. 33 in the FBS in defensive touchdowns scored, with two. Bohl coached All-Mountain West linebacker Easton Gibbs in '22. Gibbs earned First Team All-MW honors from conference head coaches and media. He also received First Team All-MW honors from Phil Steele in '22. Gibbs ranked No. 3 in the conference and No. 22 in the nation in tackles in the 2022 season, averaging 9.3 tackles per game. His 121 total tackles on the season marked Gibbs first 100-tackle season of his career and ranked as the 18th best single-season total in school history. Gibbs became the third Wyoming linebacker to earn First Team All-Mountain West in the past four seasons -- Logan Wilson (2019), Chad Muma (2020 and '21) and Gibbs (2022).

The Wyoming Cowboys entered the 2022 college football season as the fourth youngest team in the country. But given that, the Cowboys went on to record a 7-6 record, finish second in the Mountain West Conference Mountain Division and earn a spot in the Barstool Sports Arizona Bowl. Along the way the '22 Pokes defeated rivals Air Force, Colorado State, Hawai'i, Utah State and American Athletic Conference member Tulsa. Wyoming's 7-6 record gave them their fifth winning season in the past seven seasons.

The Cowboy defense in 2021 was one of the top pass defenses in the nation. Wyoming allowed opponents only 189.8 passing yards per game to rank No. 1 in the Mountain West and No. 12 in the nation. The Cowboy defense was also No. 13 in the nation in defensive touchdowns scored, with three. Wyoming held opponents to 23.7 points per game in the 2021 season to rank No. 5 in the MW and No. 43 in the country out of 130 FBS programs. The Cowboys posted a 7-6 record and won their third consecutive bowl game, with a convincing 52-38 win over Kent State in the Famous Idaho Potato Bowl.

Linebacker Chad Muma was one of six national finalists for the Butkus Award in 2021. Muma earned Second Team All-America honors from the Walter Camp Football Foundation and Pro Football Focus and was a Third Team selection by Associated Press. He was selected as the Sixth Pick in the Third Round (70th overall) by the Jacksonville Jaguars in the 2022 NFL Draft. Muma ranked No. 4 in the nation in tackles (10.9 per game), No. 3 in solo tackles (6.5 per game) and tied for No. 2 in the country in interception returns for touchdowns (2 total).

Muma's accomplishments in 2021 made him the second Wyoming linebacker in three seasons to earn All-America honors, be named a finalist for the Butkus Award and be selected in the third round of the NFL Draft as former Cowboy Logan Wilson achieved all those honors in 2019.

The 2020 season saw Bohl coach Muma as he earned First Team All-Mountain West Conference and led the Mountain West and ranked No. 3 in the nation in tackles, averaging 11.8 tackles per game. The 2020 Wyoming defense was among the best in the country, ranking No. 16 in the nation in total defense, allowing opponents only 328.0 yards per game. UW's defense also ranked No. 21 in rushing defense (125.3 yards per game), No. 24 in scoring defense (21.0 points per game) and No. 29 in pass defense (202.7 yards per game).

In 2019, Bohl coached All-America linebacker Wilson and Honorable Mention All-MW linebacker Cassh Maluia. Wilson was one of six national finalists for the 2019 Butkus Award, honoring the nation's top collegiate linebacker. Wilson earned multiple All-America honors, including being named a First Team All-American by Pro Football Focus, a Second Team All-American by USA Today and a Third Team All-American by Associated Press. Wilson was the No. 1 pick in the third round of the 2020 NFL Draft by the Cincinnati Bengals. In 2022, Wilson was the starting middle linebacker in Super Bowl LVI for the Cincinnati Bengals. Maluia was a sixth round selection by the New England Patriots in the 2020 NFL Draft. UW concluded the 2019 season with an 8-5 record and a 38-17 win over Georgia State to capture the 2019 NOVA Home Loans Arizona Bowl Championship.

The 2019 Cowboy defense ranked No. 2 in the Mountain West and No. 11 in the nation in scoring defense, allowing opponents only 17.8 points per game. The UW defense also ranked No. 3 in the conference and No. 11 in the nation in rushing defense, giving up only 107.1 rushing yards per game to opponents. Wyoming's defense ranked No. 6 in the country in red-zone defense and scored three defensive touchdowns to rank No. 12 in the FBS.

As a defensive graduate assistant in 2018, Bohl helped coach a Cowboy defense that ranked No. 19 in the nation in total defense (allowing opponents only 326.2 yards per game), were No. 25 in the NCAA in rushing defense (129.5 yards per game), ranked No. 28 in scoring defense (giving up only 22.0 points per game) and were No. 32 in pass defense (196.7 yards per game). The UW defense also ranked No. 16 in the country in fewest first downs allowed to opponents (223) on way to a 6-6 record to earn bowl eligibility for the third straight season.

In 2017, Bohl was part of a Wyoming team that posted an 8-5 record and won the Famous Idaho Potato Bowl Championship. Bohl aided in coaching a defense that ranked No. 1 in the nation in takeaways in 2017, forcing 38 opponent turnovers. The Pokes ranked No. 9 in the country in scoring defense, allowing opponents only 17.5 points per game. UW ranked No. 1 in the NCAA in fumbles recovered (18), No. 2 in the nation in interceptions (20), No. 8 in defensive touchdowns scored (4 TDs), No. 13 in pass defense (174.9 passing yards allowed), and No. 23 in total defense (335.2 total yards allowed).

Bohl came to Wyoming from Minnesota State University Moorhead, where he completed his collegiate playing career in 2016. As a linebacker, he started all 11 games each of his four seasons. Bohl earned Second Team All-Northern Sun Intercollegiate Conference (NSIC) honors his senior season, while recording 71 total tackles (34 solo tackles and 37 assists), 4.5 sacks, 7.5 tackles for loss, two pass breakups, two fumble recoveries and one forced fumble. He helped lead Minnesota State Moorhead to a 7-4 overall record and 5-2 conference record placing third in the North Division of the NSIC in 2016. For his career, Bohl was credited with 273 career tackles, 8.0 sacks, 22 tackles for loss, eight pass breakups, one interception, two fumble recoveries and four forced fumbles. Bohl graduated in December 2016 from MSUM with a math education degree.

As a high school player at Lincoln East High School in Lincoln, Neb., Bohl was an Honorable Mention All-State honoree and earned All-Conference and All-City honors. He served as a team captain in high school, earning three letters in football. Bohl also lettered in basketball and track.

He and his wife, Anna, have two young daughters, Brynnlei Mae and Aubree Marie. Bohl is the son of University of Wyoming head coach Craig Bohl.

Bohl recruits Nebraska and the Kansas City metropolitan area for Wyoming Football.



023 WYOMING COACHES

COWBOY COACHES BENNY BOYD

(Aurora '00)

Co-Special Teams Coordinator/Cornerbacks

Benny Boyd will coach the Wyoming cornerbacks and serve as co-special teams coordinator for the fourth season in 2023. He originally joined the Wyoming Football coaching staff in February of 2020. Boyd came to Wyoming from Eastern Illinois University. He will be entering his 22nd season as a college coach in 2023.

Wyoming's 2022 defense ranked No. 2 in the Mountain West and No. 21 in the nation in sacks, averaging 2.85 per game. UW's defense also ranked No. 2 in the MW and No. 33 in the FBS in defensive touchdowns scored, with two. Boyd's special teams blocked two kicks in the '22 season to rank No. 3 in the conference and No. 36 in the nation. In '22, Boyd coached cornerback Cam Stone, who earned First Team All-Mountain West honors from Phil Steele, Second Team from Pro Football Focus (PFF) and Honorable Mention honors from Mountain West head coaches and media.

The Wyoming Cowboys entered the 2022 college football season as the fourth youngest team in the country. But given that, the Cowboys went on to record a 7-6 record, finish second in the Mountain West Conference Mountain Division and earn a spot in the Barstool Sports Arizona Bowl. Along the way the '22 Pokes defeated rivals Air Force, Colorado State, Hawai'i, Utah State and American Athletic Conference member Tulsa. Wyoming's 7-6 record gave them their fifth winning season in the past seven seasons.

The Cowboy defense in 2021 was one of the top pass defenses in the nation. Wyoming allowed opponents only 189.8 passing yards per game to rank No. 1 in the Mountain West and No. 12 in the nation. The Cowboy defense was also No. 13 in the nation in defensive touchdowns scored, with three. One of those interception returns for a TD was a 50-yard return by one of Boyd's defensive backs, nickel back Keyon Blankenbaker. Wyoming held opponents to 23.7 points per game in the 2021 season to rank No. 5 in the MW and No. 43 in the country out of 130 FBS programs. The Cowboys posted a 7-6 record and won their third consecutive bowl game, with a convincing 52-38 win over Kent State in the Famous Idaho Potato Bowl.

Among Wyoming's six defenders who earned All-Mountain West Conference honors in 2021 were both of the Cowboys' starting cornerbacks. C.J. Coldon was named Second Team All-MW by conference coaches and media, and Azizi Hearn was a Second Team All-MW selection by Pro Football Focus.

The 2021 kickoff return team for the Cowboys ranked No. 3 in the Mountain West and No. 39 in the FBS, averaging 23.0 yards per return. Leading that unit was another Cowboy cornerback, Cam Stone, who averaged 40.0 yards per kickoff return and returned a kickoff 99 yards for a touchdown in Wyoming's 44-17 road win over eventual MW champion Utah State. Stone was named an Honorable Mention All-MW honoree by Pro Football Focus.

The 2020 Wyoming defense was among the best in the nation, ranking No. 16 in the country among all Football Bowl Subdivision (FBS) teams in total defense, allowing opponents only 328.0 yards per game. UW's defense also ranked No. 21 in rushing defense (125.3 yards per game), No. 24 in scoring defense (21.0 points per game) and No. 29 in pass defense (202.7 yards per game). Among the Cowboys who Boyd coached in his first season at Wyoming in 2020 was cornerback Coldon. Coldon earned Fourth Team All-Mountain West honors from Phil Steele in 2020.

Boyd coached the cornerbacks and coordinated special teams at Eastern Illinois in 2019. The Panthers' defense ranked No. 30 in the nation in total defense out of 124 Football Championship Subdivision (FCS) teams, allowing opponents only 350.6 yards per game. EIU's defense also ranked: No. 29 in the FCS in fewest first downs allowed to opponents (215), No. 29 in most fumbles recovered (10), No. 29 in tackles for loss (7.2 per game), No. 40 in pass defense (204.1 passing yards allowed per game), No. 40 in turnovers gained (21) and No. 44 in rushing defense (146.5 rushing yards allowed per game).

From 2015-18, Boyd coached corners and special teams at Central Washington. He was part of back-to-back Great Northwest Athletic Conference (GNAC) Championships in 2017 & 2018 at CWU. Boyd coached First Team All-America cornerback Tyler Hasty, who ranked second in the NCAA in passes defended in 2018. Boyd's special teams ranked second in NCAA Division II in blocked kicks in 2018. He also coached Chade DeMoor, the 2018 NCAA individual leader in blocked kicks.

In 2017, the Central Washington defense ranked second nationally in interceptions and fourth in the NCAA Division II in total defense. Boyd coached several All-Conference selections on defense and special teams while at CWU.

In 2014, Boyd served as defensive coordinator and special teams coordinator at his alma mater Aurora (III.) University. He was the special teams coordinator and defensive backs coach at North Dakota for the 2011-13 seasons. UND led all FCS teams in blocked kicks all three seasons he coordinated the special teams, and he coached an All-America kick returner in 2012 and All-America kicker in 2013.

Prior to North Dakota, Boyd was the associate head coach and defensive coordinator at Luther College in Iowa from 2002-10. In 2010, he was a finalist for the AFCA Division III Assistant Coach of the Year. He coached four Division III All-Americans and three Aztec Bowl participants (Division III All-Star Game) while at Luther College. A total of 19 of his players earned All-Conference honors during his time at Luther College.

Boyd played football at Aurora (III.) University from 1996-99. He was a

two-time All-Conference selection and held the school single-season record for passes defended. Boyd earned his bachelor's degree in social work from Aurora University in 2000 and added a master's degree in social work, also from Aurora University, in 2002. He has completed Bill Walsh Fellowships with four NFL teams during his career (Houston, Seattle, Oakland and Pittsburgh). Boyd is a native of Dixon, Illinois.

He and his wife, Andrea, were married in July of

Boyd recruits Illinois and southern Wisconsin for the Cowboys.



Benny Boyd

Career Profile

4th

22nd

Coaching Experience

Years at Wyoming: Years as a College Coach:

Personal

Wife: Andrea

Education

Aurora University '02 Master's in Social Work
Aurora University '00 Bachelor's in Social Work

Playing Experience

Aurora (III.) University Cornerback, 1996-99

Year-by-Year Coaching History

 2020-Present
 Wyoming
 Co-Special Teams Coord./CBs

 2019
 Eastern Illinois
 Cornerbacks/Special Teams

 2015-18
 Central Washington
 Cornerbacks/Special Teams

 2014
 Aurora (III.)
 Defensive Coordinator/ST

 2011-13
 North Dakota
 Secondary/Special Teams

 2002-10
 Luther College (lowa)
 Associate Head Coach/DC

Postseason Coaching Experience

2022 Wyoming Arizona Bowl
2021 Wyoming Famous Idaho Potato Bowl Champions
NCAA Division III Regional
Ouarterfinals

Where He Recruits

Illinois and Southern Wisconsin

COWBOY COACHES FORDIE HAUG

(Bemidji State '09) Executive Director of Recruiting/Running Backs

Gordie Haug will be entering his 10th year as a member of the Wyoming Football staff in 2023 and his 17th as a college coach. He was promoted to the position of Executive Director of Recruiting for Wyoming Football on July 26, 2022, while continuing to coach the Cowboy running backs.

In addition to overseeing Wyoming's recruiting efforts, the 2023 season will mark Haug's sixth consecutive season coaching the running backs. In previous years at Wyoming, Haug has served as the Director of Player Personnel, Director of Recruiting and wide receivers coach.

Each of Haug's first three seasons coaching the Cowboy running backs, UW had the league's No. 1 rusher and a First Team All-Mountain West selection -- Xazavian Valladay in 2019 and '20 and Nico Evans in 2018. All three of those seasons also saw Valladay and Evans record 1,000-yard rushing seasons. In 2022, Titus Swen rushed for 1,039 yards and recorded the fourth 1,000-yard rushing season with Haug as the running backs coach. Swen earned Third Team All-Mountain West honors in '22 from Phil Steele.

In 2002, UW's offense ranked No. 1 in the MW and No. 14 in the nation in red-zone offense (90.6 percent) and No. 3 in the MW and No. 44 nationally in rushing offense (181.4 yards per game). The offense also ranked No. 3 in the league and No. 25 nationally in fewest tackles for loss allowed (4.46 per game) and ranked No. 3 in the conference and No. 30 in the nation in fewest sacks allowed (1.46 per game). Wyoming entered the 2022 college football season as the fourth youngest team in the country but went on to record a 7-6 record, finish second in the Mountain West Conference Mountain Division and earn a spot in the Barstool Sports Arizona Bowl. Along the way the '22 Pokes defeated rivals Air Force, Colorado State, Hawai'i, Utah State and American Athletic Conference member Tulsa. Wyoming's 7-6 record gave them their fifth winning season in the past seven seasons.

The 2021 season saw Valladay and Titus Swen share carries to form an extremely effective tandem. Valladay recorded the second 1,000-yard rushing season of his career (1,070 yards) and Swen rushed for 785 yards. Both earned All-Conference recognition in '21. Valladay received Second Team All-MW honors from head coaches and media. Swen was a Second Team selection by Pro Football Focus. Valladay ranked No. 3 in the Mountain West in rushing yards (82.3 yards per game). Swen ranked No. 2 in the MW and No. 2 in the nation in yards per carry (5.95).

UW's 2021 rushing attack ranked No. 2 in the Mountain West and No. 20 in the NCAA, averaging 211.7 yards per game. UW's passing attack was fourth best in the MW and No. 38 in the nation in average yards per completion (13.06 yards). The Cowboys posted a 7-6 record and won their third consecutive bowl game, with a convincing 52-38 win over Kent State in the Famous Idaho Potato Bowl. The 52 points scored in the bowl victory was a school record for a bowl game. Wyoming scored 40 or more points four times during the season in victories at Northern Illinois (50 points), vs. Ball State (45), at eventual MW champion Utah State (44) and vs. Kent State.

Wyoming's 2020 offense again featured one of the most effective rushing attacks in the country among FBS teams. The Pokes ranked No. 14 in the nation in rushing, averaging 219.5 rushing yards per game. UW's passing attack also ranked No. 7 nationally in passing yards per completion (14.84 yards per pass completion). The Cowboys ranked No. 24 in fewest turnovers committed (9 total turnovers) and were No. 32 in red-zone offense (converting 23 of 26 red-zone opportunities into points). Valladay averaged 110.0 rushing yards per game to lead the Mountain West and rank No. 17 in the nation. He also averaged 131.00 all-purpose yards per game to rank No. 27 nationally.

In 2019, the Cowboy offense ranked No. 23 in the nation in rushing offense, averaging 214. 8 yards per game. Valladay rushed for 1,265 yards to lead the league. He averaged 105.4 rushing yards per game to rank No. 18 in the nation. He also led the conference and ranked No. 26 nationally in all-purpose yards, averaging 124.08 yards per game. Valladay's 204-yard performance in Wyoming's 38-17 NOVA Home Loans Arizona Bowl victory earned him a spot on the 2019 Associated Press All-Bowl Team. He also caught three passes for 91 yards in the bowl win and scored one touchdown rushing and one receiving while accounting for 295 all-purpose yards. Valladay was one of only three running backs in the nation named to the AP All-Bowl Team, joining Penn State's Journey Brown and Florida's Lamical Perine.

The 2019 Cowboy offense ranked No. 10 in the NCAA in passing yards per completion (14.75 yards per completion), No. 14 in fewest tackles for loss allowed (4.62 per game), No. 26 in fewest fumbles lost (6), No. 32 in third-down conversions (43.3 percent), No. 32 in fewest sacks allowed (1.62 per game) and No. 33 in fewest turnovers committed (15). The Cowboys concluded the season with an 8-5 record and captured the Arizona Bowl championship.

In his first season coaching the Cowboy running backs, Haug worked with 2018 senior Nico Evans, who led the Mountain West and ranked No. 4 in the nation in rushing as he averaged 132.5 rushing yards per game. Evans also led the MW and ranked No. 12 in the NCAA in all-purpose yards (139.1 yards per game). His 1,325 net rushing yards ranked as the No. 4 best single season in University of Wyoming history. Evans earned First Team All-Mountain West honors and played in the NFLPA Collegiate Bowl, an All-Star game for college seniors leading up to the NFL Draft.

In 2018, Wyoming's rushing attack ranked No. 4 in the Mountain West and No. 39 in the NCAA in rushing as a team. UW's offense also ranked No. 1 in the MW and No. 4 in the nation in fewest turnovers, committing only 11 total turnovers for the year. In spite of the Wyoming offense being in transition with two young quarterbacks in Sean Chambers and Tyler Vander Waal guiding the offense after former Cowboy Josh Allen moved on to the NFL as the No. 7 overall pick in the 2018 NFL Draft, the Wyoming offense hit its stride during a four-game winning streak to end the 2018 season. During that four-game win streak, UW's offense averaged 31.0 points and 415.5 yards per game.

Haug has been very innovative in directing recruiting efforts for Cowboy Football. He has also coordinated summer camps for Wyoming Football in the past, and has built a very extensive and productive summer satellite camp program.

In 2015 while maintaining his duties as Director of Recruiting, Haug also coached the Wyoming wide receivers. Junior wide receiver Tanner Gentry was named to the Biletnikoff Award Watch List in 2015.

Haug came to Wyoming from North Dakota State where he was a member of head coach Craig Bohl's coaching staff for the 2012 and 2013 seasons, working as an offensive assistant.

In Haug's two years on the NDSU staff, the Bison posted a combined overall record of 29-1 and a Missouri

In Haug's two years on the NDSU staff, the Bison posted a combined overall record of 29-1 and a Missou Valley Football Conference record of 15-1, while capturing back-to-back Football Championship Subdivision (FCS) National Championships.

The 2013 NDSU squad became the first undefeated (15-0) FCS National Champion since Marshall went 15-0 to win the 1996 title. That 15-0 record by the Bison also set a North Dakota State school record. NDSU extended its winning streak to 24 consecutive games with the 2013 FCS Championship. That tied both the FCS and NDSU records for consecutive victories. The University of Pennsylvania set the FCS record of 24 consecutive wins from 1992-95. Montana later tied the record from 2001-02. The NDSU record was originally set from 1964-66.

Haug coached the running backs at North Dakota State in 2012 and '13. Each of those two seasons, NDSU had two individuals rush for over 1,000 yards. In 2013, Sam Ojuri rushed for 1,398 yards and John Crockett rushed for 1,277 yards. The 2012 season saw Ojuri rush for 1,047 yards and Crockett rush for 1,038.

In 2013, the North Dakota State offense ranked No. 7 in the nation in rushing offense (257.3 yards per game), No. 10 in scoring offense (38.7 points per game), and No. 14 in total offense (457.5 yards per game)

Before joining the North Dakota State staff, Haug spent five years (2007-11) coaching at his alma mater, Bemidji State University in Minnesota. He began as a student assistant for two years (2007-08), working with the linebackers. Haug then moved into a graduate assistant role for two seasons (2009-10), working with the running backs. He became a full-time assistant coach on the staff his final season (2011), coaching the defensive line.

At Bemidji State, Haug was also involved in recruiting and assisted with the strength and conditioning program.

He earned his bachelor's degree in community health in 2009 and master's degree in sports science in 2011, both from Bemidji State.

Haug recruits northern California and southern California for the Cowboys.



Gordie Haug Career Profile

Coaching Experience

Years at Wyoming: 10th
Years in College Football: 17th

w

P<u>ersonal</u>

Education

Bemidji State '11 Master's in Sports Science
Bemidji State '09 Bachelor's in Community Health

Playing Experience

Bemidji State Linebacker 2005-06

Year-by-Year Coaching History

2023-Present Wyoming **Executive Director of** Recruiting/ RBs 2018-22 Wyoming Running Backs/ Director of Player Personnel 2016-17 Wyoming Director of Recruiting 2015 Wide Receivers/ Wyoming Director of Recruiting 2014 Director of Recruiting Wyoming NĎSU 2012-13 **Running Backs** 2011 Bemidji State Assistant Coach (Defensive Line) 2009-10 Bemidji State **Graduate Assistant** (RBs/Strength) 2007-08 Bemidji State Student Assistant (Linebackers)

Postseason Coaching Experience

Wyoming Arizona Bowl 2022 Famous Idaho Potato Bowl Champions 2021 Wyoming Arizona Bowl Champions Wyoming Famous Idaho Potato Bowl Champions 2017 Wyoming 2016 Wyoming Poinsettia Bowl Wyoming NDSU 2016 MW Championship Game FCS National Champions 2013 2012 NDSU FCS National Champions

Where He Recruits

Northern California and Southern California



COWBOY COACHES BRIAN HENDRICKS

(Wyoming '11) Defensive Ends

A former Wyoming football great returned to his alma mater in February of 2023 when Brian Hendricks was announced as the Cowboys' new defensive ends coach. Hendricks, a native of Burlington, Colo., played for the Pokes from 2008-11 and was honored three times with Mountain West All-Conference honors as a linebacker.

Hendricks returned to Wyoming from Illinois State University where he had been the defensive line coach for five seasons (2018-22) under head coach Brock Spack, who was Wyoming's defensive coordinator in 1995 and '96 under the late Wyoming head coach Joe Tiller.

Prior to that, Hendricks coached for three seasons at Montana (2015-17). His first season with the Griz, Hendricks coached the defensive ends, and he coached the entire defensive line his final two seasons.

In 2013, he earned his first full-time college coaching position at Colorado Schools of Mines and coached the Oredigger defensive line for two seasons from 2013-14. Hendricks also served as a defensive graduate assistant at Colorado State prior to that, working for his former linebacker coach at Wyoming, Marty English, who Hendricks now replaces as UW's defensive ends coach following English's retirement announcement on Feb. 14, 2023.

The Illinois State defense in 2022 ranked No. 5 in the nation among Football Championship Subdivision (FCS) teams in sacks, with 35. ISU also was No. 5 in the country in pass defense (169.8 yards allowed per game), was No. 10 in total defense (318.5 yards allowed) and No. 11 in scoring defense (20.2 points allowed per game).

In 2019, the Redbirds enjoyed an outstanding season, posting a 10-5 record and advancing to the FCS Quarterfinals before losing a defensive battle by a score of 9-3 to eventual national champion North Dakota State. Illinois State was ranked No. 6 in the nation in 2019.

Hendricks' 2019 defensive front led the Football Championship Subdivision (FCS) in sacks, with 52. That defensive line unit was led by All-Missouri Valley Football Conference (MVFC) First Team defensive end Romeo McKnight and MVFC Honorable Mention nose tackle John Ridgeway. McKnight would go on to play in the East-West Shrine Game and sign as a free agent with the Cleveland Browns. Earlier in their careers, McKnight was named a HERO Sports FCS Sophomore All-American and an MVFC All-Newcomer Team selection in his first season, while Ridgeway also earned MVFC All-Newcomer Team honors.

The 52 sacks in 2019 were also an Illinois State school record. The 2019 Redbird defense ranked in the Top 10 in the nation in seven defensive categories, including: leading the nation in red zone defense (61.4 percent), ranking No. 3 in turnovers gained (33), No. 4 in scoring defense (16.0 points allowed per game), No. 11 in total defense (303.5 yards allowed per game), No. 14 in rushing defense (116.7 yards allowed per game) and No. 19 in pass defense (186.8 yards allowed per game).

The 2018 season was also a strong one for the Redbird defense as it ranked No. 10 in scoring defense (20.0 points allowed per game) and No. 22 in rushing defense (126.8 yards allowed per game). Illinois State also ranked as the the second-best total defense (309.8 ypg) in the conference behind eventual national champion North Dakota State.

Hendricks came to Illinois State after serving as an assistant coach at Montana for three seasons. At Montana, Hendricks served the last two seasons as the Grizzlies' defensive line coach. He coached the defensive ends his first season in 2015 and worked with 2015 STATS FCS Defensive Player of the Year Tyrone Holmes, who led the nation with 18 sacks. The 2015 Griz team posted an 8-5 record, advanced to the Second Round of the FCS Playoffs and earned a No. 14 national ranking.

Hendricks followed Colorado School of Mines head coach Bob Stitt to Montana. Hendricks was an assistant coach for Stitt at Mines for the 2013 and '14 seasons, working with the defensive line. In 2014, Mines had an overall record of 10-2 and tied for the Rocky Mountain Athletic Conference title with an 8-1 league mark. The Orediggers advanced to the First Round of the 2014 NCAA Division II Playoffs, and earned a No. 16 national ranking.

With Hendricks coaching the defensive front, the 2014 Orediggers' defense ranked second in the Rocky Mountain Athletic Conference (RMAC) in scoring defense (23.4 points allowed per game), No. 1 in the RMAC and No. 36 in the nation in Division II in rushing defense (124.9 yards allowed per game) and No. 1 in the RMAC and No. 12 in the nation in sacks (38).

Hendricks coached an Oredigger defense in 2013 that ranked No. 1 in the RMAC and No. 7 in the country in scoring defense (17.0 points allowed per game).

He joined Stitt's staff in 2013, following a short stint as a defensive graduate assistant at Colorado State, working with his former position coach at Wyoming, Marty English, who was CSU's defensive coordinator at the time.

As a linebacker for the Cowboys from 2008-11, Hendricks earned Second Team All-Mountain West honors twice -- as a senior in 2011 and as a sophomore in 2009. He also earned Honorable Mention All-MW honors his junior season of 2010 in spite having to fight thru some nagging injuries throughout that season.

A former Wyoming team captain, Hendricks concluded his career with 309 career tackles, while playing in 45 career games for the Cowboys. He was a starter for the Pokes when they captured the 2009 New Mexico Bowl Championship, with a 35-28 double overtime win over Fresno State. In that game, Hendricks led Wyoming with 13 tackles and he and his defensive teammates posted a remarkable goal-line stand in the first overtime. Fresno State had a first and goal at the Wyoming one-yard line, but the Cowboy defense held the Bulldogs out of the end zone on four straight running plays and UW went on to capture the victory. Hendricks led the Cowboys to a second New Mexico Bowl appearance his senior season of 2011.

He ended the 2009 season ranked No. 12 in the nation in tackles, averaging 10.55 per game. His 116 tackles in the 2009 season ranks as the 24th best single-season performance in school history, and he still holds the school record for most tackles in a single game, recording 23 tackles on the road at Air Force in 2009.

Hendricks is a native of Burlington, Colo., he earned his bachelor's degree in agricultural business from the University of Wyoming in 2011. He and his wife Talia, who is a native of Green River, Wyo., have three children, son Hawk, daughter Quinn and son Westly.

He will recruit his native state of Colorado for the Cowboys.



Playing Experience

Wyoming Linebacker, 2008-11 **Year-by-Year Coaching History**

2023-Present Wyoming Defensive Ends Coach
2018-22 Illinois State Defensive Line Coach
2016-17 Montana Defensive Ends Coach
2015 Montana Defensive Ends Coach
2013 Colorado State Defensive GA Coach

Postseason Coaching Experience

 2019 Illinois State
 FCS Quarterfinals

 2015 Montana
 FCS Second Round

 2014 Colorado School of Mines
 NCAA Div. II Second Round

Where He Recruits





OWBOY COACHES

SHANNON MOORE

(Black Hills State '00)

Co-Special Teams Coordinator/Tight Ends/Fullbacks

Shannon Moore will enter his fifth season coaching the Wyoming tight ends and fullbacks and coordinating special teams for the Pokes in 2023. He joined the Wyoming coaching staff in January 2019. Moore came to Wyoming after spending the previous three years at East Carolina University. He will be coaching in his 21st season in '23.

Moore coached Wyoming tight end Treyton Welch in 2022. Welch was selected as the First Team All-Mountain West tight end by Pro Football Focus (PFF) in '22. He also earned Third Team All-MW honors from Phil Steele and was an Honorable Mention All-Mountain selection by MW head coaches and media. Welch was the only Mountain West tight end to rank in the Top 10 in the MW in TD receptions last season, tying for No. 4 with five total touchdown catches. Welch received an "A" grade from PFF for the 2022 season. Welch and fullback/tight end Parker Christensen ranked third and fourth for Wyoming in receptions in '22. Welch caught 22 passes for 308 yards, and Christensen had 19 catches for 169. All total, Moore's tight-end and fullback group accounted for a total of 53 receptions for 604 yards and six TD receptions in '22

Wyoming's 2022 offense ranked No. 1 in the MW and No. 14 in the nation in red-zone offense (90.6 percent) and No. 3 in the MW and No. 44 nationally in rushing offense (181.4 yards per game). The offense ranked No. 3 in the league and No. 25 nationally in fewest tackles for loss allowed (4.46 per game) and ranked No. 3 in the conference and No. 30 in the nation in fewest sacks allowed (1.46 per game). The Cowboys also generated a 1,000-yard rusher in '22 in Titus Swen (1,039 yards). Moore's special teams blocked two kicks in the '22 season to rank No. 3 in the conference and No. 36 in the nation.

Wyoming entered the 2022 college football season as the fourth youngest team in the country but went on to record a 7-6 record, finish second in the Mountain West Conference Mountain Division and earn a spot in the Barstool Sports Arizona Bowl. Along the way the '22 Pokes defeated rivals Air Force, Colorado State, Hawai'i, Utah State and American Athletic Conference member Tulsa. Wyoming's 7-6 record gave them their fifth winning season in

The 2021 Wyoming rushing attack ranked No. 2 in the Mountain West and No. 20 in the NCAA, averaging 211.7 yards per game. UW's passing attack was fourth best in the MW and No. 38 in the nation in average yards per completion (13.06 yards). The Cowboys posted a 7-6 record and won their third consecutive bowl game, with a convincing 52-38 win over Kent State in the Famous Idaho Potato Bowl. The 52 points scored in the bowl victory was a school record for a bowl game. Wyoming scored 40 or more points four times during the season in victories at Northern Illinois (50 points), vs. Ball State (45), at eventual MW champion Utah State (44) and vs. Kent State.

Moore's tight ends and fullbacks had a productive 2021 season. Treyton Welch caught 19 passes for 163 yards. Parker Christensen had 13 receptions for 127, while Colin O'Brien caught two passes for 27 yards and Jackson Marcotte added one reception for six yards. Combined, the four tight ends caught 35 passes for 323 yards.

That 2021 tight end group helped block for Wyoming's No. 2 all-time career rusher Xazavian Valladay and sophomore Titus Swen, who combined for an extremely effective season. Valladay recorded the second 1,000-yard rushing season of his career (1,070 yards) and Swen rushed for 785 yards. Both earned All-Conference recognition in '21. Valladay received Second Team All-MW honors from head coaches and media. Swen was a Second Team selection by Pro Football Focus. Valladay ranked No. 3 in the Mountain West in rushing yards (82.3 yards per game). Swen ranked No. 2 in the MW and No. 26 in the nation in yards per carry (5.95).

The 2021 kickoff return team for the Cowboys ranked No. 3 in the Mountain West and No. 39 in the FBS, averaging 23.0 yards per return. Leading that unit was Cowboy cornerback, Cam Stone, who averaged 40.0 yards per kickoff return and returned a kickoff 99 yards for a touchdown in Wyoming's 44-17 road win over eventual MW champion Utah State. Stone was named an Honorable Mention All-MW honoree by Pro Football Focus.

Wyoming's 2020 offense again featured one of the most effective rushing attacks in the country among FBS teams. The Pokes ranked No. 14 in the

nation in rushing, averaging 219.5 rushing yards per game. UW's passing attack also ranked No. 7 nationally in passing yards per completion (14.84 yards per pass completion). The Cowboys ranked No. 24 in fewest turnovers committed (9 total turnovers) and were No. 32 in red-zone offense (converting 23 of 26 red-zone opportunities into points). The tight end group combined for 12 catches for 184 yards in six games, with sophomore Treyton Welch leading the group with five receptions for 95 yards. Moore's tight ends and fullbacks were key in opening holes for junior running back Xazavian Valladay, who earned First Team All-Mountain West honors and led the league in rushing for the second consecutive season. Valladay averaged 110.0 rushing yards per game to not only lead the Mountain West but rank No. 17 in the nation. He also averaged 131.00 all-purpose yards per game to rank No. 27 nationally. In 2019, the Cowboy offense ranked No. 2 in the Mountain West and No. 23 in the nation in rushing offense, averaging 214.8 yards per game.

Cowboy offense also ranked No. 10 in the NCAA in passing yards per completion (14.75 yards per completion), No. 14 in fewest tackles for loss allowed (4.62 per game), No. 26 in fewest fumbles lost (6), No. 32 in third-down conversions (43.3 percent), No. 32 in fewest sacks allowed (1.62 per game) and No. 33 in fewest turnovers committed (1.5). The Cowboy fullbacks and tight ends helped block for running back Valladay, who earned First Team All-Mountain West honors for the 2019 season. Valladay was one of only three running backs in the nation named to the Associated Press All-Bowl team. Moore's tight ends combined for 29 receptions for 391 yards and four touchdowns in 2019, and were led by senior team captain Josh Harshman from Casper, Wyo., who had 20 catches for 264 yards and two TDs. On special teams, Wyoming ranked No. 1 in the Mountain West and No. 4 in the nation in kickoff returns, averaging 27.73 yards per return. UW was No. 4 in the MW and No. 34 in the NCAA in punt returns, averaging 10.76 yards per return, and senior punt returner Austin Conway ranked No. 2 in the conference and No. 14 nationally in punt returns (10.8 yards per return). Conway was named Second Team All-Mountain West as a return specialist in voting by conference head coaches and media. Moore came to Wyoming from East Carolina University, which is a member of the American Athletic Conference. Moore coached at East Carolina for

three seasons from 2016-18. His first two seasons, he coached the tight ends and coordinated the special teams for the Pirates, including coordinating the field goal, punt and kickoff return and punt and kickoff coverage teams. In 2016, punter Worth Gregory earned All-American Athletic Conference honors and place-kicker Davis Plowman ranked No. 2 in the AAC in field goals made per game and in field-goal percentage. The 2017 season saw punter Austin Barnes lead the AAC in punting and rank No. 19 in the nation, while place-kicker Jake Verity ranked No. 2 in the AAC and No. 33 in the nation in field goals made per game. Punter Worth went to mini-camp with the Jacksonville Jaguars when his college career ended in 2016, and tight end Stephen Baggett earned a spot in the Cleveland Browns' preseason camp following his senior season of 2017. Moore's final season, he continued to coach the tight ends, while also being given the responsibility of being East Carolina's recruiting coordinator.

Before joining the East Carolina coaching staff, Moore coached for two seasons (2014-15) at Florida International University where he served as the special teams coordinator both seasons. His 2014 Panther special teams' units ranked No. 1 overall in Conference USA in special teams combined rankings, nd his 2015 special teams were No. 3 overall. Punt returner Richard Leonard led Conference USA in punt returns both seasons and earned First Team Āli-Conference honors as a punt returner in both 2014 and '15. Leonard set a new FIU single-season school record for punt returns in 2014, averaging 23.76 yards per return. Leonard went on to play for the Hamilton Tiger Cats of the Canadian Football League. The Panthers ranked No. 1 in C-USA in punt returns as a team in 2014 and ranked No. 2 in the nation. Moore's 2015 special teams led the league and ranked among the country's best in punt return average (10.8 yards per return), most blocked kicks (four) and fewest blocks allowed (zero).

Moore coached for eight seasons as a full-time assistant coach at South Dakota State (2006-13) and two years at SDSU as a graduate assistant (2003-04). During his time at South Dakota State, he coordinated special teams and coached tight ends his last four seasons from 2010-13. Prior to that, Moore coached the running backs and tight ends from 2006-08, before taking on the duties of special teams coordinator and quarterbacks coach during the 2009 season.

During his tenure with the Jackrabbits, Moore coached four All-Conference running backs and a pair of All-Conference tight ends.

At running back, Kyle Minett developed into a two-time All-America honoree while ranking second in career rushing with 4,277 yards. Anthony Watson and Cory Koenig also ended their careers in the top five on SDSU's career rushing chart. Moore played an instrumental role in the development of two-time All-Great West Football Conference tight end Chris Wagner, who later signed as a free agent with the Oakland Raiders. Moore also served as a mentor to tight end Colin Cochart, who earned First-Team All-Missouri Valley Football

Conference honors in 2010 and later signed with the Cincinnati Bengals. The Jackrabbits consistently ranked among the top teams in the Missouri Valley Football Conference in several special teams categories under Moore's direction. SDSU ranked first or second in kickoff coverage in 2010 and 2011, while ranking among the Top 20 nationally for net punting in those respective

campaigns. The Jackrabbits also ranked ninth nationally for kickoff returns with an average of 23.86 yards per return in 2010.

In addition to his coaching duties, Moore performed a key role in the academic success of the South Dakota State football program, which led its league in the number of Academic All-League selections in each of his eight seasons. Six Jackrabbits earned Capital One Academic All-America honors, two received Football Championship Subdivision (FCS) Athletic Directors Association Postgraduate Scholarships and another pair were bestowed with NCAA Postgraduate Scholarships. Moore previously served as a graduate assistant at SDSU during the 2003 and 2004 seasons, working with the running backs, tight ends and special teams.

Before returning to Brookings, he served as head coach of the Wyoming Cavalry of the National Indoor Football League, where he compiled an 18-11 record over two seasons in 2004 and '05. In 2005, Moore led the Casper-based Cavalry to a

franchise-best, 10-5 record and a playoff berth, while also serving as the team's offensive coordinator.

Moore played three seasons at Black Hills (S.D.) State, where he earned a bachelor's degree in secondary education in 2000. Moore completed his master's degree in educational administration in 2005 and his master's in sports administration in 2007, both from South Dakota State.

A native of Gordon, Neb., Moore and his wife, Lindsay, have one daughter, Mackenzie Rose. e recruits the states of South Dakota and Wyoming and the Dallas metropolitan area



Shannon Moore

Career Profile

Coaching Experience

Years at Wyoming: Years as a Coach: 21st

Personal

Wife: Lindsay Children: Mackenzie Rose Education

South Dakota State '07

South Dakota State '05

Black Hills State '00

Master's in Sports Administration Master's in Educational Bachelor's in Secondary Education

Playing Experience

Quarterback, 1997-99

Year-by-Year Coaching History

2019-Present	Wyoming	Co-Special leams Coord.,
		TEs/FBs
2018	East Carolina	Tight Ends/Recruiting Coor
2016-17	East Carolina	Special Teams Coordinate
		TEs
2014-15	Florida Int.	Special Teams Coordinate
2010-13	South Dakota St.	Special Teams Coordinato
		TEs
2009	South Dakota St.	Special Teams Coordinato
		QBs
2006-08	South Dakota St.	Running Backs and
		Tight Ends
2004-05	Wyoming Cavalry*	Head Coach
2003-04	South Dakota St.	Graduate Assistant
*Member of the	National Indoor Fo	otball League

Postseason Coaching Experience

2022	Wyoming	Arizona Bowl	
2021	Wyoming	Famous Idaho Potato Bowl Champ	ions
2019	Wyoming	Arizona Bowl Champions	7
2013	S.D. State	FCS Second Round	I.
2012	S.D. State	FCS Second Round	1
2000	C D Ctata	FCC First Dound	

Where He Recruits

South Dakota, Wyoming and Dallas metropolitan area

COWBOY COACHES

JOE TRIPODI

(Northwestern '06)

Offensive Line

Joe Tripodi joined the Wyoming Football coaching staff as the Cowboys' offensive line coach in February 2022. He will be entering his second season coaching Wyoming's offensive line in 2023 and his 14th season as a college coach. Tripodi previously coached the offensive line at Temple University for three seasons from 2019-21 and coached nine seasons at Northern Illinois from 2010-18.

In his first season with Wyoming in 2022, the Cowboy offense ranked No. 1 in the MW and No. 14 in the nation in red-zone offense (90.6 percent) and No. 3 in the MW and No. 44 nationally in rushing offense (181.4 yards per game). The offense ranked No. 3 in the league and No. 25 nationally in fewest tackles for loss allowed (4.46 per game) and ranked No. 3 in the conference and No. 30 in the nation in fewest sacks allowed (1.46 per game). Tripodi's offensive line helped pave the way for a 1,000-yard rusher in 2022 as Titus Swen rushed for 1,039 yards.

All five of Tripodi's starting offensive linemen earned All-Conference recognition in '22. Offensive guard Zach Watts was selected First Team All-Mountain West by Pro Football Focus (PFF). PFF named Cowboy center Nofoafia Tulafono to its Second Team. Offensive tackle Frank Crum was selected to PFF's Third Team along with offensive guard Emmanuel Pregnon. Offensive guard Eric Abojei was named Third Team All-MW by Phil Steele. Pregnon was also named a Second Team Freshman All-American by College Football News.

Wyoming entered the 2022 college football season as the fourth youngest team in the country but went on to record a 7-6 record, finish second in the Mountain West Conference Mountain Division and earn a spot in the Barstool Sports Arizona Bowl. Along the way the '22 Pokes defeated rivals Air Force, Colorado State, Hawai'i, Utah State and American Athletic Conference member Tulsa. Wyoming's 7-6 record gave them their fifth winning season in the past seven seasons.

Tripodi is a former starting offensive lineman himself at Northwestern University of the Big Ten. He started the final 24 consecutive games he played for the Wildcats and was part of two Northwestern teams to earn bowl bids -- the 2003 Motor City Bowl and the 2005 Sun Bowl. He was the co-recipient of the inaugural Randy Walker Wildcat Award in 2006, which is awarded to the player with the best work ethic, toughness and warrior attitude.

During Tripodi's three seasons at Temple from 2019-21, he coached First Team All-America center Matt Hennessy in 2019. Hennessy was also a finalist for the 2019 Rimington Trophy, which is awarded to the nation's top collegiate center each season. The Owls' earned a berth in the 2019 Military Bowl. Tripodi coached five All-America Athletic Conference players at Temple, and had two of his offensive lineman go on to the NFL, including Hennessy, who was a third-round pick of the Atlanta Falcons.

Prior to Temple, Tripodi spent nine seasons at Northern Illinois. In his last three seasons at Northern Illinois from 2016-18, Tripodi was the Offensive Run-Game Coordinator and Offensive Line Coach for the Huskies. NIU ranked 17th in the nation in rushing offense and 31st in total offense in 2016, while allowing only 8.0 total sacks to opponents to rank No. 2 in the country in fewest sacks allowed.

Tripodi was the offensive line coach at NIU from 2013-15. He coached the tight ends and fullbacks in 2012, and was an offensive graduate assistant coach in 2010-11.

Over his nine years on the Huskies' coaching staff, NIU captured four MAC Championships in 2011, '12, '14 and '18, and won seven MAC West Division titles in 2010, '11, '12, '13, '14, '15 and '18. He coached 19 All-MAC offensive linemen at NIU, had one William V. Campbell Finalist (symbolic of the nation's top football scholar-athlete), and coached six All-America players. Tripodi also had five players earn opportunities with NFL teams, including Max Scharping, who was a second round pick of the Houston Texans. Tripodi's offensive line helped block for quarterback Jordan Lynch at Northern Illinois. Lynch finished seventh in the Heisman voting in 2012 and placed third in the 2013 Heisman balloting.

Tripodi was a member of eight bowl teams at Northern Illinois in nine seasons, highlighted by an appearance in the Orange Bowl at the conclusion of the 2012 season. The Huskies won the 2010 uDrove Humanitarian Bowl, the 2011 GoDaddy.com Bowl, and played in the 2013 Poinsettia Bowl, 2014 Boca Raton Bowl, 2015 Poinsettia Bowl, the 2017 Quick Lane Bowl and the 2018 Boca Raton Bowl.

He and his wife, Rachel, have one daughter, Emma, and one son, Roman. Tripodi completed his bachelor's degree in communications from Northwestern in 2006 and his master's degree in adult and higher education from NIU in 2011.

He recruits central California and southern California for the Cowboys.



Joe Tripodi

Career Profile

Coaching Experience

Years at Wyoming: 2nd Years as a College Coach: 14th

Personal

Wife: Rachel

Children: Emma and Roman

Education

Northern Illinois '11 Master's in Adult and Higher Ed Northwestern '06 Bachelor's in Communications

Playing Experience

Northwestern Offensive Guard, 2002-06

Year-by-Year Coaching History

2022-Present Wyoming Offensive Line
2019-21 Temple Offensive Line
2016-18 Northern Illinois Run-Game Coordinator/Ol
2013-15 Northern Illinois Offensive Line
2012 Northern Illinois Tight Ends/Fullbacks
2010-11 Northern Illinois Graduate Assistant

Postseason Coaching Experience

2022 Wyoming Arizona Bowl 2019 Military Bowl Northern Illinois **Boca Raton Bowl** 2017 Northern Illinois Quick Lane Bow Northern Illinois 2014 Northern Illinois **Boca Raton Bowl** 2013 Northern Illinois Poinsettia Bowl 2012 Northern Illinois Orange Bowl Northern Illinois **GoDaddy Bowl Champions**

Humanitarian Bowl Champions

2010 Northern Illinois Hun Where He Recruits

Central California and Southern California



OYCOACHES RIC DONO



Director of Sports Performance/ Head Football Strength and Conditioning Coach

Eric Donoval is in his fourth year serving as Director of Sports Performance for Cowboy Football and his sixth overall year at Wyoming. Donoval has been a member of the Wyoming Football strength and conditioning staff since January of 2018. He was the Associate Director of Sports Performance for Wyoming Football in 2018 and '19 before being promoted to the head position in January of 2020. In his current role, he oversees all strength and conditioning training for the Cowboy Football program, including supervising a staff of full-time assistants and graduate assistant coaches that work directly with football.

His first two years at Wyoming, Donoval was instrumental in working with the Cowboy Football skill positions, tailoring their strength and conditioning programs specifically to their position needs. During that time, he was very successful in helping Wyoming achieve bowl eligibility each of those two seasons and win the 2019 NOVA Home Loans Arizona Bowl Championship.

Donoval and his staff helped develop a Wyoming team that entered the 2022 college football season as the fourth youngest team in the country but went on to record a 7-6 record, finish second in the Mountain. West Conference Mountain Division and earn a spot in the Barstool Sports Arizona Bowl. Along the way the '22 Pokes defeated rivals Air Force, Colorado State, Hawai'i, Utah State and American Athletic Conference member Tulsa. Wyoming's 7-6 record gave them their fifth winning season in the past seven seasons.

In 2021, Donoval developed the Cowboys on way to a 7-6 season and a dominating 52-38 win over Kent State in the 2021 Famous Idaho Potato Bowl. It was Wyoming's third consecutive bowl victory. The 52 points were the most scored by a Wyoming team in school history.

Donoval came to Wyoming from Louisiana State University (LSU) where he was an Assistant Strength and Conditioning Coach for the LSU football program from 2013-17. He worked directly in training the Tiger defensive backs and wide receivers. Donoval also created and taught the speed workouts for the entire Tiger football team. He was the head of the Polar GPS monitoring system utilized by LSU football to monitor and evaluate student-athletes' physical activity during both training sessions and competitions. He worked with the highly-respected strength and conditioning coach, Tommy Moffitt, at LSU. Donoval and his staff also use the Polar GPS system at Wyoming to monitor the performance of Wyoming Cowboy Football student-athletes.

Donoval has had the opportunity to work with some elite athletes at both Wyoming and LSU. At Wyoming, he has trained a number of players who went on to the NFL. The most recent of those Cowboys was linebacker Chad Muma, who in 2021 earned Second Team All-America honors from both the Walter Camp Football Foundation and Pro Football Focus and received Third Team All-America recognition from Associated Press. He was also one of six national finalists for the Butkus Award. Muma was the Sixth Pick in the Third Round (70th overall) by the Jacksonville Jaguars in the 2022 NFL Draft. Among other former Cowboys who Donoval worked with who went on to the NFL were: Marcus Epps, Carl Granderson, Tyler Hall, Cassh Maluia, Logan Wilson and Andrew Wingard. Donoval also worked with a number of high NFL Draft picks at LSU, including: Jamal Adams, Odell Beckham Jr., Leonard Fournette, Jarvis Landry, Tyrann Mathieu, Patrick Peterson, Devin White and Tre'Davious White.

Prior to becoming a full-time assistant at LSU, Donoval served as a graduate assistant strength and conditioning coach for the Tigers starting in the summer of 2010 through 2012. He worked with the sports of football and baseball as a graduate assistant, while serving as the head strength coach for both women's volleyball and men's golf.

During his time at LSU, the Tigers won the Cotton Bowl at the conclusion of the 2010 season. LSU played in the BCS National Championship game following the 2011 season, finishing as the national runner-up to Alabama. In 2012, LSU appeared in the Chick-Fil-A Peach Bowl. The Tigers won the Outback Bowl following the 2013 season and appeared in the Music City Bowl in 2014. LSU captured the Texas Bowl Championship in 2015, won the Buffalo Wild Wings Citrus Bowl in 2016 and appeared in the Citrus Bowl following the 2017 season.

Donoval was a student strength and conditioning coach and mentor at his alma mater, Wisconsin-La Crosse, from January 2008 to April 2010 while completing his undergraduate degree.

He was an accomplished college running back and return specialist at Wisconsin-La Crosse, earning First Team All-Conference honors as a return specialist and Honorable Mention All-Conference honors as a running back as a senior in 2008. Donoval was named his team's MVP in 2008. He also earned Honorable Mention All-Conference honors as a return specialist as a junior in 2007. He lettered in football all four years (2005-08) at Wisconsin-La Crosse. He also lettered in track and field his freshman year of college before giving up that sport to focus on football. He competed in the 100 meters, 200 meters, 4 x 100-meter relay and 4 x 200-meter relay.

Following his college career, Donoval played football for the Wisconsin Wolfpack of the Continental Indoor Football League (CIFL) in Madison, Wis., from January 2009 to April 2010. He was a starting running back and slot receiver for the Wolfpack. Donoval led the CIFL in rushing and was a league MVP nominee in 2010.

The Sheboygan, Wis., native completed his bachelor's degree in exercise and sport science with a concentration in strength and conditioning from Wisconsin-La Crosse in 2010. He received his master's degree in kinesiology and sport pedagogy from LSU in 2012. Donoval and his wife, Lindsay, have one daughter, Marli.



Career Profile

Coaching Experience

Years at Wyoming: Years as a College Coach:

Personal

Wife: Lindsay Children: Marli

Education

LSU '12

Master's in Kinesiology & Sport Pedagogy Bachelor's in Excercise & Sport Science

Playing Experience

Wisconsin-LaCrosse

Wisconsin-La Crosse '10

Running Back, 2005-08

Year-by-Year Coaching History

2020-Present Wyoming 2018-19 Wyoming

Director of Sports Performance Assoc. Director of Sports Performance

2013-17

Asst. Strength & Conditioning Coach

2010-12 TSU

Graduate Asst. in Strength & Conditioning

Postseason Coaching Experience

2021

Wyoming Famous Idaho Potato Bowl Champions Wyoming Arizona Bowl Champions 2019


2017 LSU

LSU **Buffalo Wild Wings Citrus Bowl Champions** 2016

2015 LSU Texas Bowl Champions 2014 Music City Bowl

Outback Bowl Champions LSU 2013 Chick-Fil-A Peach Bowl 2012

2011 2010 LSU



BOYCOACHES K FULTOI

(Sioux Falls '04)

Associate Athletics Director for Football Operations

Nick Fulton was announced as Wyoming's new Associate Athletics Director for Football Operations in January 2022. He will be entering his fourth overall season as a part of the Cowboy Football staff, having also served as a graduate assistant coach at UW in 2010 and '11. Fulton will be entering his 19th year of college football coaching and administrative experience in the 2023 season.

Fulton grew up in Laramie where he was an outstanding high school football player. He went on to play collegiately at the University of Sioux Falls in Sioux Falls, S.D., earning All-Conference and Honorable Mention All-America honors as an offensive linemen. Prior to returning to Wyoming, he most recently was the offensive coordinator and quarterbacks coach at Colorado Mesa University in Grand Junction, Colo.

He is responsible for a variety of administrative duties with the Cowboys, including planning team travel, monitoring the football budget, serving as a liaison with the UW Athletics academic counseling staff and helping coordinate a number of team functions.

Having worked for the Cowboy Football program previously as a graduate assistant and having grown up in Laramie, Fulton has an excellent understanding of Wyoming Football.

In his first season back with Cowboy Football, Fulton was part of a football staff that developed a team that entered the 2022 college football season as the fourth youngest team in the country but went on to record a 7-6 record, finish second in the Mountain West Conference Mountain Division and earn a spot in the Barstool Sports Arizona Bowl. Along the way the '22 Pokes defeated rivals Air Force, Colorado State, Hawai'i, Utah State and American Athletic Conference member Tulsa. Wyoming's 7-6 record gave them their fifth winning season in the past seven seasons.

Fulton served as offensive coordinator and guarterbacks coach at Colorado Mesa University in Grand Junction, Colo., in the COVID-shortened season of 2020. Prior to that, he was the offensive coordinator and quarterbacks coach at the University of Northern Colorado in Greeley, Colo., for the 2019 season.

Fulton enjoyed a very successful four-year run at Colorado School of Mines from 2015-18. The Orediggers advanced to the NCAA Division II Playoffs in 2016 and 2018 and captured the Rocky Mountain Athletic Conference (RMAC) Championship both seasons. During that four-year span in Golden, Colo., Mines posted records of 8-3 in 2015, 10-3 in 2016, 7-4 in 2017 and 10-2 in 2018.

In 2016, Mines posted a 10-3 record, were champions of the RMAC and advanced to the Second Round of the Division II Playoffs. Fulton coached 2016 Harlon Hill Award winner, quarterback Justin Dvorak. The Harlon Hill Award is presented to the NCAA Division II football player of the year each season. Fulton's offensive unit ranked No. 1 in the nation in total offense, averaging 566.8 yards per game, ranked No. 1 in the country in first downs (373), ranked No. 2 in passing offense (359.8 yards per game) and ranked No. 3 in scoring offense (47.5 points per game).

The 2018 Orediggers recorded a 10-2 record, won the RMAC Championship and advanced to the NCAA Division Il Playoffs for the second time in three seasons. Mines' offense again led the nation in total offense, averaging 556.8 vards per game, ranked No. 2 in first downs (307) and passing offense (331.9 yards per game) and ranked No. 4 in the country in scoring offense (47.2 points per game).

Fulton also coached Harlon Hill Award candidate Cameron Mayberry at running back in 2017. Mayberry averaged 156.6 rushing yards per game that season to rank No. 3 in the nation in rushing, and he averaged 200.0 all-purpose yards per game to rank No. 3 in the nation in that category.

Prior to coaching at Colorado School of Mines, Fulton spent three seasons (2012-14) as the offensive coordinator, recruiting coordinator and football academic coordinator at Black Hills State University in Spearfish, S.D. While at Black Hills State, Fulton's offense set a school record for total offense in the 2014 season, averaging 433.3 yards per game, and guarterback Ward Anderson ranked No. 6 in the country in total offense (337.5 yards per game). Fulton coached the Yellow Jackets offensive linemen in 2012 and '13 and coached the guarterbacks in 2014.

Fulton was a graduate assistant coach at the University of Wyoming for the 2010 and '11 seasons. He worked primarily in assisting Wyoming's offensive coordinator in practices and games, including aiding in coaching Cowboy quarterbacks and wide receivers. On game days, Fulton was involved in signaling in offensive plays. In addition to his coaching duties, he also was actively involved in assisting Wyoming's recruiting coordinator in all aspects of the recruiting process. Fulton was part of a 2011 Cowboy team that finished the season with an 8-5 overall record and finished third in the Mountain West behind only TCU and Boise State. The 2011 Cowboys earned a bid to the 2011 New Mexico Rowl

In the summer of 2006, Fulton was hired as an assistant coach at Doane College in Crete, Neb. For four seasons from 2006-09, Fulton served in several roles on the Doane staff including: offensive line/tight ends coach, interim director of football operations and head junior varsity coach. He coached nine offensive linemen who earned All-

Fulton's first college coaching job was at his alma mater, the University of Sioux Falls in Sioux Falls, S.D. He served as the offensive line coach for the Cougars for the 2005 season. Sioux Falls advanced to the semifinals of the 2005 NAIA Playoffs and finished the season ranked No. 4 in the national rankings. Upon graduating from Sioux Falls with a bachelor's degree in communications, Fulton served as an admissions counselor at Sioux Falls from July 2004 to August 2006.

Fulton played his college football at the University of Sioux Falls following his graduation from Laramie High School. He was a standout offensive lineman during his college career from 1999-2003. Fulton earned All-Conference and Honorable Mention All-America honors as an offensive lineman. He was part of three consecutive conference championship teams in 2001, '02 and '03 at the University of Sioux Falls. The 2001 team played in the NAIA National Championship Game in 2001, finishing as the national runner-up.

Fulton and his wife, Becki, were married in December of 2014. They have two young daughters, Gwenna and Mara.



Nick Fulton

Career Profile

Administrative Experience

Years at Wyoming: Years in College Football: 4th 19th

Personal

Wife: Children: **Becki** Gwenna and Mara

Education

Sioux Falls '04

Bachelor's in Communications

Playing Experience

Sioux Falls

2012-14

2005

Offensive Lineman, 1999-03

Year-bv-Year Coaching/ Administrative History

2022-Present Wyoming 2020 2019 N. Colorado 2015-18

Colorado Mesa

2010-11 Wyoming Doane College 2006-09 Sioux Falls

Associate A.D. for Football Operations Offensive Coordinator/QBs Offensive Coordinator/QBs Colorado Mines Offensive Coordinator/QBs Black Hills State Offensive Coordinator/

Recruiting Coordinator Graduate Assistant Coach Offensive Line/Tight Ends Offensive Line/Special Teams

Postseason Coaching/ Administrative Experience

2022 Wyoming Colorado Mines Colorado Mines 2011 Wyoming

Sioux Falls

NCAA Division II First Round NCAA Division II Second Round Gildan New Mexico Bowl **NAIA Semifinals**

Arizona Bowl

ADMINISTRATIVE STAFF



Career Profile

Administrative Experience

Years at Wyoming: 1
Years as a College Coach: 1

1st 10th

Personal

Single

Education

Central Arkansas '13 Bachelor's in Business Administration

Playing Experience

Central Arkansas

Long Snapper, 2010-13

Year-by-Year Administrative History

2023-PresentWyomingDirect2022UCFDirect2018-21FloridaAssistaPersor

Director of Player Personnel Director of Player Personnel Assistant Director of Player Personnel

2017 Arkansas Personnel Quality Control 2014-16 Arkansas Recruiting Specialist (Summer 2016, Jacksonville Jaguars, Scouting Intern)

Postseason Administrative Experience

UCF Military Bowl 2021 Florida Gasparilla Bowl Cotton Bowl 2020 Florida 2019 **Orange Bowl Champions** Peach Bowl Champions 2018 Florida 2016 Arkansas Belk Bowl Liberty Bowl Champions 2015 Arkansas Arkansas Texas Bowl Champions

KIRBY O'MEARA

(Central Arkansas '13)

Director of Player Personnel

Kirby O'Meara joined the Wyoming Football program as Director of Player Personnel in January of 2023. O'Meara came to Wyoming from the University of Central Florida (UCF). The 2023 season will be O'Meara's 10th working in college football.

O'Meara has been involved in college football recruiting since 2014. His most recent experience was as the Director of Player Personnel at UCF beginning in April of 2022. During the 2022 season, he was involved in assisting the Knight football coaches in all aspects of recruiting. He oversaw the identification and evaluation process of all recruiting prospects, assisted in planning and coordinating on-campus recruiting visits and events, managed the recruiting database for UCF Football and was heavily involved in roster management. UCF earned a bid to the 2022 Military Bowl.

Prior to his time at UCF, O'Meara spent four seasons as the Assistant Director of Player Personnel at the University of Florida from January of 2018 through December of 2021. Over that four-year span, he assisted in developing and implementing the action plan for the player personnel department. Among his duties were: evaluating potential prospects, building and managing the database of prospects broken down by coaches' recruiting areas and by prospects' positions, managing recruiting services for the department, hiring and overseeing student recruiting interns and assisting the coaching staff in the recruitment of prospects. During his time at Florida, the Gators won the Peach Bowl at the end of the 2018 season and won the Orange Bowl at the conclusion of the 2019 season. Florida also appeared in the Cotton Bowl in 2020 and the Gasparilla Bowl in 2021.

O'Meara began his college player personnel career at the University of Arkansas in 2014. He started out as a Recruiting Specialist for Razorback Football for three seasons from May of 2014 through March of 2017. He assisted in the evaluation and identification process of potential recruits, assisted in planning and coordinating official and unofficial visits on campus, helped coordinate the videotape on potential recruits for evaluation by the coaching staff and assisted in managing student interns.

In April of 2017, O'Meara was promoted to the position of Personnel Quality Control for Razorback Football, with increased responsibilities within the player personnel department. He served in that role for the 2017 season before moving on to the University of Florida in January of 2018. While he was at Arkansas, the Razorbacks won the Texas Bowl in 2014, won the Liberty Bowl in 2015 and participated in the Belk Bowl in 2016.

He also spent part of the summer of 2016 as a training camp scouting intern for the Jacksonville Jaguars of the NFL.

O'Meara earned his bachelor's degree in business administration with an emphasis in accounting and finance from the University of Central Arkansas in December of 2013. Prior to entering a career in college football, O'Meara worked in the accounting field following graduation through the time he joined the University of Arkansas football program in the summer of 2014.

O'Meara played college football at Central Arkansas from 2010-13 where he was the team's starting long snapper. He began his college career at TCU, redshirting his freshman season of 2009 before transferring to Central Arkansas. A native of Georgetown, Texas, he played his high school football at Georgetown High School.



ADMINISTRATIVE STAFF

SAMANTHA PATTEN

(Florida '20) Director of On-Campus Recruiting

Samantha Patten was hired as Wyoming's Director of On-Campus Recruiting in August of 2022. Patten came to Wyoming after most recently serving as a recruiting intern for the University of Florida football program from 2018 to 2020.

At Wyoming, she works closely with the Cowboy coaching staff in coordinating on-campus visits by recruits and hosting recruits and their families while on campus. She also assists the Executive Director of Recruiting and Director of Player Personnel in helping manage all recruiting activities. Patten also assists in hosting special events for Cowboy Football.

Patten's position at the University of Florida in the summer of 2022 was as a football intern and recruiting analyst. She assisted in planning official and unofficial recruiting visits for prospective student-athletes. Patten helped host recruits and their families while on campus, including conducting tours of the Florida campus and the athletics facilities. She held that position from May to July of 2022 before accepting her full-time position with Wyoming Football.

Since graduating from Florida in August 2020, Patten has also gained valuable experience working in two different roles affiliated with the NFL. From September 2021 to April 2022, Patten worked as a coaching and personnel intern with Athletes First, which is one of the most prestigious agencies representing NFL players, coaches, administrative personnel and broadcasters. She attended the 2022 NFL Combine, assisting with setup of the venue and registration. Patten helped create personalized graphics and presentations for clients and was involved in data analysis and execution of other creative materials. She specifically assisted in planning and creating head-coaching interview presentations for Chicago Bears head coach Matt Eberflus.

Patten's other NFL experience was working as a member of the Jacksonville Jaguars' gameday event and entertainment staff from August 2021 to January 2022. She assisted with the Fan Entertainment Zone, coordinating with corporate sponsors on set up and breakdown. During home games, Patten served on the field as a liaison to pre-game and halftime performers. She also engaged with fans to help ensure their overall positive game-day experience.

From December 2020 to June 2021, Patten gained experience as a game operations and marketing intern with the Orlando Solar Bears, a minor-league hockey team affiliated with the Tampa Bay Lightning of the NHL. She helped create and organize all in-game promotions and intermission contests, as well as assisted in planning and implementation of other special events and promotions for the team. Patten was also involved with management of the Solar Bears Twitter account during games.

As an undergraduate at the University of Florida, Patten was a recruiting and administrative assistant with Gator Football from January 2018 to May 2020. She assisted in updating information on prospective student-athletes for use by the Florida recruiting and coaching staffs as they evaluated potential recruits. Patten helped in organizing recruiting events for prospects and their families, and she helped design and create recruiting materials that focused on the various academic programs available at the University of Florida. She was also a Gator Football Ambassador from January 2017 to January 2018, helping host prospects and their families on game days.

Patten earned her bachelor of science degree in advertising, with a concentration in art studies and graphic design from Florida in August 2020.



SUPPORT STAFF. JAKE CHAPMAN



Director of Recruiting Operations/Video Coordinator

Jake Chapman is entering his 10th year as a member of the Wyoming Football staff in 2023. He accepted the additional responsibility of serving as Director of Recruiting Operations for the Wyoming Football program in the Spring of 2019. Chapman will provide technical support to the recruiting efforts of Cowboy Football, while continuing to serve as the Video Coordinator for the UW football program.

Chapman originally joined the Wyoming Athletics Department in January of 2014 as video coordinator for Cowboy Football. Chapman coordinates filming of all practice and game footage for Wyoming Football, and supervises a group of student filmers. He is proficient in utilizing XOS Thunder and DragonFly Software for editing practice footage. He posts edited video footage with the use of XOS ThunderCloud IPad software and makes that footage available to members of the Wyoming Football coaching staff and players for film study. Chapman also coordinates recruiting video on potential recruits, which is utilized by the Cowboy coaching

staff in all recruiting efforts. He provides video content for a variety of recruiting events during the year. Management of UW Football meeting rooms is one of Chapman's other responsibilities. He also assists television networks when they arrive on campus by providing video footage for review by TV announce crews.

Prior to Wyoming, Chapman served as the football video coordinator at North Dakota State from 2012 through 2013. His responsibilities at NDSU mirrored those he performs as video coordinator at Wyoming. In addition, Chapman helped conduct facility and campus tours and assisted with coordinating recruits visit schedules for coaches.

Chapman's first video coordinator position came while he was a student at Ohio University. He served as the football video coordinator from 2009-12. In 2011, Chapman served as a ballpark operations intern at Goodyear Ballpark in Goodyear, Ariz. His initial work in minor-league baseball came as director f player operations and equipment manager for the Southern Ohio Copperheads from 2009-10.

He earned his bachelor's degree in sport management with minors in business administration and economics from Ohio U. in 2012.

DAVID KERNS



Head Football Athletic Trainer

David Kerns was hired as Head Athletic Trainer for Wyoming Football in the spring of 2019. The 2023 season will mark his fifth year at Wyoming and his 39th working as an athletic trainer at the collegiate level. Kerns will oversee all athletic training operations for Cowboy Football, including supervising a staff of full-time athletic trainers and a group of student interns who will work directly with the football team.

He has been a Board of Certification (BOC) certified athletic trainer since 1985.

Kerns will work with student-athletes to help prevent, identify, manage and rehabilitate injuries, while also collaborating with Wyoming Football team physicians to provide the best medical care for UW student-athletes.

For 25 years from 1994-2018, Kerns served as head football athletic trainer at West Virginia University in Morgantown, W.Va.
In addition to serving as the head football athletic trainer at West Virginia, Kerns also was a classroom and clinical instructor for the Athletic Training Approved Curriculum Program in the WVU College of Physical Activity and Sport Sciences.

Before joining the West Virginia Athletics Department, Kerns was an Assistant Athletic Trainer and Instructor at Ohio University for seven years from 1987'94. While his title was Assistant Athletic Trainer, he served as the Head Athletic Trainer for the Bobcat Football team.

He began at Ohio U. as a graduate assistant athletic trainer from 1985 to 1987, working with the men's basketball team.

Kerns earned his bachelor's degree in health and physical education with an emphasis in athletic training from Penn State in January 1984. He also received his teaching certificate upon his graduation. He worked as the head athletic trainer at Redland High School in Lewisberry, Pa., for the 1984-85 academic year before entering graduate school at Ohio U. in 1985. Kerns completed his master's degree in physical education with a specialization in athletic training from Ohio in 1987.

Throughout his career, he has made numerous presentations at the state and district levels and has served on several National Athletic Trainers' Association (NATA) committees.

Kerns is originally from Harrisburg, Pa. His wife is Kelly Kerns.





Cowboy Football Office Manager

Haley Walsh is entering her 13th year as office manager for the Wyoming Football program, having joined the athletic department in June of 2011.

As one of the first staff members that visitors to the Wyoming Football program meet, Walsh is an important contributor in projecting a positive image for Cowboy Football. Included in her responsibilities are: helping coordinate coaches' travel, handling financial transactions for the program, assisting in preparing materials for practice preparation, maintaining coaches' schedules, aiding with recruiting, maintaining information on players and coaches and helping with summer camps.

Walsh came to the Cowboy Football program from the University of Wyoming Foundation where she worked from October of 2009 until June 2011. While at the UW Foundation, she was an administrative assistant to the major gift officers. Prior to that, she worked for the City Engineer in Sheridan, Wyo. for one year, and worked at the Albany County Clerk's Office in Laramie, Wyo., from 2003-08 as an election clerk.

Walsh is a 2001 graduate of Laramie High School. In December of 2019, she completed her bachelor's degree in general studies from the University of Wyoming. Walsh grew up on her family's ranch west of Laramie. Her husband, J.T. Walsh, is also a Laramie native and a graduate of the University of Wyoming. He is a local realtor.

COWBOY COACHES

GRADUATE ASSISTANTS



TAYLOR LUCAS

Offensive Graduate Assistant

Taylor Lucas will begin his second season as an offensive graduate assistant with Wyoming Football in 2023. Lucas came to Wyoming after serving as the offensive coordinator and coaching the offensive line at his alma mater, the University of Wisconsin-Stevens Point (UWSP) for the 2021 season. Wisconsin-Stevens Point competes at the NCAA Division III level.

In his first season with Cowboy Football, he was part of a football staff that developed a team that entered the 2022 college football season as the fourth youngest team in the country but went on to record a 7-6 record, finish second in the Mountain West Conference Mountain Division and earn a spot in the Barstool Sports Arizona Bowl. Along the way the '22 Pokes defeated rivals Air Force, Colorado State, Hawai'i, Utah State and American Athletic Conference member Tulsa. Wyoming's 7-6 record gave them their fifth winning season in the past seven seasons.

Before returning to Wisconsin-Stevens Point, Lucas coached at Saint Anselm College in Manchester, N.H. He coached at the NCAA Division II school for three seasons from 2018-20. Lucas was the offensive line coach and recruiting coordinator for the Hawks. During his time at Saint Anselm, he coached a pair of NE10 All-Conference selections in Alex Casey and Brian Kosicki.

Prior to coaching at Saint Anselm, Lucas spent two years (2016-17) at NCAA Division III Carroll University in Waukesha, Wis., where he coached the tight ends and fullbacks. He also assisted the offensive coordinator and offensive line coach and served as the Academic Coordinator for the Pioneers, overseeing study tables as well as academic meetings. Under Lucas' oversight, the team GPA of the Pioneers hit a record 3.005 in the Spring 2017 semester.

Upon graduation from college and before joining the Carroll coaching staff, Lucas spent the spring semester of 2016 assisting UWSP with game day operations while assisting the football staff.

Lucas was a four-year starter on the offensive line for the UWSP Pointers from 2012 to 2015. He was the first two-time Academic All-America selection in the UWSP football history, earning the honor in 2014 and 2015. He was a three-time recipient of Academic All-District honors. Lucas was named a team captain for UWSP his senior season of 2015, and he was a key contributor to the Pointers 2014 team that was nationally ranked.

A native of Brookfield, Wis., Lucas graduated from UWSP in December 2015 with a degree in business administration. He completed his MBA at Carroll in 2018.



Austin Maus

Offensive Graduate Assistant

Austin Maus will be serving as a Wyoming graduate assistant for his third consecutive year in 2023. Maus was the Offensive Quality Control Graduate Assistant for Wyoming in 2021 and has been the Offensive Graduate Assistant Coach in 2022 and '23.

As an offensive graduate assistant, Maus assists players in skill development, breaks down weekly opponent film, leads scout team meetings with Wyoming's scout team players and coaches them during practice to simulate opponents' plays. He also helps create opponent scouting reports, generates practice scripts and daily drawings for position groups, participates in game-plan meetings with the coaching staff each week and meets with prospective student-athletes on recruiting visits.

In 2022, he was part of a Wyoming football staff that developed a team that entered the 2022 college football season as the fourth youngest team in the country but went on to record a 7-6 record, finish second in the Mountain West Conference Mountain Division and earn a spot in the Barstool Sports Arizona Bowl. Along the way the '22 Pokes defeated rivals Air Force, Colorado State, Hawai'i, Utah State and American Athletic Conference member Tulsa. Wyoming's 7-6 record gave them their fifth winning season in the past seven seasons.

In 2021, Maus assisted the tight ends/fullbacks coach in practice preparation, creating practice plans and compiling scouting materials on upcoming opponents to provide to the Cowboy coaching staff as they prepared game plans. Maus was also involved in providing information to the coaching staff on game days.

The 2021 Wyoming Cowboys posted a 7-6 record and won their third consecutive bowl game, with a convincing 52-38 win over Kent State in the Famous Idaho Potato Bowl. The 52 points scored in the bowl victory was a school record for a bowl game. Wyoming scored 40 or more points four times during the season in victories at Northern Illinois (50 points), vs. Ball State (45), at eventual MW champion Utah State (44) and vs. Kent State.

Before coming to Wyoming in 2021, Maus was a recruiting assistant with the University of Iowa football program from August 2017 to March 2019 and then became a student assistant with Hawkeye Football from March 2019 through June 2021.

Maus earned his bachelor's degree in management with a minor in sports and recreation management from Iowa in May 2021.

Darian Medran

Defensive Graduate Assistant

Darian Medran joined the Wyoming football staff in the summer of 2023 as a Defensive Graduate Assistant. He will work with the Cowboy defensive coaching staff in helping players in skill development, will break down weekly opponent film, lead scout team meetings with Wyoming's scout team players and coach them during practice to simulate opponents' plays. He will also help create opponent scouting reports, generate practice scripts and daily drawings for position groups, participate in game-plan meetings with the coaching staff each week and meet with prospective student-athletes on recruiting visits.

Medran came to Wyoming from Sam Houston State University where he served as a graduate assistant in 2022, working with linebackers and defensive backs. He also was the co-video coordinator for the football team in '22. His duties included: helping organize and conduct practices; coaching the scout team; assist in coaching linebackers, defensive backs and special teams; helping produce scouting reports and playbooks; assisting in recruiting efforts; and organizing the football filming staff.

From 2019-21, Medran served as a defensive and recruiting student assistant at Sam Houston State. During his time at Sam Houston State, the Bearkats won the 2020 FCS National Championship. In 2021, Sam Houston State began its two-year transition to the FBS level and captured the Western Athletic Conference (WAC) championship. Sam Houston becomes a member of Conference USA in 2023.

Before working at Sam Houston State, Medran served as a recruiting and equipment intern at the University of Miami in Florida from 2017-19. Medran earned his bachelor's degree in animal science from Sam Houston State.

2023 WYOMING COACHES

OWBOY COACHING RECORDS

	- 1						MU HLU	o il di di		M.O.D.	
		Overall		Road	Neutral	l		Overall	Home		Neutral
Year	Coach	W-L-T		W-L-T	W-L-T	Year		W-L-T	W-L-T	W-L-T	W-L-T
1893	Fred Hess	1-0-0		0-0-0	0-0-0	1959			3-1-0	6-0-0	0-0-0
1894	F. Hess/J.F. Soule	3-0-0		0-0-0	0-0-0	1960			4-0-0	4-2-0	0-0-0
1895	J.F. Soule	1-0-0		0-0-0	0-0-0	196	Bob Devaney Devaney Totals		3-0-1 15-2-4	3-1-1 19-8-1	0-0-0 1-0-0
1896 1897	J.F. Soule	2-0-0 2-0-0		1-0-0	0-0-0	1962			2-2-0	3-3-0	0-0-0
1898	J.F. Soule Fred Hess	0-4-0		0-0-0 0-1-0	0-0-0 0-0-0	196			3-1-0	3-3-0	0-0-0
1899	J.F. Soule	0-4-0		0-1-0	0-0-0	196			3-1-0	3-1-2	0-0-0
1033	Hess Totals	4-4-0		0-1-0	0-0-0	196			4-0-0	2-4-0	0-0-0
	Soule Totals	8-1-1		1-1-0	0-0-0	196			5-0-0	4-1-0	1-0-0
1900	William McMurray	3-3-0		1-3-0	0-0-0	196			4-0-0	6-0-0	0-1-0
1901	William McMurray	1-0-0		0-0-0	0-0-0	1968			4-0-0	3-3-0	0-0-0
1902	William McMurray	1-0-0		0-0-0	0-0-0	1969			5-0-0	1-4-0	0-0-0
1903	William McMurray	3-2-0		0-2-0	0-0-0	1970			0-5-0	1-4-0	0-0-0
1904	William McMurray	4-1-1		2-0-0	0-0-0		Eaton Totals		30-9-0	26-23-2	1-1-0
1905	William McMurray	3-4-0		1-4-0	0-0-0	197	l Fritz Shurmur	5-6-0	3-2-0	2-4-0	0-0-0
1906	William McMurray	1-1-0	1-1-0	0-0-0	0-0-0	1972			2-3-0	2-4-0	0-0-0
	McMurray Totals	16-11-1	12-2-1	4-9-0	0-0-0	1973			4-1-0	0-6-0	0-0-0
1907	Robert Ehlman	2-1-0	1-0-0	1-1-0	0-0-0	197			2-4-0	0-5-0	0-0-0
1908	Robert Ehlman	1-2-0	1-1-0	0-1-0	0-0-0		Shurmur Totals		11-10-0	4-19-0	0-0-0
	Ehlman Totals	3-3-0		1-2-0	0-0-0	197			1-4-0	1-5-0	0-0-0
1909	Harold I. Dean	3-5-0		1-3-0	0-0-0	1970			5-0-0	3-3-0	0-1-0
1910	Harold I. Dean	4-4-0		1-4-0	0-0-0	107	Akers Totals		6-4-0	4-8-0	0-1-0
1911	Harold I. Dean	4-3-1		1-2-1	0-0-0	197			3-1-1	1-5-0	0-0-0
4043	Dean Totals			3-9-1	0-0-0	1978			3-2-0	2-5-0	0-0-0
1912	Leon C. Excelby	2-7-0		0-6-0	0-0-0	1979	Bill Lewis Lewis Totals		3-3-0 9-6-1	2-4-0 5-14-0	0-0-0 0-0-0
1012	Excelby Totals	2-7-0		0-6-0	0-0-0	1980			5-1-0	1-4-0	0-0-0
1913 1914	Ralph W. Thacker	0-5-0		0-3-0	0-0-0	1300	Dye Totals		5-1-0	1-4-0	0-0-0
1914	Ralph W. Thacker Thacker Totals	1-5-0 1-10-0		0-2-0 0-5-0	0-0-0 0-0-0	198			5-1-0	3-2-0	0-0-0
1915	John Corbett			0-3-0	0-0-0	1982			3-3-0	2-4-0	0-0-0
• 1916	John Corbett	1-4-0		1-1-0	0-0-0	1983			5-1-0	2-4-0	0-0-0
1917	John Corbett			1-2-0	0-0-0	1984			5-1-0	1-5-0	0-0-0
1918	John Corbett					198			2-4-0	0-4-0	1-0-0
1919	John Corbett			1-2-0	0-0-0		Kincaid Totals	29-29-0	20-10-0	8-19-0	1-0-0
1920	John Corbett	4-5-1		4-2-1	0-0-0	1980	5 Dennis Erickson	6-6-0	4-2-0	2-4-0	0-0-0
1921	John Corbett	1-4-2		0-3-2	0-0-0		Erickson Totals	6-6-0	4-2-0	2-4-0	0-0-0
1922	John Corbett	1-8-0	1-2-0	0-6-0	0-0-0	198	7 Paul Roach		5-1-0	5-1-0	0-1-0
1923	John Corbett	0-8-0	0-4-0	0-4-0	0-0-0	1988			6-0-0	5-1-0	0-1-0
d	Corbett Totals	15-44-3	8-21-0	7-23-3	0-0-0	1989			4-2-0	1-4-0	0-0-0
1924	"Lone Star" Dietz	2-6-0	2-1-0	0-5-0	0-0-0	1990			6-1-0	3-2-0	0-1-0
1925	"Lone Star" Dietz	6-3-0		2-2-0	0-0-0		Roach Totals		21-4-0	14-8-0	0-3-0
1926	"Lone Star" Dietz	2-4-2		0-2-1	0-0-0	199			3-2-1	1-4-0	0-0-0
	Dietz Totals			2-9-1	0-0-0	1992			3-3-0	2-4-0	0-0-0
1927	George McLaren	4-5-0		1-3-0	0-0-0	1993			4-2-0	4-1-0	0-1-0
1928	George McLaren	2-7-0		0-6-0	0-0-0	1994 199!			5-1-0 4-2-0	1-5-0 2-3-0	0-0-0 0-0-0
1929	George McLaren	1-7-0		0-4-0	0-0-0	199			6-0-0	4-1-0	0-0-0
1020	McLaren Totals	7-19-0		1-13-0	0-0-0	199	Tiller Totals		25-10-1	14-18-0	0-1-0
1930	John Rhodes John Rhodes	2-5-1 6-4-0		2-4-0 6-0-0	0-0-0 0-0-0	199			5-1-0	3-4-0	0-0-0
1932	John Rhodes	2-6-1		0-5-0	0-0-0	199			5-1-0	3-2-0	0-0-0
. 11332	Nhodes Totals			8-9-0	0-0-0	1999			4-2-0	3-2-0	0-0-0
1933	Willard Witte			1-4-1	0-0-0		Dimel Totals		14-4-0	9-8-0	0-0-0
1934	Willard Witte	3-5-0		2-3-0	0-0-0	2000	Vic Koenning	1-10-0	1-4-0	0-6-0	0-0-0
1935	Willard Witte	4-4-0		3-2-0	0-0-0	200	1 Vic Koenning	2-9-0	1-5-0	1-4-0	0-0-0
1936	Willard Witte	2-5-1		0-4-0	0-0-0	2002	2 Vic Koenning	2-10-0	2-3-0	0-6-0	0-1-0
1937	Willard Witte	3-5-0	1-1-0	2-4-0	0-0-0		Koenning Totals		4-12-0	1-16-0	0-1-0
1938	Willard Witte	2-5-1		2-3-0	0-0-0	2003			3-3-0	1-5-0	0-0-0
	Witte Totals			10-20-1	0-0-0	2004	_		5-1-0	1-4-0	1-0-0
1939	Joel Hunt	0-7-1		0-5-0	0-0-0	200	_		2-3-0	2-4-0	0-0-0
	Hunt Totals	0-7-1		0-5-0	0-0-0	200	_		4-2-0	2-4-0	0-0-0
1940	Okie Blanchard	1-7-1		0-5-0	0-0-0	200	_		4-2-0	1-5-0	0-0-0
1011	Blanchard Totals	1-7-1		0-5-0	0-0-0	2008			3-4-0	1-4-0	0-0-0
1941	"Bunny" Oakes			1-5-0	0-0-0	2009	Glenn Totals Dave Christensen		21-15-0 3-3-0	8-26-0 3-3-0	1-0-0 1-0-0
1942	"Bunny" Oakes	3-5-0		2-3-0	0-0-0	200			2-4-0	1-5-0	0-0-0
1943-4 1946	45 Football Suspended at UW Do "Bunny" Oakes	ue to won 1-8-1		0-5-0	0-0-0	201			4-2-0	4-2-0	0-0-0
1340	Oakes Totals			3-13-0	0-0-0	2012			1-5-0	3-3-0	0-0-0
1947	Bowden Wyatt	4-5-0		1-4-0	0-0-0	2013			4-2-0	1-5-0	0-0-0
1948	Bowden Wyatt	4-5-0		1-4-0	0-0-0		Christensen Totals		14-16-0	12-18-0	1-1-0
1949	Bowden Wyatt	9-1-0		5-1-0	0-0-0	2014			3-3-0	1-5-0	0-0-0
1950	Bowden Wyatt	10-0-0		5-0-0	1-0-0	201			2-4-0	0-6-0	0-0-0
1951	Bowden Wyatt	7-2-1		4-2-0	0-0-0	2010			6-1-0	2-4-0	0-1-0
1952	Bowden Wyatt	5-4-0		4-1-0	0-0-0	201	7 Craig Bohl	8-5-0	5-2-0	2-3-0	1-0-0
	Wyatt Totals	39-17-1		20-12-0	1-0-0	2018			3-3-0	3-3-0	0-0-0
1953	Phil Dickens	5-4-1	4-0-0	1-4-1	0-0-0	2019			6-0-0	1-5-0	1-0-0
1954	Phil Dickens	6-4-0		4-1-0	0-0-0	2020			1-1-0	1-2-0	0-1-0
1955	Phil Dickens	8-3-0		4-2-0	1-0-0	202			3-3-0	3-3-0	1-0-0
1956	Phil Dickens	10-0-0		5-0-0	0-0-0	2022			4-2-0	3-3-0	0-1-0
****	Dickens Totals			14-7-1	1-0-0	e e	Bohl Totals		33-19-0	16-34-0	3-3-0
1957	Bob Devaney	4-3-3		2-3-0	0-0-0	ALL	TIME TOTALS			217-376-10	₹
1958	Bob Devaney	8-3-0	3-1-0	4-2-0	1-0-0		126 Seasons	(.485)	(.613)	(.368)	(.455)
	the first of the second										1 30

THE COWBOYS





FADEN BARNET

OFFENSIVE TACKLE
6-5, 305, SOPHOMORE
JUSTIN, TEXAS
(NORTHWEST)



UW This Season: An experienced offensive lineman, Barnett came out of spring practice at the top of the depth chart at right tackles.

2022: Barnett played in 12 games last season for the Cowboys along the offensive line. He helped pave the way for a 1,000 yard rusher. The Cowboy offense ranked third in the conference rushing for 181.4 yards per game. The Wyoming offensive line ranked third in the conference and No. 30 in the nation allowing 1.46 sacks per game.


2021: Barnett redshirted during his first season.

High School: Caden Barnett was ranked as a three-star recruit by 247 Sports. He was part of a Northwest High team that reached the First Round of the Texas Conference 5A D1 State Playoffs and posted a 7-4 overall record and a 5-2 district record. He earned First Team All-District Class 5A Division II for District 4-5A as a junior in 2019. Barnett played offensive tackle and defensive end in high school. He played for head coach Bill Poe at Northwest High. Barnett was also recruited by Air Force, Colorado State, UConn and Louisiana-Monroe.

Personal: He is majoring in American Studies at UW.

CADEN BARNETT GAREER STATISTICS

Games Played: 12 in 2022 Games Started: None







DEFENSIVE TACKLE 6-4, 287, JUNIOR CASPER, WYO. (NATRONA COUNTY)



UW This Season: A veteran on the defensive line, Bertagnole is at the top of the depth chart at defensive tackle. He was named to the First Team Preseason All-MW team by Athlon Sports.

2022: Bertagnole has started 21 of 30 career games at defensive tackle as a Cowboy entering his junior season. He recorded 51 total tackles, 5.5 sacks and 7.5 tackles for loss in 11 games during the 2022 season. He was forced to miss the Boise State and Fresno State games late in the season due to injury, but returned for the Arizona Bowl. Bertagnole was also credited with four quarterback hurries and he forced two fumbles. A very disruptive force in the middle of the Cowboy defense, Bertagnole earned Second Team All-Conference honors from Phil Steele in 2022. He recorded a career-high nine tackles against Utah State last season. He also recorded a career-high 2.5 sacks in a contest against Colorado State on Nov. 12.

2021: Bertagnole was once again one of the key players in the middle of the Cowboy defense. He appeared in all 13 contests for the Cowboys. He finished the season with 38 total tackles with 20 solo stops and 18 assisted tackles. He recorded 3.5 tackles for loss and was credited with a half sack. He also forced and recovered a fumble. He tied a career-high with eight solo tackles for the Pokes against Air Force. He recorded four tackles in contests against Fresno State, New



Mexico, San Jose State and Colorado State. He recorded three tackles in each of the final three games of the season. He had tackles for loss against Montana State and Kent State and half tackles for loss against San Jose State, Colorado State and Boise State. He was named Academic All-MW.

2020: Bertagnole appeared in six games with four starts on the season. He finished fourth on the team 31 total tackles, the most by a defensive lineman. He added 10 solo stops and 21 assisted tackles. He ranked second on the Cowboys last season with 6.5 tackles for loss. He also ranked second on the team with 2.5 sacks. He also recovered one fumble on the season. He recorded a career-high eight tackles for the Cowboys at Colorado State. He recorded three tackles and his first career sack in the opener at Nevada. Against Hawai'l, he recorded seven tackles with 2.5 tackles for loss and 1.5 tackles for loss. In the finale against Boise State, he recorded four tackles and two tackles for loss.

2019: Bertanole redshirted during his first season with the program.

High School: Graduate of Natrona High School. he played for head coach Steve Harshman. He was a First Team All selection at both wide receiver and on the defensive line for the Mustangs. He led his team to a state championship as a senior, as he blocked two kicks in the state championship game. He played in three-straight state championship games for Natrona. He was named to the Casper Star Tribune Super 25 Team.

Personal: He is majoring in american studies at UW.

SINGLE-GAME CAREER HIGHS

Solo: 5 at BYU, 2022
Assisted: 8 (Colorado Stat

Assisted: 8 (Colorado State, 2020)
Total tackles: 9 vs. Utah State, 2022

Tackle For Loss: 2.5 last vs. Colorado State 2022

Sacks: 2.5 vs. Colorado State, 2022

JORDAN BERTAGNOLE CAREER STATISTICS

	_				SACKS/	TFL/		FR/		INT/
YEAR	G	UT	AT	TT	YDS	YDS	FF	YDS	PBU	YDS
2020	6	10	21	31	2.5/16	6.5/24	0	1/0	0	0/0
2021	13	20	18	38	0.5/1	3.5/11	1	1/0	0	0/0
2022	11	25	26	51	5.5/57	7.5/59	2	0/0	0	0/0
Totals	30	55	65	120	8.5/74	17.5/94	3	1/0	0	0/0



AF-X-BROWN

WIDE RECEIVER 6-4, 198, JUNIOR SPRING, TEXAS (KLEIN COLLINS)



UW This Season: An experienced wide receiver, Brown finished the spring at the top spot on the depth chart at X Receiver.

2022: Brown appeared in 12 games for the Pokes with nine starts. He finished the season with six catches for 69 yards and one touchdown. He had a career-high three catches in the Barstool Sports Arizona Bowl. He had one catch for a careerhigh 32 yards for a touchdown against Colorado State, a score that proved to be the game winner for the Brown and Gold.

2021: Brown added depth to the wide receiver group playing in nine games missing the last four of the seasons with an injury. He hauled in three catches on the season for 33 yards with a long of 19 yards. His longest catch of the season came against Air Force.

2020: Appeared in four games for the Cowboys, but did not record any statistics.

2019: Brown appeared in two games for the Cowboys maintaining his redshirt status. He appeared against Boise State and in the Nova Home Loans Arizona Bowl against Georgia State. He did not record any statistics for the season.

High School: Alex Brown is rated as a three-star recruit by both Rivals and 247 Sports. Brown helped lead Klein Collins High to a 10-2 overall record and a 7-1 record in the 6A Region II District 15 standings to capture the District Championship. Klein Collins advanced to the second round of the 2018 Texas 6A Division 2 State Playoffs. The Tigers defeated Eisenhower High by a score of 30-6 in the first round game played in Houston. In the second round, Klein Collins took Vandegrift High to double overtime before losing by a score of 28-21 in a game played in Austin, Texas. In the first round game, Brown caught two passes for an amazing 122 yards, including a 76-yard touchdown reception. He averaged 61.0 yards per reception in the game. Brown earned Academic All-District 15-6A his senior season. He played for head football coach Adrian Mitchell. Brown was also recruited by Air Force, South Personal: He is majoring in American Studies at UW.

SINGLE-GAME


CAREER HIGHS

Receiving Yards: 32 vs. Colorado State, 2022

Catches: 3 vs. Ohio, 2022

Longest Reception: 32 vs. Colorado State, 2022

Touchdowns: 1 vs. Colorado State, 2022 game played in Houston. In the second round, Klein Collins took Vandegrift High



for head football coach Adrian Mitchell. Brown was also recruited by Air Force, Southern Miss, Tulane and Columbia and Yale from the Ivy League.

		BRU	<u>IWN G</u>	<u>akee</u>	K STAT		<u>158</u>					
	RECEIVING											
YEAR	G	REC	YARDS	AVG	GAME	TDS	LONG					
2019	3	0	0	0.0	0.0	0	0					
2020	3	0	0.0	0.0	0.0	0	0					
2021	9	3	33	11.0	3.7	0	19					
2022	12	6	69	11.8	5.8	1	32					
Totals	27	9	102	11.3	3.8	1	32					





WROOK-BROWN

NICKEL 5-11, 186, SOPHOMORE SALADO, TEXAS (SALADO)



UW This Season: Brown had a strong spring and sits at the top of the depth chart at the nickel back position.

2022: Brown appeared in 13 games for the Cowboys with seven starts. He finished the season with 37 total tackles with 24 solo stops and 13 assisted tackles. He also recorded 1.5 tackles for loss. He recorded a career-high 10 tackles for the Pokes against New Mexico. He had six tackles for the Cowboys against Ohio in the Barstool Sports Arizona Bowl. He recorded five tackles in his debut against Illinois in the season opener. He earned academic All-Mountain West honors.

2021: Redshirted during his first season with the program.

High School: Wrook Brown was named the 2020 MVP of Texas District 9 of Class 4A Division II. Brown played running back and safety at Salado High School. He helped lead Salado to an 11-2 record and a perfect 5-0 district record as a senior. Salado advanced to the Regional Finals (Third Round) of the Texas Conference 4A D2 State Playoffs before losing to Carthage. Carthage advanced to the State Championship Game. He ran track at Salado High, where he posted a personal best 49.7 seconds in his leg of the 4 x 400 meter relay team. Brown also played baseball in high school.



He played for head football coach Alan Haire. Brown was also recruited by Louisiana-Monroe.

Personal: He is majoring in communications at UW.

SINGLE-GAME CAREER HIGHS

Solo: 7 at New Mexico, 2022 Assisted: 4 at Illinois, 2022 Total tackles: 10 at New Mexico, 2022 Tackle For Loss: 1.0 vs. Ohio, 2022

	W <u>R</u>	00	<u>K </u>	BR		<u>'N Ga</u>	REE	\mathbb{R}^{8}	TAT	<u>ISTI</u>	<u>CS</u>
	YEAR	G	UT	AT	TT	SACKS/ YDS	TFL/ YDS	FF	FR/ YDS	PBU	INT/ YDS
- 1	2022 Totals	13 13		13 13		0.0/0	1.5/5 1.5/5	0	0/0	3 3	0/0





QUARTERBACK 6-1, 210, JUNIOR LEHI, UTAH (UTAH)



UW This Season: Clemons will once again provide depth at the quarterback position for the Cowboys this season.

2022: Clemons appeared in five games with one start. He was 7-of-111 passing for 90 yards and a touchdown leading the Cowboys to a win against Colorado State. He also rushed five times for 32 yards in the contest. In his first start against Boise State, he rushed for 26 yards. He had two rushes for 10 yards in the Barstool Sports Arizona Bowl.

2021: Clemens added depth to the quarterback position but did not appear in any games.

2020: Clemons spent the season at Utah. He did not play in any games.

High School: He earned Second-team all-state selection at Skyridge HS (Utah). He was a two-time all-region selection, earning first-team honors as a senior. He threw for 2,430 passing yards with 26 TD (137-of-267) and 121 carries for 982 yards (11 TD) as a senior. Skyridge played in the 5A state championship game in 2017 and 2018.

Personal: He is majoring in Kinesiology and Health Promotion at UW.



SINGLE-GAME CAREER HIGHS

Completions: 7 vs. Colorado State, 2022 Attempts: 16 vs. Boise State, 2022 Long Completion: 32 vs. Colorado State, 2022 Rushing Attempts: 7 vs. Boise State, 2022 Rushing Yards: 32 vs. Colorado State

JAYDEN GLEMONS GAREER STATISTICS

			P#	ASSING				
<u>YEAR</u>	G	PASS EFF.	COMP./ ATT.	COMP. %	PASS YARDS	TDS/ INTS.	RUSH YDS.	TOTAL OFF
2022	5	74.1	12-29	41.4	145	1/3	68	213
Totals	5	74.1	12-29	41.4	145	1/3	68	213





WIDE RECEIVER
5-7, 168, JUNIOR
CHICO, CALIF.
(BUTTE CC, CALIF.)



UW This Season: Cooley missed spring practice with an injury but will be back returning punts this fall.

2022: Cooley appeared in three games before a seasonending injury. He returned one kick for 10 yards against Illinois. He earned academic All-Mountain West honors.

2021: Cooley added depth at wide receiver and played special teams appearing in 13 games. He had three tackles on special teams. He also recorded one punt return for nine yards. His punt return came against Colorado State. He had two tackles on special teams against UCONN. He was named Academic All-MW.

Before Wyoming: He played at Butte Community College in California. During his only season at Butte in 2019, he had 26 catches for 229 yards and one touchdown.

High School: Graduate of Pleasant Valley High School. In his senior year at Pleasant Valley, he earned first-team All-Northern Section honors with 14 touchdowns and 960 receiving yards. His father was the coach at PVHS.

Personal: He is majoring in Entrepreneurship at UW.



SINGLE-GAME CAREER HIGHS

Punt Return Yards Yards: 9 (vs. Colorado State, 2021)

<u>GALEB GOOLEY GAREER STATISTICS</u>

			RE	CEIVING			
YEAR	G	REC	YARDS	AVG	GAME	TDS	LONG
2021	13	0	0.0	0.0	0.0	0	0
2022	3	0	0.0	0.0	0.0	0	0
Totals	16	0	0.0	0.0	0.0	0	0





BUCK-GOORS

SAFETY
5-11, 190, SOPHOMORE
LOVELAND, COLO.
(RESURRECTION CHRISTIAN)



UW This Season: Coors had a strong spring and finished second on the depth chart at the free safety position.

2022: Coors missed most of the season with an injury but returned to play in four games. He recorded three total tackles for the cowboys with stops against Hawaii, Fresno State and Ohio. He earned academic All-Mountain West honors.

2021: Coors added depth at the nickel during the season and appeared in three games on special teams. He did not record any statistics during the season.

2020: He did not appear in any games in his first season with the program.

High School: Coors played both quarterback and cornerback at Resurrection Christian High School. He led his team to a 10-3 record as a senior reaching the Semifinals of the State playoffs.

Personal: He is majoring in Statistics and Finance at Wyoming.

SINGLE-GAME CAREER HIGHS

Solo: 1 Last vs. Ohio, 2022 Assisted: 1 vs. Fresno State, 2022 Total tackles: 1 Last vs. Ohio, 2022

BUCK GOORS GAREER STATISTICS

					SACKS/	TFL/		FR/		INT/
YEAR	G	UT	ΑT	TT	YDS	YDS	FF	YDS	PBU	YDS
2021	3	0	0	0	0.0/0	0.0/0	0	0/0	0	0/0
2022	4	2	1	3	0.0/0	0.0/0	0	0/0	0	0/0
Totals	7	2	1	3	0.0/0	0.0/0	0	0/0	0	0/0





FRANK-GRUM

OFFENSIVE TACKLE
6-7, 315, GRADUATE STUDENT
LARAMIE, WYO.
(LARAMIE)



UW This Season: A veteran presence on the offensive line for the Cowboys, Crum will move to left tackle this season. He sits atop the depth chart with 43 games played at UW.

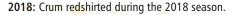
2022: Crum played and started 12 games for the Cowboys. The Wyoming offensive line ranked third in the conference and No. 30 in the nation allowing 1.46 sacks per game. Crum has started 36 of 43 career games at Wyoming. He will move to left tackle in 2023 after starting at right tackle the past four seasons. He has helped pave the way for three 1,000-yard rushing seasons by Cowboy running backs -- Xazavian Valladay (2019 and 2021) and Titus Swen (2022). Crum earned All-Conference honors in 2022 from both Pro Football Focus (Third Team) and Phil Steele (Fourth Team). He was a member of the 2023 Hampshire Honor Society for his academic achievements. He earned academic All-Mountain West honors.

2021: Crum appeared in all 13 games with 13 starts on the offensive line for the Cowboys. He was an Honorable Mention All-MW selection by Pro Football Focus. A veteran on the offensive line he has appeared in 33 career games for the Cowboys. He helped lead for All-MW running back Xazavian Valladay, who ranked No. 3 in the Mountain West in rushing yards per game. He paved the way for All-MW Second Team running back Titus Swen, who earned the honor from Pro Football Focus. He was named Academic All-MW.

2020: Crum appeared and started all six games. He played a key role on the Wyoming offensive line that has the Cowboys ranked No. 2 in the Mountain West and No. 17 in the nation in rushing offense in 2020, averaging 219.5 rushing yards per game. He was a part of a Cowboy offense that rushed for over 280 yards in three of six games this season (281 vs. Hawai'i, 399 at UNLV and 283 at New Mexico). He has helped fuel a Wyoming offense that has totaled over 360 yards in total offense in five of six games this season (361 at Nevada, 393 vs. Hawai'i, 465 at Colorado State, 498 at UNLV and 374 at New Mexico). He helped pave the way for Cowboy running back Xazavian Valladay to lead the MW in rushing in 2020, averaging 110.0 yards per game. Named Academic All-MW.


2019: Crum is coming of a strong redshirt freshman season and adds depth to the offensive line. He appeared in 12 games last season and made five starts. He made his first career start UNLV. He helped pave the way for running back First Team All- MW Xazavian Valladay to record a

1,000-yard rushing season (1,061 yards) in 2019. He was part of a Wyoming offensive line unit that was one of only two Mountain West O-Lines and one of only 24 nationally to be named to the Joe Moore Award Midseason Honor Roll for 2019. He earned academic All-MW honors.



High School: Frank Crum chose to stay home and play for his hometown team, committing to play for the Wyoming Cowboys. The Laramie, Wyo., native earned First Team 4A East All-Conference honors as an offensive linemen his senior season of 2017. Crum helped lead Laramie to the 2017 Class 4A State Playoffs. Class 4A is the largest classification in the state of Wyoming. He also plays basketball for his Laramie High School team. Crum will be the third generation of his family to play for the Cowboys. His father, Gary, was an offensive lineman and letterman for the Cowboys from 1979-81, was a team captain in 1981 and earned All-Western Athletic Conference honors his senior season. Frank's grandfather, Earl, lettered for the Cowboys in 1940. He played for head football coach Clint Reed. The youngest Crum was also recruited by Colorado State and Utah State.

Personal: He is majored in finance at UW and is working towards a Master's in Business Administration.



<u>Frank grum gareer statistics</u>

Games Played: 43 (12 in 2019, 6 in 2020, 13 in 2021, 12 in 2022) Games Started: 36 (5 in 2019, 6 in 2020, 13 in 2021, 12 in 2022)



FULL DEMINISTAN

LINEBACKER
6-4, 228, SOPHOMORE
HILTON HEAD, S.C.
(MICHIGAN STATE)



UW This Season: DeMarzo will once again be in the mix at the linebacker spot for the Cowboys. He finished the spring second on the depth chart at the WILL linebacker position.

2022: DeMarzo appeared in all 13 games for the Cowboys with one start. He finished the season with 24 total tackles with nine solo stops and 15 assisted tackles. He recorded a career-high five tackles for the Cowboys in the season opener at Illinois. He added four stops for the Pokes against Fresno State. He also added one fumble recovery in the contest against Ohio in the Barstool Sports Arizona Bowl. He earned academic All-Mountain West honors.

Before Wyoming: Cole DeMarzo comes to Wyoming from Michigan State University with three years of eligibility remaining. Still a young player, he spent his first year of 2020 as a redshirt and appeared in one game in the 2021 season for the Spartans against Rutgers.

Coming out of high school at Hilton Head High in Hilton Head Island, S.C., DeMarzo was ranked by ESPN.com as the No. 1 ranked linebacker recruit in the state of South Carolina and the No. 17 overall recruit in the state. 247 Sports ranked him as the No. 4 linebacker recruit in South Carolina and the No. 25 overall recruit in the state. He was named to the Class 4A All-State First Team by the South Carolina Football Coaches Association as a senior, and was selected to play in the 2019 South Carolina Shrine Bowl.



DeMarzo earned Academic All-Big Ten honors at the conclusion of the 2021 Fall semester. He was part of a Michigan State team that posted an 11-2 overall record and a 7-2 Big Ten mark to finish third in the East Division. The Spartans concluded the season defeating Pittsburgh by a score of 31-21 in the Chick-fil-A Peach Bowl.

As a freshman in 2020, DeMarzo was named Scout Team Co-Defensive Player of the Week vs. Michigan and was named Scout Team Co-Special Teams Player of the Week vs. Northwestern.

As a high school senior, DeMarzo was credited with 102 total tackles, 8.0 tackles for loss, 3.0 sacks, two interceptions, two forced fumbles, two fumble recoveries and 10 pass breakups. He played for head football coach BJ Payne at Hilton Head High. DeMarzo also played baseball in high school. His parents are Christine and Tony DeMarzo.

Personal: He is majoring in Fiance at UW.

SINGLE-GAME CAREER HIGHS

Solo: 3 at Illinois, 2022 Assisted: 4 at Fresno State, 2022 Total tackles: 5 at Illinois, 2022

<u>G0</u> [LE	DE	MA	\ <u>R</u> 72	CO GA	REE	R S	TAT	ISTI	<u>es</u>
YEAR	G	UT	AT	TT	SACKS/ YDS	TFL/ YDS	FF	FR/ YDS	PBU	INT/ YDS
2022 Totals	13 13	9 9	15 15	24 24	0.0/0	0.5/1	0	1/0 1/0	0	0/0



FULLBACK 6-2, 244, JUNIOR GILLETTE, WYO. (THUNDER BASIN)

UW This Season: Driskill missed most of spring practice with an injury, but will be a key member of the offense at the fullback position next season.

2022: Driskill appeared in all 13 games for the Cowboys with three starts. He caught one pass for one yard in the Barstool Sports Arizona Bowl against Ohio. He was also a key member of special teams with six tackles. He had two tackles against New Mexico and Hawaii.

2021: Driskill appeared in all 13 games for the Cowboys at fullback. He did not record any statistics during the season. He helped lead for All-MW running back Xazavian Valladay, who ranked No. 3 in the Mountain West in rushing yards per game. . He paved the way for All-MW Second Team running back Titus Swen, who earned the honor from Pro Football Focus. He was named Academic All-MW.

2020: He did not appear in any games in his first season with the program.

High School: Caleb Driskill was named to the 2019 Casper Star-Tribune Super 25 team, and was named the Super 25 Wyoming Defensive Player of the Year. He also was selected by the Wyoming Coaches Association to the 2019 Class 4A First Team All-State Team. He is rated as the No. 1 overall recruit in the state of Wyoming by 247 Sports. Driskill led Thunder Basin to its first state championship game appearance in school history in 2019. He is slotted to play fullback for the Wyoming Cowboys. Driskill was the leader of the No. 1 ranked defense in the state in 2019 -- a defense that allowed opponents only 233.8 yards of total offense per game. The Bolts ranked No. 2 in the state in both rushing defense (112.2 yards allowed per game) and passing defense (121.6 yards allowed per game). As a linebacker, he ranked No. 1 in Class 4A as a senior in total tackles (13.2 tackles per game/158 total tackles), and led Class 4A with 69 solo tackles. He added 11.0 tackles for loss, 3.0 sacks, four blocked kicks and scored a safety. In the state championship game, Driskill recorded a game high 15.5 tackles, 1.0 sack and 1.0 tackle for a loss. He played for head football coach Trent Pikula at Thunder Basin High.

Personal: He is majoring in Professional Sales at UW.

GALLEB

YEAR G

2021 13

Totals 26 233.8 yards of total offense per game. The Bolts ranked No. 2 in the state in

GALEB DRISKILL GAREER STATISTICS DUCHING

				MOSITING			
			NET	AVG			AVG
YEAR	G	ATT	YARDS	ATT.	TDS	LONG	GAME
2021	13	0	0	0.0	0	0	0.0
2022	13	0	0	0.0	0	0	0.0
Totals	26	0	0	0.0	0	0	0.0

HECOWBOYS



FREE SAFETY 5-11, 197, JUNIOR WINDSOR, COLO. (WINDSOR)



UW This Season: Ekeler had a strong spring and once again will be a key member of the Cowboy defense at the free safety spot.

2022: Ekeler played in all 13 games for the Cowboys with 10 starts. He finished the season with 67 total tackles. He had 44 solo stops and 23 assisted tackles. He also forced one fumble and recovered one as well. He also added an interception on the season. He recorded a career-high 12 tackles against Boise State, which included eight solo stops for a career best. He had seven tackles against Hawaii and six in the first two games of the season against Illinois and Tulsa. He recorded an interception against Utah State. He earned academic All-Mountain West honors.


2021: Ekeler appeared in 11 games for the Cowboys adding depth at the safety position and was a valuable member of special teams. He finished the season with six tackles with five solo stops and one assisted tackle. He had tackles against Ball State, New Mexico, Sn Jose State, Colorado State, Boise State and Kent State. He was named Academic All-MW.

2020: Ekeler appeared in two games for the Cowboys recording one tackle. He recorded his tackle against Colorado State.

High School: Wyett Ekeler was an outstanding all-around football player at Windsor High School in Windsor, Colo. He was named the 4A Northern Colorado Offensive Player of the Year, and earned First Team All-Northern Colorado honors in 2019. Ekeler is projected to play nickel back at the collegiate level for the Wyoming Cowboys rushed for 1,435 yards on 146 carries to average 9.8 Ekeler averaged 159.4 rushing yards per game, recorder rushing games and scored 22 rushing touchdowns. In yards and kickoff returns, he accounted for 1,674 all-p 2019, averaging 186.0 yards per game. For his care 2,142 yards, with 10 100-yard rushing games and 26 Windsor Wizards High star Zach Watts at Wyoming. Eaton, Colo. High School standout and current Los Ang Personal: He is majoring in Entrepreneurship at UW.

SINGLE-GAME
CAREER HIGHS

Solo: 8 vs. Boise State, 2022
Assisted: 4 vs. Boise State, 2022
Total tackles: 12 vs. Boise State, 2022
Interceptions: 1 vs. Utah State, 2022 back at the collegiate level for the Wyoming Cowboys. As a senior, he rushed for 1,435 yards on 146 carries to average 9.8 yards per carry. Ekeler averaged 159.4 rushing yards per game, recorded seven 100-yard rushing games and scored 22 rushing touchdowns. Including receiving yards and kickoff returns, he accounted for 1,674 all-purpose yards in 2019, averaging 186.0 yards per game. For his career, he rushed for



2,142 yards, with 10 100-yard rushing games and 26 rushing touchdowns, while amassing 2,499 all-purpose yards. Ekeler will join former Windsor Wizards High star Zach Watts at Wyoming. Ekeler played for head football coach Chris Jones. He is the younger brother of former Eaton, Colo. High School standout and current Los Angeles Chargers running back Austin Ekeler.

WY		忙	EK	<u> </u>	er G/	ARE	<u>ZR</u>	STA		<u>ICS</u>
YEAR	G	UT	ΑT	TT	SACKS/ YDS	TFL/ YDS	FF	FR/ YDS	PBU	INT/ YDS
2020	2	1	0	1	0.0/0	0.0/0	0	0/0	0	0/0
2021	11	5	1	6	0.0/0	0.0/0	0	0/0	0	0/0
2022	13	44	23	67	0.0/0	1.0/1	1	1/0	0	1/-2
Totals	26	50	24	74	0.0/0	1.0/1	1	1/0	0	1/-2



RAPESAWAZ

PUNTER
6-1, 197, JUNIOR
CACHE, OKLA.
(CACHE)

57

UW This Season: Fawaz is an experienced player that will provide depth on special teams


2022: He did not appear in any games for the Cowboys.

2021: Fawaz took over the punting duties for the Pokes this season. He ws named MW Freshman of the Week twice during the season. He punted the ball 58 times on the season averaging 42.5 yards per punt. He recorded 17 kicks of over 50 yards on the season He had 24 punts inside the 20-yard line. He averaged 49.3 yards per kick against Colorado State for a season best. He had a long punt of 76 yards against Air Force. He recorded five punts inside the 20-yard line in the opener against Montana State. He was named Academic All-MW.

2020: Fawaz did not appear in any games in his first season with the program.

High School: He played at Cache High School. Led his team to a 8-4 record and a trip to the State Quarterfinals. He averaged nearly 48 yards per punt as a senior.

Personal: He is majoring in Entrepreneurship at Wyoming.



SINGLE-GAME CAREER HIGHS

Punts: 7 (at Boise State, 2021) Yards per Punt: 49.3 (vs. Colorado State, 2021)

	RALPH	FAWAZ	CAREER	STATISTICS
--	-------	-------	--------	-------------------

YEAR	PUNTS	YARDS	AVG	LONG	FC	i20	50+
2021	58	2466	42.3	76	18	24	17
	58	2466	42.3	76	18	24	17





WIDE RECEIVER 6-3, 208, GRADUATE STUDENT AURORA, COLO. (GRANDVIEW)



UW This Season: Gentry returned to the Cowboys this spring and will bring great depth and experience to the wide receiver group this season.

2022: Gentry missed the entire season with an injury.


2021: Gentry missed the entire season with an injury.

2020: Gentry appeared in three games for the Cowboys missing most of the season with an injury. He grabbed two passes for 28 yards and one touchdown. Both his receptions came against Nevada including a 22-yard touchdown pass late in the contest.

2019: Gentry was a mainstay in the wide receiver rotation. He played in all 13 games for the Cowboys and started two contests. For the season, Gentry recorded six catches for 130 yards. He led the team averaging 21.7 yards per catch. He recorded a career-high two catches against Utah State. He grabbed a career long 45-yard pass against San Diego State and had a 44-yard catch against Texas State.

2018: Gentry appeared in 10 games in his first season with the program, but did not record any statistics.

High School: Gunner Gentry is listed as a three-star recruit and the No. 11 recruit in the state of Colorado according to 247 Sports. He was named to the 2017 CHSAA 5A All-State First Team. He helped lead Grandview to the CHSAA 5A State semifinals his senior season. Grandview defeated No. 1 seed Valor Christian in the quarterfinals before losing to eventual state champion Pomona in the semis. During his career at Grandview High School, Gentry amassed 81 catches for 1,314 yards and 19 touchdowns. During his junior season, Gentry averaged 17.9 yards per catch, totaling 823 receiving yards and 10 touchdowns en route to 5A All-State Second Team honors. He was also named to the 2016 All-Mount Massive First Team by the Aurora Sentinel. Gentry had a number of big games during his junior year, including a nine-catch, 119-yard effort in a 50-49 win against Murrieta Valley of California. In a 55-0 win vs. Boulder that season, Gentry caught four passes for 120 yards, all touchdowns. Gentry helped Grandview to a 10-3



overall record and captured the Mt. Massive Conference title with a 5-0 conference mark. Class 5A is the largest classification in Colorado. The Wolves were 10-2 in 2016, advancing to the CHSAA 5A state quarterfinal. Gentry played for coach John Schultz at Grandview. Gentry also plays basketball at Grandview. He is the younger brother of former Wyoming Cowboy and current Chicago Bears wide receiver Tanner Gentry.

Personal: He is majoring in Communication at UW.

SINGLE-GAME CAREER HIGHS

Receptions: 2 three times (last Nevada, 2020) Yards: 45 (San Diego State 2019)

Long reception: 45 (San Diego State 2019) Touchdowns: 1 (Nevada, 2020)

<u>u</u>		<u>ek u</u>					到III 配	9
			R	RECEIVIN	G			
YEAR	G	REC	YARDS	AVG	GAME	TDS	LONG	
2018	10	0	0	0.0	0.0	0	0	

2019 130 21.7 5.7 45 2020 158 19.8 Totals



FASTON-GIBBS

LINEBACKER
6-2, 235, JUNIOR
TEMECULA, CALIF.
(TEMECULA VALLEY)



UW This Season: Gibbs is one of the nation's top linebackers and will be one of the featured players on the Cowboy defense this season.

2022: Gibbs appeared in 13 games with 12 starts on the season. Gibbs not only ranked No. 3 in the conference and 22nd nationally in tackles last season, at 9.3 tackles per game, but he recorded the first 100-tackle season of his career, with 121. He became only the 61st Cowboy in the 126-year history of Cowboy Football to record 100 tackles in a single season. Gibbs' 121 tackles ties him for the 18th best single-season tackle total in school history with former UW linebackers Bruce Mowry (1983) and Jim Talich (1997). Gibbs posted double figures in tackles in six games during the 2022 season. Gibbs was named to the First Team All-Mountain West team in voting by MW head coaches and media and was selected First Team All-MW by Phil Steele. He tied a career-high with 13 tackles against New Mexico and Colorado State. He finished the season with six games with 10 or more tackles including 10 or more in the final four games of the season. He also forced one fumble on the season and added three sacks.

2021: A steady member of the Cowboys, Gibbs started and played in all 13 games last season. He ranked second on the team in tackles with 90 on the season making him the Pokes leading returning tackler. Gibbs earned Honorable Mention All-MW honors by Pro Football Focus. He recorded 51 solo stops for the season and had 39 assisted tackles. He tied for second on the team with seven tackles for loss and finished the season with two sacks. He ranked third on the



Pokes with four pass breakups. He also forced on fumble on the season. He recorded double-digit tackles in five games during the season. He had a season best 12 stops with two tackles for loss including a sack against Boise State. The two tackles for loss were a career-high He had 11 tackles in contests against New Mexico, Colorado State and Kent State. He also added 10 tackles against Northern Illinois.

2020: Gibbs finished the season third on the team in tackles last season with 42. He had 21 solo stops and 21 assisted tackles. He also added 2.5 tackles for loss. He played in all six games with one start. He recorded a career-high 13 tackles for the Pokes in the season finale against Boise State. He also added double-digit tackles in the contest against New Mexico finishing the season with back-to-back double-digit tackle games. He also added eight tackles for the Cowboys in the Colorado State game.

2019: Gibbs appeared in one contest and maintained his redshirt freshman status. He did not record any stats for the season.

High School: Easton Gibbs played linebacker, safety and quarterback for Temecula Valley High School in Temecula, Calif. He was rated by Rivals and 247 Sports as a two-star recruit. His senior season he was credited with 45 tackles, 2.0 tackles for loss and two interceptions that he returned for 29 yards, while passing for 1,619 yards, rushing for 734 yards and accounting for 2,353 yards of total offense. Gibbs completed 119 of 202 (.589) pass attempts and threw 24 TD passes as a senior. He averaged 6.4 yards per rush and scored nine rushing touchdowns. Gibbs averaged 235.3 yards of total offense per game. He helped lead Temecula Valley to the quarterfinals of the CIF Southern Section playoffs for Division 8, defeating Woodbridge, 42-17, in the first round before losing to Santa Ana, 21-19, in the quarterfinals. His junior season, he made 89 tackles, averaging 9.9 tackles per game. He added 1.0 tackle for loss, two interceptions that he returned for 35 yards, forced two fumbles and recovered two fumbles. His junior season, he returned 10 kickoffs for 204 yards and returned five punts for 19 yards. Gibbs played for head coach Bert Esposito. He was also recruited by Utah State and UC Davis.

Personal: He is majoring in Finance at UW.

SINGLE-GAME CAREER HIGHS

Solo: 8 last vs. Northern Colorado, 2022 Assisted: 10 vs. Colorado State, 2022 Total tackles: 13 last vs. Colorado State, 2022 Tackles for Loss: 2 last vs. Colorado State, 2022

Sacks: 1 last vs. Ohio, 2022

EA	ST	<u> </u>	<u>e</u> I	BB	s ca	REE	R S	TAT		<u>es</u>
YEAR	G	UT	AT	TT	SACKS/ YDS	TFL/ YDS	FF	FR/ YDS	PBU	INT/ YDS
2019	1	0	0	0	0.0/0	0.0/0	0	0/0	0	0/0
2020	6	21	21	42	0.0/0	2.5/6	0	0/0	0	0/0
2021	13	51	39	90	2.0/21	7.0/32	1	0/0	4	0/0
2022	13	64	57	121	3.0/8	9.0/29	1	1/0	1	0/0
Totals	33	136	117	253	5.0/29	18.6/67	2	1/0	5	0/0



COLLECTION OF THE COLLECTION O

DEFENSIVE TACKLE 6-4, 290, SENIOR HUDSON, WISC. (HUDSON) 0

UW This Season: Godbout is ready for another stellar season and is one of the league's top interior defensive linemen.

2022: Godbout appeared in and started seven games last season missing time with an injury. Godbout entered the 2022 season as a leading All-Conference candidate and the leader of the UW defensive line as he had earned Honorable Mention All-Mountain West honors in 2021 from Mountain West head coaches and media. Godbout was outstanding in the first six games of the '22 campaign, recording 32 tackles, 11 quarterback hurries, 4.5 tackles for loss and one pass breakup. He suffered a foot injury against San Jose State that forced him to miss the final six regular-season games, before returning for the Arizona Bowl where he started and recorded his 33rd tackle of the season. He recorded a season-high nine tackles against Air Force. He recorded seven tackles against Illinois and BYU. He recorded a career-high 2.5 tackles for loss against BYU.

2021: A veteran presence in the middle for the Cowboys, Godbout appeared in and started all 13 games for the Cowboys. He was an Honorable Mention All-Mountain West selection by the Coaches and Media. He also earned All-MW Second Team honors by Pro Football Focus He ranked third on the team with 70

tackles for the season. He was also tied for second on the team with seven tackles for loss and led the team with five sacks. He also recorded five pass breakups on the season. He averaged 6.25 tackles per game during conference play to rank second amongst defensive lineman in the conference. He recorded a career-high 10 tackles in the Famous Idaho Potato Bowl against Kent State. He recorded a career-high 15 tackles for loss against Colorado State. He recorded eight tackles in a contest against San Jose State. He had seven tackles against air Force, Colorado State and Boise State. He recorded at least six tackles in eight of the final nine games of the season.

2020: Godbout appeared in five games with five starts. He ranked fifth on the team with 30 tackles with 13 solo stops and 17 assisted tackles. He also added four tackles for loss on the campaign with one sack. He recorded a career-best eight tackles in the finale against Boise State. He recorded five tackles along with two tackles for loss in the season opener against Nevada. He recorded seven tackles against Hawai'i in the home opener with a sack and added six tackles against Colorado State.

2019: Godbout had a great first season with the Brown and Gold. He appeared in all 13 games with five starts. He finished the campaign with 34 total tackles with 20 solo stops and 14 assisted tackles. Godbout also added six tackles for loss and two sacks. He had a career-high five tackles twice doing so against New Mexico and Colorado State. Godbout also added four tackles in at a contest at San Diego State. He recorded sacks at Texas State and against New Mexico.

2018: Godbout redshirted during the 2018 season.

High School: Cole Godbout was a Wisconsin Football Coaches Association All-State selection at defensive end in 2017 and received All-State honorable mention honors in 2016. He received All-Region honors in 2016 and 2017. Before the 2017 season, Godbout was ranked in the top 50 senior football players in the state of Wisconsin according to Rivals.com. During his senior year, Godbout accumulated 79 tackles, with 19 tackles for loss and 13 sacks. He scored two defensive touchdowns, one on a fumble and another on a blocked kick. He posted double-digit tackle totals in the first two games of the season, also racking up an impressive 7.0 tackles for loss and 5.0 sacks over the two-game stretch. Godbout had four games of multiple sacks in 2017, including two contests with 3.0 sacks. In 2016, Godbout had 91 tackles, including 24.0 tackles for loss and 7.0 sacks. In a 35-14 win at Superior in 2016, Godbout amassed 13 tackles, 5.0 tackles for loss and 4.0 sacks. He posted four consecutive games of multiple tackles for loss to start his junior year, eventually posting five games that season with at least 3.0 tackles for loss. Godbout helped Hudson to an 8-3 record in 2016 and 7-3 record in 2017. Godbout also is one of the top heavyweight wrestlers in the state of Wisconsin. He drew recruiting interest from Minnesota and Wisconsin.

Personal: He is majoring in Marketing at UW.



Solo: 8 (Kent State, 2021) Assisted: 5 (Boise State, 2021) Total tackles: 10 (Kent State, 2021)

Tackles for Loss: 2.0 Twice (Last vs. Kent State, 2021)

Sacks: 1.5 (Colorado State, 2021)

	니크				<u>tt Ga</u>	REER	<u> S</u>	TATI		<u>CS</u>
YEAR	G	UT	ΑT	TT	SACKS/ YDS	TFL/ YDS	FF	FR/ YDS	PBU	INT/ YDS
2019	13	20	14	34	2.0/11	6.0/16	0	0/0	1	0/0
2020	5	13	17	30	1.0/9	4.0/15	0	0/0	0	0/0
2021	13	39	31	70	5.0/26	7.0/31	0	0/0	5	0/0
2022	7	18	15	33	0.0/0	4.5/7	0	0/0	1	0/0
Totals	38	90	77	167	8.0/46	21.5/69	0	0/0	7	0/0





JUHN-MICHAIAF CYAFFANISURC

TIGHT END 6-5, 243, SOPHOMORE LEAWOOD, KAN. (ROCKHURST)




UW This Season: A talented tight end, Gyllenborg will make an impact for the Cowboy offense sitting second on the depth chart at tight end.

2022: Gyllenborg appeared in 12 games for the Cowboys. He finished the season with three catches for 21 yards. His three catches for 21 yards came in a contest against Fresno State in the regular season finale. He earned academic All-Mountain West honors.

2021: Redshirted for the Cowboys in his first season with the program.

High School: John Michael Gyllenborg was rated as a three-star rated recruit by 247 Sports. 247 Sports also ranked Gyllenborg as the No. 27 overall recruit in the state of Missouri, where Rockhurst High School is located. Gyllenborg helped lead Rockhurst to the 6A District Playoffs in 2020. He earned Academic All-State honors from the Missouri Football Coaches Association as a senior. Gyllenborg only played football his senior season at Rockhurst High. Also an outstanding basketball player, he earned Class 5 District 14 All-District honors in basketball as a junior, averaging 9.3 points and 6.5 rebounds per game. He played for head



football coach Kelly Donohoe in 2020. He also received an offer to play football from Columbia University of the Ivy League.

Personal: He is majoring in Finance at UW.

SINGLE-GAME CAREER HIGHS

Receptions: 3 vs. Fresno State, 2022 Yards: 21 vs. Fresno State, 2022 Long reception: 10 vs. Fresno State, 2022

JOHN MIGHAEL GYLLENBORG GAREER STATISTICS

			R	ECEIVING	;		
YEAR	G	REC	YARDS	AVG	GAME	TDS	LONG
2022	12	3	21	7.0	1.8	0	10
Totals	12	3	21	7.0	1.8	0	10





CORNERBACK 6-2, 182, GRADUATE STUDENT DENVER, COLO. (WISCONSIN)



UW This Season: Harrell missed spring practice with an injury but will be in the mix at the cornerback position once again this season earning the top spot on the depth chart.

2022: Harrell appeared in 12 games for the Cowboys with five starts on the season. He finished the campaign with 19 tackles with 13 solo stops and six assisted tackles. He recorded a career-high three tackles against Tulsa and Colorado State. He recorded an interception for the Pokes against Boise State and finished the season with two pass breakups. He was a member of the 2023 Hampshire Honor Society for his academic achievements. He earned academic All-Mountain West honors.

Before Wyoming: Deron Harrell joins the Wyoming Football program from the University of Wisconsin where he played in 22 career games and started nine. He has one year of eligibility remaining.

Harrell's transfer to Wyoming brings him back home to the Front Range. A native of Denver, Colo., he played his high school football at East High School in Denver.

Harrell didn't play in any games during the 2021 season due to an injury, but he was a three-year letterman at Wisconsin. Harrell was credited with 26 total tackles and eight pass breakups during his time as a Badger. He completed his bachelor's degree in life sciences communication in May of 2020 and is pursuing a master's degree in educational leadership and policy analysis.

Among his best games in 2020 were: three tackles against Minnesota, two tackles vs. Indiana and two tackles and two pass breakups vs. Wake Forest in Wisconsin's 42-28 win in the Duke's Mayo Bowl. In the 2019 season, Harrell was credited with a career high four tackles and broke up one pass vs. Northwestern. He had three tackles and a pass breakup vs. Michigan and recorded a career high two pass breakups in a non-conference game against Kent State. As a redshirt freshman in 2018, Harrell made three tackles in his first career start vs. Iowa. He had three tackles vs. Michigan, and had two tackles in games vs. Nebraska and Penn State.

Coming out of high school, Harrell was rated as a three-star recruit by ESPN. In high school, Harrell was a quarterback and defensive back at Denver East. He was named the Denver Prep League Offensive MVP and earned First Team All-Conference honors as both a quarterback and defensive back. He passed for 1,347 yards and 17 touchdowns, while rushing for 330 yards and intercepting four passes as a defensive back. Harrell was a two-year captain and three-year team MVP. He also started four years in basketball and helped lead Denver East to a 5A State Championship in basketball his senior season.

Harrell's parents are Lani and Damian Harrell. His father played his college football at Florida State as a wide receiver and is a member of Arena Football League Hall of Fame, setting career records for receptions (1,164), receiving yards (15,134), and touchdown receptions (357). The senior Harrell was a two-time Arena League Offensive MVP (2005, 2006) and was named one of the 10 best players in league history in 2012.

Personal: He is majoring in Education at UW.

SINGLE-GAME CAREER HIGHS

Solo: 3 vs. Tulsa, 2022 Assisted: 1 last vs. Fresno State

Total tackles: 3 last vs. Colorado State, 2022 Interception: 1 vs. Colorado State, 2022

DERON HARRELL GAREER STATISTICS												
YEAR	G	UT	AT	TT	SACKS/ YDS	TFL/ YDS	FF	FR/ YDS	PBU	INT/ YDS		
2022 Totals	11 11		6	19 19	0.0/0	0.0/0	0	1/11 1/11	2	1/0 1/0		





DEVONNE HABISTS

DEFENSIVE END 6-4, 230, JUNIOR BIG LAKE, MINN. (BIG LAKE)



UW This Season: Harris had a strong spring and is one of the top defensive ends in the conference. He finished at the top of the depth chart at one of the defensive end spots.

2022: Harris appeared in and started all 13 games. Harris led Wyoming in sacks (8.0) and was second in tackles for loss (13.0) as a sophomore. He ranked No. 8 in the Mountain West and No. 46 in the FBS in sacks, averaging 0.62 per game. In MW conference games only, Harris ranked No. 3 in tackles for loss (1.38 per game) and ranked No. 4 in sacks (0.88 per game). His season high in sacks was 3.0 versus Utah State, which tied for the fourth best single-game performance in the MW in 2022. For the season, he also had six quarterback hurries, one pass breakup and one fumble return, which he returned for 44 yards vs. Boise State. He was the sack leader of a Wyoming defensive unit that ranked No. 2 in the Mountain West and No. 21 in the nation in sacks, averaging 2.85 per game. Harris received All-Conference recognition from Phil Steele (Fourth Team) and Mountain West head coaches and media (Honorable Mention) as a sophomore.

2021: Harris appeared in 11 games for the cowboys bring great depth to the defensive end position. He finished the season with four tackles and one pass breakup. He recorded two tackles or the Cowboys against Fresno State. He also added tackles against San Jose State and Utah State.

2020: Harris appeared in five games for the Cowboys. He added nine total tackles for the season with five solo tackles and four assisted tackles. He also added one tackle for loss. He recorded a career-high five tackles in the regular season finale against Boise State. He also added a tackle for loss in the game. Harris added two tackles for the Pokes against New Mexico.

2019: Harris appeared in one game for the Cowboys last season maintaining his redshirt status. He appeared in the Nova Home Loans Arizona Bowl against Georgia State.

High School: DeVonne Harris played both defensive end and tight end for Big Lake High School in Big Lake, Minn. He was ranked as the No. 12 recruit in the state of Minnesota by 247 Sports.

Harris earned Associated Press Third Team All-State honors as a defensive end his senior year. He was selected to and played for the North All-Stars as a defensive end in the 2018 Minnesota High School All-Star Game on Dec. 15, 2018. Harris is rated as a three-star recruit by 247 Sports and a two-star recruit by Rivals. Big Lake High posted a 6-7 overall record and a 3-5 conference record in the North Central - White League, He is also an outstanding basketball player. Harris played for Big Lake football coach Steven Girard. He was also recruited by Minnesota and North Dakota State.

Personal: He is majoring in American Studies at UW.



Solo: 5 vs. Utah State, 2022 Assisted: 5 vs. Boise State, 2022 Total tackles: 9 vs. Boise State, 2022 Tackles for Loss: 3.0 at Hawaii, 2022 Sacks: 3 vs. Utah State, 2022



	<mark>//</mark>	<u>NIN</u>	<u> </u>			GARE		<u>811/2</u>		TIG
					SACKS/	TFL/		FR/		INT/
YEAR	G	UT	AT	TT	YDS	YDS	FF	YDS	PBU	YDS
						0/0/0	0	0/0	0	0/0

2020 0.0/01.0/1 0/0 0/0 2021 11 0.0/0 0.0/00 0/0 0/0 1/44 2022 8.0/40 13.0/54 37 1/44 8.0/40 14.0/55



SHRASTIAN TARSII

DEFENSIVE END 6-3, 242, SOPHOMORE SCOTTSBLUFF, NEB. (SCOTTSBLUFF) 5

UW This Season: Harsh will be in the mix at defensive end this season after returning from an injury.

2022: Harsh missed the season with an injury.

2021: Harsh appeared in all 13 games for the Cowboys as a reserve defensive end and a valuable member of special teams. He finished the season with seven tackles with five solo stops and two assisted tackles. He had two tackles in contests against San Jose State and Kent State. He also added tackles against Colorado State, Utah State and at UCONN.

2020: Harsh did not appear in any games in his first season with the program.

High School: Harsh accumulated 2,674 yards of total offense his senior year, including 1,797 rushing yards and 877 passing yards in leading the Bearcats to the Class B state finals before falling to Omaha Skutt in the championship game. His three years playing football at Scottsbluff, Harsh tallied 4,651 yards of total offense while rushing for over 2,674 yards on the ground. Harsh played at Scottsbluff High School.

Personal: He is majoring in American Studies at UW.



SINGLE-GAME CAREER HIGHS

Solo: 2 (Kent State, 2021) Assisted: 2 (San Jose State, 2021) Total tackles: 2 Twice (Kent State, 2021)

SEBASTIAN HARSH GAREER STATISTIGS

YEAR	G	UT	ΑT	TT	SACKS/ YDS	TFL/ YDS	FF	FR/ YDS	PBU	INT/ YDS
2021	13	5	2	7	00.0/0	0.0/0	0	0/0	0	0/0
Totals	13	5	2	7	0.0/0	0.0/1	0	0/0	0	0/0





JAKORFY-HAWKING

CORNERBACK 5-11, 187, SENIOR MONTGOMERY, ALA. (OLE MISS)



UW This Season: Hawkins missed spring practice and will be in the mix again this season as a experienced cornerback.

2022: Hawkins appeared in 12 games with nine starts. He finished the season with 30 tackles with 23 solo stops and seven assisted tackles. He also added one interception on the season and recorded eight pass breakups. Hawkins recorded a career-high eight tackles with two pass breakups against Boise State. He has four tackles for the Cowboys against Colorado State. He had two pass breakups against New Mexico.

Before Wyoming: Jakorey Hawkins is transferring to Wyoming from Ole Miss. Hawkins played in 26 career games and started six during his time with the Rebels. Hawkins comes to Wyoming with two years of eligibility remaining.

Hawkins entered the 2021 season as a three-year letterman for the Rebels. He was credited with 32 career tackles during his time at Ole Miss, including 20 solo tackles, 12 assists, 0.5 tackles for loss, two forced fumbles, one fumble recovery and three pass breakups. Hawkins earned SEC Academic Honor Roll honors in 2020 and was named to the Ole Miss Athletic Director's Honor Roll in 2018 and '20. He was an integrated marketing communication major at the University of Mississippi.

Originally from Montgomery, Ala., Hawkins best season at Ole Miss was the 2020 season when he started six of the eight games he played. During the 2020 season, Hawkins made 28 total tackles, including 19 solo tackles, nine assists, 0.5 tackles for loss, two forced fumbles, one fumble recovery and three pass breakups.



His best career performance came against then No. 2 ranked Alabama. He made a career high eight tackles and a added a pass breakup vs. the Crimson Tide. Hawkins also forced an Alabama fumble and recovered it at the goal line. He had four total tackles vs. Florida and added a pass breakup. He also recorded four tackles in a start at Kentucky. Those four tackles versus the Wildcats included a touchdown saving tackle. Hawkins registered five tackles, forced one fumble and broke up one pass vs. South Carolina. He was credited with three tackles and 0.5 tackles for loss against Mississippi State. In Ole Miss' 26-20 win over Indiana in the Outback Bowl at the conclusion of the 2020 season, Hawkins recorded three tackles.

After playing in only four games in his freshman season of 2018, Hawkins was able to redshirt that season. He appeared in 12 games as a redshirt freshman in 2019, primarily playing on special teams, before becoming a starter in 2020.

In high school, Hawkins was rated as a three-star recruit by Rivals, ESPN and 247 Sports. He was ranked as the No. 2 cornerback recruit in the state of Alabama and the No. 18 overall recruit by 247 Sports. Hawkins played in the 2017 Alabama vs. Mississippi High School All-Star Game. He played for head football coach Tyrone Rogers at Lee High School. His parents are Chanda and Keldrec Hawkins

Personal: He is majoring in General Studies at UW.

SINGLE-GAME CAREER HIGHS

Solo: 6 vs. Boise State, 2022 Assisted: 2 vs. Boise State, 2022 Total tackles: 8 vs. Boise State, 2022 Interception: 1 vs. New Mexico, 2022

JAKOREY HAWKINS
 GAREER STATISTICS

YEAR	G	UT	ΑT	TT	SACKS/ YDS	TFL/ YDS	FF	FR/ YDS	PBU	INT/ YDS
					0.0/0	0.0/0		0/0	8	1/0 1/0



KICKER
5-10, 194, JUNIOR
BROOMFIELD, COLO.
(LEGACY)

UW This Season: One of the nation's top kickers, Hoyland was named Preseason Second Team All-American by Athlon Sports and also earned First Team Preseason All-Mountain West.

2022: Hoyland made 22 of 25 field goals (88.0 percent) in 2022. In addition to leading the Mountain West and ranking No. 7 in the nation in field goals made at 1.69 per game. His 22 field goals set a new Wyoming single-season school record. He broke the record of former Cowboys Cory Wedel, who made 20 field goals in 1996, and J.D. Wallum, who made 20 in 2001. Hoyland's field-goal percentage of 88.0 percent in 2022 was No. 2 in the MW and No. 18 nationally. He made four field goals of over 50 yards in the 2022 season -- 51, 53, 53 and 55. His 55-yarder was tied for the fifth longest in the FBS last season and was the longest in the Mountain West last year. Hoyland was named a Semifinalist for the 2022 Lou Groza Award. He was named a 2022 PFF (Pro Football Focus) Second Team Mid-Season All-American. Hoyland was selected as the MW Special Teams Player of the Week three times last season. He earned academic All-Mountain West honors.

2021: Hoyland once gain handled the kicking for the Cowboys. He finished the season going 10-of-14 in field goals for the Pokes making 71 percent of his field goals. He was 9-of-9 from inside the 40-yard line for the season. He had a long of 44 yards for the Pokes. He also was the kickoff man for the Brown and Gold with 29 touchbacks for the season. He was a perfect 40-of-40

on extra points. He went 3-for-3 in field goals against Utah State. He was named Academic All-MW.



2020: Hoyland was one of only 32 freshman nationally named to the 2020 FWAA Freshman All-America team. Hoyland ended the 2020 season ranked No. 1 in the nation in field goals made per game, averaging 2.17 field goals per game. He earned 2020 Second Team All-Mountain West honors in voting by conference head coaches and media. Hoyland missed only one kick all season and ranked No. 1 in the Mountain West and No. 6 in the nation in field-goal percentage (92.9 percent). He made 13 of 14 field goal attempts his true freshman season. In addition to making 13 of 14 field goals on the season, he was a perfect 16 of 16 in PATs. The true freshman also ranked No. 1 in the Mountain West and No. 19 in the nation in scoring among all players in the Football Bowl Subdivision (FBS) at all positions, averaging 9.2 points per game. He ranked No. 5 in the Mountain West among all players at all positions in points responsible for, averaging 9.2 points per game. Hoyland led Wyoming in scoring, with 55 points. Hoyland was named the Mountain West Special Teams Player of the Week in the season opener at Nevada as he was a perfect 4 for 4 in field goals and 2 of 2 in PATs. He made a 42-yard field goal to send the game to overtime and hit a 38-yarder to give Wyoming the lead, 34-31, in overtime before the Pokes lost, 34-37. Hoyland was also a perfect 3 for 3 in field goals at New Mexico and was a perfect 3 of 3 in field goals vs. Boise State. He made at least one field goal in all six games in 2020. Named Academic All-MW.

High School: Hoyland was is a graduate of Legacy High School. Hoyland went 14-of-16 in field goals during his senior season. It was the most field goals in a single season in Legacy history. His longest field goal was a 48-yarder. He was named Third-Team All-American by Chris Sailor kicking.

Personal: He is majoring in Mechanical Engineering at Wyoming.

<u> 10HN</u>	HOYLAND	GAREER	<u>STATISTICS</u>
YEAR	FIELD GOALS	LONG	EXTRA POINTS
2020:	13-14 (.929)	42 yards	16-16
2021:	10-14 (.714)	44 yards	40-40
2022	22-25 (.880)	55 yards	28-28
Career:	45-53 (.845)	55 Yards	84-84 (1.000)
	2020: 2021: 2022	YEAR FIELD GOALS 2020: 13-14 (.929) 2021: 10-14 (.714) 2022 22-25 (.880)	2020: 13-14 (.929) 42 yards 2021: 10-14 (.714) 44 yards 2022 22-25 (.880) 55 yards



D.O. JAMES

RUNNING BACK 5-7, 170, SOPHOMORE LANCASTER, TEXAS (LANCASTER)



UW This Season: James missed spring practice recovering from an injury but will be one of the top options in the Cowboy backfield this season.

2022: James appeared in nine games with one start. He finished the season with 346 yards rushing on 40 carries averaging 8.7 per carry. He also grabbed five passes for 44 yards on the season with h8.8 yards per catch. He rushed for a career-best 179 yards against Hawaii with

a career-long rush of 74 yards. He rushed for 120 yards for the Cowboys against Utah State. He recorded a career-high two catches for 34 yards against Tulsa with a 23-yard catch for a career long.

2021: Redshirted for the Cowboys in his first season with the program.

High School: D.Q. James was ranked as a three-star recruit and the 263rd overall recruit in the state of Texas by 247 Sports as a high school senior. Lancaster reached the 5A Division I Region II final before losing to Frisco Lone Star to finish the 2020 season with an 11-3 record. As a junior in 2019, James earned First Team All-District in football as he rushed for 837 yards, scored 10 touchdowns and averaged 9.5 yards per carry. He helped lead Lancaster High to a 9-1 overall record and a 7-0 district record in 2019. Lancaster finished first in Class 5A-1 Region II District 6 and won its opening round game in the state playoffs over Wakeland High School in the Bi-District round before losing to Longview High in the Area Round. Also an outstanding track and field performer, James helped Lancaster to a third-place finish in the Class 5A State Championships in the 4 x 100-meter relay as a sophomore. His junior season James' 4 x 100 team ran a 40.65 as of April 2020, which was the best high school time in the nation at that time. James has run the 100 meters in 10.83 seconds. He played for head coach Chris Gilbert. James was also recruited by Hawai'i and New Mexico.



Personal: He is majoring in Psychology at UW.

SINGLE-GAME CAREER HIGHS

Rushes: 14 at Hawaii, 2022 Yards: 179 at Hawaii, 2022 Long: 74 at Hawaii, 2022

D.Q. JAMES GAREER STATISTICS

	RUSHING										
			NET	AVG			AVG				
YEAR	G	ATT	YARDS	ATT.	TDS	LONG	GAME				
2022	9	40	346	8.7	0	74	38.4				
Totals	9	40	346	8.7	0	74	38.4				





RYAN MARQUEZA

WIDE RECEIVER
6-1, 200, GRADUATE STUDENT
ARVADA, COLO.
(POMONA)



UW This Season: Marquez will once again bring great experience to the wide receiver group and be one of the top special teams players in the conference.

2022: Marquez appeared in 13 games with two starts on the season. He finished the season with five catches for 44 yards and three rushes for 12 yards. He had a careerhigh four catches for 38 yards against Ohio in the Barstool Sports Arizona Bowl. He also blocked a punt and returned it for a touchdown against Tulsa. He finished the season with eight tackles on special teams. He earned academic All-Mountain West honors.

2021: Marquez appeared in all 13 games on special teams and as a reserve wide receiver. He served as the holder for kick John Hoyland.


2020: Marquez played in all six games playing holder for the Cowboys. He held for Freshmen All-American John Hoyland.

2019: Marquez was a part of the quarterback room for the Cowboys in a reserve role. He did not appear in any contests and did not record any statistics.

2018: Marquez redshirted during the 2018 season.

High School: Graduate of Pomona High School. Marquez threw for 6,467 yards and 55 Touchdowns over his three years of varsity. His senior year he averaged 266.1 yards per game and a 140.9 QB rating. He also added 28.7 rushing yards per game and 3 touchdowns to his senior year. Marquez led his team to a 5A state championship in 2017 and was included on the 5A All-State First Team.

Personal: He is working towards a Master's in Business Administration.



SINGLE-GAME CAREER HIGHS

Receptions: 4 vs. Ohio, 2022 Yards: 38 vs. Ohio, 2022 Long reception: 13 vs. Ohio, 2022

RYAN MARQUEZ GAREER STATISTICS

RECEIVING												
YEAR	G	REC	YARDS	AVG REC	AVG GAME	TDS	LONG					
2020	2	0	0	0.0	0.0	0	0					
2021	13	0	0	0.0	0.0	0	0					
2022	13	5	44	8.8	3.4	0	13					
Totals	28	5	44	8.8	1.6	0	13					



RUNNING BACK
6-2, 208, JUNIOR
CERES, CALIF.
(CENTRAL CATHOLIC)



UW This Season: McNeely will be once again one of the featured backs for the Cowboys this season.

2022: McNeely appeared in 10 games with one start on the season. He recorded 356 rushing yards on 63 carries for 5.7 yards per carry. He also added one touchdown on the season. He rushed for a season-high 81 yards on four carries with a career-long rush of 61 yards against Hawaii. He also added a touchdown in that contest. He recorded 12 rushes for 62 yards against New Mexico.

2021: McNeely appeared in 11 games for the Cowboys as part of the backfield stable of running backs. He finished the season with 17 rushes for 113 yards with one touchdown. He recorded a season-high 48 yards rushing on a season-high six attempts against Ball State, a contest that also saw him record his first career touchdown. He had five carries for 32 yards against Utah State including an 18-yard rush for the longest of his career. He had three rushes for 24 yards against Colorado State.

2020: McNeely appeared in five games for the Pokes. He added 14 rushes on the season for 55 yards. He averaged 3.9 per carry. He recorded 13 rushes for 54 yards against UNLV with a career-high rush of 14 yards.

2019: McNeely redshirted during his first season with the Cowboys.

High School: Dawaiian McNeely was named to the FrontRowPreps.com All-Region First Team for large schools as a running back his senior season. He was also selected the Valley Oak League's Co-Offensive Player of the Year in 2018. McNeely was rated as a three-star recruit by both Rivals and 247 Sports. His senior season, he rushed for 1,073 yards on 128 carries, averaged 8.4 yards



per carry, recorded six 100-yard rushing games and scored 10 rushing touchdowns. He added 157 yards in kickoff returns, including returning one kickoff for a touchdown, totaled 1,232 all-purpose yards and scored 11 TDs his senior season. On defense, McNeely was credited with 35 tackles (24 solos and 11 assists), 1.0 tackle for loss and nine pass breakups. He helped lead Central Catholic High to an 11-2 record and the Valley Oak League Championship in 2018. The Raiders were ranked as the No. 1 team in Division II of the Sac-Joaquin Section by FrontRowPreps.com from the start of the season until they lost in the Division II Sac-Joaquin Section Championship Game. Central Catholic received a first round bye as the No. 2 seed in the Sac-Joaquin Section. The Raiders then defeated Elk Grove, 49-7, in the sectional quarterfinals. Central Catholic captured a 31-30 victory over No. 3 ranked Inderkum in the semifinals, with McNeely breaking a big 80-yard TD run to help key the Raiders' victory. Central Catholic fell in a close championship game to Del Oro by a score of 20-17. For his career, McNeely rushed for 1,388 yards, scored 15 rushing touchdowns, had 260 kickoff return yards, accounted for 1,707 all-purpose yards and scored 16 total TDs. His career, defensive statistics included 64 total tackles (42 solos and 22 assists), 1.0 tackle for loss, 10 pass breakups and one interception. He played for head coach Roger Canepa. McNeely was also recruited by Arizona State, Colorado State, Fresno State, Hawai'i, Nevada, Oregon State, Tulane and Utah State.

Personal: He is majoring in American Studies.

SINGLE-GAME CAREER HIGHS

Rushes: 14 Northern Colorado, 2022 Yards: 81 at Hawaii, 2022 Long: 61 at Hawaii, 2022

Touchdown: 1 last vs. Hawaii, 2022

RUSHING												
YEAR	G	ATT	NET YARDS	AVG ATT.	TDS	LONG	AVG GAME					
2020	5	14	55	3.9	0	14	11.0					
2021	11	17	113	6.6	1	18	10.3					
2022	10	63	345	5.7	1	61	35.6					
Totals	26	94	524	5.6	2	61	20.2					

DAWAIIAN MGNEELY
CAREER STATISTICS



WIDE RECEIVER
5-11, 187, REDSHIRT FRESHMAN
ST. LOUIS, MO.
(JOHN BURROUGHS)




UW This Season: Merritt will add depth to the wide receiver group this season finishing second on the depth chart at the slot receiver position.

2022: Merritt appeared in the Barstool Sports Arizona Bowl for the Cowboys grabbing one catch for six yards.

High School: Caleb Merritt is rated as a three-star recruit by 247 Sports, which also ranks him as the No. 19 overall recruit in the state of Missouri this year. He was also ranked No. 19 on the St. Louis Post-Dispatch Super 30 at the start of his senior season. Merritt played wide receiver and defensive back, as well as returned kicks for John Burroughs High. He was named First Team All-State Class 4 by the Missouri Football Coaches Association (MFCA) his senior season as a kick returner. Merritt also earned Academic All-State honors from the MFCA as a senior. Merritt caught 36 passes for 536 yards and scored seven receiving touchdowns as a senior. He had 24 rushing attempts for 230 yards, and also scored two TDs on kickoff returns in 2021. One of those kickoff return TDs went for 85 yards and the other for 87. His John Burroughs High School team advanced to the First Round of the 2021 Class 4 District 3 Playoffs. He played for his father, John Merritt, who is John Burroughs' head football coach. Merritt was also recruited by lowa State, Kansas, Kansas State, Navy, and Purdue, as well as Brown and Penn from the lvy League.

Personal: He is majoring in Marketing at UW.



SINGLE-GAME CAREER HIGHS

Receptions: 1 vs. Ohio, 2022 Yards: 1 vs. Ohio, 2022) Long reception: 1 vs. Ohio, 2022

CALEB MERRITT GAREER STATISTICS

RECEIVING AVG AVG YARDS REC **GAME** YEAR G REC TDS LONG 2022 6.0 6.0 6.0 6.0 **Totals**





DEFENSIVE TACKLE 6-4, 280, JUNIOR FRANKLIN, WISC. (FRANKLIN)



UW This Season: Meyer is a veteran on the defensive line and will once again be in the rotation this season.

2022: Meyer appeared in all 13 games with six starts. He finished the season with 40 tackles with 20 solo stops and 20 assisted tackles. He recorded a career-high eight tackles for the Cowboys against Colorado State. He finished the season with five tackles for loss and four sacks. He recorded a career-high two sacks against New Mexico. In the contest against the Lobos, Meyer also added six tackles. He recorded four tackles

in the each of the final two games of the season against Fresno State and Ohio. He earned academic All-Mountain West honors.

2021: Meyer appeared in six games for the Pokes adding great depth on the defensive line. He finished the season with one tackle, which came in the Famous Idaho Potato Bowl against Kent State. He was named Academic All-MW.

2020: Meyer appeared in three games for the Cowboys with one start coming against UNLV. He recorded two tackles for the season both coming against UNLV.

High School: Gavin Meyer is rated as the No. 15 overall recruit in the state of Wisconsin by 247 Sports, and is rated as a three-star recruit by 247 Sports. Meyer was named First Team All-State by the Wisconsin Football Coaches Association as both



the Wisconsin Football Coaches Association as both a junior in 2018 and a senior in 2019. As a senior, Meyer led the state of Wisconsin in both tackles for loss (52.0) and sacks (22.0), while being credited whe helped lead the Franklin Sabers to a 10-2 overall the Wisconsin Division I State Playoffs, the largest classification of the Wisconsin Division I State Playoffs, the largest classification of the Wisconsin Division I State Playoffs, the largest classification of the Wisconsin Division I State Playoffs, the largest classification of the Wisconsin Division I State Playoffs, the largest classification of the Wisconsin Division I State Playoffs, the largest classification of the Wisconsin Division I State Playoffs, the largest classification of the Wisconsin Division I State Playoffs, the largest classification of the Wisconsin Division I State Playoffs, the largest classification of the Wisconsin Division I State Playoffs, the largest classification of the Wisconsin Division I State Playoffs, the largest classification of the Wisconsin Division I State Playoffs, the largest classification of the Wisconsin in both tackles for loss of the Wisco loss (52.0) and sacks (22.0), while being credited with 85 total tackles, including 57 solo tackles. He forced five fumbles and recovered three. He helped lead the Franklin Sabers to a 10-2 overall record and a 7-0 conference mark in 2019. Franklin High advanced to the quarterfinals of the Wisconsin Division I State Playoffs, the largest classification in Wisconsin. The Sabers recorded wins over Bradford/Reuther (42-0) and Indian Trail (44-7) before losing to eventual state champion Muskego (10-17) in the quarterfinals. Meyer played for head coach Louis Brown. Meyer also received offers from Air Force, Ball State, Buffalo, Eastern Michigan and Navy.

<u>Gavin meyer gareer statistics</u>												
YEAR	G	UT	ΑT	TT	SACKS/ YDS	TFL/ YDS	FF	FR/ YDS	PBU	INT/ YDS		
2020	3	1	1	2	0.0/0	0.0/0	0	0/0	0	0/0		
2021	6	1	0	1	0.0/0	0.0/0	0	0/0	0	0/0		
2022	13	20	20	40	4.0/23	5.0/27	1	0/0	0	0/0		
Totals	22	22	21	43	4.0/23	5.0/27	1	0/0	0	0/0		



TIGHT END 6-5, 259, JUNIOR PARKER, COLO. (CHAPARRAL)



UW This Season: Miles brings experience to the tight end room and will be in the mix for playing time this season.

2022: Miles appeared in 11 games for the Cowboys. He finished the season with one catch for 11 yards with his reception coming against Fresno State. He also helped the offense pave the way for the third best rushing offense in the Mountain West. He earned academic All-Mountain West honors.

2021: Miles appeared in 11 games for the Cowboys as a reserve tight end and on special teams. He did record a kick return for the pokes in the Famous Idaho Potato Bowl.

2020: Miles did not appear in any games in his first season with the program.

High School: Nick Miles comes to Wyoming from Chaparral High School in Parker, Colo. In 2019, he caught 17 passes for 203 yards, averaged 11.9 yards per reception and scored one receiving touchdown. For his career, he had 33 receptions for 415 yards, averaged 12.6 yards per catch and scored two receiving touchdowns. Miles follows in the footsteps of former Cowboy fan favorite and Chaparral High graduate Drew Van Maanen, who played fullback for the Pokes from 2013-17. Miles will join fellow Chaparral High grad Tristan Dietz, who is currently a redshirt freshman fullback at Wyoming. Miles played for Chaparral head football coach Jeff Ketron, who was a former graduate assistant coach with Wyoming Football in the 1990s.

Personal: He is majoring in Communication at Wyoming.



SINGLE-GAME CAREER HIGHS

Receptions: 1 vs. Fresno State, 2022 Yards: 11 vs. Fresno State, 2022 Long reception: 11 vs. Fresno State, 2022

NICK MILES CAREER STATISTICS

	RECEIVING													
YEAR	G	REC	YARDS	AVG	GAME	TDS	LONG							
2021	11	0	0	0.0	0.0	0	0							
2022	11	1	11	11.0	1.0	0	11							
Totals	22	1	11	11.0	0.5	0	11							





GULTINE DEBRICA

TIGHT END 6-6, 245, SENIOR MISSION VIEJO, CALIF. (SADDLEBACK CC, CALIF.)



UW This Season: O'Brien will be a veteran tight end for the Cowboys this season.


2022: O'Brien appeared in nine games with two starts for the Cowboys. He finished the season with four catches for 83 yards. He recorded two catches for 31 yards against Fresno State with his receptions being a career high. He recorded 46 yards receiving against Utah State for a career best with all the yards coming on a career-long reception.

2021: O'Brien appeared in 11 games for the Pokes at tight end and on special teams He recorded two catches for 27 yards on the season, which came in a contest against Ball State. He recorded a long catch of 17 yards in the contest.

2020: O'Brien appeared in two games for the Cowboys during the season playing in a reserve well and spending time on special teams.

High School: Colin O'Brien was ranked as a three-star recruit by both 247Sports and ESPN. 247Sports ranked O'Brien as the No. 6 junior college tight end recruit in the nation in the 2020 recruiting class and the No. 25 overall junior college recruit in the state of California. O'Brien helped Saddleback Community College post a 9-2 record and advance to the Southern California Football Association Regional Semifinals. The Gauchos posted a 4-1 conference record to place second in the National Division Southern League behind eventual California Community College Athletic Association State Champion Riverside City College. The Saddleback Gauchos finished the 2019 season ranked No. 5 in the final California Junior College Athletic Association Coaches Poll. He played for head coach Mark McElroy at Saddleback Community College. O'Brien played football and volleyball at Mission Viejo High School before playing his freshman season of football at Saddleback Community College in 2019. He enrolled at UW in January of 2020. O'Brien was also recruited by Boise State and Massachusetts.

Personal: He is majoring in American Studies at UW.



SINGLE-GAME CAREER HIGHS

Receptions: 2 last vs. Fresno State, 2022 Yards: 46 vs. Utah State, 2022 Long reception: 46 vs. Utah State, 2022

COLIN O'BRIEN CAREER STATISTICS

	RECEIVING										
YEAR	G	REC	YARDS	AVG	GAME	TDS	LONG				
2020	2	0	0	0.0	0.0	0	0				
2021	11	2	27	13.5	2.5	0	17				
2022	9	4	83	20.8	9.2	0	46				
Totals	22	6	110	18.3	5.2	0	46				





QUARTERBACK 6-2, 213, GRADUATE STUDENT LA GRANDE, ORE. (UTAH STATE)



UW This Season: Peasley will once again be a veteran under center for the Cowboys. He owns the top spot on the depth chart at the quarterback position.

2022: Peasley played in 12 games with 12 starts. He earned Honorable Mention All-Mountain West honors last season. Peasley was named the Mountain West Offensive Player of the Week for his performance vs. Tulsa, throwing for 256 yards and 2 TDs and rushing for 45 yards to account for 301 yards of total offense.

The junior guided the Cowboys to five come-from-behind victories this season. He also led the Pokes to four wins decided by seven points or less this season. He was 144-of-275 passing on the season for 1,574 yards with 10 touchdowns and nine interceptions. He completed 52 percent of his passes. He also rushed for 339 yards on 81 carries with two touchdowns. He earned academic All-Mountain West honors.

Before Wyoming: Andrew Peasley is an experienced quarterback who previously played at Utah State. A veteran addition to the Cowboy roster, Peasley has already completed his bachelor's degree in kinesiology at USU and has two years of eligibility remaining.

Peasley's top performance of the 2021 season was at Air Force. With Utah State trailing the Falcons 24-20 in the third quarter, Peasley rallied the Aggies to a 49-45 road win. He threw three second-half touchdown passes of 5 yards, 37 yards and 72 yards to three different receivers to fuel the comeback. Peasley completed 10 of 15 passes (.667) on the day for 195 yards. He added 29 rushing yards on five carries to tally 224 yards of total offense. He also scored a two-point conversion, scrambling into the end zone for the successful PAT.

In the 2021 season-opening win at Washington State, Peasley completed 6 of 12 passes (.500) for 76 yards and ran four times for 43 yards to account for 119 yards of total offense in a 26-23 road victory.

In 2020, Peasley earned Mountain West Offensive Player of the Week honors with an outstanding performance against New Mexico in a 41-27 home victory. Peasley completed 14 of 21 pass attempts (.667) for 239 yards and threw three TD passes versus the Lobos. He also ran for 118 yards on 11 carries against UNM, including a 62-yard touchdown run, and accounted for 357 yards of total offense. That performance also earned him recognition as a Manning Award Star of the Week.

During his college career, Peasley has completed 70 of 127 passes (.551) for 830 yards, seven touchdowns and five interceptions. He has also rushed for 515 yards on 57 carries, averaging 9.0 yards per carry and scoring three rushing touchdowns.

At La Grande High School in La Grande, Ore., Peasley was a three-year starter at quarterback and twice earned Honorable Mention All-State honors. He threw for 4,318 yards and 45 touchdowns and rushed for

931 yards and 23 TDs. As a senior, he led La Grande High to the quarterfinals of the state playoffs. Peasely also played basketball and baseball in high school. He was twice named his conference's Offensive Player of the Year in football, was named the conference Player of the Year in basketball once and helped La Grande High to the state championship in baseball as a junior. He is the son of Joelene and Arnie Peasley. He earned his bachelor's degree in kinesiology from Utah State in the fall of 2021 and is a former Academic All-Mountain West honoree.



SINGLE-GAME CAREER HIGHS

Completions: 20 vs. Tulsa, 2022 Attempts: 30 last vs. Ohio, 2022 Passing Yards: 256 vs. Tulsa, 2022

Touchdown Passes: 2 last vs. New Mexico, 2022

Long Completion: 51 vs. Tulsa, 2022 Rushing Attempts: 14 vs. Hawaii, 2022 Rushing Yards: 76 vs. Illinois, 2022 Long Rush: 61 vs. San Jose State, 2022 Personal: He is majoring in General Studies at UW.

ANDREW PEASLEY GAREER STATISTICS

	OFFENSE											
YEAR	G	PASS EFF.	COMP./ ATT.		PASS YARDS	TDS/ INTS.	RUSH YDS.	TOTAL OFF				
	12		144-275		1574		339					
Totals	12	105.9	144-275	52.4	1574	10/9	339	1913				



WIDE RECEIVER 6-3, 205, JUNIOR BIG HORN, WYO. (BIG HORN)



UW This Season: Pelissier will be in the rotation this season at wide receiver coming out of the spring second on the depth chart at the Z receiver position.

2022: Pelissier appeared in nine games for the Cowboys. He recorded eight catches for 101 yards with one touchdown. He added one touchdown on a career-long 48-yard reception against Tulsa. He had a career-high three catches against Tulsa and Air Force. He also rushed for 38 yards on six carries with a long of 18 yards against Tulsa. He was a member of the 2023 Hampshire Honor Society for his academic achievements. He earned academic All-Mountain West honors.

2021: Pelissier appeared in 11 games for the Cowboys with time at wide receiver and a role on special teams. He did not record any statistics during the season. He was named Academic All-MW.

2020: He did not appear in any games in his first season with the program. Named Academic All-MW.

High School: Pelissier is a graduate of Big Horn High School. He won a pair of State Championships. As a senior, Pelissier added over 30 touchdowns and rushed for over 1,500 yards. He was an All-State selection.

Personal: He is working on his Master's of Business Administration at Wyoming.



SINGLE-GAME CAREER HIGHS

Receptions: 3 last vs. Air Force, 2022 Yards: 67 vs. Tulsa, 2022 Long reception: 48 vs. Tulsa, 2022 Touchdowns: 1 vs. Tulsa, 2022

WILL PELISSIER GAREER STATISTICS

			RE	:CEIVING			
YEAR	G	REC	YARDS	AVG	GAME	TDS	LONG
2021	11	0	0	0.0	0.0	0	0
2022	9	8	101	12.6	11.2	1	48
Totals	20	8	101	12.6	5.1	1	48





HARBERUBUNSUN

NOSE TACKLE 6-2, 296, JUNIOR OMAHA, NEB. (BURKE)



UW This Season: Robinson had a strong spring and will be in the rotation on the interior of the defensive line this season.

2022: Robinson appeared in 13 games for the cowboys with a pair of starts. He finished the season with 14 total tackles with seven solo stops and seven assisted tackles. He recorded a season-high three tackles against Fresno State and Utah State.

2021: Robinson was in the rotation for the Pokes' interior defensive line. He played in 10 games with two starts on the season. He finished the season with 17 total tackles with 11 solo stops and six assisted tackles. He also added a tackle for loss. He recorded a career-high four tackles for the Cowboys against Colorado State. He added three tackles in contests against Air Force, Fresno State and Hawaii. He also recorded a tackle for loss against Hawaii.

2020: He appeared in two games for the Cowboys playing against New Mexico and UNLV. He recorded three tackles on the season with two against UNLV and adding one for the Cowboys against New Mexico. He was also credited with a half tackle for loss against UNLV.

High School: Caleb Robinson was one of the most talented defensive lineman in Nebraska. Robinson was a First team All-Metro selection, He was named a two-star recruit by Rivals. He helped lead Omaha Burke to a 9-2 record. He led Omaha Burke to a State Title as a junior. As a senior he led Omaha Burke to the quarterfinals of the state playoffs. He finished his senior season recording 34 total tackles. He also added 4.5 tackles for loss. For



his career, Robinson added 82 career tackles in the middle of the Omaha Burke defense. He also added three sacks for his career and racked up an impressive 15 tackles for loss. He also received recruiting interest from South Dakota State and Nebraska.

Personal: He is majoring in Communications at UW.

SINGLE-GAME CAREER HIGHS

Solo: 3 (vs. Hawaii, 2021) Assisted: 3 (vs. Colorado State, 2021) Total tackles: 4 (vs. Colorado State, 2021)

GALEB ROBINSON GAREER STATISTICS

					SACKS/	TFL/		FR/		INT/
YEAR	G	UT	ΑT	TT	YDS	YDS	FF	YDS	PBU	YDS
2020	3	1	2	3	0.0/0	0.5/1	0	0/0	0	0/0
2021	10	11	6	17	0.0/0	1.0/2	0	0/0	0	0/0
2022	13	7	7	14	0.0/0	0.0/0	0	0/0	0	0/0
Totals	26	19	15	34	0.0/0	1.5/3	0	0/0	0	0/0





WIDE RECEIVER
6-2, 180, SOPHOMORE
LOGAN, UTAH
(LOGAN)



UW This Season: Sargent is a veteran receiver and will push for playing time after finishing second on the depth chart at the X receiver position.

2022: Sargent appeared in three games for the Cowboys. He finished the season with two catches for 12 yards with a long of seven. Both catches came against Ohio in the Barstool Sports Arizona Bowl.

2021: Redshirted for the Cowboys in his first season with the program.

High School: Jaylen Sargent was ranked as a three-star recruit and the No. 27 overall recruit in the state of Utah by 247 Sports. Sargent earned First Team All-State Class 4A his senior season as selected by the Deseret News. He caught 60 passes for 886 yards and scored 11 TDs. Sargent and his Logan High team advanced to the second round of the 2020 Class 4A Playoffs. He played for head football coach Bart Bowen at Logan High. Sargent was also recruited by Air Force, Dartmouth and Utah State.

Personal: He is majoring in American Studies at UW.



SINGLE-GAME CAREER HIGHS

Receptions: 2 vs. Ohio, 2022 Yards: 12 vs. Ohio, 2022 Long reception: 7 vs. Ohio, 2022

JALEN SARGENT GAREER STATISTICS

	RECEIVING										
YEAR	G	REC	YARDS	AVG	GAME	TDS	LONG				
2022	3	2	12	6.0	4.0	0	7				
Totals	3	2	12	6.0	4.0	0	7				





SAM-SGOTH

RUNNING BACK 6-2, 230, SOPHOMORE OMAHA, NEB. (SKUTT CATHOLIC)



UW This Season: Scott made the move to running back full time this spring and will add to the depth of the position.

2022: Scott appeared in 12 games for the Pokes being a key reserve at linebacker, a player on special teams and at running back. He finished the season with two tackles with one against BYU and one against Utah State. He rushed for 11 yards on three carries in the Barstool Sports Arizona Bowl after moving to running back following the regular season finale. He earned academic All-Mountain West honors.

2021: Redshirted for the Cowboys in his first season with the program.

High School: Sam Scott helped lead Omaha Skutt Catholic to the First Round of the 2020 Class B State Playoffs in his senior year. Class B is the second largest classification in the state of Nebraska. He was credited with 31 total tackles, including 12 solos 1.0 tackle for a loss and one fumble recovery in six games as a senior linebacker. He also rushed for 684 yards on 62 carries, averaged 114.0 rushing yards per game, 11.0 yards per carry and scored eight rushing touchdowns in 2020 as a running back. He added four receptions for 37 yards and three kickoff returns for 36 yards to account for 757 all-purpose yards and averaged 126.2 all-purpose yards per game. He played for head football coach Matt Turman at Skutt Catholic. Prior to his senior season, he played at Omaha North High, but when Omaha Public Schools canceled fall sports Scott transferred to Skutt Catholic. His



head coach at Omaha North was Larry Martin. In addition to Wyoming, Scott was also recruited by North Dakota, Northern Iowa, South Dakota and South Dakota State. He was also offered a walk-on spot by Nebraska.

Personal: He is majoring in Finance at UW.

SINGLE-GAME CAREER HIGHS

Rushes: 3 vs. Ohio, 2022 Yards: 11 3 vs. Ohio, 2022 Long: 6 3 vs. Ohio, 2022

SAM SCOTT CAREER STATISTICS

				RUSHING	i		
YEAR	G	ATT	NET YARDS	AVG ATT.	TDS	LONG	AVG GAME
2022 Totals	12 12	3 3	11 11	3.7 3.7	0	6 6	0.9 0.9





GUNNUR SHAY

LINEBACKER
6-2, 230, JUNIOR
DANVILLE, CALIF.
(MONTE VISTA)



UW This Season: Shay had a strong spring and will be in the mix for playing time at the linebacker position this season.

2022: Shay appeared in 12 games in a reserve role and on special teams. He recorded three tackles on the season coming against Illinois, Colorado State and Fresno State. He earned academic All-Mountain West honors.

2021: Shay appeared in 12 games for the Cowboys as a backup linebacker and on special teams. He finished the season with three tackles with one solo stop and two assisted tackles.

2020: He did not appear in any games in his first season with the program.

High School: Connor Shay was ranked as a three-star recruit by 247Sports. Shay was named by Cal-Hi Sports as its 2019 North Coast Section (NCS) Defensive Player of the Year. He was also selected to the 2019 San Francisco Chronicle First Team All-Metro Team as a linebacker. He earned Second Team All-NorCal Preps honors as selected by Rivals.com. Shay was named First Team All-East Bay Athletic League (EBAL) Mountain Division and was named his team's Defensive Most Valuable Player as a senior. He played middle linebacker and tight end for Monte Vista High School. His senior season, he made 134 tackles, including 51 solo tackles, 7.0 tackles for loss, 1.0 sack and had one forced fumble. Shay averaged 11.7 tackles per game. For his career, he was credited with 201 total tackles, including 73 solo stops, 13.0 tackles for loss, 4.0 sacks, two interceptions, two forced fumbles and one fumble recovery. On offense, he caught 32 passes for 419 yards and four touchdowns from his tight end position as a senior. For his career, he caught 34 passes for 511 yards and five TDs. He also served as his team's punter as a senior, averaging 36.1 yards per punt and placing 18 of his 42 punts inside the opponents' 20-yard line. Shay helped lead Monte Vista High to an 8-4 overall record and a second-place finish in the EBAL Mountain Division. Monte Vista advanced to the Semifinals of the CIF North Coast Section Playoffs before losing to eventual champion De La Salle. He played for head football coach Matt Russi. Shay also received scholarship offers from Fresno State, Nevada, UNLV and Utah.

Personal: He is majoring in Communication at Wyoming.



SINGLE-GAME CAREER HIGHS

Solo: 1 (vs. Hawaii, 2021) Assisted: 1 last vs. Fresno State, 2022 Total tackles: 1 last vs. Fresno State, 2022

	000 000		
GUNNER	SHAY	GAREER	STATISTICS

					SACKS/	TFL/		FR/		INT/
YEAR	G	UT	ΑT	TT	YDS	YDS	FF	YDS	PBU	YDS
2021	12	1	2	3	0.0/0	0.0/0	0	0/0	0	0/0
2022	12	0	3	3	0.0/0	0.0/0	0	0/0	0	0/0
Totals	24	1	5	6	0.0/0	0.0/0	0	0/0	0	0/0





BRADEN-SIDERS

DEFENSIVE END 6-3, 235, SOPHOMORE THORNTON, COLO. (RALSTON VALLEY) 55

UW This Season: Siders missed the spring but will be one of the most talented defensive ends in the conference this season.

2022: Siders appeared in and started all 13 games for the Cowboys. Siders led Wyoming in tackles for loss (13.5) as a redshirt freshman in 2022 and was second in sacks (7.0). He totaled 44 tackles in his first season as a starter and started all 13 games for the Cowboys. He also recorded seven quarterback hurries and had one pass break-up. Siders was named an Honorable Mention Freshman All-American by College Football News in 2022. He recorded a career-high six tackles against Air Force and Ohio. Against Ohio, he also recorded a career-high three tackles for loss along with a pair of sacks. He also recorded two sacks for the Cowboys in a contest against New Mexico.

2021: Siders did not appear in any games for the Cowboys but added great depth to the defensive line.

2020: He did not appear in any games during his first season with the program.

High School: Braden Siders is an All-CHSAA selection from Ralston Valley High School. He was a two-star recruit

according to Rivals. He finished an outstanding career leading Ralston Valley to a 12-1 record. For his career, Siders recorded 209 career tackles with an impressive 19 sacks. He also has 39 career tackles for loss. As a senior, Siders recorded 100 tackles with 14 sacks. He was the star of a defense that allowed only 10.3 points per game during the regular season. He was also recruited by New Mexico.

Personal: He is majoring in American Studies at UW.



SINGLE-GAME CAREER HIGHS

Solo: 6 last vs. Ohio, 2022 Assisted: 2 vs. BYU, 2022 Total tackles: 6 last vs. Ohio, 2022 Sacks: 2 vs. Ohio, 2022 Tackles for Loss: 3 vs. Ohio, 2022

B<u>raden Siders Gareer Statistic</u>s

YEAR	G	UT	AT	TT	SACKS/ YDS	TFL/ YDS	FF	FR/ YDS	PBU	INT/ YDS
2022	13	35	9	44	6.0/28	12.5/48	0	0/0	1	0/0
Totals	13	35	9	44	6.0/28	12.5/48	0	0/0	1	0/0





PUNTER
6-1, 215, GRADUATE STUDENT
FLOWER MOUND, TEXAS
(TEXAS STATE)



UW This Season: Stewart is an experienced punter that will be one of the top at his position in the conference this season.

2022: Stewart ranked No. 3 in the Mountain West and No. 33 in the nation in punting, averaging 43.8 yards per punt in 2022. He placed 20 of 72 punts inside the opponent's 20-yard line and forced 22 fair catches by opponents. Stewart recorded 19 punts of over 50 yards on the

season, with his long punt going for 67 yards, which was the second longest in the MW last season. His best games were: 46.6 yard average at Colorado State (5 punts), 47.8 average vs. Tulsa (5 punts), 48.5 average vs. Northern Colorado (4 punts), 51.5 average vs. Air Force (4 punts) and 51.8 average against San Jose State (6 punts). Stewart was named Honorable Mention All-Mountain West by MW head coaches and media in 2022. He was a member of the 2023 Hampshire Honor Society for his academic achievements. He earned academic All-Mountain West honors.

2021: Stewart added depth to the punting position but did not appear in any games.

Before Wyoming: Played at Texas State. In 2018 played in all 12 games and averaged 37.9 yards on 69 punts. He placed 19 punts inside the 20 and had nine punts over 50 yards and 18 of his punts were fair caught

High School: He was named the 2017 District 5-6A Special Teams Player of the Year. Rated as the No. 8 punter by Kohl's kicking and the No. 9 punter in the nation by Chris Sailer Kicking.

Personal: He is working on his Master's in Business Administration at UW.



SINGLE-GAME CAREER HIGHS

Punts: 7 last vs. Ohio Yards per Punt: 51.8 vs. San Jose State, 2022

GLAYTON STEWART GAREER STATISTICS

YEAR	PUNTS	YARDS	AVG	LONG	FC	i20	50+
2022	73	3194	43.8	67	22	21	19
Total	73	3194	43.8	67	22	21	19





SHAF-SUIAUNOA

LINEBACKER
6-3, 231, JUNIOR
HOUSTON, TEXAS
(CLEAR LAKE)



UW This Season: Suiaunoa missed the spring rehabbing from an injury, but he will play a key role one the Cowboy defense this season.

2022: Suiaunoa played in and started all 13 games. He anked second on the Cowboy defense in tackles in 2022, with 73. He also had six quarterback hurries, 2.5 sacks, 4.5 tackles for loss, two pass breakups and one interception. Suiaunoa ranked No. 23 in the Mountain West in tackles as a sophomore in '22, averaging-5.6 tackles per game. He started all 13 games at weak-side linebacker for Wyoming as a sophomore. He was named the MW Defensive Player of the Week

for his performance versus Northern Colorado in 2022. He recorded a career-high eight tackles against Northern Colorado and Hawaii. He also added seven tackles against Tulsa, New Mexico and Boise State.

2021: Suiaunoa appeared in 13 games as a linebacker and on special teams. He finished the season with four total tackles with one solo stop and three assisted. He recorded two tackles for the Cowboys against Northern Illinois. He also added tackles against Colorado State and Utah State.

2020: Suiaunoa played in appeared in all six game as a reserve linebacker and on special teams. He recorded eight tackles for the season. He recorded a career-high five tackles for the Cowboys against New Mexico.

2019: Suiaunoa played in three games for the Cowboys to maintain his redshirt status. He played on special teams for the Pokes recording one total tackle.



High School: Shae Suiaunoa was an outstanding dual-threat quarterback and all-around athlete at Clear Lake High School in Houston, Texas. He is projected as a linebacker for the Cowboys. He was rated as a three-star recruit by ESPN and 247 Sports. His senior season, Suiaunoa completed 79 of 148 passes for 1,020 yards and threw six TD passes. He also rushed for 437 yards on 96 carries and had two rushing TDs. Suiaunoa totaled 1,457 yards of total offense in 2018. He added eight receptions for 146 yards and caught one TD reception. He helped lead Clear Lake High to a 6-6 record and the Class 6A Division II playoffs as a senior. Clear Lake defeated Dawson, 28-14, in the Bi-District round before losing to Summer Creek, 28-19, in the Area round. His junior season, Suiaunoa earned Second Team Class 6A District 24 honors at quarterback. As a junior, Suiaunoa completed 160 of 266 passes for 2,270 yards and threw 23 TD passes. He rushed for 801 yards on 144 carries and scored eight rushing touchdowns. He accounted for 3,071 yards of total offense and was responsible for 31 TDs his junior season. Suiaunoa led Clear Lake to an 8-4 record and the Class 6A Division II playoffs. Clear Lake defeated George Ranch, 24-8, in the Bi-District round. The Falcons lost in the Area round to Kingwood, 38-30. His sophomore season, Suiaunoa passed for 1,703 yards, rushed for 504 yards, totalled 2,207 yards of total offense and was responsible for 11 touchdowns (10 passing and 1 rushing). He played for head coach Larry McRae. Suiaunoa was also recruited by Arizona, Arkansas, Baylor, Cincinnati, Hawai'i, Indiana, Kansas, Kansas State, Louisiana, Missouri, Nebraska, Oregon State, SMU, Texas State, Tulane, UCLA, Utah, UTEP and UTSA

Personal: He is majoring in American Studies at UW.

SINGLE-GAME CAREER HIGHS

Solo: 5 last vs. Hawaii, 2022 Assisted: 6 vs. Colorado State, 2022 Total tackles: 8 last vs. Hawaii, 2022

Tackle For Loss: 1.0 vs. Northern Colorado, 2022 Sacks: 1 last vs. Northern Colorado, 2022 Interceptions: 1 vs. Northern Colorado, 2022

	كلة	<u>୭୯</u>				عاكلالم		חלציוו ל	TOO!	<u>™™</u>
YEAR	G	UT	ΑT	TT	SACKS/ YDS	TFL/ YDS	FF	FR/ YDS	PBU	INT/ YDS
2019	3	0	1	1	0.0/0	0.0/0	0	0/0	0	0/0
2020	5	2	6	8	0.0/0	0.0/0	0	0/0	0	0/0
2021	13	1	3	4	0.0/0	0.0/0	0	0/0	0	0/0
2022	13	43	30	73	2.5/18	4.5/23	0	0/0	2	1/18
Totals	34	46	40	86	2.5/18	4.5/23	0	0/0	2	1/18

RUAE CIITAIINAA CADEED CTATTCTTCC





READ-SUNN

LINEBACKER/LONG SNAPPER 6-2, 232, SOPHOMORE WASILLA, ALASKA (CHRIST SCHOOL)



UW This Season: Sunn will add depth to the linebacking corps and on special teams for the Cowboys.

2022: Sunn appeared in and started one game for the Cowboys. He finished the season with eight tackles with three solo stops and five assisted tackles. In his first career start coming against Air Force, he recorded four tackles. He also added tackles against

Illinois, Tulsa, New Mexico and Hawaii. He earned academic All-Mountain West honors.

2021: Sunn missed the entire season with an injury.

2020: Sunn served as the long snapper in all six games for the Cowboys.

High School: Graduate of the Christ School. Led his team to back-to-back state titles. Sunn led the team with 130 tackles, including 16 for a loss in his final season. He grew up in Wasilla, Alaska.

Personal: He is majoring in Energy Resource Management at UW.



SINGLE-GAME CAREER HIGHS

Solo: 1 last vs. Hawaii, 2022 Assisted: 3 vs. Air Force, 2022 Total tackles: 4 vs. Air Force, 2022

					SACKS/	TFL/		FR/		INT/
YEAR	G	UT	AT	TT	YDS	YDS	FF	YDS	PBU	YDS
2021	5	0	0	0	0.0/0	0.0/0	0	0/0	0	0/0
2022	13	3	5	8	0.0/0	0.5/0	0	0/0	0	0/0
Totals	18	3	5	8	0.0/0	0.5/0	0	0/0	0	0/0





KOLBEY TAYAROR

CORNERBACK
6-2, 186, SOPHOMORE
HOUSTON, TEXAS
(PASADENA MEMORIAL)



UW This Season: Taylor had a strong spring and will be in the mix at the cornerback position.

2022: Taylor played in nine games during the season with one start coming in the Barstool Sports Arizona Bowl. He recorded three tackles on the season with a career-high two coming against Fresno State. He also added a stop against Ohio. He earned academic All-Mountain West honors.

2021: Redshirted for the Cowboys in his first season with the program.

High School: Kolbey Taylor was ranked as a three-star recruit by 247 Sports. He helped Pasadena High post a 7-4 overall record in 2020 and a 4-2 conference mark. Pasadena Memorial earned its way into the 2020 Class 6A-D2 State Playoffs. His junior season of 2019, he was named Second Team All-District 22-6A. Taylor played safety and wide receiver at Pasadena Memorial. He played for head coach Jamie Crocker. Taylor was also recruited by the University of Houston.

Personal: He is majoring in American Studies at UW.



SINGLE-GAME CAREER HIGHS

Solo: 2 at Fresno State, 2022

Assisted: None

Total tackles: 2 vs. Fresno State, 2022

KOLBEY TAYLOR GAREER STATISTICS

					SACKS/	TFL/		FR/		INT/
YEAR	G	UT	ΑT	TT	YDS	YDS	FF	YDS	PBU	YDS
2022	9	3	0	3	0.0//0	0.0/0	0	0/0	0	0/0
Totals	9	3	0	3	0.0/0	0.0/0	0	0/0	0	0/0





CENTER
6-2, 323, JUNIOR
VICTORVILLE, CALIF.
(OAK HILLS)




UW This Season: Tulafono is one of the top centers in the conference and will be a eteran presence on the offensive line this season.

2022: Tulafono played in a started all 13 games for the Cowboys. He made all the offensive line calls for the Cowboys and in his first year as a starter Tulafono helped block for 1,000-yard rusher. Tulafono was named Second Team All-Mountain West Conference by Pro Football Focus (PFF) in 2022 and earned Fourth Team honors from Phil Steele. He helped pace an offensive line that helped the Pokes rank third in the MW in rushing offense and third in the conference and No. 30 in the nation in sacks allowed.

2021: Tulafono appeared in 12 games on the offensive line and on special teams. He saw time at both center and guard. He was a part of an offensive line that saw both running backs in Xazavian Valladay and Titus Swen earn All-MW honors.

2020: He did not appear in any games in his first season with the program.



High School: Nofoafia Tulafano is rated as a three-star recruit by 247sports.com. He was also named a two-star recruit by Rivals. He was a leader of an offensive line that was one of the top rushing teams in the area. He also played on defense, as he recorded nearly four tackles per game. He was invited to play in the 2020 Polynesian Bowl played in Hawai'i in January. He was also named to 2019 Watch List for the Polynesian High School Football Player of the Year Award. The Award is presented annually to the most outstanding senior high school football player of Polynesian ancestry. He was recruited by Arizona, BYU, Hawai'i and New Mexico.

Personal: He is majoring in American Studies at UW.

NOFOAFIA TULAFONO CAREER STATISTICS

Games Played: 25 (12 in 2021, 13 in 2022)

Games Started: 13 (13 in 2022)



2023 WYOMING COWBOYS

THE COWBOYS



JACK=WAISH

OFFENSIVE LINE 6-3, 309, SOPHOMORE PALATINE, ILL. (FREMD)



UW This Season: Walsh had a strong spring and finished at the top of the depth chart at the right guard position.

2022: Walsh appeared in 11 games with two starts for the Cowboys. He started back-to-back games against New Mexico and Utah State. He helped pace an offensive line that helped the Pokes rank third in the MW in rushing offense and third in the conference and No. 30 in the nation in sacks allowed. He earned academic All-Mountain West honors.

2021: Redshirted for the Cowboys in his first season with the program.

High School: Jack Walsh was rated as a threestar recruit by 247 Sports. Walsh was also rated at the No. 65 overall recruit in the talent rich state of Illinois by 247 Sports. The state of Illinois




did not play high school football in the fall of 2020. In 2019, Walsh's Fremd High team advanced to the Second Round of the Class 8A State Playoffs. Class 8A is the largest classification in the state of Illinois. He played for head football coach Lou Sponsel at Fremd High. His father, John Walsh, lettered for the Cowboys as a reserve offensive lineman in 1988 and was part of Wyoming's 1987 and '88 Western Athletic Conference Championship teams. Jack Walsh was also recruited by Kent State.

Personal: He is majoring in Kinesiology and Health Promotion at UW.

JACK WALSH GAREER STATISTICS

Games Played: 11 (11 in 2022) Games Started: 2 (2 in 2022)





TIGHT END
6-3, 241, GRADUATE STUDENT
BUFFALO, MINN.
(BUFFALO)



UW This Season: Welch will be one of the top tight ends in the conference this season and will also be one of the top offensive weapons for the Cowboys. He earned second team All-Mountain West by Athlon Sports.

2022: Welch appared in 12 games with 12 starts. He was the only Mountain West tight end to rank in the Top 10 in the MW in TD receptions last season, with five TDs. He tied for No. 4 in the Mountain West in TD receptions, with five total. Welch received an "A" grade from PFF (Pro Football Focus) for the 2022 season. He caught 22 passes for 308 yards, averaging 14.0 yards per reception. His best game of the season was in the Arizona Bowl vs. Ohio, catching five passes for 91 yards and 1 TD. His TD receptions last season went for: 14 yards vs. Air Force, 17 yards vs. Ohio, 19 yards at BYU, 29 yards at New Mexico and 47 yards at New Mexico. Welch was named First Team All-Mountain West in 2022 by Pro Football Focus (PFF), Third Team by Phil Steele and Honorable Mention by Mountain West head coaches and media. He recorded a catch in 10 of the 12 games last season. He was a member of the 2023 Hampshire Honor Society for his academic achievements. He earned academic All-Mountain West honors.

2021: Welch appeared in 12 games for the Cowboys with 11 starts. He ranked fifth on the team with 19 catches on the season. He recorded 163 yards receiving for 8.6 per catch. He also added two touchdowns on the season. He recorded a career-high four catches against Hawaii in a contest where he recorded 32 receiving yards. He added two receptions in four games during the season. He added a game winning touchdown for the Cowboys in the closing moments against Montana State. He recorded a career-long 32-yard touchdown catch against Fresno State. It was a season-high in receiving yards in the contest against the Bulldogs. He was named Academic All-MW.



2020: Welch appeared in all six games with five starts. He finished the season with five catches for 95 yards. He averaged 19 yards per reception. He recorded two catches for 55 yards with a career-high 30 yard reception at Colorado State. He added two catches for 16 yard against New Mexico. He helped pave the way for Cowboy running back Xazavian Valladay to lead the MW in rushing in 2020, averaging 110.0 yards per game. Named Academic All-MW.

2019: Welch had a strong true freshman season with the Cowboys. He appeared in seven games with one start. . He did not record any statistics for the season.

He helped pave the way for running back First Team All- MW Xazavian Valladay to record a 1,000-yard rushing season.

High School: Treyton Welch was a two-time Associated Press First Team All-State selection in Minnesota, earning the honor as a wide receiver/tight end both his junior and senior seasons. Welch was named a finalist for the Minnesota Mr. Football Award as a senior. He was ranked as the No. 10 recruit in the state of Minnesota by 247 Sports. His senior season, he led the state of Minnesota with 1,032 receiving yards during the regular season. His 13 touchdown receptions ranked second in the state, and his 60 receptions ranked third. In a first round playoff game versus Prior Lake, Welch added 11 receptions for 270 yards and caught three TD passes to improve his season totals to 1,302 yards on 71 receptions and 16 TD receptions. Welch averaged 144.7 yards per game and 18.3 yards per catch. He was selected to and played for the North All-Stars in the 2018 Minnesota High School All-Star Game on Dec. 15, 2018. Welch helped lead Buffalo High to a 7-3 overall record and a 6-2 conference record in the North Central-Blue League to finish in second place. Buffalo qualified for the Minnesota, Class 6A State Playoffs, the largest classification in the state. Buffalo lost in the first round of the state playoffs to Prior Lake in a high scoring, 52-42, game. Welch was also an outstanding high school hockey player. He played for football coach Todd Bouman at Buffalo High School. He was also recruited by North Dakota State and Ivy League member Brown University.

Personal: He is majoring in Education at Wyoming.

SINGLE-GAME CAREER HIGHS

Catches: 5 vs. Ohio, 2022 Yards: 91 vs. Ohio, 2022 Long: 47 vs. New Mexico, 2022 Touchdowns: 2 vs. New Mexico, 2022

Treyton welch career statistics

RECEIVING									
YEAR	G	REC	YARDS	AVG REC	AVG GAME	TDS	LONG		
2019	7	0	0	0.0	0.0	0	0		
2020	6	5	95	19.0	15.8	0	30		
2021	12	19	163	8.6	13.6	2	32		
2022	12	22	308	14.0	25.7	5	47		
Totals	37	46	566	12.3	15.3	7	47		



ISAAG WHITE

FREE SAFETY
6-1, 205, JUNIOR
POTTSTOWN, PA.
(MALVERN PREP)



UW This Season: White will once again be at the strong safety position for the Cowboys and will be one of the tops at his position in the Mountain West.

2022: White appeared in all 13 games with 13 starts for the Cowboys. He recorded 66 tackles on the season with 47 solo stops and 19 assisted tackles. He also recorded four tackles for loss and added three pass breakups. He tied a career-high with nine tackles against Colorado State. He followed that game up with eight tackles against Boise State. He had six tackles and 1.5 tackles for loss against Utah State and finished with seven stops in a contest at BYU. He earned academic All-Mountain West honors.

2021: White played in all 13 games for the Pokes with four starts. He finished the season with 34 total tackles with 26 solo stops and eight assisted tackles. He also added two tackles for loss and one sack. He also recorded one interception and one pass breakup. He blocked one kick on the season coming against Boise State. He recorded a career-high nine tackles against



Hawaii, as he had eight solo stops in the game. He added seven tackles for the Cowboys in the Famous Idaho Potato Bowl against Kent State. He recorded two tackles for loss and one sack in that contest. He recorded his first career interception against Utah State. He added four tackles in that game. He was named Academic All-MW.

2020: White appeared in one game for the Cowboys. He played against UNLV and recorded one tackle, which was also a half tackle for loss.

High School: Isaac White is a two-star recruit according to Rivals.com. This past season at Malvern Prep he earned Second Team Inter-Academic Leagues. He spent his junior season in Denver at Mullen High School grabbing 31 catches for 438 yards and a touchdown offensively. On defense, White recorded 33 tackles and added an interception and tackle for loss at Mullen. White also excels on the basketball court playing a key role on both teams at Malvern Prep and Mullen High School. He was also recruited by Colorado State, New Mexico State, Eastern Michigan, Air Force and Army.

Personal: He is majoring in Marketing at Wyoming.

SINGLE-GAME CAREER HIGHS

Solo: 8 vs. Hawaii, 2021 Assisted: 6 vs. Utah State, 2022 Total tackles: 9 vs. Colorado State, 2022 Tackles for Loss: 1.5 vs. Utah State, 2022

ISAAG WHITE GAREER STATISTIGS										3
YEAR	G	UT	ΑT	TT	SACKS/ YDS	TFL/ YDS	FF	FR/ YDS	PBU	INT/ YDS
2020	1	0	1	1	0.0/0	0.5/1	0	0/0	0	0/0
2021	13	26	8	34	1.0/3	2.0/8	0	1/0	1	1/0
2022	13	47	19	66	0.5/3	4.0/10	0	0/0	3	0/0
Totals	27	73	28	101	1.5/6	6.0/18	0	1/0	4	0/0





WIDE RECEIVER 6-1, 207, GRADUATE STUDENT COLORADO SPRINGS, COLO. (PINE CREEK)



UW This Season: Wieland returns as one of the top offensive weapons for the Cowboys and a key member of special teams.

2022: Wieland appeared in all 13 games with four starts. He finished the season with 23 catches for 299 yards and one touchdown. He also rushed six times for 19 yards with two touchdowns. He recorded a career-high six catches for a career-high 94 yards against Utah State. He added five catches for 53 yards against Northern Colorado. Wieland added two catches for 44 yards and a touchdown against San Jose State. He added rushing scores for the Brown and Gold in contests against BYU and Boise State. He was a member of the 2023 Hampshire Honor Society for his academic achievements. He earned academic All-Mountain West honors.

2021: Wieland played in all 13 games with one start. He saw time at wide receiver and on special teams. He recorded four catches for 60 yards on the season. He had a career-high two catches for 22 yards against Hawaii. He also added a catch for 23 yards against Utah State and one catch for 15 yards against Boise State. He added two tackles for the Cowboys on special teams with one against New Mexico and one against Hawaii. He was named Academic All-MW.

2020: Wieland was a key member of the Cowboy scout team, but did not appear in any contests during the 2020 season.


2019: Wieland saw time last season for the Cowboys at the wide receiver position and on special teams. He saw action in 11 games. He did not record any statistics for the season.

2018: Wieland redshirted during the 2018 season.

High School: Graduate of Pine Creek High School. Wieland had 87 catches for 1,402 total yards over his three year varsity career. His senior year he

averaged 17.2 yards per reception and 61.8 yards per game, along with 8 touchdowns. Wieland finished on the 4A Colorado All-State First Team for his efforts during his senior season.

Personal: He is majored in finance at Wyoming and is working on his MBA.



SINGLE-GAME CAREER HIGHS

Catches: 6 vs. Utah State, 2022 Yards: 94 vs. Utah State, 2022 Long: 39 vs. Utah State, 2022 Touchdown Receptions: 1 vs. San Jose State, 2022

<u>W L</u>	17~77						<u>പെന്ന</u> ർ				
RECEIVING											
YEAR	G	REC	YARDS	AVG REC	AVG GAME	TDS	LONG				
2019	11	0	0	0.0	0.0	0	0				
2020	0	0	0	0.0	0.0	0	0				
2021	13	4	60	15.0	2.6	0	23				
2022	13	23	299	13.0	23.0	1	39				

WYATT WIELAND CAREER STATISTICS

10.0 27 359 13.3 **Totals** 36



GARSON=YORK

LONG SNAPPER 6-1, 201, SOPHOMORE McKINNEY, TEXAS (ROCK HILL)



UW This Season: York will once again handle the snapping duties for the Cowboys.

2022: York appeared in all 13 games for the Pokes. He snapped for field goal kicker John Hoyland, an All-Mw performer who made 22 of 25 field goals (88.0 percent) in 2022. He also snapped for punter Clayton Stewart, who ranked No. 3 in the Mountain West and No. 33 in the nation in punting, averaging 43.8 yards per punt in 2022.

High School: Carson York recorded the top overall score as a long snapper at the Kohl's Texas Showcase and was ranked as the No. 9 long snapper in the country by Kohl's Professional Football Camps that specializes in Kicking, Punting, Long-snapping, and Athletic Development. He played outside linebacker and was the starting long snapper at Rock Hill High School in McKinney, Texas. He earned Academic All-District honors at Rock Hill High School as a senior. His brother, Cade, is an All-SEC kicker at LSU. York played for head football coach Mark Wilkinson at Rock Hill High.

Personal: He is majoring in American Studies at UW.







MITCHELL ANDERSON

RUNNINGBACK 5-8, 183, SOPHOMORE FOLSOM, CALIF. (FOLSOM)

25

UW This Season: Anderson will provide depth this season for the Cowboys. 2022: Anderson did not appear in any contests for the Cowboys, but was a member of the UW scout team. **2021:** Redshirted during the 2021 season. **High School:** Graduate of Folsom High School. Played running back in high school Recruited by Sacramento State, Boise State and UC Davis. **Personal:** He is majoring in Energy Resource Management and Development at UW.



CHARLIE COENEN

WIDE RECEIVER
6-0, 194, REDSHIRT FRESHMAN
CHANHASSEN, MINN,
(CHANHASSEN)

UW This Season: Coenen will add depth to the wide receiver group this season. 2022: Coenen redshirt in his first season with the program. High **School:** Charlie Coenen was selected as an All-District player three times during his high school career, and he was named to the 2021 Minneapolis Star Tribune Second Team All-Metro team. Coenen was also named District Co-Offensive Player of the Year and was selected as the Chanhassen High Team and Offensive MVP. His senior season, he caught 31 passes for 726 vards and scored eight receiving touchdowns. Coenen averaged 23.4 yards per reception and 90.8 receiving yards per game. He added 26 rushing attempts for 156 yards and scored two rushing touchdowns. As a return specialist, he returned four punts for 71 yards and averaged 17.6 yards per punt return and returned two kickoffs for 22 yards. He helped lead Chanhassen to a 6-3 record and the First Round of the Minnesota Class AAAAA State Playoffs. Class AAAAA is the second largest classification in the state of Minnesota. In 2020, Coenen was named to the 2020 High School Football America Minnesota Academic All-America Team. He played for head coach Cullen Nelson. Coenen was also recruited by North Dakota State. **Personal**: He is majoring in Kinesiology and Health Promotion at UW.



UW This Season: Cox will add depth to the defensive end position for the Cowboys this season. **2022:** Missed the season with an injury. **Before UW:** He spent one season at Alabama and did not appear in any games for the Crimson Tide. He spent time at Tyler Junior College. **High School:** He graduated from Manvel High School. He had 40 tackles and 7.5 sacks as a senior. **Personal:** He is majoring in American Studies at UW.



JEVON DAVIS

FREE SAFETY
6-0, 203, SOPHOMORE
CASPER, WYO.
(BLACK HILLS STATE)

UW This Season: Davis will add depth to the defensive backfield for the Cowboys. **Before UW:** Jevon Davis transferred to Wyoming in the spring of 2023 from Black Hills State, where he began his college career in the COVID season of 2020. In his sophomore season of 2022, Davis appeared in 10 games for the Yellow Jackets and was credited with 12 tackles. He played his high school football at Kelly Walsh High School in Casper, Wyo. His senior season of 2019, Davis earned Second Team Class 4A All-East Conference honors as both a defensive back and punter. He also earned All-State honors in the 2020 Indoor Track and Field season as part of Kelly Walsh's 4 x 200 State Championship Relay Team. During his high school career at Kelly Walsh High, he played for head coaches Jon Vance and Aaron Makelky. Davis' older sister, Jerayah Davis, was an All-America sprinter and long jumper at the University of Wyoming, who ended her career in the 2018-19 season. **Personal:** He is majoring in Zoology at UW.



HUHANG DAY

DEFENSIVE END
6-4, 244, SOPHOMORE
COPPEROPOLIS, CALIF.
(MODESTO C.C., CALIF.)

0

UW This season: Day will add depth to the defensive end position for the Cowboys. Before Wyoming: Ethan Day came to Wyoming in the spring of 2023 after playing one season at Modesto Community College in Modesto, Calif., in 2022. He earned Honorable Mention All-Valley Conference honors as a freshman at Modesto C.C. Day was a part of a Modesto team that finished the 2022 season tied for No. 17 in the Final 2022 JC Athletic Bureau Poll of California Community College Football Coaches. He played in nine of Modesto's 11 games in 2022, recording 16 total tackles, 6.0 tackles for loss for 28 yards and 3.0 sacks for 18 yards. Day had a season-high four tackles in Modesto's season finale against the eventual California Junior College State Champion, College of San Mateo. Modesto met San Mateo in the California Community College Athletic Association (CCCAA) Northern Region State Semifinals. Day had a season best 2.0 tackles for loss versus Fresno City and his 3.0 sacks came in three separate games. He played for head football coach Rusty Stivers at Modesto C.C. Day played his high school football at Ripon High School in Ripon, Calif., where he earned All-Region honors as a senior. He was also selected to and played in the 2022 Bay Area Cali Classic High School Senior Bowl. His Valley Team defeated the Bay Area Team 28-21 in overtime, and Day was named the Valley Team's Defensive MVP. He was also named the Outstanding Defensive Player of the Trans-Valley League as a senior. Day recorded 70 tackles, 7.0 tackles for loss, 5.0 sacks and five forced fumbles his senior season. He played for head football coach Chris Musseman at Ripon High. Personal: He is majoring in Management at UW.

136




JOSH DIXON

CORNERBACK 5-11, 178, REDSHIRT FRESHMAN McKINNEY, TEXAS (McKINNEY)

UW This Season: Dixon will add depth to the defensive backfield for the Cowboys **2022:** He did not appear in any games with the Cowboys last season, as he redshirted in his first season at UW.**High School:** Josh Dixon is rated as a three-star recruit by both 247 Sports and ESPN. He played at McKinney High in McKinney, Texas, which competes in Class 6A, the Jargest classification in the state of Texas. Dixon also plays basketball for McKinney High. He played for head football coach Marcus Shavers. Dixon was also recruited by Air Force, Army Liberty, Navy, New Mexico and Utah State. **Personal:** He is majoring in Construction Management at UW.



UW This Season: Drewes made the change to the offensive line in fall camp and will add depth to the position this season. 2022: Drewes appeared in six games for the Cowboys, but did not record any statistics on the season. He was a member of the 2023 Hampshire Honor Society for his academic achievements. He earned academic All-Mountain West honors. 2021: Drewes did not appear in any games with the cowboys but added depth to the interior of the defensive line. Before Wyoming: Played at Northern Colorado. He appeared in two games with two tackles for the Bears. High School: Played football, baseball and wrestled at Skyline High School. Lettered four times in football, three in baseball and once in wrestling. First team All-State senior year. Earned All-Conference honors sophomore through senior season. Team captain junior and senior season. Personal: He is majoring in Law at UW.



BENDEFORENGINE

NOSE TACKLE
6-1, 268, SOPHOMORE
ANAHEIM, CALIF.
(SERVITE)

UW This Season: Florentine will add depth to a very talented group of interior defensive lineman for the Cowboys. **2022:** Florentine appeared in two games for the Cowboys. He finished the season with one tackle coming against Fresno State. **2021:** Redshirted during his first season with the program. **High School:** Graduate of Servite High School one of the nation's top programs. He was a First Team Team All-Trinity League Defensive player, Florentine was a three-year varsity letterman. As a senior in a shortened season, he tallied 26 tackles including a team-high six tackles for loss. **Personal:** He is majoring in Construction Management at UW.



GAYADEN DHAWKING

LINEBACKER
6-3, 210, REDSHIRT FRESHMAN
HIGHLANDS RANCH, COLO.
(VALOR CHRISTIAN)

UW This Season: Hawkins had a strong spring and will be in the mix at the linebacker position and specials teams for the Cowboys. 2022: Hawkins appeared in two games for the Cowboys. He did not record any stats in those contests against Fresno State and Ohio. High School: Cayden Hawkins is a three-star recruit as ranked by ESPN. He was credited with 78 total tackles his senior season, including 28 solo tackles, 10.0 tackles for loss, 3.0 sacks, three quarterback hurries, one forced fumble and one fumble recovery. For his career, Hawkins made 116 tackles, including 41 solo tackles, had 14.0 tackles for loss, 4.5 sacks, four quarterback hurries, one pass breakup, three forced fumbles and one fumble recovery. He helped lead Valor Christian to a 13-1 overall record and the No. 1 seed in the Colorado Class 5A State Championships in 2021. Valor Christian advanced all the way to the State Championship Game vs. Cherry Creek. Class 5A is the largest classification in the state of Colorado. He played for head coach Donnie Yantis. Hawkins was also recruited by North Texas and Northern Colorado. Personal: He is majoring in Entrepreneurship at UW.



JEREMY HOULINGSWORTH

RUNNING BACK 5-9, 210, JUNIOR LONGMONT, COLO. (SKYLINE)

UW This Season: Hollingsworth had a strong spring and will add depth to the running back position. 2022: Hollingsworth missed the season with an injury. 2021: Hollingsworth appeared in six games as a reserve running back and on special teams. He recorded one rush on the season for two yards in a contest against Ball State. 2020: Hollingsworth appeared in two games for the Cowboys, but did not record any statistics. **2019:** Hollingsworth redshirt during his first season with the Cowboys. High School: A graduate of Skyline High School. 05.9 yards per game, Hollingsworth rushed for 4,766 yards and scored 66 rushing touchdowns in 45 career games. He also caught 48 passes in his prep career for 492 yards and three touchdowns. While leading his team to the Class 4A state championship game as a senior, Hollingsworth was second in Class 4A with 1,833 rushing yards and 25 rushing touchdowns. Personal: He is majoring in American Studies at UW.



UW This Season: Johnsen had a strong spring and will bring depth to the offensive line this fall. 2022: Johnsen redshirted for the Cowboys during his first season with the program. High School: Rex Johnsen is rated as a three-star recruit by 247 Sports. 247 Sports ranks Johnsen as the No. 15 overall recruit in the state of Iowa this season. Johnsen was named to the 2021 Des Moines Register All-State Class A First Team as an offensive lineman. He also was named First Team All-State Class A as an offensive lineman by the Iowa Print Sports Writers Association. Johnsen played offensive tackle and defensive end for Logan-Magnolia High. His senior season, Johnsen was credited with 34 tackles, including 22 solo tackles, 11.0 tackles for loss and 5.5 sacks. His junior season, he made 46 tackles, with 28 of them being solo tackles. He added 9.5 TFLs and 4.0 sacks as a junior. Johnsen helped lead Logan-Magnolia to a 9-2 record his senior season and the Quarterfinals of the 2021 Class A State Playoffs. Johnsen also competes for his high school wrestling team. His junior season, he placed second at the Iowa Class 1A State Wrestling Championships at 285 pounds, while his Logan-Magnolia High team finished third in the team standings. Johnsen played for head football coach Matt Straight. Johnsen was recruited by Iowa State, Nebraska and North Dakota State. **Personal**: He is majoring in Construction Management at UW.



ANDREW-JOHNSO

FREE SAFETY 6-1, 191, SOPHOMORE CHEYENNE, WYO. (CENTRAL)

UW This Season: Johnson had a strong spring and finished second on the depth chart at the strong safety position. 2022: Johnson redshirted and did not appear in any games for the Cowboys. 2021: Redshirted for the Cowboys in his first season with the program. High School: Andrew Johnson was named to the Sports Illustrated High School All-America Watch List prior to the 2020 season. Johnson was a unanimous Class 4A First Team All-State selection at wide receiver his senior season as selected by the Wyoming Coaches Association (WCA). Class 4A is the largest classification in the state of Wyoming. It was the second consecutive year he earned First Team All-State from the WCA at wide receiver. Johnson also earned First Team All-State from the WCA at defensive back both his junior and senior seasons. As a senior, he was runner-up for the WCA Offensive Player of the Year. Johnson led the state of Wyoming in receiving yards for all classifications his senior season, with 1,050 receiving yards. He averaged 105.0 receiving yards per game. Johnson also led the state in receptions, with 77. His top single-game performance of his senior season saw him catch six passes for 173 yards and one touchdown versus Thunder Basin High. His junior season of 2019, he was named to the Casper Star-Tribune Super 25 as a wide receiver, cornerback and punter. He played for head football coach Mike Apodaca. **Personal:** He is majoring in Construction. Management at UW.



WES KING

OFFENSIVE GUARD 6-5, 292, REDSHIRT FRESHMAN APPLETON, WISC. (APPLETON NORTH)



UW This Season: King had a strong spring finishing first on the depth chart at the left guard position. 2022: King redshirted and did not appear in any games for the Cowboys. High School: Wes King is rated as a three-star recruit by 247 Sports, which also ranks him as the No. 20 overall recruit in the state of Wisconsin this year. King was named First Team All-State as a defensive lineman by the Wisconsin Football Coaches Association on their WFCA Large School All-State team for 2021. He also earned First Team All-State as a defensive lineman on the 2021 Associated Press All-State Football Team. King was named First Team All-Fox Valley Association as both an offensive and defensive lineman in 2021. He was a unanimous choice on defense and was also named the Fox Valley Association Defensive Lineman of the Year. King helped lead Appleton North to a 10-3 record in 2021 and the Semifinals of the Division 1 Playoffs before losing to eventual state champion Franklin. Division 1 is the largest classification in the state of Wisconsin. He played for head coach Rob Salm. King was also recruited by Central Michigan and North Dakota State. Personal: He is majoring in American Studies at UW.



CHASE TOCKE

WIDE RECEIVER 6-3, 204, JUNIOR SAN ANTONIO, TEXAS (USC)

UW This Season: Locke will add depth to the wide receiver position. 2022: Locke did not appear in any games for the Cowboys. Before UW: Played at Southern Cal, but did not appear in any games. High School: He earned 2018 All-District first team honors as he had 36 catches for 672 yards (18.7 avg) with 8 TDs as a senior wide receiver at O'Connor High in Helotes (Tex.). He also played basketball at O'Connor. He spent his 2017 junior season at Boerne (Tex.)-Champion High, where he made All-District second team honors while catching 52 passes for 659 yards (12.7 avg) with 7 TDs. He also was on the basketball and track (sprinter and long and high jumper) teams at Boerne Champion. Personal: He is majoring in American Studies at UW.



UW This Season: Madsen will add depth to the fullback position for the Cowboys this season. 2022: Madsen did not appear in any games for the Cowboys. 2021: Redshirted for the Cowboys in his first season with the program. High School: Graduate of Mountain View High School. He recorded 5,500 all-purpose yards and 52 touchdowns playing both running back and quarterback, helping Mountain View to three straight games and Class 2A state championship titles in 2017 and 19. He was all-state in basketball and helped the Buffalos win the 2019 Class 3A athletic championship. **Personal:** He is majoring in Management at UW.



UW This Season: Marsh will add depth to the defensive backfield for the Cowboys. 2022: Marsh appeared in two games for the Cowboys and finished the season with one tackle. He recorded a solo stop for the Cowbovs against Hawaii. 2021: Redshirted for the Cowbovs in his first season with the program. High School: Jovan Marsh was rated as a three-star recruit by 247 Sports. Marsh was also rated as the No. 58 recruit by 247 Sports in the talent rich state of Illinois. His junior season, Marsh was credited with 40 total tackles, including 21 solo tackles, 2.0 tackles for loss, 1.0 sack, one interception, five pass breakups and one forced fumble. He returned four kickoffs for a 20.5 yard average and returned three punts for a 16.7 yard average. Marsh also ran track in high school. He played for head football coach Ron Dawczak. Marsh was also recruited by Army, Central Michigan and Eastern Michigan. Personal: He is majoring in Psychology at UW.



■KOA■MGINUYARIA

STRONG SAFETY, 6-0, 206 REDSHIRT FRESHMAN FREMONT, NEB. (BERGAN CATHOLIC)

UW This Season: McIntyre will add depth to the defensive backfield for the Cowboys this season. 2022: McIntyre redshirted and did not appear in any games for the Cowboys. High School: Koa McIntyre is ranked as a three-star recruit by 247 Sports. 247 Sports ranks McIntyre as the No. 12 overall recruit in the state of Nebraska this year. He was named to the 2021 Omaha World-Herald First Team All-Nebraska Football Team as a defensive back. The All-Nebraska Team represents the best players in the state from all classifications. While earning All-Nebraska honors as a defensive back, McIntyre played both ways for Archbishop Bergan High and was named the Class C-2 First Team All-State quarterback and the Class C-2 Honorary Captain by the Omaha World-Herald in 2021. He totalled 3,392 yards of total offense as a senior, including throwing for 2,131 yards and rushing for 1,261 yards. He accounted for a combined 50 touchdowns -- 34 passing and 16 rushing in 2021. On defense, McIntyre was credited with 35 total tackles including 23 solo stops, five interceptions that he returned for 223 yards, and 1.0 tackle for a loss. McIntyre led Fremont Bergan to the Class C-2 State Championship and a perfect 13-0 record. The Knights entered the 2021 State Playoffs as the No. 2 seed and ended the season defeating No. 1 seed Norfolk Catholic by a score of 49-20 in the State Championship Game. The Knights scored a total of 595 points in 2021 and averaged 45.8 points per game. Defensively, they allowed opponents only 148 points in 13 games for an average of 11.4 points per game. McIntyre played for head coach Seth Mruz. McIntyre was also recruited by Air Force, Army and North Dakota State. Personal: He is majoring in Management at UW.



THE RICHARDSON

RUNNINGBACK 6-1, 215, REDSHIRT FRESHMAN BELLEVUE, NEB. (BELLEVUE WEST)

UW This Season: Richardson had a strong spring and will add great depth to the running back position for the Cowboys. 2022: Richardson redshirt during his first season with the program. High School: LJ Richardson is ranked by 247 Sports as the No. 13 overall recruit in the state of Nebraska this year. He earned Omaha World-Herald First Team All-Nebraska Football Team honors in both 2020 and 2021. The All-Nebraska Team represents the best players in the state from all classifications. Richardson was also named to the 2020 and 2021 Omaha World-Herald First Team Class A All-State Teams. Class A is the largest classification in Nebraska.

His senior season, he ran for 2,180 yards and scored 35 touchdowns for the Thunderbirds to lead Class A in both rushing and scoring. Richardson led Bellevue West to a 10-2 season and entered the Class A State Playoffs as the No. 3 seed. Bellevue West advanced all the way to the Semifinals of the 2021 State Playoffs. He played for head coach Mike Huffman. Richardson was also recruited by Iowa State, Nebraska and Northern Illinois. Personal: He is majoring in History at UW.



UW This Season: Sandy will add depth to the center position this season after redshirting a season ago. 2022: Sandy redshirted during his first season with the program. High School: Luke Sandy earned Second Team Colorado All-State Class 5A honors as an offensive and defensive lineman his senior season of 2021. The All-State teams were presented by CHSAANow, Colorado Preps and MaxPreps and voted on by Colorado high school coaches. Sandy is projected as an offensive lineman for the Cowboys. He helped lead Legend High School to an 11-2 record in 2021. Legend entered the 2021 Class 5A State Playoffs as the No. 3 seed and advanced all the way to the semifinals of the state playoffs before losing to the eventual state champion Cherry Creek. Sandy was credited with 74 total tackles as a senior, including 42 solo stops. He added 9.0 tackles for loss, 6.0 sacks and two fumble recoveries. As a junior, Sandy made 61 total tackles, including 37 solo tackles, 9.0 TFLs, 1.0 sack, one force fumble and one pass breakup. His junior season he helped Legend post a 7-1 overall record. Legend advanced to the Semifinals of the 2020 State Playoffs as the No. 3 seed before falling to No. 2 seed Valor Christian in the semifinals. Sandy comes from the same high school as former Wyoming Cowboy Chad Muma. Sandy played for head coach Monte Thelen at Legend High School. **Personal:** He is majoring in Mechanical Engineering at UW.



UW This Season: Scheel will add depth to the offensive line of the Cowboys this season after a strong spring. **2022:** Scheel appeared in two games for the Cowboys in a reserve role. He helped pace an offensive line that helped the Pokes rank third in the MW in rushing offense and third in the conference and No. 30 in the nation in sacks allowed. **High School:** Graduate of Eden Prairie High School one of the top programs in the State of Minnesota. He played for head coach Mike Grant son of former Vikings head coach **Bud** Grant. **Personal:** He is majoring in Management at UW.



UW This Season: Schoenfeld will add depth to the tight end position for the Cowboys as a young and talented player. 2022: Schoenfeld redshirted during his first season with the program. High School: Isaac Schoenfeld is ranked by 247 Sports as a three-star recruit and the No. 1 recruit in the state of Wyoming. He was named First Team All-State Class 4A as a tight end by the Wyoming Coaches Association both his junior. and senior seasons and was a unanimous selection as a senior. Class 4A is the largest classification in Wyoming. He was named to the Casper. Star-Tribune Super 25 team as a junior. The 2021 Super 25 team will be announced in late December. Schoenfeld's senior season, he was utilized in multiple roles for the Rock Spring High team. He had 81 rushing attempts for 670 yards and scored six rushing touchdowns and caught 35 passes for 477 yards and eight receiving touchdowns. Schoenfeld accounted for 1,169 all-purpose yards. On defense, he was credited with 27 tackles, had 6.0 sacks, one interception, one fumble recovery and three pass breakups. Schoenfeld led Rock Springs High School to a 10-2 record and the 2021 State Championship game vs. Sheridan. He played for head coach Mark Lenhardt. Schoenfeld was also recruited by Montana State. Personal: He is majoring in Wildlife & Fish Biology/Management at UW.



UW This Season: Sell had a strong spring at the wide receiver position but was moved to cornerback to add depth to the position. **2022:** Sell did not appear in any games for the Cowboys during the season. **2021:** Redshirted for the Cowboys in his first season with the program. **High School:** Sell is a graduate of Laramie High School. He was an All-State selection. Sell led Class 4A in rushing with 160.2 yards per game. He ran for 1,602 yards in nine games played and averaged 7.1 yards per carry. He ran for 13 touchdowns on the season and had a long of 65 yards for a score at Rock Springs. Sell had the top three single-game rushing performances in Class 4A during the 2020 season, which include a career-best 322 yards versus Cheyenne South. He ran for more than 250 yards two other times in the season. **Personal:** He is majoring in Finance at Wyoming.



MAGIOUE SINGESTON

NICKEL 6-0, 190, REDSHIRT FRESHMAN EAST ANCHORAGE, ALASKA (GRANDVIEW, COLO.)

UW This Season: Singleton will add depth to the nickel position this spring. 2022: Singleton redshirted but did appear in two games during the season for the Cowboys. High School: Maligue Singleton is ranked as the No. 16 overall recruit in the state of Colorado by 247 Sports. His senior season he was credited with 100 tackles, including 41 solo tackles, six interceptions for 94 yards, four pass breakups, one fumble recovery and one blocked field goal. Singleton returned one of his interceptions for a touchdown in the 2021 season. For his career, he made 231 tackles. including 111 solo tackles, had 11 interceptions for 232 yards, five pass breakups, one fumble recovery, two forced fumbles and 2.0 tackles for loss. Singleton returned three of his career interceptions for touchdowns. He helped lead Grandview to a 10-3 record and the No. 4 seed in the Colorado Class 5A State Championships in 2021. Grandview advanced all the way to the Semifinals of State against No. 1 seed Valor Christian. Class 5A is the largest classification in the state of Colorado. During his career he played for head coaches John Schultz and Tom Doherty at Grandview. He follows other former Grandview players Eddie Yarbrough and Tanner Gentry and current Cowboys Gunner Gentry and Mason Schultz to Laramie. Singleton was also recruited by Colorado State. **Personal**: He is majoring in Elementary Education at UW.



UW This Season: Sjogren will add depth to the defensive end position for the Cowboys after a strong spring. 2022: Sjogren appeared in four games for the Cowboys in a reserve role. He did not record any stats during the season. He earned academic All-Mountain West honors. **High School:** Kevin Sjogren played both tight end and linebacker for Palisade High School in Palisade, Colo. Sjogren earned First Team All-State Class 3A honors as a junior in 2020 as selected by the Colorado High School Football Coaches and presented by the Colorado High School Activities Association (CHSAA), Colorado Preps and MaxPreps. His senior season of 2021, he recorded 161 tackles, including 70 solo tackles, 2.0 sacks, 1.0 tackle for loss, four quarterback hurries, one interception, two pass breakups and two forced fumbles. On offense, he had seven catches for 104 yards and one receiving touchdown as a senior. For his career, he totalled 279 total tackles, 132 solo tackles, five interceptions, 4.5 sacks, two forced fumbles and averaged 8.2 tackles per game. He helped lead Palisade to a 9-3 overall record and the Quarterfinals of the 2021 Colorado Class 3A State Championships. He played for head coach Joe Ramunno at Palisade High. Ramunno is a former Wyoming Cowboy offensive lineman who earned All-WAC honors and Honorable Mention All-America honors in 1983 and '84 and went on to be inducted into the UW Athletics Hall of Fame. **Personal**: He is majoring in Mechanical Engineering at UW.



EVAN SVOBODA

QUARTERBACK 6-5, 245, SOPHOMORE MESA, ARIZ. (SNOW C.C., UTAH)

UW This Season: Svoboda had a strong spring and sits second on the depth chart at the quarterback position. 2022: Svoboda did not appear in any games for the Cowboys. Before Wyoming: Evan Svoboda joins Wyoming Football after playing his freshman season at Snow College in Ephraim, Utah. Svoboda had originally been recruited by Wyoming out of Red Mountain High School in Mesa, Ariz. He will have three years of eligibility remaining. The native of Mesa, Ariz., also had a number of FCS scholarship offers coming out of high school, including offers from Abilene Christian and Illinois State, but decided to play at the junior college level as a college freshman. He played in a back-up role as a freshman and was part of a Snow College team that was ranked No. 1 in the nation during the 2021 season and ended the season ranked No. 5 in the nation in the final NJCAA national rankings. Svoboda had an outstanding senior season in high school in 2020, completing 87 of 156 pass attempts for 1,286 yards in a seven-game, COVID-shortened season. He threw 13 touchdown passes as a high school senior. An outstanding all-around athlete, Svoboda also played basketball and was an All-Region performer in track and field at Red Mountain High. He qualified for the State Championships in both the javelin and triple jump, while setting a school record in the javelin of 170' 4". Svoboda was named his school's Scholar-Athlete of the year as a senior, achieving a 3.86 gpa. His parents are Nicole and Scott. Personal: He is majoring in Finance at UW.



UW This Season: Talich will add depth to the linebacker position and be a key member of special teams for the Cowboys this season. **2022:** Talich appeared in five games in a reserve role and on special teams. He did not record any statistics during the season. He earned academic All-Mountain West honors. **2021:** Redshirted for the Cowboys in his first season with the program. **High School:** Talich played at Cody High School. Led his team to a state title in 2020 recording 128 tackles and four interceptions. He rushed for 567 yards rushing and six touchdowns. He was an all-state selection. His father Jim played with the Wyoming Cowboys from 1994-97. **Personal:** He is majoring in exploratory studies at Wyoming. **Personal:** He is majoring in Construction Management at UW.



JJ_UPHOM

OFFENSIVE TACKLE 6-5, 285, SOPHOMORE BAKERSFIELD, CALIF. (GARCES MEMORIAL)

UW This Season: Uphold will bring depth to the tackle position for the Cowboy offense this season. 2022: He did not appear in any games for the Cowboys. 2021: Redshirted for the Cowboys in his first season with the program. He moved to offensive tackle after spring football in 2022. High School: JJ Uphold was rated as a three-star recruit by 247 Sports and was ranked as the No. 180 high school football recruit in the deep recruiting class from the state of California this year. Uphold played both tight end and defensive end at Garces Memorial High in Bakersfield, Calif. He is projected to play defensive tackle for the Cowboys. Uphold recorded 35 total tackles, including 5.0 tackles for loss and 1.0 sack his junior season of 2019. California high schools did not play football in the fall of 2020. An outstanding basketball player in high school, he started from his freshman season on at Garces Memorial. As a junior, he averaged 12.5 points and 9.2 rebounds, while leading his team to a 21-10 record and earning First Team All-Area honors. On his Twitter account (@Uphold Jj), he has a video showing him completing a 58-inch box jump. His father, Don, is a chemical engineer for an oil company and due to his father's career Uphold lived in Bangladesh, Indonesia, Kuwait and Calgary before his family settled in Bakersfield prior to his seventh grade year in school. Uphold played for head football coach Paul Golla. Uphold was also recruited by Fresno State, New Mexico and Cal Poly. **Personal:** He is majoring in entrepreneurship at Wyoming.



TJ_URBAN

STRONG SAFETY 6-1, 203, REDSHIRT FRESHMA OMAHA, NEB. (MILLARD SOUTH)


UW This Season: Urban returned from injury this spring and will bring depth to the defensive backfield for the Cowboys. 2022: He missed the season with an injury. High School: He was a three-star recruiting according to 247Sports. He was one of the top players in Nebraska. As a guarterback, He threw for over 2,500 yards and rushed for over 3,200 yards. He had 36 touchdowns in his career. He also had 50 tackles on the defensive side of the ball. He was an All-State selection for Millard South. **Personal:** He is majoring in Business Economics at UW.



BRENNDAN WARAD

FREE SAFETY 5-11, 192, SOPHOMORE RANCH SAN MARGARITA, CALIF. (MISSION VIEJO)

UW This Season: Warady will add. Depth to the defensive backfield for the Cowboys. 2022: He did not appear in any games for the Brown and Gold. **2021:** Redshirted for the Cowboys in his first season with the program. High School: He is a graduate of Mission Viejo High School. Earned All-South Coast League honors. Personal: He is majoring in business at Wyoming. Personal: He is majoring in American Studies at UW.



▘▘▘**▘**

DEFENSIVE END 6-5, 240, SOPHOMORE PLEASANTON, NEB (PLEASANTON)

UW This Season: Westland will add depth to the defensive end position. and finished the spring second on the depth chart at one of the defensive end positions. 2022: He did not appear in any games for the Cowboys last season. 2021: Redshirted for the Cowboys in his first season with the program. High School: Tyce Westland comes to Wyoming as a very versatile athlete, who played primarily linebacker and wide receiver in high school but also played part-time at running back and guarterback as a senior. He is projected as a defensive end for the Cowboys. His senior season, he was named the Kearney Hub 6/8-Man Player of the Year, playing in Class D2, which is 8-man football. He also earned First Team Kearney Hub All-Class D2 as a wide receiver, and the Grand Island Independent named him to its First Team All-State Class D2 team as a receiver. In 10 games his senior season, Westland was credited with a team high 127 total tackles (58 solos and 69 assists), playing primarily at linebacker but he also played some defensive end and safety. He recorded 8.5 tackles for loss, four interceptions, seven pass breakups, four forced fumbles and three fumble recoveries. From his receiver position, he caught 39 passes. for 843 yards, averaged 21.6 yards per reception and scored 15 receiving touchdowns. He added 245 rushing yards on 33 attempts and scored three rushing touchdowns. All total, he accounted for 1,088 all-purpose vards and scored 18 TDs. Westland helped Pleasanton advance to the Quarterfinals of the 2020 Nebraska Class D2 State Playoffs. As a junior, he led Pleasanton High School to the Nebraska Class D2 State Championship Game where they finished as the runner-up for the state title. Westland was named to the Lincoln Journal-Star First Team All-State team as a wide receiver his junior season. He led his team with 147 total tackles, including 74 solos and 73 assists in 13 games. He also intercepted three passes to rank second on his team. On offense, he led his team in all three major receiving categories, with 54 receptions for 955 yards and 13 touchdowns. Westland also earned Academic All-State honors in high school, played basketball and was a hurdler on his track and field team. He played for his father, Ricci Westland, who is the head coach at Pleasanton Hig. Personal: He is majoring in American Studies at UW.



JADEN WATERIAMS

DEFENSIVE TACKLE 6-4, 278, REDSHIRT FRESHMAN INGLEWOOD, CALIF. (CAMPBELL HALL)

UW This Season: Williams will add depth to the defensive line for the Cowboys sitting second on the depth chart at the defensive tackle position. 2022: Williams appeared in three games for the Cowboys. He finished the season with two tackles. He had a stop against Fresno State and recorded one against Ohio in the Barstool Sports Arizona Bowl. High School: Jaden Williams was credited with 70 total tackles, including 48 solo tackles, 15.0 tackles for loss, 11.0 sacks, 26 quarterback hurries, one fumble recovery, one forced fumble, one pass breakup and one interception his senior season at Campbell Hall High School in North Hollywood, Calif.. Williams helped his Campbell Hall High team post a 10-1 record for the 2021 season. Campbell Hall entered the California Southern Section Division 6 Playoffs with a 10-0 record before losing in the opening round to Santa Barbara. He played for head coach Dennis Keyes at Campbell Hall. Keyes played for UCLA in Wyoming's 2004 Las Vegas Bowl game versus the Bruins. Williams was also recruited by Nevada and UNLV. Personal: He is majoring in Business Economics at UW.



UW This Season: Wilson will add. Depth to the defensive backfield for the Cowboys. Before UW: Daylen Wilson is transferred to Wyoming in the spring of 2023 from Cal Lutheran University in Thousand Oaks, Calif. In 10 games during the 2022 season, Wilson was credited with 24 total tackles, including 17 solo stops, one interception, one forced fumble, one fumble recovery, four pass breakups, 1.0 sack and 1.5 tackles for loss. He played a key role in a fourth-quarter comeback win versus Pacific Lutheran, recovering a fumble and intercepting a pass in the fourth quarter to help preserve Cal Lutheran's 17-14 victory. Wilson had a career high seven tackles in a 35-27 win over Puget Sound, and had five tackles and a season best two pass breakups vs. Pomona-Pitzer. In his redshirt freshman season of 2021, he had a season best five tackles in a 25-21 road victory at Puget Sound and the next week had a career best three pass breakups in a 35-14 win vs. La Verne. Wilson played for head football coach Anthony Lugo at Cal Lutheran. Wilson played his high school football at Monrovia High in Monrovia, Calif. He earned Second Team All-Valley honors as a high school senior in 2019 as a wide receiver/defensive back. He was credited with 35 total tackles as a high school senior with 29 solo tackles, 2.0 tackles for loss and two interceptions. Wilson also caught 45 passes for 890 yards and had 11 receiving touchdowns. He concluded the 2019 season with 1,215 all-purpose yards, including receiving, rushing, kick and punt return yardage. Wilson helped lead Monrovia High to a 10-2 record and the quarterfinals of the 2019 CIF Southern Section Division 9 Playoffs. He played for head coach Chris Williams at Monrovia High. Personal: He is majoring in Sociology at UW.



UW This Season: Young had a strong spring and will add depth to the linebacker group and be a member of special teams. 2022: Young appeared in 12 games for the Cowboys in a reserve role and on special teams. He finished the season with three tackles that were all solo. He had stops against San Jose State, New Mexico and Ohio in the Barstool Sports Arizona Bowl. 2021: Redshirted for the Cowboys in his first season with the program. High School: Micah Young was named to the 2019 Associated Press First Team Class 5A All-State team in Texas as a junior linebacker. He was ranked as a three-star recruit by 247 Sports and was the 256th overall ranked recruit in the state of Texas as a senior. Texas is one of the most talent-rich states for football recruits in the nation. Young helped lead Southside High to a 9-0 overall record in the regular season and a perfect 5-0 district record. Southside won its first round game of the 2020 Class 5A-D1 State Playoffs, defeating Jefferson, 52-0. Southside is scheduled to face Flour Bluff High in the second round on Dec. 17. As a junior, Young was credited with 170 tackles from his linebacker position and sacked opposing quarterbacks eight times. He played for head coach Ricky Lock at Southside High School in San Antonio. Young was also recruited by New Mexico and UTSA. Personal: He is majoring in Physiology at Wyoming.

UNIVERSITY OF WYOMING 2023 FOOTBALL SIGNEES

Transfers (5)

Name F

. Ht. Wt. Class Hometown (Last School)

AYIR ASANTE

WR 6-0 174 JR. FRANKLIN TOWNSHIP, N.J. (HOLY CROSS)

Ayir Asante is transferring to Wyoming from Holy Cross, an NCAA Football Championship Subdivision (FCS) school in Worcester, Mass. Asante earned Second Team All-Patriot League honors at wide receiver for the Crusaders in three consecutive seasons (2019, '20 and '21) as voted on by Patriot League head coaches. He also was named Second Team All-Patriot League by Phil Steele in 2021. Asante was selected as an Honorable Mention Freshman All-American by Hero Sports in 2019. He was honored as the Patriot League Offensive Player of the Week once during his junior season of 2021. Twice during his freshman season of 2019, he was named Patriot League Rookie of the Week. Over his career at Holy Cross, he caught 117 passes for 1,718 yards and scored 16 receiving touchdowns. Including kick return and rushing yardage, he totaled 2.273 all-purpose yards. In 2022, Asante caught 21 passes for 458 yards and five receiving touchdowns, while averaging 21.81 yards per catch with a long reception of 53 yards. He also returned five kickoffs for 71 yards in '22 and totaled 537 all-purpose yards. Asante helped lead Holy Cross to their fourth consecutive league title in '22, with a 12-1 overall record and a 6-0 Patriot League mark. Holy Cross entered the 2022 FCS Playoffs as the No. 8 seed, earning them a first round bye. In the second round, they defeated New Hampshire, 35-19. The Crusaders lost in the quarterfinal round to eventual FCS National Champion South Dakota State, 42-21. The Crusaders earned a spot in the FCS playoffs all four years Asante played at Holy Cross, with the 2022 quarterfinal being their best finish. Asante played for Holy Cross head football coach Bob Chesney. Asante played his high school football at St. Peter's Preparatory School in Jersey City, N.J. He earned First Team All-State honors for non-public schools as a senior and helped lead St. Peter's Prep to two consecutive runner-up finishes in the state football playoffs. Asante was also part of his track and field team's 4 x 200-meter state championship team.

DEVIN BODDIE JR.

WR 5-11 175 JR. MEMPHIS, TENN. (VANDERBILT)

Devin Boddie Jr. comes to Wyoming from Vanderbilt University of the SEC where he was part of the Commodores' program the past four seasons. His best season came in 2021 when he ranked fourth on the team, catching 29 passes for 263 yards and scoring one touchdown vs. Stanford, while appearing in 12 games. His longest reception of the '21 season went for 61 yards and was also the longest of any Commodore in the 2021 season. In 2022, he played in six games, catching three passes for 61 yards with his long reception being a 38-yard reception against Hawai'i. A very successful high school player in the state of Tennessee, Boddie played his senior year of high school football at Whitehaven High School in Memphis, Tenn., where he was rated a three-star recruit by ESPN, Rivals and 247 Sports and earned All-State honors. Entering his senior season of high school, he was ranked by 247 Sports as the No. 23 best recruit in the state of Tennessee. He transferred to Whitehaven High for his senior season and led his team to an 11-4 record and the 2018 Class 6A State Championship Game, finishing as the state runner-up. He finished his high school career playing in the Tennessee East-West All-Star Classic. In 2016 and '17, he led Lausanne Collegiate High School in Memphis to back-to-back state championships -- the Division II Class A Championship in 2016, with a perfect 14-0 record, and the Division II Class 2A State Championship in 2017, with a perfect 13-0 mark. He chose Vanderbilt over Cincinnati, Georgia Tech, Louisville, Purdue and Virginia. He majored in medicine, health and society at Vanderbilt.

TYRECUS DAVIS

CB 5-10 181 JR. GREENVILLE, TEXAS (NAVARRO C.C., TEXAS)

Tyrecus Davis joined the Cowboy Football program in the spring of 2023 from Navarro Community College in Corsicana, Texas, where he played the last three seasons. Davis began his college career in the COVID season of 2020 and continued playing for the Bulldogs in the 2021 and '22 seasons. His final season, he earned Second Team All-Southwest Junior College Football Conference honors in voting by conference coaches. During the 2022 season, Davis was a starter on a Navarro team that was ranked as high as No. 6 in the nation in the National Junior College Athletic Association (NJCAA) rankings. Over his junior-college career, he played in 26 games and was credited with 80 total tackles, five interceptions for 57 yards, 13 pass breakups and two forced fumbles. He returned one interception for a touchdown and scored another touchdown on a fumble recovery during his career. His final season, he totaled 32 tackles, intercepted two passes and tallied eight pass breakups for his best season as a Bulldog. He was also utilized as a punt returner and kickoff returner during the 2022 season. Davis played for head coaches Ryan Taylor and Scott Parr during his three seasons at Navarro. Davis was also recruited by Colorado State, San Jose State and UTEP.

Transfers (continued)

Pos. Ht. Wt. Class Hometown (Last School)

JAMARI FERRELLRB 5-8 190 JR. MISSION VIEJO, CALIF. (SADDLEBACK C.C., CALIF.)

Jamari Ferrell transferred to Wyoming in the summer of 2023 from Saddleback Community College in Mission Viejo, Calif. As a sophomore in 2022, he was named First Team All-National Division for the Southern League as an all-purpose back. The team was selected in voting by conference coaches. Ferrell led Saddleback C.C. in rushing, with 453 rushing yards on 101 carries in nine games. He scored three rushing touchdowns and averaged 4.5 yards per carry. Ferrell also caught 15 passes for 118 yards, returned two kickoffs for 30 yards and accounted for a team high 601 all-purpose yards. His best two games were: a 125-yard rushing performance in a 30-16 home win over Glendale and an 85-yard rushing game in a 47-13 road win at Southwestern. As a freshman at Saddleback in 2021, Ferrell had 30 rushing attempts for 143 yards, scored two rushing touchdowns and averaged 4.8 yards per rushing attempt. He also caught three passes for 10 yards, returned eight kickoffs for 200 yards and accounted for 353 all-purpose yards in eight games. He played for head coach Kerry Crabb at Saddleback C.C. During his high school career at Mission Viejo High School, Ferrell rushed for 1,838 yards on 342 carries, averaged 5.4 yards per carry and scored 23 rushing touchdowns. He added 23 receptions for 211 yards and one receiving TD and accounted for 2,049 all-purpose yards. His best season was his senior year when he rushed for 898 yards, had 211 receiving yards and totalled 1,109 all-purpose yards.

CARSON MAY QB 6-4 221 RFR. JONES, OKLA. (IOWA)

Carson May transferred to the University of Wyoming in the summer of 2023. He was a true freshman at the University of Iowa in 2022. May didn't appear in any games for the Hawkeyes and redshirted his freshman season. In the spring of '23, May transferred to Coffeyville Community College in Kansas and went through spring practice with the Red Ravens. But in the summer of 2023, the Wyoming Cowboys offered May a chance to return to the FBS level and he moved to Laramie to go through summer conditioning with the Cowboys. He has four years of eligibility remaining. Coming out of high school, May was ranked as a four-star quarterback by Rivals, which also ranked him as the No. 13 pro-style high school quarterback in the '22 recruiting class and the 234th overall recruit regardless of position in the country. He played his high school football at Jones High School in Jones, Okla., where he was named the 2021 Oklahoma Class 2A Player of the Year and First Team 2A All-State. He was also selected to the Newsok Super 30 team as a high school senior. May was a four-year football letterman and led his team to a four-year record of 38-11, with four consecutive state playoff. appearances. Over his high school career, he threw for 8,549 yards and 87 passing touchdowns, rushed for 1,366 yards and scored 32 rushing TDs and accounted for 9,915 yards of total offense and 119 combined TDs passing and rushing. His senior season, he completed 198 of 308 passes (.643) for 3,082 yards and 37 touchdowns while throwing only four interceptions. May also rushed for 466 yards and 11 touchdowns as a senior. His junior season, May completed 220 of 366 pass attempts (.601) for 3,020 yards, 26 touchdowns and five interceptions and added 650 rushing yards and 14 rushing touchdowns. He completed 169 of 258 pass attempts (.655) for 2,317 yards, 22 touchdowns and only seven interceptions as a sophomore, plus he rushed for 250 yards and five touchdowns. His freshman year of high school, he completed 7 of 15 pass attempts (.467) for 130 yards and two touchdowns. May was also a four-year letterman in basketball. He is the son of Lori and Shane May. He played for head football coach Dave Martin at Jones High School.

High-School Signees (25)

l<mark>am</mark>e Pos. Ht. Wt. Class Hometown (L<mark>ast Scho</mark>ol)

KADEN ANDERSON

QB 6-4 221 FR. SOUTHLAKE, TEXAS (SOUTHLAKE CARROLL)

Kaden Anderson is rated as a three-star recruit by both 247 Sports and Rivals. He was ranked by The Dallas Morning News as the No. 71 player on its Top 100 list of Texas recruits for 2023. Anderson succeeded former Southlake Carroll High five-star quarterback Quinn Ewers, who is now at the University of Texas. After taking over as the starting quarterback as a junior in 2021, Anderson led Southlake Carroll to a 14-1 record, the Texas 6A D-1 state semifinals and he was named a Texas District 4-6A First Team All-District honoree. Anderson completed 204 of 338 passes (60.4 percent) for 3,036 yards, 34 touchdown passes and only eight interceptions in 2021. He added 140 rushing yards and seven rushing TDs for 3,176 yards of total offense. His senior season of 2022, he helped guide Southlake Carroll to a 13-1 record and the state quarterfinals. He completed 76 of 98 passes (77.6 percent) for 1,113 yards, 14 touchdowns and 0 interceptions in the six games he played. Anderson also rushed for 141 yards and one rushing TD for 1,254 yards of total offense. Anderson played for head coach Riley Dodge at Southlake Carroll. Southlake Carroll High School has a rich history of producing top college quarterbacks, including former Missouri quarterback Chase Daniel and former Alabama QB Greg McElroy. Anderson was also recruited by Bowling Green and Texas State.

ABRAHAM BANGOURA

OL 6-5 250 FR. LARAMIE, WYO. (LARAMIE)

Abraham Bangoura earned Second Team Class 4A All-State honors as an offensive lineman from the Wyoming Coaches Association in 2022. He also earned First Team Class 4A East All-Conference honors as an offensive lineman in 2022. Bangoura was credited with 22 tackles, 2.5 tackles for loss, 3.0 sacks, four fumble recoveries and two pass breakups as a defensive end for the Plainsmen his senior season. A multi-sport athlete at Laramie High, he also played basketball, soccer and participated in track and field. He played for head football coach Paul Ronga at Laramie High School. He was also recruited by Colorado State.

IAN BELL

CB 6-1 180 FR. LA VERNE, CALIF. (DAMIEN)

Ian Bell was credited with 35 total tackles, including 23 solo tackles and 2.0 tackles for loss his senior season at Damien High School in La Verne, Calif. Bell added 10 pass breakups and one fumble recovery. As a junior in 2021, Bell made 34 tackles, with 17 of them being solo stops. He also recorded 0.5 tackles for loss, 11 passes broken up and two fumbles caused. He played for head football coach Matt Bechtel. Bell was also recruited by Arizona, Colorado State and UNLV.

BRICEN BRANTLEY

WR 6-3 175 FR. HOUSTON, TEXAS (AILEF TAYLOR)

Bricen Brantley earned First Team All-District honors in District 23-6A in Houston, Texas. Brantley was named his team's Most Valuable Player his senior season as he caught 55 passes for 918 yards and nine receiving touchdowns for the 2022 season. Brantley averaged 83.5 receiving yards per game and 16.7 yards per reception. He had a long reception of 97 yards. Brantley added 213 yards in kickoff returns for a total of 1,132 all-purpose yards to average 102.9 all-purpose yards per game. His junior season of 2021, Brantley caught 33 passes for 539 yards and seven receiving TDs, with a long reception of 75 yards. He played for head football coach Shawn Gray. Brantley was also recruited by Illinois State.

GAGE BROOK

QB 6-4 185 FR. FORT COLLINS, COLO. (ROCKY MOUNTAIN)

Gage Brook comes to Wyoming after an outstanding high school career at Rocky Mountain High School in Fort Collins, Colo. Brook was injured much of his senior season, suffering a broken ankle in the second game of the 2022 season, but he came back to play in the postseason and lead Rocky Mountain to an upset win in the first round of the 2022 Colorado Class 5A State Playoffs -- the largest classification in Colorado. Rocky entered the state playoffs seeded No. 20 in Class 5A and defeated No. 13 seeded Mountain Vista by a score of 20-13. Brook sparked the Lobos offensive attack when he completed a touchdown pass early in the game to give Rocky Mountain a 6-0 lead on way to their playoff victory. The Lobos season came to an end in the second round, losing to No. 4 seed Grandview, 20-0. His junior season, Brook completed 91 of 163 passes (.558) for 1,693 yards and 13 touchdowns in eight games. As a sophomore, he completed 62 of 125 passes for 914 yards and seven TDs in seven games. For his high school career, Brook completed 178 of 332 passes (.536) for 2,817 yards and 21 touchdowns and accounted for 3,054 yards of total offense in 17 career games. He played for his father, Mark Brook, who was head coach at Rocky Mountain High School. Mark Brook was a four-year letter winner at defensive end and linebacker for the Wyoming Cowboys from 1992-95. Gage Brook's mother, Wende (Brown) Brook, was a four-year letter winner on the Cowgirl Volleyball team from 1991-94, and his sister, Taylor Brook, will be a junior on the Cowgirl Soccer team when the 2023 season kicks off.

CHAUNCEY CARTER

CB 6-0 175 FR. GARLAND, TEXAS (GARLAND)

Chauncey Carter earned First Team All-District honors as a punt returner and Second Team All-District as a cornerback for District 9-6A as a junior in 2021. The Dallas Morning News named Carter an Honorable Mention All-Area team member. He made 20 tackles as a senior from his cornerback position in 2022. He made 15 solo tackles, had 1.0 tackle for loss, two interceptions and four pass breakups. His junior season of 2021, Carter recorded 22 total tackles, including 14 solo stops. He added six interceptions, four pass breakups and one fumble recovery as a junior. He played for head football coach Danny Russell at Garland High. Carter also received recruiting offers from Colorado State and Montana State.

High-School Signees (continued)

lame Pos. Ht. Wt. Class Hometown (Last School)

CODY CRAWFORD DT 6-1 280 FR. CASPER, WYO. (NATRONA COUNTY)

Cody Crawford was named to the 2022 Casper Star-Tribune Super 25 team. Crawford was a First Team Class 4A All-State selection as both an offensive lineman and defensive lineman by the Wyoming Coaches Association in 2022. He was also the Unanimous selection as the Class 4A All-State Lineman of the Year. Crawford was a First Team Class 4A West All-Conference honoree as both an offensive lineman and defensive lineman in 2022, and was named the Class 4A West Lineman of the Year. He was credited with 54 total tackles as a senior, including 5.5 tackles for loss, 3.5 sacks, one fumble recovery, two pass breakups and one safety. Crawford was part of a Natrona County defense that led Class 4A in total defense in 2022, allowing opponents only 238 yards per game. The Mustangs also led Class 4A in rushing defense in 2022, holding opponents to only 82 rushing yards per game. He played for head football coach Steve Harshman at Natrona County High School.

JAKE DAVIES OT 6-7 250 FR. YORKVILLE, ILL. (YORKVILLE)

Jake Davies is being recruited as an offensive linemen by the Wyoming Cowboys. He played tight end and defensive end at Yorkville High School in Yorkville, Ill. Davies is ranked as the No. 82 overall recruit in the state of Illinois by 247 Sports. He was named as a Special Mention member of the 2022 Champaign News-Gazette All-State football team as a defensive end. Davis also earned Academic All-State honors at Yorkville High. His senior season, Davies caught 10 passes for 111 yards and one touchdown reception. From his defensive end position, Davies was credited with 52 total tackles, including 21.0 tackles for loss, 5.5 sacks, 10 quarterback hurries four pass breakups and two forced fumbles. He helped lead Yorkville High to a 10-2 record and the quarterfinals of the 2022 Illinois Class 7A state playoffs. His junior season, Davies made 64 tackles, 16.0 tackles for loss, 7.0 sacks, one quarterback hurry, one pass breakup and one blocked field goal. He played for head football coach Dan McGuire at Yorkville High. Davies was also recruited by Eastern Michigan and Kent State.

DANTE DRAKE DT 6-3 267 FR. ROBINSON, TEXAS (ROBINSON)

Dante Drake is a rated as a three-star recruit by On3.com As a junior, Drake was named a Second Team All-District 9-4A defensive end. He played for head football coach Mike Ludlow. Drake was also recruited by Louisiana Tech, Nebraska and UTSA.

JAXON GALICA DE 6-5 230 FR. OSHKOSH, WISC. (OSHKOSH WEST)

Jaxon Galica earned Honorable Mention All-Fox Valley Association All-Conference honors as a senior in 2022. Galica was also honored as an Academic All-State recipient by the Wisconsin Football Coaches Association. Academic All-State honors require a student-athlete to achieve a minimum 3.75 cumulative grade point average. Galica played for head coaches Duane Hartkopf and Ben Mathe at Oshkosh West.Jaxon Galica earned Honorable Mention All-Fox Valley Association All-Conference honors as a senior in 2022. Galica was also honored as an Academic All-State recipient by the Wisconsin Football Coaches Association. Academic All-State honors require a student-athlete to achieve a minimum 3.75 cumulative grade point average. Galica played for head coaches Duane Hartkopf and Ben Mathe at Oshkosh West.

NATHAN GEIGER OL 6-6 265 FR. HIGHLANDS RANCH, COLO. (THUNDER RIDGE)

Nathan Geiger was named a Second Team All-State Class 5A selection in 2022 as presented by CHSAANow.com, ColoradoPreps.com and MaxPreps. Geiger also was a Unanimous First Team All-Conference selection in '22 and was credited with 13 pancake blocks. He helped lead his Thunder Ridge team to an 11-2 record his senior season and the quarterfinals of the Colorado Class 5A State Championship before losing to eventual state champion Cherry Creek. In 2021 as a junior, Geiger was also a First Team All-Conference honoree. He played for head football coach Doug Nisenson at Thunder Ridge High. Geiger was also recruited by Arizona State.

QUINN GROVESTEEN-MATCHEY OT 6-6 240 FR. EVANSVILLE, WISC. (EVANSVILLE)

Quinn Grovesteen-Matchey is rated as the No. 7 overall recruit in the state of Wisconsin by 247 Sports. He was named to the Blue-Grey All-American Bowl Watch List in 2022. He played for head football coach Garth Coats. Grovesteen-Matchey was also recruited by Central Michigan, Columbia and Iowa State.

NAZ HILL CB 6-3 180 FR. KANKAKEE, ILL. (KANKAKEE)

Naz Hill is ranked as a three-star recruit by 247 Sports and is rated as the No. 33 overall recruit in the state of Illinois by 247 Sports. He was named as a Special Mention member of the 2022 Champaign News-Gazette All-State football team as a defensive back. As a senior, Hill was part of a Kankakee team that posted an 8-3 record, finished second in the Southland Conference, with a 5-1 conference mark, and advanced to the second round of the Illinois Class 5A state playoffs. His junior season, Hill helped lead Kankakee High to a No. 1 ranking in Class 5A where they went on to finish as the runner-up for the Illinois Class 5A state championship with a 14-1 record and a 5-0 record in the Southland Conference to capture the 2021 league championship. He played for head football coach Derek Hart. Hill was also recruited by Akron, UConn, Kansas, Miami (Ohio) and Northern Illinois.

High-School Signees (continued)

lame Pos. Ht. Wt. Class Hometown (Last School)

BRADY HULTMAN

LB 6-1 215 FR. SAINT CHARLES, MO. (FRANCIS HOWELL)

Brady Hultman was selected First Team All-State Class 5 as a linebacker and was named the Class 5 Defensive Player of the Year in the state of Missouri by the Missouri High School Coaches Association as a senior in 2022. Class 5 is the second largest classification in the state of Missouri. Hultman was also selected as an Academic All-State recipient by the Missouri High School Coaches Association as a senior. He led Francis Howell High School to a perfect 14-0 season and its first-ever Missouri Class 5 State Championship in 2022, defeating Fort Osage 49-21 in the State Championship Game. Hultman scored two touchdowns in the state championship game -- one on a 57-yard run and a second TD on a 12-yard run. Francis Howell's average margin of victory during its perfect 14-0 season was 34 points per game. Hultman also led the Vikings to the Gateway Athletic Conference (GAC) South Division title as a senior. He was named the GAC South Division Player of the Year and earned First Team All-Conference as both a linebacker and running back in 2022. Hultman was credited with 131 tackles, 12.0 tackles for loss and 6.0 sacks from his linebacker position, while rushing for 1,274 yards and scoring 24 touchdowns as a running back. He was a GAC All-Academic selection in football. He also is an outstanding third baseman and outfielder in baseball. Hultman played for head football coach Brent Chojnacki at Francis Howell High.

TYLER JACKLICH

RB 6-3 205 FR. MODESTO, CALIF. (CENTRAL CATHOLIC)

Tyler Jacklich is rated as a three-star recruit by 247 Sports. His senior season, he was selected as the NorCal Offensive Player of the Year and ranked No. 3 in the state of California in rushing, with 2,278 rushing yards on 201 carries and scored 32 touchdowns. Jacklich was honored as an All-State running back by both MaxPreps and CalHi Sports. He was named his conference's Offensive MVP. Jacklich led Central Catholic to an 8-5 record and a 5-0 league record to win the Valley Oak League. His Central Catholic High team advanced to the semifinals of the 2022 Sac-Joaquin Section Playoffs. Central Catholic entered the playoffs as the No. 5 seed and defeated No. 4 seed Monterey Trail in the quarterfinals before losing to No. 1 seed and eventual Section Champion Folsom in the semis. Jacklich played for head football coach Roger Canepa at Central Catholic.

KAYDEN LAFRAMBOISE

WR 6-4 195 FR. GILLETTE, WYO. (THUNDER BASIN)

Kayden LaFramboise was named to the 2022 Casper Star-Tribune Super 25 team. LaFramboise was a Unanimous First Team Class 4A All-State selection as a wide receiver and was a Second Team selection as a defensive back by the Wyoming Coaches Association in 2022. He was a Unanimous First Team Class 4A West All-Conference selection as a wide receiver in 2022, and was also a First Team Class 4A West All-Conference honoree as a defensive back. LaBramboise led Class 4A in receiving in 2002. His 81 receptions, 1,151 total receiving yards and 115.1 receiving yards per game were all tops in the state in Class 4A. He scored 13 receiving touchdowns, which ranked No. 2 in the state of Wyoming. LaFramboise added 131 rushing yards and three rushing TDs. LaFramboise's Thunder Basin team was the No. 1 passing offense in Class 4A in 2022. Thunder Basin averaged 268 passing yards per game. The Bolts also led Class 4A in total offense, averaging 437 total yards per game. LaFramboise had the top single-game receiving performance of the 2022 season in Class 4A, with 242 receiving yards on 16 receptions and three touchdowns versus Cheyenne East. He had a season high 18 catches versus Sheridan and had a season high four TD receptions against Cheyenne South. LaBramboise added 42 tackles from his defensive back position, including 24 solo tackles, two interceptions and seven pass breakups. He played for head football coach Trent Pikula at Thunder Basin High School. He was also recruited by Idaho State.

COOPER MAILAND

FB/TE 6-2 220 FR. DALLAS, TEXAS (PARISH EPISCOPAL)

Cooper Mailand was a leader of a Parish Episcopal School team that won four consecutive Texas State Football Championships in the Texas Association of Private and Parochial Schools (TAPPS). He played linebacker and fullback in high school. His senior season of 2022, Mailand received TAPPS Division 1 Second Team All-State honors and First Team All-District 1 at linebacker. He also achieved Academic All-State honors in 2022. As a junior in 2021, he earned TAPPS Division 1 First Team All-District 1 honors at linebacker. During the 2022 season, Mailand was credited with 157 total tackles, including 62 solo stops. He averaged 12.1 tackles per game, had 17.0 tackles for loss, 6.0 sacks, seven quarterback hurries, two interceptions, three pass breakups, one fumble recovery and one forced fumble. For his career, he totaled 412 tackles, including 121 solo tackles, 34.5 tackles for loss, 10.0 sacks, 15 quarterback hurries two interceptions, 12 pass breakups, three fumble recoveries and four forced fumbles. Mailand played for head football coach Daniel Novakov at Parish Episcopal.

High-School Signees (continued)

N<mark>ame Pos. Ht. Wt. Class Hometown (Last School)</mark>

KEANY PARKS RB 6-1 180 FR. KENOSHA, WISC. (BRADFORD)

Keany Parks is ranked as a three-star recruit by Rivals, which rates Parks as the No. 2 recruit in the state of Wisconsin in the 2023 recruiting class. 247 Sports also ranks Parks as a three-star recruit and rates him as the No. 6 overall recruit in the state of Wisconsin. He is a multi-sport athlete at Bradford High School, playing basketball and running track. Parks played for head football coach Gazmend Osmani. Parks was also recruited by Arizona State, lowa State, Louisiana Tech, SMU, Tulane, Washington State and Wisconsin.

BRANDT RICE OL 6-5 290 FR. WAUSAU, WISC. (WEST)

Brandt Rice is rated as a three-star recruit by 247 Sports, which also ranks him as the No. 5 overall recruit in the state of Wisconsin in the 2023 recruiting class. He was named High Honorable Mention All-State by the Associated Press in 2022, and was named All-Region 1 for Large Schools in the state of Wisconsin by the Wisconsin Football Coaches Association. He helped lead Wausau West High to a 9-2 record in 2022 and the second round of the Wisconsin Division 1 Playoffs. Division 1 is the largest classification in Wisconsin. Rice played for head football coaches Jason Foster and Matthew Johnson during his high school career. Rice was also recruited by Air Force, Army, Columbia, Eastern Michigan, Kent State, Ohio, San Jose State and Western Michigan.

LUCAS SAMSULA DT 6-4 255 FR. PLANO, TEXAS (PLANO)

Lucas Samsula was selected as a First Team All-District 6-6A tight end his senior season of 2002. He is projected as a defensive tackle for the Cowboys. He caught 11 passes for 239 yards and one touchdown and averaged 21.7 yards per reception. He played for head football coach Tyler Soukup. Samsula was also recruited by Baylor, Louisiana Monroe, Oklahoma State and Texas Tech.

JONES THOMAS S 6-2 180 FR. FORT COLLINS, COLO. (POUDRE)

Jones Thomas was named an Honorable Mention Colorado All-State Class 5A selection in 2022 as a safety and wide receiver. The All-State team is presented by CHSAANow.com, ColoradoPreps.com and MaxPreps. Class 5A is the largest classification in the state. Thomas was named the Front Range League Defensive Player of the Year as a senior. He also earned Honorable Mention Academic All-State honors. In 2022, Thomas was credited with an amazing 114 tackles from his safety position. He intercepted four passes for 79 yards and returned one for a touchdown. Thomas also recovered two fumbles. As a wide receiver, he caught 44 passes for 578 yards and scored seven receiving TDs. He added 64 rushing yards, 120 kickoff return yards, 50 yards in punt returns and 79 yards on interceptions for 891 all-purpose yards. Thomas scored 10 total TDs in the '22 season -- seven receiving, one rushing, one on an interception return and one on a fumble recovery. Over his high school career, he totalled 200 total tackles and averaged 9.5 tackles per game in 21 games. He helped lead Poudre to a 7-4 record as a senior and the first round of the Colorado Class 5A State Playoffs. He had 17 tackles for the Impalas in the first round playoff game vs. Legend High School. An outstanding track and field athlete, he placed fifth in the 300-meter hurdles at the 2022 Colorado Class 5A State Championships. He was also part of Poudre's fourth-place 4 x 400 meter relay team at the '22 State Championships and the Impalas' fifth-place 4 x 200 meter relay team. Thomas played for head football coach Eric Tonkin at Poudre High.

MILES TUCKER S 6-0 190 FR. PLEASANTON, CALIF. (AMADOR VALLEY)

Miles Tucker is rated as a three-star recruit by 247 Sports. Tucker was recognized by West Coast Preps as one of its Bay Area Football Top 65 players at the midway point of the 2022 season. His senior season of 2022, he earned First Team All-East Bay Athletic League Mountain Division honors at linebacker. Tucker also played running back for the Dons. He helped lead Amador Valley to the first round of the 2022 North Coast Section Open Division 1 Football Playoffs. He played for head football coach Danny Jones. Tucker was also recruited by Washington State.

KUBA TYSKA OL 6-6 275 FR. NORRIDGE, ILL. (RIDGEWOOD)

Kuba Tyska played offensive tackle and defensive end for Ridgewood High School in Norridge, Ill, in the Chicago metropolitan area. His senior season, he made 25 tackles in eight games, with 7.0 tackles for loss, 5.0 sacks, one fumble recovery and one blocked punt. Ridgewood plays in the Metro Suburban Blue Football Conference. In 2022 Tyska helped lead the Rebels to the first round of the Illinois High School Association (IHSA) Class 4A State Playoffs. A multi-sport athlete, Tyska threw the discus and shot put and qualified for the 2022 IHSA Class 2A State Championships in the shot put after finishing second in the IHSA Sectionals. Tyska earned All-Conference honors in the shot put as a junior. He played for head football coach Vince Fanelli at Ridgewood High.

TELL WADE

DE 6-3 250 FR. WRAY, COLO. (WRAY)

Tell Wade is rated as a three-star recruit by On3.com, which also ranks him as the No. 17 overall recruit in the 2023 recruiting class in the state of Colorado. He was named by The Denver Post to the 2022 All-Colorado team for all classifications as an offensive lineman. He is projected as a defensive end for Wyoming. As a junior in 2021, Wade was named First Team All-State Class 1A as presented by CHSAANow.com, ColoradoPreps.com and MaxPreps and voted on by head coaches across the state. A four-year starter at Wray High School, Wade completed his high school career with 223 total tackles, including 101 solo tackles, 54.5 tackles for loss, 28.5 sacks, 13 quarterback hurries, seven forced fumbles, five fumble recoveries, six pass breakups and three blocked punts. His senior season, he made 78 tackles, of which 25 were solo stops, 19.0 TFLs, 8.5 sacks, three QB hurries, two forced fumbles and three fumble recoveries. Wade had 55 pancake blocks as an offensive tackle and scored two touchdowns as a senior. He led Wray High School to a 9-4 record his senior season as Wray advanced all the way to the Colorado Class 1A State Championship Game before finishing as the runner-up. Wade placed second in the 285-pound weight class at the 2022 Colorado Class 2A State Wrestling Championships. He played for head football coach Levi Kramer. Wade was also recruited by Air Force, Colorado State and New Mexico State.

WYATT WALTERS

OL 6-4 290 FR. AURORA, COLO. (GRANDVIEW)

Wyatt Walters was selected to the 2022 Second Team All-State Class 5A team as presented by CHSAANow.com, ColoradoPreps.com and MaxPreps. Class 5A is the largest classification in Colorado. He also earned First Team All-Centennial League honors as an offensive lineman in 2022. In Grandview's final regular-season game of the '22 season, the Wolves upset No. 1 ranked and eventual state champion Cherry Creek, which gave the Wolves a share of the Centennial League Championship with Cherry Creek and Arapahoe. Walters helped lead Grandview High to a 9-3 overall record, and a No. 4 seed in the 2022 Colorado Class 5A State Playoffs where the Wolves advanced to the quarterfinals. Walters played for head football coach Tom Doherty. Walters was also recruited by New Mexico State.

JAYDEN WILLIAMS

DT 6-3 270 FR. BRYAN, TEXAS (RUDDER)

Jayden Williams earned Second Team All-District honors as a defensive lineman his senior season of 2022. His senior season, Williams was credited with 78 total tackles, including 11.5 sacks, 5.0 tackles for loss, one fumble recovery and one pass breakup. An outstanding athlete, Williams began his high school career as a linebacker before switching to the defensive line where he was voted a team captain. A three-sport standout, Williams also competes for the Rudder High wrestling team and he throws the shot put and discus on the track and field team in the spring. In the winter of 2022, Williams placed fourth in the heavyweight division at the Region 3-5A regional tournament and advanced to the Class 5A state championships. He played for head football coach Eric Ezar at Rudder High School. Williams was also recruited by UTEP and Washington State.

THE OPPONENTS



OPPONEN





Sept. 2, War Memorial Stadium Laramie, Wyo., 5:30 p.m.

General Information

Location: Lubbock, Texas Enrollment: 40,322 Nickname: Red Raiders Colors: Scarlet and Black Stadium: Jones AT&T Stadium (60,454) Playing Surface: FieldTurf Conference: Big 12

Head Coach Information

Head Coach: Joey McGuire Alma Mater: UT-Arlington (1995) Career Record: 8-5 (2nd year) Record at Texas Tech: Same

Team Information

2022 Record: 8-5 (5-4 Big 12) Lettermen R/L: 42/20 Starters R/L: 16/6

Media Information

Football SID: Matt Dowdy E-Mail: Matthew.Dowdy@ttu.edu Office Phone: 806-834-4529 Cell Phone: 806-928-5190 Website: texastech.com

2023 Schedule at Wyoming Sept. 2 Sept. 9 Oregon Sept. 16 Tarleton at West Virginia Sept. 23 Sept. 30 Houston Oct. 7 at Baylor Oct. 14 Kansas State at BYU Oct. 21 Nov. 2 TCU Nov. 11 at Kansas Nov. 18 UCF Nov. 24 at Texas

2022 Results

Sept. 3	Murray State	W, 63-10
Sept. 10	No. 25 Houston	W, 33-30, 20T
Sept. 17	at No. 16 NC State	L, 27-14
Sept. 24	No. 22 Texas	W, 37-34, OT
Oct. 1	at No. 25 Kansas St.	L, 37-28
Oct. 8	at No. 7 Okla. St.	L, 41-31
Oct. 22	West Virginia	W, 48-10
Oct. 29	Baylor	L, 45-17
Nov. 5	at No. 7 TCU	L, 34-24
Nov. 12	Kansas	W, 43-28
Nov. 19	at Iowa State	W, 14-10
Nov. 26	Oklahoma	W, 51-48
Dec. 28	Ole Miss#	W, 42-25

- Tax Act Texas Bowl - Houston, Texas



Sept. 9, War Memorial Stadium Laramie, Wyo., 2 p.m.

at Oregon

General Information

Location: Portland, Oregon Enrollment: 26, 012 Nickname: Vikings Colors: Green and White Stadium: Hillsboro Stadium (7,600) Playing Surface: FieldTurf Conference: Big Sky

Head Coach Information

Head Coach: Bruce Barnum Alma Mater: Eastern Washington (1987) Career Record: 30-50 (9th year) Record at Portland State: Same

Team Information

2022 Record: 4-7 (3-5 Big Sky) Lettermen R/L: N/A Starters R/L: N/A

Media Information

Football SID: Mike Lund E-Mail: lundm@pdx.edu Cell Phone: 503-725-5602 Website: goviks.com

2023 Schedule

Sept. 9 at Wyoming Sept. 16 North American Cal Poly Sept. 23 Sept. 30 at Montana State Oct. 14 at Northern Arizona **Idaho State** Oct. 21 Oct. 28 **Eastern Washington** at UC Davis Nov. 4 Nov. 11 Montana at Northern Colorado Nov. 18

Sept. 2

2022 Results

Sept. 1	at San Jose State	L, 21-17
Sept. 10	at Washington	L, 52-6
Sept. 24	at Montana	L, 53-16
Oct. 1	Northern Arizona	W, 35-27
Oct. 8	Lincoln (CA)	W, 48-6
Oct. 15	Weber State	L, 42-7
Oct. 22	at Idaho	L, 56-21
Oct. 29	at E. Washington	W, 38-35
Nov. 5	Northern Colorado	W, 35-21
Nov. 11	Sacramento State	L, 45-17
Nov. 19	at Cal Poly	L, 49-42

Sept. 16, Memorial Stadium Austin, Texas, 6 p.m.

General Information

Location: Austin, Texas Enrollment: 52,384 Nickname: Longhorns Colors: Burnt Orange and White Stadium: Darrell K Royal Texas Memorial Stadium (100,119) Playing Surface: FieldTurf Conference: Big 12

Head Coach Information

Head Coach: Steve Sarkisian Alma Mater: BYU (1996) Career Record: 59-47 (10th year) Record at Texas: 13-12 (3rd year)

Team Information 2022 Record: 8-5 (6-3 Big 12)

Lettermen R/L: 41/21 Starters R/L: 16/6

<u>Media Information</u>

Football SID: John Bianco E-Mail: john.bianco@athletics.utexas.edu Office Phone: 512-471-6573 Cell Phone: 512-471-1346 Website: texassports.com

2023 Schedule

Sept. 9 at Alabama Sept. 16 Wyoming Sept. 23 at Baylor Sept. 30 Kansas Oct. 7 Oklahoma Oct. 21 at Houston Oct. 28 BYU **Kansas State** Nov. 4 Nov. 11 at TCU Nov. 18 at Iowa State Nov. 24 Texas Tech

Rice

Sept. 2

2022 Results

Sept. 3 ULM W. 52-10 Sept. 10 No. 1 Alabama L, 20-19 Sept. 17 UTSA W, 41-20 Sept. 24 at Texas Tech L, 37-34, OT Oct. 1 West Virginia W, 38-20 at Oklahoma W 49-0 Oct. 8 Oct. 15 Iowa State W, 24-21 Oct. 22 at No. 11 Okla. St. L, 41-34 Nov. 5 at No. 13 Kansas St. W, 34-27 Nov. 12 No. 4 TCU L, 17-10 Nov. 19 at Kansas W. 55-14 Nov. 25 Baylor W. 38-27 No. 12 Washington# L, 27-20

- Valero Alamo Bowl - San Antonio, Texas

╒╬┪╬┆┪╬

Sept. 23, War Memorial Stadium Laramie, Wyo., 5 p.m.

General Information

Location: Boone, N.C. Enrollment: 20,641 Nickname: Mountaineers Colors: Black and Gold Stadium: Kidd Brewer Stadium (30,000) Playing Surface: FieldTurf

Conference: Sun Belt

Head Coach Information

Head Coach: Shawn Clark Alma Mater: Appalachian State (1998) Career Record: 26-13 (4th Year) Record at Appalachian State: Same

Team Information

2022 Record: 6-6 (3-5 Sun Belt) Lettermen R/L: 56/40 Starters R/L: 10/12

Media Information

Football SID: Joey Jones E-Mail: jonesj7@appstate.edu Cell Phone: 828-262-2845 Website: appstatesports.com

2023 Schedule

Sept. 2 Gardner-Webb at North Carolina Sept. 9 **East Carolina** Sept. 16 Sept. 23 at Wyoming at ULM Sept. 30 **Coastal Carolina** Oct. 10 at Old Dominion Oct. 21 **Southern Miss** Oct. 28 Nov. 4 Marshall Nov. 11 at Georgia State Nov. 18 at James Madison Nov. 25 Georgia Southern

2022 Results

Sept. 3	North Carolina	L, 63-61
Sept. 10	at No. 6 Texas A&M	W, 17-14
Sept. 17	Troy	W, 32-28
Sept. 24	James Madison	L, 32-28
Oct. 1	Citadel	W, 49-0
Oct. 8	at Texas State	L, 36-24
Oct. 19	Georgia State	W, 42-17
Oct. 29	Robert Morris	W, 42-3
Nov. 3	at Coastal Carolina	L, 35-28
Nov. 12	at Marshall	L, 28-21
Nov. 19	Old Dominion	W, 27-14
Nov. 26	at Georgia Southern	L, 51-28, 20

OPPONEN





NEW MIXXICI

Sept. 30, War Memorial Stadium Laramie, Wyo., 2 p.m.

General Information

Location: Albuquerque, N.M. Enrollment: 25,441 Nickname: Lobos Colors: Cherry and Silver Stadium: University Stadium (39,224) Playing Surface: FieldTurf Conference: Mountain West

Head Coach Information

Head Coach: Danny Gonzales Alma Mater: New Mexico (1998) Career Record: 7-24 (4th year) Record at New Mexico: Same

Team Information

2022 Record: 2-10 (0-8 Mountain West) Lettermen R/L: N/A Starters R/L: N/A

Media Information

Football SID: Frank Mercogliano E-Mail: fmercog@unm.edu Office Phone: 505-925-5520 Cell Phone: 505-410-4844 Website: golobos.com

2023 Schedule

	TOTO Delle and the
Sept. 2	at Texas A&M
Sept. 9	Tennessee Tech
Sept. 16	New Mexico Stat
Sept. 23	at UMass
Sept. 30	at Wyoming
Oct. 14	San Jose State
Oct. 21	Hawaii
Oct. 28	at Nevada
Nov. 4	UNLV
Nov. 11	at Boise State
Nov. 18	at Fresno State

Nov. 24 Utah State

	2022 Results		
Sept. 3	Maine	W, 41-0	
Sept. 9	Boise State	L, 31-14	
Sept. 17	UTEP	W, 27-10	
Sept. 24	at LSU	L, 38-0	
Sept. 30	at UNLV	L, 31-20	
Oct. 8	Wyoming	L, 27-14	
Oct. 15	at NMSU	L, 21-9	
Oct. 22	Fresno St.	L, 41-9	
Nov. 5	at Utah St.	L, 27-10	
Nov. 12	at Air Force	L, 35-3	
Nov. 18	SDSU	L, 34-10	
Nov. 25	at CSU	L, 17-0	



Oct. 7, War Memorial Stadium Laramie, Wyo., TBA

General Information

Location: Fresno, CA Enrollment: 25,341 Nickname: Bulldogs Colors: Cardinal Red and Blue Stadium: Valley Children's Stadium (40,727) Playing Surface: FieldTurf Conference: Mountain West

Head Coach Information

Head Coach: Jeff Tedford Alma Mater: Fresno State (1992) Career Record: 118-75 (16th year) Record at Fresno State: 36-18 (5th year)

Team Information

2022 Record: 10-4 (7-1 Mountain West) Lettermen R/L: 40/22 Starters R/L: 16/12

Media Information

Football SID: Savannah Stoeckle E-Mail: sstoeckle@mail.fresnostate.edu Cell Phone: 559-278-4645 Website: gobulldogs.com

2023 Schedule at Purdue Sept. 2 Eastern Washington Sept. 9 at Arizona State Sept. 16 Kent State Sept. 23 **Nevada** at Wyoming Sept. 30 Oct. 7 Oct. 13 at Utah State UNLV Oct. 28 **Boise State** Nov. 4 at San Jose State Nov. 11 Nov. 18 New Mexico Nov. 25 at San Diego State

2022 Results

C 4	C-I D-I	14/ 25 7
Sept. 1	Cal Poly	W, 35-7
Sept. 10	Oregon State	L, 35-32
Sept. 17	at No. 7 USC	L, 45-17
Oct. 1	at UConn	L, 19-14
Oct. 8	at Boise State	L, 40-20
Oct. 15	San Jose State	W, 17-10
Oct. 22	New Mexico	W, 41-9
Oct. 29	San Diego State	W, 32-28
Nov. 5	Hawaii	W, 55-13
Nov. 11	at UNLV	W, 37-30
Nov. 19	at Nevada	W, 41-14
Nov. 25	Wyoming	W, 30-0
Dec. 3	at Boise State*	W, 28-16
Dec. 17	Washington State#	W, 29-6

* - Mountain West Championship - Boise, ID # - Jimmy Kimmel LA Bowl - Los Angeles, CA



FORCE

Oct. 14, Falcon Stadium Colorado Springs, Colo., 5 p.m.

General Information

Location: Colorado Springs, Colo. Enrollment: 4,000 Nickname: Falcons Colors: Blue and Silver Stadium: Falcon Stadium Playing Surface: Field Turf Conference: Mountain West

Head Coach Information

Head Coach: Troy Calhoun Alma Mater: Air Force ('89) Career Record: 121-78 (17th Year) Record at Air Force: Same

Team Information

2022 Record: 10-3 (5-3 Mountain West) Lettermen R/L: 63/28 Starters R/L: 16/9

Media Information

Football SID: Troy Garnhart E-Mail: troy.garnhart@usafa.edu Office Phone: 719-333-9263 Cell Phone: 719-649-5003 Press Box Phone: 719-333-1100 Website: goairforcefalcons.com

2023 Schedule **Robert Morris**

sept. 9	at sam Houston
Sept. 15	Utah State
Sept. 22	at San Jose State
Sept. 30	San Diego State
Oct. 14	Wyoming **
Oct. 21	at Navy
Oct. 28	at Colorado State
Nov. 4	vs. Army
Nov. 11	at Hawai'i
Nov. 18	UNLV
Nov. 24	at Boise State

Sept. 2

2022 Results

Sept. 3	Northern Iowa	W, 48-17
Sept. 10	Colorado	W, 41-10
Sept. 16	at Wyoming	L, 14-17
Sept. 23	Nevada	W, 48-20
Oct. 1	Navy	W, 13-10
Oct. 8	at Utah State	L, 27-34
Oct. 15	at UNLV	W, 42-7
Oct. 22	Boise State	L, 14-19
Nov. 5	Army	W, 13-7
Nov. 12	New Mexico	W, 35-3
Nov. 19	Colorado State	W, 24-12
Nov. 26	at San Diego St.	W 13-3
Dec. 22	Baylor &	W, 30-15

& - Lockheed Martin Armed Forces Bowl

Oct. 28, Albertson Stadium Boise, Idaho, TBA

General Information

Location: Boise, Idaho Enrollment: 26,162 Nickname: Broncos Colors: Blue and Orange Stadium: Albertsons Stadium Playing Surface: Blue FieldTurf Conference: Mountain West

Head Coach Information

Head Coach: Andy Avalos Alma Mater: Boise State ('04) Career Record: 17-9 (3rd year) Record at Boise State: Same

Team Information

2022 Record: 10-4 (8-0 Mountain West) Lettermen R/L: N/A Starters R/L: N/A

Media Information

Football SID: Craig Lawson E-Mail: craiglawson@boisestate.edu Office Phone: NA Cell Phone: 509-432-9063

Website: bsusports.com

	2023 Schedule
Sep 2	at Washington
Sep 9	UCF
Sep 16	North Dakota
Sep 22	at San Diego State
Sep 30	at Memphis
Oct 7	San Jose State
Oct 14	at Colorado State
Oct 28	Wyoming
Nov 4	at Fresno State
Nov 11	New Mexico
Nov 18	at Utah State
Nov 24	Air Force

2022 Deculte

	<u> 2022 Results</u>		
Sept. 3	at Oregon State	L, 17-34	
Sept. 9	at New Mexico	W, 31-14	
Sept. 17	UT Martin	W, 30-7	
Sept. 23	at UTEP	L, 10-27	
Sept. 30	San Diego State	W, 35-13	
Oct. 8	Fresno State	W, 40-20	
Oct. 22	at Air Force	W, 19-14	
Oct. 29	Colorado State	W, 49-10	
Nov. 5	BYU	L, 28-31	
Nov. 12	at Nevada	W, 41-3	
Nov. 19	at Wyoming	W, 20-17	
Nov. 25	Utah State	W, 42-23	
Dec. 3	Fresno State \$	L, 16-28	
Dec. 17	North Texas #	W, 35-32	

- Frisco Bowl, Frisco, Texas \$ - MW Championship - Boise, Idaho

OPPONEN





COLORADO

Nov. 3, War Memorial Stadium Laramie, Wyo., 6 p.m.

General Information

Location: Fort Collins, Colo. Enrollment: 33,769 Nickname: Rams Colors: Green and Gold Stadium: Canvas Stadium Playing Surface: Artifical Turf Conference: Mountain West

Head Coach Information

Head Coach: Jay Norvell Alma Mater: Iowa ('86) Career Record: 36-35 (7th year) Record at Colorado State: 3-9

Team Information

2022 Record: 3-9 (2-5 Mountain West) Lettermen R/L: N/A Starters R/L: N/A

Media Information

Football SID: Kyle Neaves E-Mail: kyle.neaves@colostate.edu Cell Phone: 228-424-6921 Website: csurams com

2023 Schedule

Washington State Sept. 2 Sept. 16 at Colorado Sept. 23 at Middle Tennessee **Utah Tech** Sept. 30 Oct. 7 at Utah State Oct. 14 **Boise State** Oct. 21 at UNLV Oct. 28 Air Force at Wyoming Nov. 3 Nov. 11 San Diego State Nevada Nov. 18

at Hawaii

Nov. 25

	<u> 2022 Resul</u>	ts .
Sept. 3	at Michigan	L, 7-51
Sept. 10	Middle Tenn. St.	L, 19-34
Sept. 17	at Washington St.	L, 7-38
Sept. 24	Sacramento State	L, 10-41
Oct. 7	at Nevada	W, 17-14
Oct. 15	Utah State	L, 13-17
Oct. 22	Hawai'i	W, 17-13
Oct. 29	at Boise State	L, 10-49
Nov. 5	at San Jose State	L, 16-28
Nov. 12	Wyoming	L, 13-14
Nov. 19	at Air Force	L, 12-24
Nov. 25	New Mexico	W, 17-0



UNLV

Nov. 10. Allegiant Stadium Las Vegas, Nev., 8:45 p.m.

General Information

Location: Las Vegas, Nev. Enrollment: 30,679 Nickname: Rebels Colors: Scarlet and Gray Stadium: Allegiant Stadium Playing Surface: FieldTurf Conference: Mountain West

Head Coach Information

Head Coach: Barry Odom Alma Mater: Missouri ('99) Career Record: 25-25 (5th year) Record at UNLV: -- (1st year)

Team Information

2022 Record: 5-7 (3-5 Mountain West) Lettermen R/L: N/A Starters R/L: N/A

Media Information

Football SID: Mark Wellington E-Mail: mark.wallington@unlv.edu Office Phone: 702-895-1248 Cell Phone: 702-528-6291 Website: unlvrebels.com

2023 Schedule

Sept. 2 **Bryant** Sept. 9 at Michigan Sept. 16 Vanderbilt at UTEP Sept. 23 Sept. 30 Hawaii Oct. 14 at Nevada Colorado State Oct. 21 Oct. 28 at Fresno State at New Mexico Nov. 4 Nov. 10 Wyoming at Air Force Nov. 18 Nov. 25 San Jose State

2022 Results

Aug. 27	Idaho State	W, 52-21
Sept. 10	at Cal	L, 14-20
Sept. 17	North Texas	W, 58-27
Sept. 24	at Utah State	W, 34-24
Sept. 30	New Mexico	W, 31-20
Oct. 7	at San Jose State	L, 7-40
Oct. 15	Air Force	L, 7-42
Oct. 22	at Notre Dame	L, 21-44
Nov. 5	at San Diego State	L, 10-14
Nov. 11	Fresno State	L, 30-37
Nov. 19	at Hawai'i	L, 25-31
Nov. 26	Nevada	W, 27-22



HAWAI'I

Nov. 18, War Memorial Stadium Laramie, Wyo., TBA

General Information

Location: Honolulu, Hawai'i Enrollment: 19,098 Nickname: Rainbow Warriors Colors: Green, Black, White, Silver Stadium: Ching Athletics Complex Playing Surface: AstroTurf Conference: Mountain West

Head Coach Information

Head Coach: Timmy Chang Alma Mater: Hawai'i ('09) Career Record: 3-10 (2nd Year) Record at Hawaii: Same

Team Information

2022 Record: 3-10 (2-6 Mountain West) Lettermen R/L: N/A Starters R/L: N/A

Media Information

Football SID: Derek Inouchi E-Mail: inouchi@hawaii.edu Office Phone: 808-956-4478 Cell Phone: 808-954-0234 Press Box Phone: Website: hawaiiathletics.com

2023 Schedule at Vanderbilt

Sept. 1	Stanford
Sept. 9	Albany
Sept. 16	at Oregon
Sept. 23	New Mexico State
Sept. 30	at UNLV
Oct. 14	San Diego State
Oct. 21	at New Mexico
Oct. 28	San Jose State
Nov. 4	at Nevada
Nov. 11	Air Force
Nov. 18	at Wyoming

Aug. 26

Nov. 25

Colorado State

	2022 Resul	<u>ts</u>
Aug. 27	Vanderbilt	L 10-63
Sept. 3	Western Kentucky	L, 17-49
Sept. 10	at Michigan	L 10-56
Sept. 17	Duquesne	W, 24-14
Sept. 24	at New Mexico St.	L 26-45
Oct. 8	at San Diego St.	L 14-16
Oct. 15	Nevada	W 31-16
Oct. 22	at Colorado State	L, 13-17
Oct. 29	Wyoming	L, 20-27
Nov. 5	at Fresno State	L, 13-55
Nov. 12	Utah State	L, 34-41
Nov. 19	UNLV	W, 31-25

Nov. 26 at San Jose State

NEVADA

Nov. 25, Mackay Stadium Reno, Nev., 7 p.m.

General Information

Location: Reno, Nevada Enrollment: 21,657 Nickname: Wolf Pack Colors: Navy Blue and Silver Stadium: Mackay Stadium Playing Surface: FieldTurf Conference: Mountain West

Head Coach Information

Head Coach: Ken Wilson Alma Mater: North Central ('86) Career Record: 2-10 (2nd Year) Record at Nevada: Same

Team Information

2022 Record: 2-10 (0-8 Mountain West) Lettermen R/L: N/A Starters R/L: N/A

Media Information

Football SID: Aaron Juarez E-Mail: aaronjuarez@unr.edu Cell Phone: 208-982-0040 Website: nevadawolfpack.com

2023 Schedule

Sept. 2	at USC
Sept. 9	Idaho
Sept. 16	Kansas
Sept. 23	at Texas State
Sept. 30	at Fresno State
Oct. 14	UNLV
Oct. 21	at San Diego State
Oct. 28	New Mexico
Nov. 4	Hawaii
Nov. 11	at Utah State
Nov. 18	at Colorado State
Nov. 25	Wyoming

	2022 Result	<u>ts</u>
Aug. 27	at New Mexico State	W 23-12
Sept. 3	Texas State	W, 38-14
Sept. 10	Incarnate Word	L, 41-55
Sept. 17	at lowa	L, 0-27
Sept. 23	at Air Force	L, 20-48
Oct. 7	Colorado State	L, 14-17
Oct. 15	at Hawai'i	L, 16-31
Oct. 22	San Diego State	L, 7-23
Oct. 29	at San Jose State	L, 28-35
Nov. 12	Boise State	L, 3-41
Nov. 19	Fresno State	L, 14-41
Nov. 26	at UNLV	L, 22-27

L, 14-27

THE OPPONENTS

Z3 OPPONENTS

*The game-by-game results are from the perspective of Wyoming, thus "W" means a Wyoming win and "H" stands for a game played in Laramie, Wyo.

Series Record **TEXAS TECH**

The 2023 Meeting Will be the:	6th
Overall Series Record:	UW leads 3-2
Series Began:	Sept. 24, 1938
UW Record in Laramie:	1-0
UW Record in Lubbock:	1-2
UW Record at Neutral Sites:	1-0
UW Head Coach Craig Bohl vs.:	0-0
Longest UW Win Streak:	3 (1956-91)
Longest TTU Win Streak:	1 (1992-
	Pres.)
Largest UW Margin of Victory:	7 (1956)
Largest TTU Margin of Victory:	35 (1938)

32 (1992)

49 (1992)

Date	Score	Site
9/12/92	L, 32-49	Α
9/21/91	W, 22-17	Н
11/12/60	W, 10-7	Α
1/2/56	W 21-14	N

L, 0-35

Most Points Scored by UW:

Most Points Scored by TTU:

9/24/38

Series Record vs. PORTLAND STATE

The 2023 Meeting Will be the:

Series Record vs. TEXAS

The 2023 Meeting Will be the:	6th
Overall Series Record:	UW trails 0-5
Series Began:	Sept. 21, 1974
UW Record in Laramie:	0-1
UW Record in Austin:	0-4
UW Record at Neutral Sites:	0-0
UW Head Coach Craig Bohl vs.:	0-0
Longest UW Win Streak:	None
Longest UT Win Streak:	5 (1974-Pres.)
Largest UW Margin of Victory:	None
Largest UT Margin of Victory:	31 (2009)
Most Points Scored by UW:	17 (2012)
Most Points Scored by UT:	41 (2009)

Date	Score	Site
9/1/12	L, 17-37	Α
9/11/10	L, 7-34	Α
9/12/09	L, 10-41	Н
9/23/78	L, 3-17	A
9/21/74	L, 7-34	Α

Series Record vs. APPALACHIAN

The 2023 Meeting Will be the:	3rd
Overall Series Record:	1-1
Series Began:	Sept. 4,2004
UW Record in Laramie:	1-0
UW Record in Boone:	0-1
UW Record at Neutral Sites:	0-0
UW Head Coach Craig Bohl vs.:	0-1
Longest UW Win Streak:	1 (2004)

Longest APSU Win Streak: Largest UW Margin of Victory: Largest UT Margin of Victory: Most Points Scored by UW:	1 (2015-Pres.) 46 (2004) 18 (2015) 53 (2004)
Most Points Scored by UW:	53 (2004)
Most Points Scored by UT:	31 (2015)

Date	Score	Site
10/3/15	L, 13-31	Α
9/4/04	W, 53-7	Н

Series Record vs. NEW MEXICO

The 2023 Meeting Will be the:	76th
Overall Series Record:	IW leads 40-35
MWC Series Record:	JW trails 10-14
Series Began:	Nov. 29, 1930
UW Record in Laramie:	20-16
UW Record in Albuquerque:	20-18
UW Record at Neutral Sites:	0-1
UW Head Coach Craig Bohl vs.:	4-5
Longest Wyoming Win Streak:	7 (1986-92)
Longest UNM Win Streak:	7 (1969-75)
Largest UW Margin of Victory:	48 (1988)
Largest UNM Margin of Victory:	35 (1971, '00)
Most Points Scored by UW:	59 (1984, '87)
Most Points Scored by UNM:	56 (2016)

Date	Score	Site
11/29/30	W 19-6	Α
11/26/31	W 14-2	Α
9/29/39	L 7-34	Α
9/28/40	W 7-3	Н
11/29/41	L 0-28	Α
9/24/49	W 41-14	Α
10/28/50	W 44-0	Н
11/10/51	W 41-7	Α
10/18/52	L 0-7	Н
11/14/53	L 7-9	Α
10/16/54	W 9-7	Н
11/12/55	W 20-0	Α
10/13/56	W 20-13	Н
11/16/57	W 20-13	Α
10/25/58	L 12-13	Н
11/14/59	W 25-20	Α
9/24/60	W 13-3	Н
11/11/61	W 33-7	Α
9/22/62	L 21-25	Н
11/9/63	L 6-17	Α
10/31/64	L 6-17	Н
11/6/65	W 27-9	Α
10/15/66	W 37-7	Н
11/11/67	W 42-6	Α
10/26/68	W 35-6	Н
11/15/69	L 12-24	Α
10/24/70	L 7-17	Н
11/20/71	L 14-49	A
10/7/72	L 14-17	Н
11/17/73	L 21-23	A
10/19/74	L 21-32	H
11/15/75	L 32-38	- A
10/16/76	W 24-23 W 23-21	Н
1/19/77		A
10/7/78	L 15-19	H
11/24/79	L 3-17*	A
10/4/80 11/21/81	L 21-24	H A
	W 13-12 L 20-41	
9/4/82 11/5/83	L 20-41 L 10-17	H A
10/20/84	W 59-21	H
11/16/85	L 16-41	А
11/1/86	W 35-25	H
1 1/ 1/00	VV 22-23	Ü.

11/7/87	W 59-16	Α
10/15/88	W 55-7	Н
10/28/89	W 24-23	Α
10/13/90	W 25-22	Н
10/19/91	W 39-19	A
10/10/92	W 35-21	H
11/13/93	L 7-10	Α
11/12/94	W 38-28	H
11/20/99	W 42-28	Н
9/30/00	L 10-45	Α
10/6/01	L 29-30	Н
11/30/02	L 20-49	Α
11/22/03	L 3-26	Н
11/20/04	L 9-16	Α
10/15/05	L 24-27	H
10/7/06	W 14-10	A
10/13/07	L 3-20	Н
10/4/08	L 0-24	Α
10/10/09	W 37-13	Н
11/6/10	L 31-34	Α
11/19/11	W 31-10	Н
11/10/12	W 28-23	Α
10/12/13	W 38-31	H
11/29/14	L 30-36	Α
9/26/15	L 28-38	Α
11/26/16	L 35-56	Α
10/28/17	W 42-3	H
11/24/18	W 31-3	Α
10/19/19	W 23-10	Н
12/5/20	L, 16-17	N
10/23/21	L, 3-14	Н
10/8/22	W 27-14	A
4144	2	465

*Wyoming was later awarded a win by forfeit in the Nov

Series Record vs. FRESNO STATE

The 2023 Meeting Will be the:	15th
Overall Series Record:	UW Trails 5-9
MWC Series Record:	UW Trails 1-6
Series Began:	Oct. 31, 1992
UW Record in Laramie:	3-3
UW Record in Fresno:	1-6
UW Record at Neutral Sites:	1-0
UW Head Coach Craig Bohl vs.:	1-4
Longest UW Win Streak:	2 (1995-96)
Longest FSU Win Streak:	4 (2017-Pres.)
Largest UW Margin of Victory:	28 (2014)
Largest FSU Margin of Victory:	38 (2013)
Most Points Scored by UW:	45 (2014)
Most Points Scored by FSU:	48 (2013)

Date	Score	Site
10/31/92	L, 31-42	Α
10/30/93	W, 32-28	H
10/15/94	L, 24-38	Α
11/18/95	W, 38-10	Н
10/19/96	W, 42-21	Н
11/22/97	L, 7-24	Α
12/19/09	W, 35-28	N
10/20/12	L, 14-42	Α
11/9/13	L, 10-48	H 📙
11/1/14	W, 45-17	Α
11/18/17	L, 7-13	Н
10/13/18	L, 3-27	Α
10/16/21	L, 0-17	Н
11/25/22	L 0-30	Α

THE OPPONENTS

ZOZ3 OPPONENTS

Series Record vs. AIR FORCE

The 2023 Meeting Will b	e the: 61st
Overall Series Record:	UW trails 27-30-3
MWC Series Record:	UW trails 11-12
Series Began:	Nov. 2, 1957
UW Record in Laramie:	15-11-2
UW Record at the Acade	my: 12-19-1
UW Record at Neutral Si	tes: 0-0
UW Head Coach Craig Bo	ohl vs.: 5-3
Longest UW Win Streak:	3 (Three Times)
Longest AF Win Streak:	5 (2006-2010)
Largest UW Margin of Vi	ctory: 33 (2013)
Largest AF Margin of Vic	tory: 42 (1985)
Most Points Scored by U	W: 56 (2013)
Most Points Scored by AF:	51 (1991 & 2000)

Date	Score	Site
11/2/57	T 7-7	Н
11/15/58	L 6-21	Α
9/26/59	L 7-20	Н
10/22/60	W 15-0	Н
11/3/62	L 14-35	Α
11/14/64	T 7-7	A
9/18/65	W 31-14	Н
9/17/66	W 13-0 W 37-10	A H
9/23/67 9/28/68	L 3-10	A
9/27/69	W 27-25	A
9/19/70	L 17-41	Н
9/25/71	L 19-23	A
9/16/72	L 14-45	Α
9/28/74	W 20-16	Н
11/22/75	W 24-10	Α
11/20/76	L 21-41	Α
9/10/77	T 0-0	Н
11/15/80	L 7-25	Α
9/19/81	W 17-10	A
10/30/82	L 34-44	A
9/17/83	W 14-7	Н
9/15/84	W 26-20	Н
9/1 <mark>4/</mark> 85 9/20/86	L 7-49 W 23-17	H A
9/5/87	W 27-13	Н
9/24/88	W 48-45	A
9/10/89	L 7-45	Α
9/22/90	W 24-12	Н
10/5/91	L 28-51	Α
9/19/92	L 28-42	Н
10/2/93	W 31-18	Α
10/29/94	L 17-34	Н
9/9/95	L 10-3 <mark>4</mark>	Α
9/21/96	W 22-19	Н
11/15/97	L 3-14	A
11/14/98	L 3-10	H
9/25/99	W 10-7	A H
10/14/00 10/13/01	L 34-51 L 13-24	А
10/26/02	W 34-26	Н
9/20/03	L 29-35	A
10/30/04	W 43-26	Н
9/17/05	W 29-28	Α
9/23/06	L 24-31	Н
10/20/07	L 12-20	Α
9/6/08	L 3-23	Н
10/17/09	L 0-10	A
9/25/10	L 14-2 <mark>0</mark>	Н
11/12/11	W 25-17	A
10/13/12	L 27-28	H
9/21/13	W 56-23	A
9/6/14	W 17-13	Н

10/10/15	L 17-31	Α
10/8/16	W 35-26	Н
11/11/17	W 28-14	Α
11/17/18	W 35-27	Н
11/30/19	L 6-20	Α
10/9/21	L, 14-24	Α
9/16/22	\/\/ 17-14	Н

Series Record vs. BOISE STATE

The 2023 Meeting Will be the: Overall Series Record: MWC Series Record: UW trails 1-16 UW trails 1-11 Series Began: UW Record in Laramie: UW Record in Boise: UW Record at Neutral Sites: UW Head Coach Craig Bohl vs.: Longest UW Win Streak: Longest UW Win Streak: Longest UW Margin of Victory: Largest UW Margin of Victory: Most Points Scored by UW: 18th UW trails 1-16 UW trails 1-16 UW trails 1-16 UV trails 1-16 Vept. 1-4 2002 2016 49 (2014) 30 (2016) Most Points Scored by BSU: 63 (2014)		
MWC Series Record: Series Began: UW Record in Laramie: UW Record in Boise: UW Record at Neutral Sites: UW Head Coach Craig Bohl vs.: Longest UW Win Streak: Longest BSU Win Streak: Largest UW Margin of Victory: Largest BSU Margin of Victory: Most Points Scored by UW: UW trails 1-1 Sept. 14, 2002 1-8 1-8 1 (2016) 1 (2002-2015) 2 (2016) 49 (2014) 30 (2016)	The 2023 Meeting Will be the:	18th
Series Began: Sept. 14, 2002 UW Record in Laramie: 1-8 UW Record in Boise: 0-8 UW Record at Neutral Sites: 0-0 UW Head Coach Craig Bohl vs.: 1-8 Longest UW Win Streak: 1 (2016) Longest BSU Win Streak: 10 (2002-2015) Largest UW Margin of Victory: 2 (2016) Largest BSU Margin of Victory: 49 (2014) Most Points Scored by UW: 30 (2016)	Overall Series Record:	UW trails 1-16
UW Record in Laramie: 1-8 UW Record in Boise: 0-8 UW Record at Neutral Sites: 0-0 UW Head Coach Craig Bohl vs.: 1-8 Longest UW Win Streak: 1 (2016) Longest BSU Win Streak: 10 (2002-2015) Largest UW Margin of Victory: 2 (2016) Largest BSU Margin of Victory: 49 (2014) Most Points Scored by UW: 30 (2016)	MWC Series Record:	UW trails 1-11
UW Record in Boise: 0-8 UW Record at Neutral Sites: 0-0 UW Head Coach Craig Bohl vs.: 1-8 Longest UW Win Streak: 1 (2016) Longest BSU Win Streak: 10 (2002-2015) Largest UW Margin of Victory: 2 (2016) Largest BSU Margin of Victory: 49 (2014) Most Points Scored by UW: 30 (2016)	Series Began:	Sept. 14, 2002
UW Record at Neutral Sites: 0-0 UW Head Coach Craig Bohl vs.: 1-8 Longest UW Win Streak: 1 (2016) Longest BSU Win Streak: 10 (2002-2015) Largest UW Margin of Victory: 2 (2016) Largest BSU Margin of Victory: 49 (2014) Most Points Scored by UW: 30 (2016)	UW Record in Laramie:	1-8
UW Head Coach Craig Bohl vs.: 1-8 Longest UW Win Streak: 1 (2016) Longest BSU Win Streak: 10 (2002-2015) Largest UW Margin of Victory: 2 (2016) Largest BSU Margin of Victory: 49 (2014) Most Points Scored by UW: 30 (2016)	UW Record in Boise:	0-8
Longest UW Win Streak: 1 (2016) Longest BSU Win Streak: 10 (2002-2015) Largest UW Margin of Victory: 2 (2016) Largest BSU Margin of Victory: 49 (2014) Most Points Scored by UW: 30 (2016)	UW Record at Neutral Sites:	0-0
Largest BSU Win Streak: 10 (2002-2015) Largest UW Margin of Victory: 2 (2016) Largest BSU Margin of Victory: 49 (2014) Most Points Scored by UW: 30 (2016)	UW Head Coach Craig Bohl vs.	: 1-8
Largest UW Margin of Victory: 2 (2016) Largest BSU Margin of Victory: 49 (2014) Most Points Scored by UW: 30 (2016)	Longest UW Win Streak:	1 (2016)
Largest BSU Margin of Victory: 49 (2014) Most Points Scored by UW: 49 (2016)	Longest BSU Win Streak:	10 (2002-2015)
Most Points Scored by UW: 30 (2016)	Largest UW Margin of Victory:	2 (2016)
	Largest BSU Margin of Victory:	49 (2014)
Most Points Scored by BSU: 63 (2014)	Most Points Scored by UW:	30 (2016)
	Most Points Scored by BSU:	63 (2014)

Date	Score	Site
9/14/02	L 13-35	Н
9/27/03	L 17-33	A
9/16/06	L 10-17	H
9/15/07	L 14-24	Α
9/18/10	L 6-51	Н
11/26/11	L 14-36	Α
10/27/12	L 14-45	H
11/16/13	L 7-48	Α
11/22/14	L 14-63	H
10/24/15	L 14-34	Α
10/29/16	W 30-28	Н
10/21/17	L 14-24	Α
9/29/18	L 14-34	Н
11/9/19	L 17-20 OT	Α
12/12/20	L, 9-17	Н
11/12/21	L, 13-23	A
11/19/22	L 17-20	Н

Series Record vs. COLORADO STATE

The 2023 Meeting Will be the	: 115th
Overall Series Record: U	IW trails 50-59-5
MWC Series Record:	UW is tied 12-12
Series Began:	Nov. 30, 1899
UW Record in Laramie:	26-25-4
UW Record in Fort Collins:	24-34-1
UW Record at Neutral Sites:	0-0
UW Head Coach Craig Bohl vs	6-3
Longest UW Win Streak:	10 (1956-65)
Longest CSU Win Streak:	5 (three times)
Largest UW Margin of Victory	: 44 (2010)
Largest CSU Margin of Victory	y: 61 (1913)
Most Points Scored by UW:	56 (1989)
Most Points Scored by CSU:	61 (1913)

Date	Score	Site
11/30/1899	L 0-12	A
11/24/1900	L 0-16	Α
11/14/03	L 0-17	Α
11/24/04	T 6-6	- H
11/25/05	L 5-34	A
11/14/08	L 0-20	H
10/16/09	L 3-32	Α
11/24/10	W 10-0	• Н
11/30/11	W 27-0	· A

11/28/12	L 0-33	Α
11/27/13	L 0-61 L 10-48	A H
10/24/14 11/6/15	L 0-47	Н
9/30/16	L 0-40	Α
10/6/17	W 6-0	Н
9/27/19	L 0-28	Н
10/4/19	L 0-14	Α
10/2/20	L 0-13	Н
10/16/20 10/1/21	L 0-42 T 7-7	A A
10/14/22	L 0-60	Н
9/29/23	L 0-33	Α
11/26/25	L 0-40	Α
10/4/29	L 7-20	A
11/8/30	W 21-6 L 6-26	A H
11/7/31 11/24/32	L 0-23	A
9/30/33	L 0-7	Н
11/3/34	L 0-16	Α
9/28/35	L 3-12	Н
10/17/36	T 0-0	Н
10/16/37 10/1/38	W 7-0 T 0-0	A
11/4/39	L 0-22	A
10/5/40	T 0-0	Н
10/4/41	L 0-27	Α
9/26/42	L 0-10	Н
10/5/46	L 0-7	Н
11/22/47 10/16/48	L 6-21 L 20-21	A H
10/1/49	W 8-0	Α
10/7/50	W 34-0	Н
10/13/51	L 7-14	Α
10/11/52	L 0-14	Н
10/10/53 10/9/54	W 21-14 W 34-0	H A
10/9/54	L 13-14	Н
10/6/56	W 20-12	Α
10/12/57	W 27-13	H
10/18/58	W 7-6	Α
10/10/59	W 29-0 W 40-8	H
10/15/60 10/14/61	W 18-7	A H
10/27/62	W 28-7	Α
10/12/63	W 21-3	Н
9/19/64	W 31-7	Н
9/25/65	W 33-14	Α
10/29/66 9/30/67	L 10-12 W 13-10	A H
11/2/68	W 46-14	Α
10/4/69	W 39-3	Н
10/10/70	W 16-6	Α
10/2/71	W 17-6	Н
10/14/72	W 28-9 W 35-3	A H
10/20/73 11/2/74	L 6-11	A
10/4/75	L 0-3	Н
10/30/76	L 16-19	Α
10/22/77	W 29-13	Н
10/28/78	W 13-3	A
9/29/79 11/1/80	L 16-20 L 25-28	H
10/31/81	W 55-21	Н
9/11/82	L 3-9	Α
11/19/83	W 42-17	Н
10/27/84	W 43-34	Α
10/26/85	L 19-30	H
10/25/86 10/31/87	L 15-20 W 20-15	H
10/29/88	W 48-14	Α
11/4/89	W 56-35	Н
11/3/90	L 8-17	Α

156

ZOZ3 OPPONENTS

2	₹ 8	8,
10/26/91	W 35 <mark>-</mark> 28	H,
10/24/92	W 31-14	Α
11/20/93	L 21-41	Н
11/5/94	L 24-35	Α
10/28/95	L 24-31	Н
11/16/96	W 25-24	Α
10/18/97	L 7-14	Н
11/7/98	W 27-19	Α
10/23/99	L 13-24	Н
11/16/2000	L 13-37	Α
9/29/01	L 14-42	Н
10/12/02	L 36-44	Α
11/1/03	W 35-28	Н
10/22/04	L 7-30	Α
10/22/05	L 31-39	Α
10/21/06	W 24-0	Н
11/23/07	L 28-36	Α
11/22/08	L 20-31	Н
11/27/09	W 17-16	Α
11/20/10	W 44-0	Н
12/3/11	W 23-19	Α
11/3/12	W 45-31	Н
10/19/13	L 22-52	Н
10/25/14	L 31-45	Α
11/7/15	L 7-26	Н
10/1/16	W 38-17	Α
11/4/17	W 16-13	Н
10/26/18	W 34-21	Α
11/22/19	W 17-7	Н
11/5/20	L, 24-34	Α
11/6/21	W, 31-17	Н
11/12/22	W 14-13	Α

Series Record VS. UNLV

The 2023 Meeting Will be the	26th
Overall Series Record:	UW Leads 14-11
MWC Series Record:	UW Leads 9-8
Series Began:	Nov. 11, 1978
UW Record in Laramie:	8-4
UW Record in Las Vegas:	6-7
UW Record at Neutral Sites:	0-0
UW Head Coach Craig Bohl vs	.: 3-1
Longest UW Win Streak: 4	('81-'98/'04-'07)
Longest UNLV Win Streak:	5 (1999-2003)
Largest UW Margin of Victory	: 36 (2019)
Largest UNLV Margin of Victor	ry: 26 (2010)
Most Points Scored by UW:	66 (2016)
Most Points Scored by UNLV:	69 (2016)

Date	Score	<u>Site</u>
11/11/78	L 10-12	Α
10/27/79	L 24-28	H
11/8/80	L 26-33	Α
10/3/81	W 45-21	H
9/28/96	W 33-21	Α
11/8/97	W 35-23	Н _
10/17/98	W 28-25	Α
10/2/99	L 32-35	Н
10/21/00	L 23-42	Α
10/27/01	L 26-47	H H
⁴ 11/2/02	L 48-49	Α
11/29/03	L 24-35	Н
11/6/04	W 53-45	Α
10/1/05	W 42-17	H
11/18/06	W 34-26	Α
10/27/07	W 29-24	Н
11/13/08	L 14-22	Α
9/26/09	W 30-27	Н
11/13/10	L 16-42	Α
10/15/11	W 41-14	Н
	,	

11/17/12	W 28-23	Α
11/28/15	W 35-28	Н
11/12/16	L 66-69	Α
9/28/19	W 53-17	Н
11/27/20	W 45-14	Α

Series Record vs. HAWAI'I

The 2023 Meeting Will be the	: 28th
Overall Series Record:	UW leads 15-11
MWC Series Record:	Tied 4-3
Series Began:	Nov. 18, 1978
UW Record in Laramie:	8-4
UW Record at in Honolulu:	8-7
UW Record at Neutral Sites:	0-0
UW Head Coach Craig Bohl vs.:	3-3
Longest UW Win Streak:	6 (1993-2013)
Longest UH Win Streak: 3	('84-'86; '90-'92)
Largest UW Margin of Victory	66 (1996)
Largest UH Margin of Victory:	24 (1992, 2021)
Most Points Scored by UW:	66 (1996)
Most Points Scored by Hawai'i	: 56 (2013)

Data	C	C:4-
Date	Score	Site
11/18/78	L 22-27	A
11/17/79	W 21-13	Α
9/27/80	W 45-20	Н
10/10/81	L 9-14	H
10/2/82	W 28-10	Α
11/26/83	W 31-13	Α
11/3/84	L 28-31	Α
10/12/85	L 18-26	Н
11/29/86	L 19-35	Α
11/28/87	W 24-20	Α
11/19/88	W 28-22	Α
9/16/89	W 20-15	Н
11/17/90	L 17-38	Α
8/31/91	L 17-32	Н
11/21/92	L 18-42	Α
10/23/93	W 48-10	Н
11/19/94	W 13-10	Α
9/16/95	W 52-6	Н
9/14/96	W 66-0	Н
9/13/97	W 35-6	Α
11/23/13	W 59-56	Н
10/11/14	L 28-38	Α
9/23/17	W 28-21 OT	Н
10/6/18	L 13-17	Α
10/30/20	W. 31-7	Н
11/27/21	L, 14-38	Н.
10/29/22	W 27-20	Α
10/23/22	VV 2, 20	

Series Record vs. NEVADA

The 2023 Meeting Will be the:	10th
Overall Series Record:	UW Leads 5-4
MWC Series Record:	UW Leads 3-2
Series Began:	Oct. 2, 1937
UW Record in Laramie:	3-1
UW Record in Reno:	2-3
UW Record at Neutral Sites:	0-0
UW Head Coach Craig Bohl vs.:	3-1
Longest UW Win Streak:	3 (2015-2019)
Longest UNR Win Streak:	2 (2000-2012)
Largest UW Margin of Victory:	<i>/</i> 28 (2019)
Largest UNR Margin of Victory:	7 (2000, 2012)
Most Points Scored by UW:	42 (2016)
Most Points Scored by UNR:	37 (2020)

Date	Score	Site
10/2/37	L 7-9	Α
9/5/92	W 25-6	Н
10/11/97	W 34-30	Α
9/23/00	L 28-35	H
10/6/12	L 28-35	Α
10/17/15	W 28-21	Н
10/22/16	W 42-34	Α
10/26/19	W 31-3	Н
10/24/20	L 34-37 OT	Α



157

ZOZ3 OPPONENTS

WYOMING S	ERIE	s Reci	ORDS VS.	2023	O PPONENTS	Wyoming Series	RECORDS	vs. 2023	O PPON	ENT COAL
Opponent		<u>Overall</u>	Home	<u>Away</u>	<u>Neutral</u>	<u>Opponent</u>	<u>Overall</u>	Home	<u>Away</u>	Neutral
Texas Tech		3-2	1-0	1-2	1-0	vs. Joey McGuire	0-0	0-0	0-0	0-0
Portland State		0-0	0-0	0-0	0-0	vs. Bruce Barnum	0-0	0-0	0-0	0-0
Texas		0-5	0-1	0-4	0-0	vs. Steve Sarkisian	0-0	0-0	0-0	0-0
Appalachian State		1-1	1-0	0-1	0-0	vs. Shawn Clark	0-0	0-0	0-0	0-0
New Mexico		40-35	20-16	20-18	0-1	vs. Danny Gonzales	1-2	0-1	1-0	0-1
Fresno State		5-9	3-3	1-6	1-0	vs. Jeff Tedford	0-3	0-1	0-2	0-0
Air Force		27-30-3	15-11-2	12-19-1	0-0	vs. Troy Calhoun	7-8	4-3	3-5	0-0
Boise State		1-16	1-8	0-8	0-0	vs. Andy Avalos	0-2	0-1	0-1	0-0
Colorado State		50-59-5	26-25-4	24-34-1	0-0	vs. Jay Norvell	2-1	1-0	1-1	0-0
UNLV		14-11	8-4	6-7	0-0	vs. Barry Odom	1-1	1-0	0-1	0-0
Hawai'i		16-11	8-4	8-7	0-0	vs. Timmy Chang	1-0	0-0	1-0	0 -0
Nevada		5-4	3-1	2-3	0-0	vs. Ken Wilson	0-0	0-0	0-0	0-0

	Nevada		5-4		3-1		2-3	0-	-0		vs. Ken wilson	U	-0		0-0		0-0	0-0	J
	777					S	THE C					111		m				7	
٠.		/ L	تللار		U	تات-				J		ш		<u> Lit</u>	γ.	تسار		Find	
-2000		G	w		т	Pts.	0pp. <u>Pts.</u>	First Game	Last Game			G	W	1	Ι	Pts.	Opp. Pts.	First Game	Last Game
	Air Force	. 60	27	<u>L</u> 30	<u>T</u> 3	1180	1362	1957	2022		Montana	 14	14	<u>L</u>	0	379	72	1951	2014
	Appalachian State		1	1	0	66	38	2004	2015		Montana State	20	14	6	0	358	181	1919	2021
	Arizona		10 6	12 9	0	381 225	417 404	1936 1951	1977 1977	•	Montezuma College Nebraska	1 Ω	1 0	0 8	0	26 134	0 330	1927 1934	1927 2016
	Arkansas State		2	0	0	51	404	1979	1990	-	Nebraska Wesleyan	6	3	3	0	47	55	1910	1926
	Army		0	ĭ	Ö	0	13	1965	1965		Nevada	8	5	3	Ö	223	173	1937	2019
	Auburn		0	1	0	21	35	2000	2000		New Mexico	74	39	35	0	1675	1446	1930	2021
	Ball State		1	0	0	45 60	12 102	2021 1949	2021 1986	-	New Mexico State No. 5 Hose Company	2	2	0	0	76 16	7	1953 1894	2018 1894
	Baylor Black Hills		3	0	0	86	102	1949	1929	-	North Carolina State	2	2	0	0	41	14	1959	1961
	Boise State		1	16	Ö	237	552	2002	2022		North Dakota	1	0	1	Ö	13	24	2015	2015
	Bowling Green		1	1	0	44	72	2008	2011		North Dakota State	1	1	0	0	16	13	2008	2008
	BYU California		30 0	46	3	1437 15	1703 17	1922 1990	2022 1990	-	Northern Colorado Northern Illinois	26	18 2	5	3	569 90	157 77	1895 2016	2013 2021
	Cal Poly		0	1	0	22	24	2012	2012	-	Northern Iowa	1	1_	0	0	45	42	1993	1993
è.	Cal State-Fullerton		3	1	0	120	57	1981	1988		Northwestern	1	Ö	1	Ö	22	27	1979	1979
	Central Michigan		2	1	0	88	56	2000	2017		Ogden Athletic Club	1	1	0	0	3	0	1920	1920
	Chadron State Cheyenne H.S		4	2	0	117 235	62 27	1912 1893	1940 1914		Ohio Ohio State	1	2	0	0	55 10	53 24	2007 1997	2008 1997
	Chicago		0	1	0	233	47	1928	1928		Oklahoma	2	0	2	0	27	78	1976	1981
	The Citadel		1	0	Ō	34	30	2002	2002		Oklahoma State	8	1	7	Ō	145	270	1953	2003
	Colgate		1	0	0	49	29	1983	1983		Oregon	2	0	2	0	27	97	2014	2017
	Colorado College		3 1	23 16	1	161 147	714 424	1900 1909	2009 1948		Oregon State Pacific	2	2	3 1	0	119 86	122 84	1958 1973	1994 1986
	Colorado Mines		9	16	2	272	555	1898	1947		Regis	2	1	i	0	31	22	1925	1926
	Colorado State	. 114	50	59	5	1910	3054	1899	2022		Rice	 1	1	0	0	34	24	1998	1998
ino.,	Creighton	. 4	0	4	0	0	91	1919	1932		Richmond	2	2	0	0	44	21	1979	1980
	Denver Denver Athletic Club		11 0	32 1	2	446 0	737 33	1898 1900	1960 1900		St. Louis San Diego State	2 37	0 19	2 18	0	12 1025	59 993	1932 1978	1939 2016
	Denver Manual		1	Ö	0	18	14	1896	1896	•	San Francisco	1	0	1	Ö	7	39	1946	1946
9	Eastern Michigan	. 2	0	2	0	53	75	2015	2016		San Jose State	 12	7	5	0	333	238	1959	2021
	Florida		0 2	2	0	14	45	1951	2005		Santa Clara	1	0 5	1	0	105	6	1931	1931
	Florida Atlantic Florida State		1	0	0	50 28	47 20	2009 1966	2014 1966		South Dakota South Dakota Mines	2	ว 1	0	1	185 14	72 3	1971 1911	1984 1912
	Ft. Russell (Ft. Warren)		12	1	Ö	383	17	1904	1938		Southern Utah	1	i	0	Ö	28	20	2010	2010
	Fresno State		5	9	0	288	385	1992	2022		SMU	3	2	1	0	88	46	1996	1998
	Furman		1	0	0	20 27	14 0	2001 2017	2001 2017		Syracuse	1	0	1 6	0	34 112	40 277	2006 1998	2006 2011
	Gardner-Webb Georgia		0	1	0	9	16	1998	1998	•	TCU Temple	2	1	1	0	53	60	1990	2011
	Georgia State		1	0	Ö	38	17	2019	2019		Tennessee	3	1	2	Ö	37	96	1999	2008
	Gonzaga	. 1	0	1	0	0	77	1922	1922		Texas	5	0	5	0	44	163	1974	2012
	Grand Island		1	0	0	21 14	0 6	1911 1958	1911 1958		Texas A&M Texas State	3	0 3	3 1	0	23 134	110 76	2000 2011	2004 2019
	Hardin Simmons Hawai'i		16	11	0	759	587	1978	2022		Texas Tech	5	3	2	0	85	126	1938	1992
	Houston		1	6	0	75	219	1952	1988		Toledo	2	1	1	0	51	49	2010	2012
	Idaho		7	1	0	176	115	1921	2019		Tulsa	6	3	3	0	95	147	1954	2019
	Idaho StateIllinois		3	1 1	0	131 6	56 38	1948 2022	1975 2022		UC Davis UCLA	 1	1	0	0	45 24	22 21	2016 2004	2016 2004
	lowa		0	3	0	29	65	1953	2017		UConn	1	i	ő	0	24	22	2021	2021
	Iowa State	. 4	3	<u> </u>	0	141	86	1986	1997		UNLV	 25	14	11	0	840	739	1978	2020
	Kansas		1	4	1	107	166	1961	2003		USC	1	0	1	0	6	56	1965	1965
٠.	Kansas State Kearney State		4	4	0	166 126	166 47	1952 1912	1993 1928		Utah Utah State	83 71	31 27	51 40	1	1327 1239	2214 1533	1904 1903	2010 2021
	Kent State		1	Ó	0	52	38	2021	2021		Utah YMCA	1	1	0	0	16	0	1900	1900
	Laramie All-Stars	. 1	1	0	0	17	0	1910	1910		UTEP	33	26	6	1	978	541	1962	1995
	Laramie Athletic Club		3	0	0	55 153	0	1901	1903		Virginia	2	1	1	0	35	16	2006	2007
	Laramie High School Laramie Town Team		5 2	1	0	153 41	11 0	1898 1894	1915 1900	•	Washington Washington & Lee	 2	0 1	2	0	9 20	76 7	1979 1950	2002 1950
	Long Beach State		1	0	Ö	36	27	1982	1982	•	Washington State	 7	2	5	Ö	161	185	1962	2018
	Louisiana-Lafayette	. 1	1	0	0	28	15	1991	1991		Weber State	 4	4	0	0	126	82	1990	2011
	Louisiana-Monroe		4	0	0	135	44	1994	2005		Western Michigan	1	1	0	0	42	28	1996	1996
	LSU Louisiana Tech		0	3	0	37 69	110 25	1968 1988	1978 1998		Western State Wichita State	4	4 3	0 1	0	124 109	13 29	1925 1940	1956 1982
	Louisville		2	1	Ö	118	81	1988	1995		Wilson Beauties	 1	1	Ö	Ö	16	0	1894	1894
	Michigan State	. 3	0	3	0	40	111	1976	2014		Wisconsin	 3	1	2	0	66	90	1973	1986
	Minnesota		0	1	0	0 61	46 46	1946	1946	1	Wofford Wyoming Alumni	1	1	0	0	17	14	2018	2018
	Mississippi Missouri		2 1	0	0	61 50	. 46 71	2004 2018	2005 2019	-4	Wyoming Faculty	1 2	1	0 1	0	11	0 14	1897 1904	1897 1923
		-			9	50	, ,	_0.0	-412		, , o, , , , acarty	 -	•		-	. 17			.525

THE OPPONENTS

Nov. 2, 1957

ALL-TIME SERIES REI

ATR FORGE

Wyoming trails 27-30-3. Home: 15-11-2;

wyoming tr	alls 2/-30-3. H	
Cont 16 2022	Road: 12-19-1	
Sept. 16, 2022	W, 17-14	(Laramie)
Oct. 10, 2021	L, 14-24	(Colorado Springs)
Nov. 30, 2019	L, 6-20	(Colorado Springs)
Nov. 17, 2018	W, 35-27	(Laramie)
Nov. 11, 2017	W, 28-14	(Colorado Springs)
Oct. 8, 2016	W, 35-26	(Laramie)
Oct. 10, 2015	L, 17-31	(Colorado Springs)
Sept. 6, 2014	W, 17-13	(Laramie)
Sept. 21, 2013	W, 56-23	(Colorado Springs)
Oct. 13, 2012	L, 27-28	(Laramie)
Nov. 12, 2011	W, 25-17	(Colorado Springs)
Sept. 25, 2010	L, 14-20	(Laramie)
Oct. 17, 2009	L, 0-10	(Colorado Springs)
Sept. 6, 2008	L, 3-23	(Laramie)
Oct. 20, 2007	L, 12-20	(Colorado Springs)
Sept. 23, 2006	L, 24-31	(Laramie)
Sept. 17, 2005	W, 29-28	(Colorado Springs)
Oct. 30, 2004	W, 43-26	(Laramie)
Sept. 20, 2003	L, 29-35	(Colorado Springs)
Oct. 26, 2002	W, 34-26	(Laramie)
Oct. 13, 2001		(Colorado Springs)
	L, 13-24 L, 34-51	
Oct. 14, 2000	•	(Laramie)
Sept. 25, 1999	W, 10-7	(Colorado Springs)
Nov. 14, 1998	L, 3-10	(Laramie)
Nov. 15, 1997	L, 3-14	(Colorado Springs)
Sept. 21, 1996	W, 22-19	(Laramie)
Sept. 9, 1995	L, 10-34	(Colorado Springs)
Oct. 29, 1994	L, 17-34	(Laramie)
Oct. 2, 1993	W, 31-18	(Colorado Springs)
Sept. 19, 1992	L, 28-42	(Laramie)
Oct. 5, 1991	L, 28-51	(Colorado Springs)
Sept. 22, 1990	W, 24-12	(Laramie)
Sept. 10, 1989	L, 7-45	(Colorado Springs)
Sept. 24, 1988	W, 48-45	(Colorado Springs)
Sept. 5, 1987	W, 27-13	(Laramie)
Sept. 20, 1986	W, 23-17	(Colorado Springs)
Sept. 14, 1985	L, 7-49	(Laramie)
Sept. 15, 1984	W, 26-20	(Laramie)
Sept. 17, 1983	W, 14-7	(Laramie)
Oct. 30, 1982	L, 34-44	(Colorado Springs)
Sept. 19, 1981	W, 17-10	(Colorado Springs)
Nov. 15, 1980	L, 7-25	(Colorado Springs)
Sept. 10, 1977	T, 0-0	(Laramie)
Nov. 20, 1976	L, 21-41	(Colorado Springs)
Nov. 22, 1975	W, 24-10	
		(Colorado Springs)
Sept. 28, 1974	W, 20-16	(Laramie)
Sept. 16, 1972	L, 14-45	(Colorado Springs)
Sept. 25, 1971	L, 19-23	(Colorado Springs)
Sept. 19, 1970	L, 17-41	(Laramie)
Sept. 27, 1969	W, 27-25	(Colorado Springs)
Sept. 28, 1968	L, 3-10	(Colorado Springs)
Sept. 23, 1967	W, 37-10	(Laramie)
Sept. 17, 1966	W, 13-0	(Colorado Springs)
Sept. 18, 1965	W, 31-14	(Laramie)
Nov. 14, 1964	T, 7-7	(Colorado Springs)
Nov. 3, 1962	L, 14-35	(Colorado Springs)
Oct. 22, 1960	W, 15-0	(Laramie)
Sept. 26, 1959	L, 7-20	(Laramie)
Nov. 15, 1958	L, 6-21	(Colorado Springs)
Nov. 13, 1330	T 7 7	(Laramia)

(Laramie)

Series tied 1-1. Home: 1-0. Away: 0-1

Oct. 3, 2015 L, 13-31 (Boone) Sept. 4, 2004 W, 53-7 (Laramie)

ARIZONA

Wyoming trails 10-12. H	ome: 6-2: Road: 4-10
-------------------------	----------------------

Oct. 1, 1977	W, 13-12	(Laramie)
Nov. 6, 1976	W, 26-24	(Tucson)
Sept. 27, 1975	L, 0-14	(Laramie)
Nov. 23, 1974	L, 14-21	(Tucson)
Sept. 15, 1973	L, 7-21	(Laramie)
Nov. 25, 1972	W, 22-14	(Tucson)
Oct. 9, 1971	W, 14-3	(Laramie)
Nov. 21, 1970	L, 12-38	(Tucson)
Sept. 20, 1969	W, 23-7	(Laramie)
Nov. 23, 1968	L, 7-14	(Tucson)
Sept. 16, 1967	W, 36-17	(Tucson)
Oct. 1, 1966	W, 36-6	(Laramie)
Oct. 2, 1965	W, 19-0	(Laramie)
Oct. 24, 1964	L, 7-15	(Tucson)
Nov. 2, 1963	L, 7-15	(Tucson)
Oct. 20, 1962	W, 31-8	(Laramie)
Nov. 4, 1961	L, 15-20	(Tucson)
Oct. 1, 1960	L, 19-21	(Tucson)
Sept. 22, 1956	W, 26-20	(Tucson)
Nov. 27, 1954	L, 40-42	(Tucson)
Sept. 27, 1947	L, 7-27	(Tucson)
Nov. 28, 1936	L, 0-58	(Tucson)

ARIZONA STATE

Wyoming trails 6-9. Home: 4-2; Road: 2-7

wyoming	trails 6-9. Home	: 4-2; Koau:
Nov. 5, 1977	L, 0-45	(Tempe)
Oct. 2, 1976	W, 13-10	(Laramie)
Nov. 8, 1975	L, 20-21	(Tempe)
Oct. 5, 1974	L, 10-16	(Laramie)
Nov. 10, 1973	L, 0-47	(Tempe)
Sept. 30, 1972	W, 45-43	(Laramie)
Nov. 13, 1971	L, 19-52	(Tempe)
Oct. 3, 1970	L, 3-52	(Laramie)
Nov. 1, 1969	L, 14-30	(Tempe)
Oct. 5, 1968	W, 27-13	(Laramie)
Oct. 28, 1967	W, 15-13	(Tempe)
Sept. 24, 1966	W, 23-6	(Laramie)
Nov. 20, 1965	L, 10-14	(Tempe)
Nov. 16, 1963	L, 6-35	(Tempe)
Nov. 24, 1951	W, 20-7	(Tempe)

ARKANSAS STATE

Wyoming leads 2-0. Home: 2-0.

Sept. 15, 1990 W, 34-27 (Laramie) Nov. 10, 1979 W, 17-14 (Laramie)

ARIXTY?

Wyoming trails 0-1. Road: 0-1.

Nov. 13, 1965 L, 0-13 (West Point)

AUBURN

Wyoming trails 0-1. Road: 0-1.

Aug. 31, 2000 L, 21-35 (Auburn)

Wyoming leads 1-0. Home: 1-0; Road: 0-0Sept. 18, 2021 W, 45-12 (Laramie)

BASTADE

Wyoming trails 1-3. Home: 1-1; Road: 0-2.

Sept. 6, 1986 L, 28-31 (Laramie)
Sept. 7, 1985 L, 18-39 (Waco)
Sept. 23, 1950 W, 7-0 (Laramie)
Nov. 12, 1949 L, 7-32 (Waco)

RECORDS

BLAGIS HITTIS STATE

Wyoming leads 3-0. Home: 3-0.

Sept. 27, 1929	W, 13-6	(Laramie)
Sept. 22, 1928	W, 31-6	(Laramie)
Sept. 24, 1927	W, 31-6	(Laramie)

BOISE STATE

Wyoming trails 1-16. Home: 1-8; Road: 0-8.

,		,
Nov. 19, 2022	L, 17-20	(Laramie)
Nov. 12, 2021	L, 13-23	(Boise)
Dec. 12, 2020	L, 9-17	(Laramie)
Nov. 9, 2019	L, 17-20 OT	(Boise)
Sept. 29, 2018	L, 14-34	(Laramie)
Oct. 21, 2017	L, 14-24	(Boise)
Oct. 28, 2016	W, 30-28	(Laramie)
Oct. 24, 2015	L, 14-34	(Boise)
Nov. 22, 2014	L, 14-63	(Laramie)
Nov. 16, 2013	L, 7-48	(Boise)
Oct. 27, 2012	L, 14-45	(Laramie)
Nov. 26, 2011	L, 14-36	(Boise)
Sept. 18, 2010	L, 6-51	(Laramie)
Sept. 15, 2007	L, 14-24	(Boise)
Sept. 16, 2006	L, 10-17	(Laramie)
Sept. 27, 2003	L, 17-33	(Boise)
Sept. 14, 2002	L, 13-35	(Laramie)

BOWLING GBEEN

Series is tied 1-1. Home: 0-1; Road: 1-0.

		,
Sept. 17, 2011	W, 28-27	(Bowling Green)
Sept. 27, 2008	L, 16-45	(Laramie)

13771

Wyoming trails 30-45-3. Home: 17-16-3; Road: 13-27; Neutral: 0-2.

	Neutral: 0-	·2.
Sept. 24, 2022	L, 24-38	(Provo)
Dec. 21, 2016	L, 21-24	(San Diego)
Oct. 23, 2010	L, 20-25	(Provo)
Nov. 7, 2009	L, 0-52	(Laramie)
Sept. 20, 2008	L, 0-44	(Provo)
Nov. 17, 2007	L, 10-35	(Laramie)
Nov. 9, 2006	L, 7-55	(Provo)
Nov. 12, 2005	L, 21-35	(Laramie)
Oct. 16, 2004	L, 13-24	(Provo)
Oct. 18, 2003	W, 13-10	(Laramie)
Nov. 9, 2002	L, 31-35	(Provo)
Nov. 16, 2001	L, 34-41	(Laramie)
Oct. 26, 2000	L, 7-19	(Provo)
Nov. 13, 1999	W, 31-17	(Laramie)
Dec. 7, 1996	L, 25-28	(Las Vegas)
Oct. 21, 1995	L, 20-23	(Provo)
Oct. 17, 1992	L, 28-31	(Laramie)
Nov. 9, 1991	L, 31-56	(Provo)
Nov. 10, 1990	L, 14-45	(Laramie)
Oct. 7, 1989	L, 20-36	(Provo)
Sept. 1, 1988	W, 24-14	(Laramie)
Oct. 10, 1987	W, 29-27	(Provo)
Oct. 18, 1986	L, 22-34	(Laramie)
Nov. 2, 1985	L, 0-59	(Provo)
Oct. 13, 1984	L, 38-41	(Provo)
Oct. 8, 1983	L, 10-41	(Laramie)
Nov. 6, 1982	L, 13-23	(Provo)
Oct. 24, 1981	W, 33-20	(Laramie)
Oct. 11, 1980	L, 17-52	(Provo)
Oct. 20, 1979	L, 14-54	(Laramie)
Nov. 4, 1978	L, 14-48	(Provo)
Oct. 22, 1977	L, 7-10	(Laramie)
Oct. 9, 1976	W, 34-29	(Provo)
Oct. 25, 1975	L, 20-33	(Laramie)
Oct. 12, 1974	L, 7-38	(Provo)
Oct. 27, 1973	W, 41-21	(Laramie)

L'IME SERIES RECORDS

		\
Nov. 4, 1972	L, 14-33	(Provo)
Oct. 16, 1971	L, 17-35	(Laramie)
Oct. 31, 1970	L, 3-23	(Provo)
Oct. 18, 1969	W, 40-7	(Laramie)
Oct. 12, 1968	W, 20-17	(Provo)
Oct. 7, 1967	W, 26-10	(Laramie)
Nov. 19, 1966	W, 47-14	(Provo)
Oct. 23, 1965	W, 34-6	(Laramie)
Nov. 21, 1964	W, 31-11	(Provo)
Oct. 19, 1963	W, 41-14	(Laramie)
Nov. 17, 1962	L, 7-14	(Provo)
Oct. 21, 1961	W, 36-8	(Laramie)
Nov. 19, 1960	W, 30-6	(Provo)
Oct. 17, 1959	W, 21-6	(Laramie)
Nov. 22, 1958	W, 22-14	(Provo)
Oct. 19, 1957	T, 0-0	(Laramie)
Nov. 17, 1956	W, 7-6	(Provo)
Oct. 29, 1955	W, 14-6	(Laramie)
Nov. 13, 1954	W, 34-13	(Provo)
Oct. 31, 1953	W, 27-0	(Laramie)
Nov. 1, 1952	W, 24-13	(Provo)
Oct. 20, 1951	T, 20-20	(Laramie)
Nov. 11, 1950	W, 48-0	(Provo)
Oct. 29, 1949	W, 45-0	(Laramie)
Nov. 20, 1948	L, 14-15	(Provo)
Oct. 4, 1947	W, 12-7	(Laramie)
Nov. 2, 1946	L, 3-6	(Provo)
Oct. 2, 1942	W, 13-6	(Provo)
Nov. 8, 1941	L, 7-23	(Laramie)
Oct. 12, 1940	L, 0-20	(Provo)
Nov. 25, 1939	T, 7-7	(Laramie)
Oct. 6, 1938	L, 13-22	(Provo)
Nov. 6, 1937	L, 0-19	(Laramie)
Nov. 21, 1936	L, 7-32	(Provo)
Oct. 26, 1935	L, 6-13	(Laramie)
Oct. 6, 1934	W, 6-0	(Laramie)
Nov. 30, 1933	L, 0-3	(Provo)
Oct. 29, 1932	L, 0-25	(Laramie)
Nov. 14, 1931 Sep. 27, 1930	W, 13-7	(Provo)
	L, 12-19 L, 0-40	(Provo)
Nov. 23, 1929 Nov. 30, 1922	L, 0-40 W, 13-0	(Provo) (Laramie)
Nov. 14, 1922	vv, 13-0 L, 0-7	(Provo)
14, 1922	L, U-1	(1000)

Wyoming trails 0-1. Neutral: 0-1. Dec. 31, 1990 L, 15-17 (Tempe)

Wyoming trails 0-1. Home: 0-1. Sept. 15, 2012 L, 22-24 (Laramie)

Wyoming leads 3-1. Home: 3-1.

Oct. 1, 1988	W, 35-16	(Laramie)
Sep. 21, 1985	W, 31-8	(Laramie)
Oct. 16, 1982	L, 16-20	(Laramie)
Sept. 5, 1981	W. 38-13	(Laramie)

Series is tied 2-1. Home: 1-0; Road: 0-1. Neutral 1-0

Dec. 22, 2017 W, 37-14 (Boise) Sept. 7, 2002 L, 20-32 (Mt. Pleasant) Sept. 16, 2000 W, 31-10 (Laramie)

Wyoming leads 4-2. Home: 3-1; Road: 1-1. Nov. 2, 1940 L, 9-12 (Laramie)

Oct. 1, 1932	W, 28-6	(Laramie)
Sept. 26, 1931	W, 35-0	(Chadron)
Nov. 17, 1928	L, 0-31	(Chadron)
Oct. 15, 1927	W, 30-13	(Laramie)
Nov. 16, 1912	W, 25-0	(Laramie)

Wvoming leads 9-0. Home: 6-0: Road: 3-0.

vv y Ullilling	i icaus 7-0. Hollic.	0-0, Kuau. 3-
Sep. 30, 1914	W, 18-10	(Laramie)
Oct. 1, 1910	W, 61-12	(Cheyenne)
Oct. 2, 1909	W, 30-0	(Cheyenne)
Nov. 18, 1905	W, 10-0	(Laramie)
Nov. 8, 1904	W, 12-6	(Cheyenne)
Oct. 15, 1904	W, 56-0	(Laramie)
Dec. 13, 1902	W, 18-0	(Laramie)
Dec. 16, 1897	W, 16-0	(Laramie)
Feb. 22, 1893	W, 14-0	(Laramie)

Wyoming trails 0-1. Road: 0-1. L, 0-47 Oct. 6, 1928 (Chicago)

Wyoming leads 1-0. Home: 1-0. Oct. 5, 2002 W, 34-30 (Laramie)

Wyoming leads 1-0. Home: 1-0. Oct. 22, 1983 W, 49-29 (Laramie)

Wyoming trails 3-23-1. Home: 0-5; Road: 3-18-1.

Sept. 19, 2009	L, 0-24	(Boulder)	
Sept. 27, 1997	L#, 19-20	(Boulder)	
Sept. 7, 1991	L, 13-30	(Boulder)	
Sept. 25, 1982	W, 24-10	(Boulder)	
Sept. 20, 1975	L, 10-27	(Boulder)	
Sept. 18, 1971	L, 13-56	(Boulder)	
Nov. 15, 1947	L, 6-21	(Boulder)	
Oct. 12, 1946	L, 0-20	(Laramie)	
Oct. 31, 1942	L, 7-28	(Boulder)	
Oct. 25, 1941	L, 0-27	(Boulder)	
Oct. 26, 1940	L, 0-62	(Boulder)	
Oct. 28, 1939	L, 7-27	(Laramie)	
Oct. 29, 1938	L, 6-20	(Boulder)	
Nov. 23, 1935	W, 6-0	(Boulder)	
Oct. 28, 1933	L, 12-40	(Boulder)	
Oct. 16, 1926	T, 13-13	(Boulder)	
Oct. 25, 1924	L, 0-21	(Laramie)	
Nov. 24, 1923	L, 3-20	(Boulder)	
Oct. 23, 1920	L, 0-7	(Laramie)	
Oct. 7, 1916	L, 10-16	(Laramie)	
Oct. 2, 1915	L, 0-30	(Boulder)	
Oct. 4, 1913	L, 0-7	(Boulder)	
Oct. 19, 1912	L, 0-75	(Boulder)	
Oct. 28, 1911	L, 3-18	(Boulder)	
Oct. 22, 1910	L, 3-14	(Boulder)	
Oct. 22, 1905	L, 0-69	(Boulder)	
Nov. 10, 1900	L, 6-10	(Boulder)	
#Win by forfeit			

Wyoming trails 1-16-1. Home: 1-4; Road: 0-12-1.

Sept. 25, 1948 W, 61-7 (Laramie) Nov. 1, 1941 L. 0-16 (Colorado Springs) Oct. 9, 1937 (Colorado Springs)

Oct. 7, 1933	T, 0-0	(Colorado Springs)
Oct. 22, 1932	L, 6-15	(Colorado Springs)
Nov. 24, 1928	L, 25-48	(Colorado Springs)
Oct. 29, 1927	L, 8-12	(Laram <mark>ie</mark>)
Nov. 6, 1926	L, 0-25	(Colorado Springs)
Nov. 22, 1924	L, 3-28	(Colorado Springs)
Oct. 6, 1923	L, 7-34	(Laramie)
Sept. 30, 1922	L, 0-20	(Colorado Springs)
Oct. 8, 1921	L, 0-10	(Laramie)
Nov. 6, 1920	L, 17-20	(Colorado Springs)
Oct. 11, 1913	L, 0-49	(Colorado Springs)
Oct. 12, 1912	L, 0-35	(Colorado Springs)
Oct. 7, 1911	L, 9-29	(Colorado Springs)
Oct. 15, 1910	L, 0-23	(Colorado Springs)
Oct. 30, 1909	L, 5-44	(Laramie)

GOHORATO KIRTS

Wyoming trails	9-16-2. Home:	7-8-2; Road: 2-8.
Oct. 11, 1947	W, 53-6	(Laramie)
Sept. 28, 1946	T, 7-7	(Laramie)
Oct. 24, 1942	W, 26-6	(Golden)
Nov. 20, 1941	T, 0-0	(Laramie)
Oct. 31, 1936	W, 27-0	(Laramie)
Oct. 5, 1935	W. 40-0	(Laramie)
Oct. 17, 1925	W, 43-0	(Laramie)
Nov. 1, 1924	L, 3-6	(Golden)
Oct. 27, 1923	L, 0-20	(Laramie)
Oct. 7, 1922	L, 0-32	(Golden)
Oct. 22, 1921	W, 14-7	(Laramie)
Oct. 30, 1920	W, 14-7	(Golden)
Oct. 18, 1919	W, 16-6	(Laramie)
Oct. 13, 1917	L, 3-51	(Laramie)
Oct, 28, 1916	L, 7-30	(Laramie)
Oct. 16, 1915	L, 0-19	(Golden)
Oct. 17, 1914	L, 0-25	(Laramie)
Oct. 18, 1913	L, 0-40	(Laramie)
Oct. 26, 1912	L, 0-42	(Golden)
Oct. 21, 1911	W, 5-0	(Laramie)
Nov. 12, 1910	L, 8-9	(Golden)
Nov. 20, 1909	L, 6-23	(Larmaie)
Oct. 19, 1907	L, 0-77	(Golden)
Oct. 15, 1906	L, 0-35	(Laramie)
Oct. 15, 1905	L, 0-28	(Golden)
Nov. 5, 1898	L, 0-50	(Golden)
Oct. 15, 1898	L, 0-29	(Laramie)

Wyoming trails 50-59-5. Home: 26-25-4; Road: 24-34-1.

wyoning trains 30-2	77-J. HUIHE. 20	-23-4, Ruau. 2
Nov. 12, 2022	W, 14-13	(Fort Collins)
Nov. 6, 2021	W, 31-17	(Laramie)
Nov. 5, 2020	L, 24-34	(Fort Collins)
Nov. 22, 2019	W, 17-7	(Laramie)
Oct. 26, 2018	W, 34-21	(Ft. Collins)
Nov. 4, 2017	W, 16-13	(Laramie)
Oct. 1, 2016	W, 38-17	(Ft. Collins)
Nov. 7, 2015	L, 7-26	(Laramie)
Oct. 25, 2014	L, 31-45	(Ft. Collins)
Oct. 19, 2013	L, 22-52	(Laramie)
Nov. 3, 2012	W, 45-31	(Laramie)
Dec. 3, 2011	W, 22-19	(Ft. Collins)
Nov. 20, 2010	W, 44-0	(Laramie)
Nov. 22, 2009	W, 17-16	(Ft. Collins)
Nov. 22, 2008	L, 20-31	(Laramie)
Nov. 23, 2007	L, 28-36	(Ft. Collins)
Oct. 21, 2006	W, 24-0	(Laramie)
Oct. 22, 2005	L, 31-39	(Ft. Collins)
Oct. 22, 2004	L, 7-30	(Ft. Collins)
Nov. 1, 2003	W, 35-28	(Laramie)
Oct. 12, 2002	L, 36-44	(Ft. Collins)
Sept. 29, 2001	L, 14-42	(Laramie)
Nov. 16, 2000	L, 13-37	(Ft. Collins)

ALL-TIME SERIES RE

(Laramie)

(Laramie)

(Laramie)

(Laramie)

(Laramie)

(Laramie)

(Laramie)

(Ft. Collins)

(Ft. Collins)

(Ft. Collins)

(Ft. Collins)

(Laramie)

(Ft. Collins)

(Ft. Collins)

(Ft. Collins)

(Ft. Collins)

(Ft. Collins)

(Ft. Collins)

(Laramie)

(Ft. Collins)

(Laramie)

(Ft. Collins)

L, 13-24 Oct. 23, 1999 W, 27-19 Nov. 7, 1998 Oct. 18, 1997 L, 7-14 Nov. 16, 1996 W, 25-24 Oct. 28, 1995 L. 24-31 Nov. 5, 1994 L, 24-35 Nov. 20, 1993 L, 21-41 Oct. 24, 1992 W. 31-14 Oct. 26, 1991 W, 35-28 Nov. 3, 1990 L. 8-17 Nov. 4, 1989 W, 56-35 Oct. 29, 1988 W, 48-14 Oct. 31, 1987 W. 20-15 Oct. 25, 1986 L, 15-20 Oct. 26, 1985 L, 19-30 Oct. 27, 1984 W, 43-34 Nov. 19, 1983 W, 42-17 Sept. 11, 1982 L. 3-9 Oct. 31, 1981 W, 55-21 Nov. 1, 1980 L, 25-28 Sept. 29, 1979 L, 16-20 Oct. 28, 1978 W, 13-3 Oct. 29, 1977 W, 29-13 Oct. 30, 1976 L, 16-19 Oct. 4, 1975 L. 0-3 Nov. 2, 1974 L, 6-11 Oct. 20, 1973 W. 35-3 Oct. 14, 1972 W, 28-9 Oct. 2, 1971 W. 17-6 Oct. 10, 1970 W.16-6 Oct. 4, 1969 W, 39-3 Nov. 2, 1968 W, 46-14 Sept. 30, 1967 W, 13-10 Oct. 29, 1966 L, 10-12 Sept. 25, 1965 W, 33-14 Sept. 19, 1964 W, 31-7 Oct. 12, 1963 W, 21-3 Oct. 27, 1962 W, 28-7 Oct. 14, 1961 W, 18-7 W, 40-8 Oct. 15, 1960 Oct. 10, 1959 W, 29-0 Oct. 18, 1958 W, 7-6 Oct. 12, 1957 W. 27-13 Oct. 6, 1956 W. 20-12 Oct. 8, 1955 L, 13-14 Oct. 9, 1954 W, 34-0 Oct. 10, 1953 W, 21-14 Oct. 11, 1952 L, 0-14 Oct. 13, 1951 L, 7-14 Oct. 7, 1950 W, 34-0 Oct. 1, 1949 W, 8-0 Oct. 16, 1948 L, 20-12 Nov. 22, 1947 L, 6-21 Oct. 5, 1946 L, 0-7 Sept. 26, 1942 L. 0-10 Oct. 4, 1941 L, 0-27 Oct. 5, 1940 T, 0-0 Nov. 4, 1939 L, 0-22 Oct. 1, 1938 T, 0-0 W, 7-0 Oct. 16, 1937 Oct. 17, 1936 T, 0-0 Sept. 28, 1935 L, 3-12 Nov. 3, 1934 L. 0-16 Sep. 30, 1933 L. 0-7 Nov, 24, 1932 L, 0-23 Nov. 7, 1931 L, 6-26 Nov. 8, 1930 W, 21-6 Oct. 4, 1929 L. 7-20 Nov, 26, 1925 L, 0-40 Sept. 29, 1923 L, 0-33 Oct. 14, 1922 L, 0-60

Oct. 2, 1920 L, 0-13 (Laramie) Oct. 4, 1919 L, 0-14 (Ft. Collins) Sept. 27, 1919 L, 0-28 (Laramie) Oct. 6, 1917 W, 6-0 (Laramie) Sept. 30, 1916 L. 0-40 (Ft. Collins) Nov. 6, 1915 L, 0-47 (Laramie) Oct. 24, 1914 L, 10-48 (Laramie) Nov. 27, 1913 L. 0-61 (Ft. Collins) Nov. 28, 1912 L. 0-33 (Ft. Collins) Nov. 30, 1911 W, 27-0 (Ft. Collins) Nov. 24, 1910 W, 10-0 (Laramie) Oct. 16, 1909 L, 3-32 (Ft. Collins) Nov. 14, 1908 L. 0-20 (Laramie) Nov. 25, 1905 L, 5-34 (Ft. Collins) Nov. 24, 1904 T, 6-6 (Laramie) Nov. 14, 1903 L, 0-17 (Ft. Collins) (Ft. Collins) Nov. 24, 1900 L, 0-16 Nov. 30, 1899 L, 0-12 (Ft. Collins)

<u>GREIGH TON</u>

Wyoming trails 0-4. Home: 0-1; Road: 0-3.

,	3	-,
Nov. 18, 1932	L, 0-34	(Omaha)
Oct. 3, 1931	L, 0-3	(Laramie)
Oct. 1, 1927	L, 0-13	(Omaha)
Nov. 15, 1919	L, 0-41	(Omaha)

Wyoming trails 11-32-2. Home: 5-11; Road: 6-21-2.

Oct. 8, 1960	W, 41-2	(Laramie)
Nov. 21, 1959	W, 45-0	(Denver)
Oct. 4, 1958	W, 15-12	(Laramie)
Nov. 28, 1957	L, 13-14	(Denver)
Sept. 29, 1956	W, 27-0	(Laramie)
Nov. 24, 1955	L, 3-6	(Denver)
Oct. 2, 1954	W, 23-21	(Laramie)
Nov. 26, 1953	T, 13-13	(Denver)
Nov. 27, 1952	W, 21-14	(Denver)
Sept. 29, 1951	W, 20-14	(Laramie)
Nov. 23, 1950	W, 42-12	(Denver)
Nov. 24, 1949	W, 25-6	(Denver)
Nov. 25, 1948	L, 0-13	(Denver)
Nov. 8, 1947	L, 7-27	(Denver)
Nov. 9, 1946	L, 6-19	(Laramie)
Oct. 17, 1942	L, 14-17	(Denver)
Oct. 18, 1941	L, 0-40	(Laramie)
Oct. 19, 1940	L, 9-41	(Denver)
Oct. 13, 1939	L, 7-32	(Denver)
Oct. 22, 1938	L, 0-6	(Laramie)
Nov. 13, 1937	L, 6-21	(Denver)
Oct. 24, 1936	L, 14-25	(Denver)
Oct. 11, 1935	L, 0-14	(Denver)
Oct. 27, 1934	L, 0-9	(Denver)
Nov. 5, 1932	L, 0-7	(Denver)
Nov. 15, 1930	L, 7-19	(Denver)
Oct. 12, 1929	L, 6-19	(Denver)
Nov. 3, 1928	L, 7-26	(Denver)
Oct. 8, 1927	L, 0-7	(Denver)
Oct. 11, 1924	L, 0-7	(Denver)
Nov. 3, 1923	L, 0-45	(Denver)
Nov. 4, 1922	L, 0-7	(Denver)
Oct. 29, 1921	T, 9-9	(Denver)
Nov. 13, 1920	L, 0-3	(Laramie)
Oct. 9, 1920	W, 10-7	(Denver)
Oct. 25, 1919	W, 36-6	(Denver)
Nov. 3, 1917	L, 0-18	(Laramie)
Oct. 14, 1916	L, 10-19	(Laramie)
Oct. 23, 1915	L, 7-19	(Laramie)
Nov. 21, 1914	L, 0-31	(Laramie)
Nov. 8, 1913	L, 0-26	(Laramie)
Nov. 18, 1911	L, 0-6	(Laramie)
Oct. 8, 1910	L, 3-17	(Denver)
		A STATE OF THE STATE OF

RECORDS

Oct. 9, 1909 Nov. 24, 1989 L, 0-56 L, 0-5 (Denver) (Laramie)

DENVER AFRIJERIG GLUB

Wyoming trails 0-1. Road: 0-1.

Nov. 3, 1900

L, 0-33

(Denver)

Wyoming leads 1-0. Home: 1-0.

Nov. 7, 1896 W, 18-14 (Laramie)

Wyoming trails 0-2. Road: 0-2

Sept. 3, 2005 L, 14-32 (Gainesville) Sept. 15, 1951 L, 0-13 (Gainesville)

FLORIDA AFLANTIG

Wyoming leads 2-0. Home: 1-0 Away: 1-0.

Sept. 20, 2014 W, 20-19 (Laramie) Oct. 5, 2009 W, 30-28 (Boca Raton)

FI-ORIDA STATI

Wyoming leads 1-0. Neutral 1-0.

Dec. 24, 1966 W, 28-20 (El Paso)

LL BUSSIBL (FL WARREN)

Wyoming leads 12-1. Home: 4-0; Road 8-1.

W. 20-7 Sept. 17, 1938 (Cheyenne) Sept. 25, 1937 W, 20-0 (Cheyenne) Sept. 22, 1935 W. 15-0 (Cheyenne) Sept. 22. 1934 W. 40-0 (Chevenne) Sept. 23, 1933 W, 33-0 (Cheyenne) Sept. 19, 1931 W. 59-0 (Cheyenne) Nov. 13, 1909 W. 18-0 (Laramie) Nov. 6, 1909 L, 6-15 (Cheyenne) W, 66-0 Oct. 27, 1908 (Laramie) W, 56-0 Nov. 29, 1907 (Cheyenne) Oct. 12, 1907 W, 12-2 (Laramie) Nov. 30, 1905 W. 26-0 (Laramie) Nov. 19, 1904 W, 12-0 (Cheyenne)

<u>FRESNO STATE</u>

Wyoming trails 5-9. Home: 3-3; Road 1-6; Neutral, 1-0.

Nov. 25, 2022	L, 0-30	(Fresno)
Oct. 16, 2021	L, 0-17	(Laramie)
Oct. 13, 2018	L, 3-27	(Fresno)
Nov. 18, 2017	L, 7-13	(Laramie)
Nov. 1, 2014	W, 45-17	(Fresno)
Nov. 9, 2013	L, 10-48	(Laramie)
Oct. 20, 2012	L, 14-42	(Fresno)
Dec. 19, 2009	W, 35-28	(Albuquerque)
Nov. 22, 1997	L, 7-24	(Fresno)
Oct. 19, 1996	W, 42-21	(Laramie)
Nov. 18, 1995	W, 38-10	(Laramie)
Oct. 15, 1994	L, 24-38	(Fresno)
Oct. 30, 1993	W, 32-28	(Laramie)
Oct. 31, 1992	L, 31-42	(Fresno)

THE OPPONEN

Oct. 1, 1921

Oct. 16, 1920

T, 7-7

L, 0-42

16

HE OPPONEN

Nov. 18, 1978

ALL-TIME SERIES REC

FURMAN

Wyoming leads 1-0. Home: 1-0.

Sept. 1, 2001 W, 20-14 (Laramie)

GARDNER-WEBE

Wyoming leads 1-0. Home: 1-0.

Sept. 9, 2017 W, 27-0

GEOBGIA

Wyoming trails 0-1. Road: 0-1.

Sept. 19, 1998 L, 9-1

L, 9-16 (Athens)

AROBANA STRUTT

Wyoming leads 1-0. Neutral: 1-0.

Dec. 31, 2019 W, 38-17

(Tucson)

(Laramie)

Wyoming trails 0-1. Road: 0-1.

Nov. 21, 1922 L, 0-77

(Spokane)

TARDIN SIXIMONS

Wyoming leads 1-0. Neutral 1-0.

Dec. 31, 1958

W, 14-6

(El Paso)

Wyoming leads 16-11. Home: 8-4; Road: 8-7.

Oct. 29, 2022	W, 27-20	(Honolulu)
Nov. 27, 2021	L, 14-38	(Laramie)
Oct. 30, 2020	W, 31-7	(Laramie)
Oct. 6, 2018	L, 13-17	(Honolulu)
Sept. 23, 2017	W, 28-21	(Laramie)
Oct. 11, 2014	L, 28-38	(Honolulu)
Nov. 23, 2013	W, 59-56	(Laramie)
Sept. 13, 1997	W, 35-6	(Honolulu)
Sept. 14, 1996	W, 66-0	(Laramie)
Sept. 16, 1995	W, 52-6	(Laramie)
Nov. 19, 1994	W, 13-10	(Honolulu)
Oct. 23, 1993	W, 48-10	(Laramie)
Nov. 21, 1992	L, 18-42	(Honolulu)
Aug. 31, 1991	L, 17-32	(Laramie)
Nov. 17, 1990	L, 17-38	(Honolulu)
Sept. 16, 1989	W, 20-15	(Laramie)
Nov. 19, 1988	W, 28-22	(Honolulu)
Nov. 28, 1987	W, 24-20	(Honolulu)
Nov. 29, 1986	L, 19-35	(Honolulu)
Oct. 12, 1985	L, 18-26	(Laramie)
Nov. 3, 1984	L, 28-31	(Honolulu)
Nov. 26, 1983	W, 3 <mark>1-</mark> 13	(Honolulu)
Oct. 2, 1982	W, 28-10	(Honolulu)
Oct. 10, 1981	L, 9-14	(Laramie)
Sept. 27, 1980	W, 45-20	(Laramie)
Nov. 17, 1979	W, 21-13	(Honolulu)

HOUSTON

(Honolulu)

L, 22-27

Wyoming trails 1-6. Home: 1-0; Road: 0-6.

Nov. 12, 1988	L, 10-34	(Houston
Oct. 17, 1987	W, 37-35	(Laramie)
Nov. 24, 1973	L, 0-35	(Houston)
Nov. 14, 1970 🧪	L, 0-28	(Houston
Nov. 22, 1969	L, 14-41	(Houston
Dec. 3, 1955	L, 14-26	(Houston
Dec. 6, 1952	L, 0-20	(Houston

777/177

Wyoming leads 7-1. Home: 5-0; Road 2-1.

Sept. 14, 2019	W, 21-16	(Laramie)
Sept. 7, 2013	W, 42-10	(Laramie)
Sep. 22, 2012	W, 40-37	(Moscow)
Oct. 2, 1999	W, 28-13	(Laramie)
Aug. 31, 1996	W, 40-38	(Laramie)
Sept. 22, 1951	W, 28-0	(Laramie)
Nov. 4, 1950	W, 14-7	(Moscow)
Nov. 11, 1921	L, 3-31	(Moscow)

IDATO STATI

Wyoming leads 3-1. Home: 2-1; Road: 1-0.

 Sept. 13, 1975
 L, 3-16
 (Laramie)

 Sept. 9, 1972
 W, 30-14
 (Laramie)

 Sept. 17, 1949
 W, 58-13
 (Pocatello)

 Oct. 9, 1948
 W, 40-13
 (Laramie)

TT4T4TMOTS

Wyoming trails 0-1 Home: 0-0; Road: 0-1.
Aug. 27, 2022 L, 6-38 (Champaign)

Wyoming trails 0-3. Road: 0-2; Neutral: 0-1.

 Sept. 2, 2017
 L, 3-24
 (lowa City)

 Dec. 30, 1987
 L, 19-20
 (San Diego)

 Oct. 17, 1953
 L, 7-21
 (lowa City)

LOWA SHAHL

Wyoming leads 3-1. Home: 2-0; Road: 1-1.

 Sept. 6, 1997
 W, 56-10
 (Laramie)

 Sept. 7, 1996
 W, 41-38
 (Ames)

 Sept. 26, 1987
 W, 34-17
 (Laramie)

 Oct. 4, 1986
 L, 10-21
 (Ames)

KANSAS

Wyoming trails 1-4-1. Home: 0-2; Road; 1-2-1.

L, 35-42 Sept. 13, 2003 (Laramie) Nov. 24, 2001 L, 14-27 (Lawrence) Sept. 23, 1972 L, 14-52 (Lawrence) Oct. 3, 1964 W, 17-14 (Lawrence) Oct. 5, 1963 L. 21-25 (Laramie) Sept. 30, 1961 T. 6-6 (Lawrence)

KANSAS STATI

Series is tied 4-4. Home: 2-1; Road: 2-2; Neutral: 0-1.

Dec. 30, 1993 L, 17-52 (Tempe) Sept. 24, 1983 L, 25-27 (Manhattan) Sept. 20, 1958 L, 14-17 (Manhattan) Sept. 21, 1957 W, 12-17 (Laramie) Oct. 27, 1956 W, 27-15 (Laramie) Sept. 17, 1955 W, 38-20 (Manhattan) Sept. 25, 1954 L, 13-21 (Laramie) Nov. 8, 1952 W, 20-7 (Manhattan)

TINDIES SUNT

Wyoming leads 3-1. Home: 3-1.

 Sept. 29, 1928
 W, 19-6
 (Laramie)

 Oct. 9, 1926
 W, 48-0
 (Laramie)

 Oct. 3, 1925
 W, 34-0
 (Laramie)

 Nov. 23, 1912
 L, 25-41
 (Laramie)

RECORDS

MENTE STATE

Wyoming leads 1-0. Neutral: 1-0.

Dec. 21, 2021 W, 52-38 (Boise)

HARAMUE ALLESTARE

Wyoming leads 1-0. Home: 1-0.

Nov. 8, 1910

W, 17-0

(Laramie)

<u>LARAMIT</u> AHITASHIG GAUB

Wyoming leads 3-0. Home: 3-0.

Nov. 26, 1903 W, 11-0 (Laramie) Oct. 24, 1903 W, 6-0 (Laramie) Nov. 28, 1901 W, 38-0 (Laramie)

Wyoming leads 5-1. Home: 5-1.

Sept. 25, 1915 W. 19-0 (Laramie) Sept. 30, 1911 W, 74-0 (Laramie) W, 25-0 (Laramie) Oct. 12, 1909 Oct. 29, 1906 W, 12-0 (Laramie) Oct. 16, 1903 W, 15-0 (Laramie) Nov. 29, 1898 L. 8-11 (Laramie)

LARAMUE TOWN TEAM

Wyoming leads 2-0. Home: 2-0.

Oct. 27, 1900 W, 27-0 (Laramie) Oct. 2, 1894 W, 14-0 (Laramie)

LONG BEAGH STATE

Wyoming leads 1-0. Home: 1-0.

Sept. 18, 1982 W, 36-27 (Laramie)

Wyoming leads 1-0. Home: 1-0.

Sept. 14, 1991 W, 28-15 (Laramie)

LOUISIANA-MONBOE

Wyoming leads 4-0. Home: 3-0; Road: 1-0

 Sept. 10, 2005
 W, 38-0
 (Laramie)

 Oct. 2, 2004
 W, 31-10
 (Laramie)

 Oct. 16, 1999
 W, 38-20
 (Monroe)

 Oct. 8, 1994
 W, 28-14
 (Laramie)

Wyoming trails 0-3. Road: 0-2; Neutral: 0-1.

Dec. 2, 1978 L, 17-24 (Baton Rouge) Nov. 26, 1977 L, 7-66 (Baton Rouge) Jan. 1, 1968 L, 13-20 (New Orleans)

TOTASTUNIA THEGA

Wyoming leads 2-0. Home: 2-0.

Sept. 26, 1998 W, 31-19 (Laramie) Sept. 17, 1988 W, 38-6 (Laramie)

54017125177154545

Wyoming leads 3-1. Home: 1-1: Road: 2-0.



E SERIES RECORD

W, 27-20 Oct. 14, 1995 (Laramie) Sept. 26, 1992 W, 26-24 (Lousiville) Sept. 2, 1989 L, 21-28 (Laramie) Sept. 8, 1988 W, 44-9 (Lousiville)

Wyoming trails 0-3. Road: 0-3

L, 14-56 Sept. 27, 2014 (East Lansing) Sept. 24, 1977 L, 16-34 (East Lansing) Sept. 18, 1976 L, 10-21 (East Lansing)

Wyoming trails 0-1. Road: 0-1

L, 0-46 (Minneapolis) Oct. 19, 1946

Wyoming leads 2-0. Home: 1-0; Road: 1-0.

Sept. 24, 2005 W, 24-14 (Oxford) W. 37-32 Sept. 25, 2004 (Laramie)

Series tied 1-1. Home: 1-0; Road: 0-1.

Aug. 31, 2019 W, 37-31 (Laramie) Sept. 8, 2018 L, 13-40 (Columbia)

Wyoming leads 14-0. Home: 3-0; Road: 5-0; Neutral: 6-0.

Aug. 30, 2014	W, 17-12	(Laramie)
Oct. 4, 1997	W, 28-13	(Laramie)
Sept. 21, 1963	W, 35-0	(Missoula)
Sept. 15, 1962	W, 13-0	(Missoula)
Sept. 16, 1961	W, 29-0	(Missoula)
Sept. 17, 1960	W, 14-0	(Billings)
Sept. 19, 1959	W, 58-0	(Billings)
Sept. 27, 1958	W, 21-14	(Billings)
Sept. 28, 1957	W, 20-0	(Billings)
Nov. 10, 1956	W, 34-13	(Billings)
Sept. 24, 1955	W, 35-6	(Billings)
Sept. 26, 1953	W, 27-7	(Missoula)
Sept. 27, 1952	W, 14-0	(Laramie)
Nov. 3, 1951	W, 34-7	(Missoula)

Wyoming leads 14-6. Home: 8-5; Road: 5-1; Neutral: 1-0.

Sept. 4, 2021	W, 19-16	(Laramie)
Aug. 30, 2003	W, 2 <mark>1</mark> -10	(Laramie)
Sept. 12, 1998	W, 1 <mark>7</mark> -9	(Laramie)
Sept. 16, 1950	W, 61-13	(Laramie)
Oct. 8, 1949	W, 48-0	(Billings)
Nov. 13, 1948	W, 46-12	(Bozeman)
Nov. 7, 1936	W, 19-6	(Laramie)
Nov. 2, 1935	W, 6-2	(Bozeman)
Oct. 13, 1934	W, 25-6	(Bozeman)
Oct. 14, 1933	L, 0-7	(Laramie)
Oct. 15, 1932	W, 13-7	(Laramie)
Oct. 17, 1931	W, 32-13	(Bozeman)
Oct. 11, 1930	L, 13-20	(Laramie)
Nov. 11, 1929	L, 0-13	(Laramie)
Nov. 10, 1928	L, 7-14	(Bozeman)
Nov. 11, 1927	L, 0-6	(Laramie)
Nov. 13, 1926	L, 0-10	(Laramie)
Oct. 30, 1925	W, 7-0	(Bozeman)
Nov. 5, 1924	W, 18-17	(Laramie)
Oct. 11, 1919	W, 6-0	(Laramie)

THE OPPONENTS

Wyoming leads 1-0. Home: 1-0.

Nov. 19, 1927 W, 26-0 (Laramie)

Wyoming trails 0-8. Home: 0-1; Road: 0-7.

Sept. 10, 2016 L, 17-52 (Lincoln) Aug. 31, 2013 L, 34-37 (Lincoln) Sept. 24, 2011 L, 14-38 (Laramie) Oct. 1, 1994 L, 32-42 (Lincoln) (Lincoln) Sept. 8, 1984 L, 7-42 Sept. 10, 1983 L, 20-56 (Lincoln) Sept. 14, 1968 L, 10-13 (Lincoln) Sept. 29, 1934 L, 0-50 (Lincoln)

Series is tied 3-3. Home: 2-2; Road: 1-1.

Oct. 6, 1926 L, 7-14 (Laramie) W. 14-7 Nov. 2, 1920 (Lincoln) L, 10-14 Nov. 8, 1919 (Laramie) L, 0-20 Nov. 19, 1915 (Lincoln) Nov. 13, 1911 W, 21-0 (Laramie) Nov. 19, 1910 W, 5-0 (Laramie)

Wyoming leads 5-4. Home: 3-1; Road: 2-3.

L, 34-37, OT Oct. 24, 2020 (Reno) Oct. 26, 2019 W, 31-3 (Laramie) Oct. 22, 2016 W, 42-34 (Reno) Oct. 17, 2015 W, 28-21 (Laramie) Oct. 6, 2012 L, 28-35 (Reno) Sept. 23, 2000 L, 28-35 (Laramie) Oct. 11, 1997 W, 34-30 (Reno) Sept. 5, 1992 W, 25-6 (Laramie) Oct. 2, 1937 L, 7-9 (Reno)

▎፟⋋⋭⋨⋛*∁*⋠∁⋒

Wyoming leads 40-35. Home: 20-16; Road: 20-18; Nuetral 0-1.

Oct. 8, 2022	W, 27-14	(Albuquerque)
Oct. 23, 2021	L, 3-14	(Laramie)
Dec. 5, 2020	L, 16-17	(Las Vegas)
Oct. 19, 2019	W, 23-10	(Laramie)
Nov. 24, 2018	W 31-3	(Albuquerque)
Oct. 28, 2017	W, 42-3	(Laramie)
Nov. 26, 2016	L, 35-56	(Albuquerque)
Sept. 26, 2015	L, 28-38	(Laramie)
Nov. 29, 2014	L, 30-36	(Albuquerque)
Oct. 12, 2013	W, 38-31	(Laramie)
Nov. 10. 2012	W, 28-23	(Albuquerque)
Nov. 19, 2011	W, 31-10	(Laramie)
Nov. 6, 2010	L, 31-34	(Albuquerque)
Oct. 10, 2009	W, 37-13	(Laramie)
Oct. 4, 2008	L, 0-24	(Albuquerque)
Oct. 13, 2007	L, 3-20	(Laramie)
Oct. 7, 2006	W, 14-10	(Albuquerque)
Oct. 15, 2005	L, 24-27	(Laramie)
Nov. 20, 2004	L, 9-16	(Albuquerque)
Nov. 22, 2003	L, 3-26	(Laramie)
Nov. 30, 2002	L, 20-49	(Albuquerque)
Oct. 6, 2001	L, 29-30	(Laramie)
Sept. 30, 2000	L, 10-45	(Albuquerque)
Nov. 20, 1999	W, 42-28	(Laramie)
Nov. 12, 1994	W, 38-28	(Laramie)
Nov. 13, 1993	L, 7-10	(Albuquerque)
Oct. 10, 1992	W, 35-21	(Laramie)
Oct. 19, 1991	W, 39-19	(Albuquerque)

3 5 -		
Oct. 13, 1990	W, 25-22	(Laramie)
Oct. 28, 1989	W, 24-23	(Albuquerque)
Oct. 15, 1988	W, 55-7	(Laramie)
Nov. 7, 1987	W, 59-16	(Albuq <mark>ue</mark> rque)
Nov. 1, 1986	W, 35-25	(Laramie)
Nov. 16, 1985	L, 16-41	(Albuquerque)
Oct. 20, 1984	W, 59-21	(Laramie)
Nov. 5, 1983	L, 10-17	(Albuquerque)
Sept. 4, 1982	L, 20-41	(Laramie)
Nov. 21, 1981	W, 13-12	(Albuquerque)
Oct. 4, 1980	L, 21-24	(Laramie)
Nov. 24, 1979	L#, 3-17	(Albuquerque)
Oct. 7, 1978	L, 15-19	(Laramie)
Nov. 19, 1977	W, 23-21	(Albuquerque)
Oct. 16, 1976	W, 24-23	(Laramie)
Nov. 15, 1975	L, 32-38	(Albuquerque)
Oct. 19, 1974	L, 21-32	(Laramie)
Nov. 17, 1973	L, 21-23	(Albuquerque)
Oct. 7, 1972	L, 14-17	(Laramie)
Nov. 20, 1971	L, 14-49	(Albuquerque)
Oct. 24, 1970	L, 7-17	(Laramie)
Nov. 15, 1969	L, 12-24	(Albuquerque)
Oct. 26, 1968	W, 35-6	(Laramie)
Nov. 11, 1967	W, 42-6	(Albuquerque)
Oct. 15, 1966	W, 37-7	(Laramie)
Nov. 6, 1965	W, 27-9	(Albuquerque)
Oct. 31, 1964	L, 6-17	(Laramie)
Nov. 9, 1963	L, 6-17	(Albuquerque)
Sept. 22, 1962	L, 21-25	(Laramie)
Nov. 11, 1961	W, 33-7	(Albuquerque)
Sep. 24, 1960	W, 13-3	(Laramie)
Nov. 14, 1959	W, 25-20	(Albuquerque)
Oct. 25, 1958	L, 12-13	(Laramie)
Nov. 16, 1957	W, 20-13	(Albuquerque)
Oct. 13, 1956	W, 20-13	(Laramie)
Nov. 12, 1955	W, 20-0	(Albuquerque)
Oct. 16, 1954	W, 9-7	(Laramie)
Nov. 14, 1953	L, 7-9	(Albuquerque)
Oct. 18, 1952	L, 0-7	(Laramie)
Nov. 10, 1951	W, 41-7	(Albuquerque)
Oct. 28, 1950	W, 44-0	(Laramie)
Sep. 24, 1949	W, 41-14	(Albuquerque)
Nov. 29, 1941	L, 0-28	(Albuquerque)
Sept. 28, 1940	W, 7-3	(Laramie)
Sept. 29, 1939	L, 7-34	(Albuquerque)
Nov. 26,1931	W, 14-2	(Albuquerque)
Nov. 29, 1930	W, 19-6	(Albuquerque)
#Win by forfeit	,	,
.,		

Wyoming leads 2-0. Home: 1-0; Road 1-0.

W, 29-7 Aug. 25, 2018 (Las Cruces) Sept. 19, 1953 W. 47-0 (Laramie)

Wyoming leads 1-0. Home: 1-0.

Dec. 25, 1894 W, 16-6 (Laramie)

NOBUL GAROLINI

Wyoming leads 2-0. Home: 1-0; Road: 1-0. Sept. 23, 1961 W, 15-14 (Laramie) Oct. 31, 1959 W, 26-0 (Raleigh)

Wyoming trails 0-1. Home: 0-1.

Sept. 5, 2015 L, 13-24 (Laramie)

NOBTH DAKOTA

Wyoming leads 1-0. Home: 1-0. W. 16-13 Sept. 13, 2008 (Laramie)

Wyoming leads 19-5-3. Home: 12-2-3; Road: 7-3. Sept. 10, 2022 W, 33-10 (Laramie) Sept. 14, 2013 W, 35-7 (Laramie) W. 103-0 Nov. 5, 1949 (Greeley) Oct. 2, 1948 W, 48-0 (Laramie) Nov. 1, 1947 W, 44-14 (Greeley) Sept. 21, 1946 W, 7-0 (Laramie) Oct. 10, 1942 W, 33-0 (Laramie) Sept. 26, 1941 W, 19-6 (Greeley) Nov. 25, 1937 W. 33-0 (Laramie) Oct. 2, 1936 L, 7-13 (Greeley) Nov. 17, 1934 L, 6-9 (Laramie) (Greeley) Oct. 21, 1933 L, 0-27 Nov. 11, 1932 T, 0-0 (Laramie) Oct. 10, 1931 W. 13-6 (Greeley)

Nov. 1, 1930 T. 6-6 (Laramie) Nov. 2, 1929 L, 0-6 (Greeley) L, 0-28 Oct. 27, 1928 (Laramie) Nov. 24, 1927 W, 27-6 (Greeley) Nov. 11, 1925 W. 13-10 (Laramie) Oct. 18, 1924 W. 33-8 (Laramie) Nov. 29, 1917 W, 8-0 (Greeley) Nov. 10, 1917 W, 7-0 (Laramie) Nov. 5, 1905 W, 22-0 (Laramie) Nov. 29, 1900 W, 56-0 (Laramie) Dec. 16, 1899 T, 5-5 (Laramie)

Oct. 31, 1896

Nov. 29, 1895

Ø####\ 0440

(Greeley)

(Laramie)

Wyoming leads 1-0. Home: 1-0; Road 1-0. Sept. 11, 2021 W, 50-43 (DeKalb) Sept. 3, 2016 W. 40-34 (Laramie)

W, 10-6

W, 34-0

Wyoming leads 1-0. Home: 1-0. Sept. 11, 1993 W, 45-42 (Laramie)

Wyoming trails 0-1. Road: 0-1. Sept. 15, 1979 L, 22-27 (Evanston)

Wyoming leads 1-0, Road: 1-0, Nov. 25, 1920 W, 3-0 (Ogden)

Wyoming leads 2-1. Home: 1-0; Road: 1-0; Neutral: 0-1.

Dec. 20, 2022 L, 27-30 OT (Tucson) Aug. 30, 2008 W. 21-20 (Laramie) Sept. 22, 2007 W. 34-33 (Athens)

Wyoming trails 0-1, Road: 0-1, Aug. 28, 1997 L, 10-24 (Columbus)

Wyoming trails 0-2. Road: 0-1; Neutral: 0-1. Sept. 12, 1981 L, 20-37 (Norman) L, 7-41 Dec. 25, 1976 (Tempe)

OID XV

Wyoming trails 1-7. Home: 1-2; Road: 0-4; Neutral: 0-1. Sept. 6, 2003 L, 24-48 (Stillwater) W. 45-25 Sept. 23, 1995 (Laramie) Sept. 30, 1989 L, 7-27 (Stillwater) Dec. 30, 1988 L, 14-62 (San Diego) Sept. 19, 1987 L, 29-35 (Laramie) Nov. 9, 1957 L, 6-39 (Stillwater) L, 6-14 Sept. 18, 1954 (Laramie) Nov. 7, 1953 L, 14-20 (Stillwater)

1);{};{|

Wyoming trails 0-2. Home: 0-1; Road: 0-1. Spet. 16, 2017 L, 13-49 (Laramie) Sept. 13, 2014 L, 14-48 (Eugene)

Wyoming trails 2-3. Home: 2-1; Road: 0-2. Sept. 10, 1994 L, 31-44 (Corvallis) Sept. 4, 1993 L. 16-27 (Laramie)

Sept. 22, 1984 L, 14-41 (Corvallis) W, 30-10 Sept. 13, 1980 (Laramie) Oct. 11, 1958 W, 28-0 (Laramie)

Wyoming leads 2-1. Home: 2-1. Sept. 13, 1986 W, 23-20 (Laramie) Nov. 16, 1974 L, 14-50 (Laramie) W, 49-14 Sept. 22, 1973 (Laramie)

Series is tied 1-1. Home: 1-0; Road: 0-1. Nov. 20.1926 L, 7-22 (Denver) Oct. 24, 1925 W, 24-0 (Laramie)

Wyoming leads 1-0. Home: 1-0. W, 34-24 Oct. 24, 1998 (Laramie)

Wyoming leads 2-0. Home: 2-0. W. 35-14 Sept. 20, 1980 (Laramie) Sept. 22, 1979 W, 9-7 (Laramie)

),041111

Series tied 19-19. Home: 12-7; Road: 7-12.

Oct. 12, 2019 L, 22-26 (San Diego) Dec. 3, 2016 L, 24-27 (Laramie) Nov. 19, 2016 W, 34-33 (Laramie) Nov. 14, 2015 L, 3-38 (San Diego) Nov. 12, 2012 L, 28-42 (Laramie) Oct. 29, 2011 W, 30-27 (San Diego) Oct. 30, 2010 L, 38-48 (Laramie) Nov. 14, 2009 W. 30-27 (San Diego) Nov. 1, 2008 W, 35-10 (Laramie) Nov. 3, 2007 L, 24-27 (San Diego) Nov. 4, 2006 W, 27-24 (Laramie) Nov. 19, 2005 L, 21-34 (San Diego) Oct. 9, 2004 W, 20-10 (Laramie) Oct. 25, 2003 (San Diego)

TIME SERIES RECORDS

		Acres	
Oct. 19, 2002	1	L, 20-24	(Laramie)
Nov. 17, 2001	ſ	L, 16-38	(San Diego)
Oct. 7, 2000		L, 0-34	(Laramie)
Nov. 27, 1999		L, 7-39	(San Diego)
Nov. 1, 1997		W, 41-17	(Laramie)
Nov. 7, 1996		L, 24-28	(San Diego)
Nov. 11, 1995		W, 34-31	(San Diego)
Oct. 22, 1994		W, 52-53	(Laramie)
Nov. 27, 1993		W, 43-38	(San Diego)
Nov. 7, 1992		W, 17-6	(Laramie)
Nov. 2, 1991		L, 22-24	(San Diego)
Oct. 6, 1990		W, 52-51	(Laramie)
Nov. 11, 1989		L, 17-27	(San Diego)
Oct. 6, 1988		W, 55-27	(San Diego)
Oct. 3, 1987		W, 52-10	(Laramie)
Nov. 15, 1986		L, 24-31	(San Diego)
Nov. 9, 1985		W, 41-20	(Laramie)
Oct. 6, 1984		L, 0-21	(Laramie)
Nov. 12, 1983		W, 33-21	(San Diego)
Oct. 9, 1982		L, 21-24	(Laramie)
Nov. 7, 1981		, W, 24-13	(San Diego)
Oct. 25, 1980		W, 34-9	(Laramie)
Nov., 3, 1979		L, 21-31	(San Diego)
Oct. 14, 1978		W, 31-22	(Laramie)
,			

5/NN FB/NNGASGO

Wyoming trails 0-1. Road: 0-1. Nov. 24, 1946 L, 7-39 (San Francisco)

ذ (1/1) إن

Wyoming leads 7-6. Home: 3-3; Road: 4-3. Oct. 1, 2022 L, 16-33 (Laramie) Oct. 30, 2021 L, 21-27 (San Jose) W, 24-9 (Laramie) Nov. 3, 2018 Nov. 25, 2017 L, 17-20 (San Jose) Oct. 18, 2014 L, 20-27 (Laramie) Oct. 26, 2013 L. 44-51 (San José) Sept. 20, 1997 W, 30-10 (Laramie) Oct. 5, 1996 W, 45-22 (San José) Sept. 18, 1993 W. 36-25 (San José) Oct. 3, 1992 L, 24-26 (Laramie) W, 16-7 Oct. 25, 1969 (Laramie) Nov. 4, 1967 W, 28-7 (San José) Nov. 7, 1959 W, 28-7 (San José)

Wyoming trails 0-1. Home: 0-1. L, 0-6 (Laramie) Nov. 21, 1931

Wyoming leads 5-0. Home: 5-0. W, 31-13 Sept. 1, 1984 (Laramie) Sept. 3, 1983 W, 34-13 (Laramie) Sept. 16, 1978 W, 30-11 (Laramie) Sept. 11, 1976 W. 48-7 (Laramie) Sept. 11, 1971 W, 42-28 (Laramie)

Wyoming leads 1-0-1. Home: 1-0; Away: 0-0-1. Nov. 9, 1912 W, 14-3 (Laramie) Oct. 14, 1911 T, 0-0 (Rapid City)

Wyoming leads 1-0. Home: 1-0. Sept. 4, 2010 W, 28-20 (Laramie)

E SERIES RECORD

Wyoming leads 2-1. Home: 2-0; Road: 0-1.

Oct. 10, 1998	W, 12-7	(Laramie)
Oct. 25, 1997	L, 17-22	(University Park)
Nov. 2, 1996	W, 59-17	(Laramie)

Wyoming trails 0-2. Road: 2-0.

Nov. 10, 1939	L, 6-39	(St. Louis)
Oct. 7, 1932	L, 6-20	(St. Louis)

Wyoming trails 0-1. Road: 0-1.

Sept. 30, 2006	L, 34-40	(Syracuse)
----------------	----------	------------

75(50)

Wyoming trails 2-6. Home: 1-3; Road: 1-3.

L, 20-31	(Laramie)
L, 0-45	(Ft. Worth)
L, 10-45	(Laramie)
L, 7-54	(Ft. Worth)
W, 24-21	(Laramie)
L, 3-26	(Ft. Worth)
L, 14-28	(Laramie)
W, 34-27	(Ft. Worth)
	L, 0-45 L, 10-45 L, 7-54 W, 24-21 L, 3-26 L, 14-28

Series is tied 1-1. Home: 1-0; Neutral: 0-1.

Dec. 17, 2011	L, 15-37	(Albuquerque
Sept. 1, 1990	W, 38-23	(Laramie)

Wyoming trails 1-2. Away: 1-1; Neutral: 0-1.

Nov. 8, 2008	W, 13-7	(Knoxville)
Aug. 31, 2002	L, 7-47	(Nashville)
Sept. 4, 1999	L, 17-42	(Knoxville)

Wyoming trails 0-5. Home: 0-1; Road: 0-4.

L, 17-37	(Austin)
L, 7-34	(Austin)
L, 10-41	(Laramie)
L, 3-17	(Austin)
L, 7-34	(Austin)
	L, 7-34 L, 10-41 L, 3-17

Wyoming trails 0-3. Home: 0-1; Road: 0-2.

Sept. 11, 2004	L, 0-31	(College Station)
Sept. 6, 2001	L, 20-2 <mark>8</mark>	(Laramie)
Sept. 9, 2000	L, 3-51	(College Station)

	vv y onlining	icaus J-I. Hollic.	2-0, Roau. I-I
Sept.	7, 2019	W, 23-14	(San Marcos)
Sept.	20, 2017	W, 45-10	(Laramie)
Sept.	28, 2013	L, 21-42	(San Marcos)
Sept.	10. 2011	W. 45-10	(Laramie)

IE OPPONENTS

Wyoming leads 3-2. Home: 1-0; Road: 1-2; Neutral: 1-0.

Sept. 12, 1992	L, 32-49	(Lubbock)	
Sept. 21, 1991	W, 22-17	(Laramie)	
Nov. 12 1960	W, 10-7	(Lubbock)	
Jan. 2, 1956	W, 21-14	(El Paso)	

Sept. 24, 1938

L, 0-35

(Lubbock)

4 f(1) 4 f(1)(1)

Series is tied 1-1. Home: 0-1; Road: 1-0; Neutral: 0-0.

Sept. 8, 2012	L, 31-34	(Laramie)
Oct. 2, 2010	W, 20-15	(Toledo)

Wyoming leads 4-3. Home: 3-0; Road: 1-3.

Sept. 3, 2022	W, 40-37	(Laramie)
Sept. 21, 2019	L, 21-24	(Tulsa)
Nov. 21, 1998	L, 0-35	(Tulsa)
Oct. 7, 1995	L, 6-35	(Tulsa)
Sept. 17, 1994	W, 17-7	(Laramie)
Oct. 15, 1955	W, 23-19	(Laramie)
Nov. 20, 1954	W, 28-27	(Tulsa)

Wyoming leads 1-0. Home: 1-0.

Sept. 17, 20)16 W,	45-22	(Laran

Wyoming leads 1-0. Neutral: 1-0.

Dec. 23, 2004	W, 24-21	(Las Vegas)

Wyoming leads 1-0. Road: 1-0.

Cont 25	2021	W, 24-22	(Storrs)
Sept. 25), ZUZ I	VV, Z4-ZZ	(310113)

Wyoming leads 14-11. Home: 8-4; Road: 6-7.

wyoning ical	12 T4-TT. HOUR	:. 0-4, Kuau. 0-
Nov. 27, 2020	W, 45-14	(Las Vegas)
Sept. 28, 2019	W, 53-17	(Laramie)
Nov. 12, 2016	L, 66-69	(Las Vegas)
Nov. 28, 2015	W, 35-28	(Laramie)
Nov. 17, 2012	W, 28-23	(Las Vegas)
Oct. 15, 2011	W, 41-14	(Laramie)
Nov. 13, 2010	L, 16-42	(Las Vegas)
Sept. 26, 2009	W, 30-27	(Laramie)
Nov. 13, 2008	L, 14-22	(Las Vegas)
Oct. 27, 2007	W, 29-24	(Laramie)
Nov. 18, 2006	W, 34-26	(Las Vegas)
Oct. 1, 2005	W, 42-17	(Laramie)
Nov. 6, 2004	W, 53-45	(Las Vegas)
Nov. 29, 2003	L, 24-35	(Laramie)
Nov. 2, 2002	L, 48-49	(Las Vegas)
Oct. 27, 2001	L, 26-47	(Laramie)
Oct. 21, 2000	L, 23-42	(Las Vegas)
Oct. 2, 1999	L, 32-35	(Laramie)
Oct. 17, 1998	W, 28-25	(Las Vegas)
Nov. 8, 1997	W, 35-23	(Laramie)
Sept. 28, 1996	W, 33-21	(Las Vegas)
Oct. 3, 1981	W, 45-21	(Laramie)
Nov. 8, 1980	L, 26-33	(Las Vegas)
Oct. 27, 1979	L, 24-28	(Laramie)
Nov. 11, 1978	L, 10-12	(Las Vegas)

Wyoming trails 0-1. Away: 1-0.

Nov. 27, 1965	L. 6-56	(Los Angeles)

Wyoming trails 31-51-1. Home: 20-20; Road: 11-31-1.

Oct. 16, 2010	L, 6-30	(Laramie)
Oct. 31, 2009	L, 10-22	(Salt Lake City)

3		Y.	; Y (1		U
Oct. 11		12	L, 7-40		(Laramie)	0
	2007	11	L, 0-50		(Salt Lake	-
Oct. 14 Nov. 5,			W, 31-15 L, 13-43		(Laramie) (Salt Lake	
	3, 2004		L, 13-45 L, 28-45		(Laramie)	City)
	5, 2003		L, 17-47		(Salt Lake	City)
Nov. 16	5, 2002		L, 18-23		(Laramie)	Йb.
Oct. 20			L, 0-35		(Salt Lake	City)
Nov. 1 Nov. 6,	1,2000		L, 0-34 W, 43-29		(Laramie) (Salt Lake	City
Oct. 3,			W, 27-24		(Laramie)	City)
Nov. 4,			L, 24-30		(Laramie)	
	4, 1994		L, 7-41		(Salt Lake	City)
	5, 1993		W, 28-12		(Laramie)	C:+\
Oct. 12	4, 1992 1991		L, 7-38 L, 42-57		(Salt Lake (Laramie)	City)
	9, 1990		W, 28-10		(Salt Lake	City)
Oct. 14	, 1989		W, 45-24		(Laramie)	4
Oct. 22			W, 61-18		(Laramie)	
Nov. 14 Oct. 11	1, 1987		W, 31-7		(Salt Lake (Laramie)	City)
Oct. 11			W, 38-14 L, 20-37		(Salt Lake	City)
	9, 1984		W, 21-14		(Laramie)	City,
Oct. 15			L, 14-69		(Salt Lake	City)
Oct. 23			W, 16-13		(Laramie)	C:+-\
Nov. 14 Oct. 18			L, 27-30 W, 24-21		(Salt Lake (Laramie)	
Oct. 13			L, 14-24		(Salt Lake	
Oct. 21			W, 34-21		(Laramie)	
Oct. 8,	1977		L, 13-23		(Salt Lake	City)
Oct. 23 Oct. 11			W, 45-22 L, 13-16		(Laramie) (Salt Lake	City)
Oct. 11			W, 31-13		(Laramie)	City)
Oct. 13	, 1973		L, 16-50		(Salt Lake	City)
Oct. 21			L, 6-27		(Laramie)	C: , \
Oct. 30 Oct. 17	1971		W, 29-16 L, 16-20		(Salt Lake (Laramie)	City)
Nov. 8,			L, 10-34		(Salt Lake	City)
Oct. 19	, 1968		W, 20-9		(Laramie)	
Oct. 14			W, 28-0		(Salt Lake	City)
Oct. 8, Oct. 9,	1965		W, 40-7 L, 3-42		(Laramie) (Salt Lake	City)
Oct. 10			W, 14-13		(Laramie)	City/
Oct. 26			W, 26-23		(Salt Lake	City)
Oct. 6,			W, 16-7		(Laramie)	C:+.·\
Oct. 28 Oct. 29			W, 13-6 W, 17-7		(Salt Lake (Laramie)	
Oct. 24			W, 21-7		(Salt Lake	
Nov. 1,	1958		W, 25-20		(Laramie)	
Oct. 26			L, 15-23		(Salt Lake	
Oct. 20 Oct. 22			W, 30-20 W, 23-13		(Laramie) (Salt Lake	
Oct. 23			L, 7-14		(Laramie)	City/
Oct. 24	, 1953		L, 12-13		(Salt Lake	City)
Oct. 25			L, 21-27		(Laramie)	c:. \
Oct. 27 Oct. 21			W, 13-0 W, 53-13		(Salt Lake (Salt Lake	
Oct. 21			W, 13-0		(Laramie)	City)
Oct. 23	, 1948		L, 7-19		(Salt Lake	City)
Oct. 25			L, 7-26		(Laramie)	c:. \
Oct. 26	1946 1, 1942		L, 7-27 L, 7-34		(Salt Lake (Laramie)	City)
Oct. 11	, 1941		L, 7-54 L, 6-60		(Salt Lake	City)
Nov. 9,	1940		L, 7-34		(Laramie)	
Oct. 7,			L, 0-60		(Salt Lake	
Nov. 19 Oct. 4,	9, 1938 1930		L, 0-39 L, 0-72		(Laramie) (Salt Lake	
	5, 1929		L, 0-72 L, 0-44		(Laramie)	City)
Nov. 18	3, 1925		L, 6-7		(Laramie)	
	1, 1924		L, 0-28		(Salt Lake	
Oct. 13			L, 0-79 L. 0-27		(Salt Lake (Laramie)	-

L, 0-27

(Laramie)

Oct. 25, 1922

12-TIME SERIES REI

M.	7, 809	
Oct. 15, 1921	L, 3-14	(Salt Lake City)
Nov, 20, 1920	T, 0-0	(Salt Lake City)
Oct. 20, 1917	L, 0-14	(Salt Lake City)
Oct. 9, 1915	L, 7-70	(Laramie)
Oct. 10, 1914	L, 0-20	(Salt Lake City)
Oct. 5, 1912	L, 0-9	(Salt Lake City)
Nov. 7, 1908	L, 0-75	(Salt Lake City)
Oct. 7, 1905	L, 0-31	(Salt Lake City)
Oct. 31, 1904	L, 0-23	(Laramie)

UTAK STATE

12-26-1;

Wyoming trails 28-	40-4. Home: 10 Neutral 0-1	
Oct. 22, 2022	W, 28-14	(Laramie)
Nov. 20, 2021	W, 44-17	(Logan)
Nov. 16, 2019	L, 21-26	(Logan)
Oct. 20, 2018	L, 16-24	(Laramie)
Oct. 14, 2017	W, 28-23	
Nov. 5, 2016	W, 52-28	(Logan)
Oct. 30, 2015	vv, 52-26 L, 27-58	(Laramie)
	L, 27-38 L, 3-20	(Logan)
Nov. 7, 2014 Nov. 30, 2013	L, 3-20 L, 7-35	(Laramie)
	L, 7-33 L, 19-63	(Logan)
Oct. 8, 2011		(Logan)
Sept. 8, 2007	W, 32-18	(Laramie)
Sept. 2, 2006	W, 38-7	(Laramie)
Oct. 11, 2003	W, 48-21	(Logan)
Sept. 22, 2001	W, 43-42	(Logan)
Sept. 30, 1978	L, 13-20	(Laramie)
Nov. 12, 1977 Sept. 25, 1976	L, 31-32	(Logan)
	W, 20-3	(Laramie)
Nov. 1, 1975	L, 21-27	(Logan)
Sept. 14, 1974	L, 7-17	(Laramie)
Nov. 3, 1973	L, 20-31	(Logan)
Oct. 28, 1972	L, 23-35	(Laramie)
Nov. 6, 1971	W, 31-29	(Logan)
Sept. 26, 1970	L, 29-42	(Laramie)
Sept. 21, 1968	W, 48-3	(Laramie)
Oct. 22, 1966	W, 35-10	(Laramie)
Nov. 7, 1964	T, 20-20	(Logan)
Sept. 28, 1963	W, 21-14	(Laramie)
Nov. 10, 1962	L, 6-20	(Logan)
Oct. 7, 1961	T, 6-6	(Laramie)
Nov. 5, 1960	L, 13-17	(Logan)
Oct. 3, 1959	W, 27-2	(Laramie)
Nov. 8, 1958	W, 41-13	(Logan)
Oct. 5, 1957	T, 19-19	(Laramie)
Nov. 3, 1956	W, 21-0	(Logan)
Oct. 1, 1955	W, 21-13	(Laramie)
Nov. 6, 1954	W, 21-12	(Logan)
Oct. 3, 1953	W, 20-13	(Laramie)
Oct. 4, 1952	W, 14-0	(Logan)
Oct. 6, 1951	W, 37-0	(Laramie)
Oct. 14, 1950	W, 4 <mark>0</mark> -7	(Logan)
Oct. 15, 1949	W, 27-0	(Laramie)
Oct. 30, 1948	L, 34-45	(Logan)
Oct. 18, 1947	W, 33- <mark>1</mark> 9	(Laramie)
Nov. 16, 1946	L, 7-21	(Logan)
Nov. 21, 1942	L, 6-14	(Logan)
Nov. 15, 1941	W, 12-6	(Laramie)
Nov. 23, 1940	L, 0-16	(Logan)
Nov. 18, 1939	L, 13-20	(Laramie)
Nov. 12, 1938	W, 27-12	(Logan)
Oct. 23, 1937	L, 7-34	(Logan)
Oct. 10, 1936	L, 0-25	(Laramie)
Nov. 9, 1935	L, 0-18	(Logan)
Oct. 20, 1934	L, 0-19	(Laramie)
Nov. 4, 1933	L, 0-27	(Logan)
Oct. 24, 1931	L, 0-12	(Laramie)
Oct. 25, 1930	L, 8-13	(Logan)
Oct, 26, 192 <mark>9</mark>	L, 7-12	(Laramie)
Oct. 19, 1928	L, 6-24	(Ogden)
Oct. 22, 1927	L, 0-42	(Logan)
the service of the service of	**************************************	

THE OPPONENTS

Oct. 23, 1926	T, 6-6	(Laramie)
Nov. 5, 1925	L, 13-26	(Logan)
Nov. 15, 1924	L, 2-25	(Logan)
Nov. 16, 1923	L, 6-20	(Laramie)
Nov. 11, 1922	L, 0-26	(Logan)
Oct. 11, 1921	L, 3-14	(Logan)
Nov. 20, 1919	L, 0-6	(Laramie)
Oct. 24, 1917	L, 0-57	(Logan)
Oct. 21, 1916	W, 23-10	(Logan)
Oct. 27, 1915	W, 13-7	(Laramie)
Nov. 7, 1914	L, 3-24	(Logan)
Nov. 2, 1912	L, 0-53	(Logan)
Nov. 21, 1903	L, 0-46	(Logan)

Wyoming leads 1-0. Road: 1-0.

W, 16-0 Nov. 17, 1900 (Salt Lake City)

Wyoming leads 26-6-1. Home: 13-1-1; Road: 12-5.

wyoning reads a	20-0-1. Hullie:	13-1-1; Kuau: 12-5
Nov. 25, 1995	W, 42-19	(El Paso)
Sept. 3, 1994	W, 36-13	(Laramie)
Oct. 9, 1993	W, 33-26	(El Paso)
Sept. 28, 1991	T, 28-28	(Laramie)
Oct. 27, 1990	W, 17-10	(El Paso)
Nov. 18, 1989	W, 41-10	(Laramie)
Nov. 5, 1988	W, 51-6	(Laramie)
Nov. 21, 1987	W, 37-13	(El Paso)
Nov. 8, 1986	W, 41-12	(Laramie)
Dec. 7, 1985	W, 23-21	(Melbourne, AU)
Nov. 17, 1984	L, 22-35	(El Paso)
Oct. 1, 1983	W, 49-17	(Laramie)
Nov. 20, 1982	L, 32-29	(El Paso)
Oct. 17, 1981	W, 63-12	(Laramie)
Nov. 22, 1980	W, 52-7	(El Paso)
Oct. 6, 1979	W, 23-3	(Laramie)
Nov. 25, 1978	W, 51-21	(El Paso)
Sept. 17, 1977	W, 27-17	(Laramie)
Nov. 13, 1976	W, 14-10	(El Paso)
Oct. 18, 1975	W, 31-14	(Laramie)
Nov. 9, 1974	L, 13-35	(El Paso)
Sept. 29, 1973	W, 31-8	(Laramie)
Nov. 11, 1972	L, 13-20	(El Paso)
Oct 23, 1971	L, 7-12	(Laramie)
Nov. 7, 1970	L, 7-47	(El Paso)
Oct. 11, 1969	W, 37-9	(Laramie)
Nov. 16, 1968	W, 26-19	(El Paso)
Nov. 18, 1967	W, 21-19	(El Paso)
Nov. 12, 1966	W, 31-7	(El Paso)
Oct. 16, 1965	W, 38-14	(Laramie)
Oct. 17, 1964	W, 20-6	(Laramie)
Dec. 7, 1963	W, 7-6	(El Paso)
Oct. 13, 1962	W, 14-6	(El Paso)

Sereies is tied 1-1. Home: 1-0; Road: 0-1.

Sept. 1, 2007 W, 23-3 (Laramie) Sept. 9, 2006 L, 12-13 (Charlottesville)

Wyoming trails 0-2. Road: 0-2.

Sept. 21, 2002 L, 7-38 (Seattle) L, 2-38 Sept. 8, 1979 (Seattle)

Wyoming leads 1-0. Neutral: 1-0.

Jan. 1, 1951 W, 20-7 (Gainesville)

Wyoming trails 2-5. Home: 0-3; Road: 2-2. Sept. 1, 2018 L 19-41 (Laramie) Sept. 19, 2015 L, 14-31 (Pullman) Sept. 8, 1990 W, 34-13 (Pullman) Sept. 23, 1989 L, 23-29 (Laramie) Sept. 12, 1987 L, 28-43 (Pullman)

W, 28-7

L, 15-21

Sept. 26, 1964 Sept. 29, 1962

(Pullman)

(Laramie)

Wyoming leads 4-0. Home: 4-0.

Sept. 3, 2011	W, 35-32	(Laramie)
Sept. 5, 2009	W, 29-22	(Laramie)
Sept. 11, 1999	W, 41-16	(Laramie)
Oct. 20, 1990	W, 21-12	(Laramie)

Wyoming leads 1-0. Home: 1-0.

Oct. 12, 1996 W, 42-28 (Laramie)

Wyoming leads 4-0. Home 3-0; Road: 1-0.

Sept. 15, 1956	W, 40-13	(Laramie)
Nov. 25, 1933	W, 6-0	(Laramie)
Nov. 25, 1926	W, 71-0	(Laramie)
Oct. 10, 1925	W, 7-0	(Gunnison)

Wyoming leads 3-1. Home: 2-0; Road: 1-1

Nov. 13, 1982	W, 24-20	(Laramie)
Oct. 21, 1976	W, 30-7	(Laramie)
Nov. 5, 1966	W, 55-0	(Wichita)
Nov. 16, 1940	L. 0-2	(Wichita)

Wyoming leads 1-0. Home: 1-0.

Nov. 29, 1894 W, 16-0 (Laramie)

Wyoming trails 1-2. Home: 0-1; Road: 1-1.

Sept. 27, 1986	W, 21-12	(Madison)
Sept. 28, 1985	L, 17-41	(Laramie)
Oct. 6, 1973	L, 28-37	(Madison)

Wyoming leads 1-0. Home: 1-0.

Sept. 15, 2018 W, 17-14 (Laramie)

Wyoming leads 1-0. Home: 1-0.

Nov. 25, 1897 W, 4-0 (Laramie)

Series is tied 1-1. Home: 1-1.

L, 0-14 Oct. 20, 1923 (Laramie) Nov. 12, 1904 W, 11-0 (Laramie)

THE OPPONENTS

ALL-TIME SERIES RECORDS —Wyoming Senies Records vs. All Opponents

- ·								First	Last
	G	W	L	T	Home	Road	Neutral	Game	Game
Air Force	60	27	30	3	15-11-2	12-19-1	0-0	1956	2022
Appalachian State	2	1	1	0	1-0	0-1	0-0	2004	2015
Arizona	22	10	12	0	6-2	4-10	0-0	1936	1977
Arizona State	15	6	9	0	4-2	2-7	0-0	1951	1977
Arkansas State	2	2	0	0	2-0	0-0	0-0	1979	1990
Army	1	1	0	0	0-0	0-0	0-1	1965	1965
Auburn	1	0	1	0	0-0	0-1	0-0	2000	2000
Ball State	1	1	0	0	1-0	0-0	0-0	2021	2021
Baylor	4	1	3	0	1-1	0-2	0-0	1949	1986
Black Hills State	3	3	0	0	3-0	0-0	0-0	1927	1929
Boise State	17	1	16	0	1-8	0-8	0-0	2002	2022
Bowling Green	2	1	1	0	0-1	1-0	0-0	2008	2011
BYU	- 79	30	46	3	17-16-3	13-27	0-2	1922	2016
California	1	0	- 1	0	0-0	0-0	0-1	1990	1990
Cal Poly	1	0	1	0	0-1	0-0	0-0	2012	2012
Cal State Fullerton	4	3	1	0	3-1	0-0	0-0	1981	1988
Central Michigan	3	2	1	0	1-0	0-1	1-0	2000	2017
Chadron State	6	4	2	0	4-1	0-1	0-0	1912	1940
	9	9	0	0	6-0	3-0	0-0	1893	1914
Cheyenne High School	-	-	-						
Chicago	1	0	1	0	0-0	0-1	0-0	1928	1928
The Citadel	1	1	0	0	1-0	0-0	0-0	2002	2002
Colgate	1	1	0	0	1-0	0-0	0-0	1983	1983
Colorado	27	3	23	1	0-5	3-18-1	0-0	1900	2009
Colorado College	18	1	16	1	1-4	0-12-1	0-0	1909	1948
Colorado Mines	27	9	16	2	7-8-2	2-8	0-0	1898	1947
Colorado State	114	50	59	5	26-25-4	24-34-1	0-0	1899	2022
Creighton	4	0	4	0	0-1	0-3	0-0	1919	1932
Denver	45	11	32	2	5-11	6-21-2	0-0	1898	1960
Denver Athletic Club	1	0	1	0	0-0	0-1	0-0	1900	1900
Denver Manual	1	1	0	0	1-0	0-0	0-0	1896	1896
Eastern Michigan	2	0	2	0	0-1	0-1	0-0	2015	2016
Florida	2	0	2	0	0-0	0-2	0-0	1951	2005
Florida Atlantic	2	2	0	0	1-0	1-0	0-0	2009	2014
Florida State	1	1	0	0	0-0	0-0	1-0	1966	1966
Ft. Russell (Ft. Warren)	13	12	1	0	4-0	8-1	0-0	1904	1938
	14	5	9	0	3-3	1-6	1-0	1992	2022
Fresno State		5 1	0	-					
Furman	1			0	1-0	0-0	0-0	2001	2001
Gardner-Webb	1	1	0	0	1-0	0-0	0-0	2017	2017
Georgia	1	0	1	0	0-0	0-1	0-0	1998	1998
Georgia State	1	1	0	0	0-0	0-0	1-0	2019	2019
Gonzaga	1	0	1	0	0-0	0-1	0-0	1922	1922
Hardin Simmons	1	1	0	0	0-0	0-0	1-0	1958	1958
Hawai'i	27	16	11	0	8-4	8-7	0-0	1978	2022
Houston	7	1	6	0	1-0	0-6	0-0	1952	1988
Idaho	8	7	1	0	5-0	2-1	0-0	1921	2019
Idaho State	4	3	1	0	2-1	1-0	0-0	1948	1975
Illinois	1	0	1 🝡	0	0-0	0-1	0-0	2022	2022
lowa	3	0	3	0	0-0	0-2	0-1	1953	2017
Iowa State	4	3	1	0	2-0	1-1	0-0	1986	1997
Kansas	6	1	4	1	0-2	1-2-1	0-0	1961	2003
Kansas State	8	4	4	0	2-1	2.2	0-1	1951	1993
Kearney State	4	3	1	0	3-1	0-0	0-0	1912	1928
Kent State	i	1	0	0	0-0	0-0	1-0	2021	2021
Laramie All-Stars	-1	1	0	0	1-0	0-0	0-0	1910	1910
Laramie Athletic Club	3	3	0	0	3-0	0-0	0-0	1901	1903
	6	5	1	0		0-0		1898	1915
Laramie High School					5-1		0-0		
Laramie Town Team	2	2	0	0	2-0	0-0	0-0	1894	1900
Long Beach State	1	1	0	0	1-0	0-0	0-0	1982	1982
Louisiana-Lafayette		1	0	0	1-0	0-0	0-0	1991	1991
Louisiana-Monroe	4	4	0	0	3-0	1-0	0-0	1994	2005
Louisiana Tech	2	2	0	0	2-0	0-0	0-0	1988	1998
Louisville	4	3	1	0	1-1	2-0	0-0	1988	1995
LSU	3	0	3	0	0-0	0-2	0-1	1968	1978
Michigan State	3	0	3	0	0-0	0-3	0-0	1976	2014
Minnesota	1	0	1	0	0-0	0-1	0-0	1946	1946
Mississippi	2	2	0	0	1-0	1-0	0-0	2004	2005
Missouri	2	1	1	0	1-0	0-1	0-0	2018	2019
Montana	14	14	. 0	0	3-0	5-0	6-0	1951	2014
Montana State	20	14	6	0	8-5	5-1	1-0	1919	2021
	20	1-7	U	0		, , , ,	. 5		2021

167

THE OPPONENTS

ALL-TIME SERIES RECORDS


-Wyoming	Series	Records vs.	All Opponents

٦									First	Last
		G	W	1	т	Home	Road	Neutral	Game	Game
ĸ.	Montezuma College	1	1	0	0	1-0	0-0	0-0	1927	1927
7	Nebraska	8	0	8	0	0-1	0-7	0-0	1934	2016
	Nebraska Wesleyan	6	3	3	0	2-2	1-1	0-0	1910	1926
		9	5	4	0	2-2 3-1		0-0		
	Nevada	-			-		2-3		1937	2020
	New Mexico	75	40	35	0	20-16	20-18	0-1	1930	2022
	New Mexico State	2	2	0	0	1-0	1-0	0-0	1953	2018
	No. 5 Hose Company	1	- 1	0	0	1-0	0-0	0-0	1894	1893
	North Carolina State	2	2	0	0	1-0	1-0	0-0	1959	1961
	North Dakota	1	0	1	0	0-1	0-0	0-0	2015	2015
	North Dakota State	1	1	0	0	1-0	0-0	0-0	2008	2008
	Northern Colorado	27	19	5	3	12-2-3	7-2	0-0	1895	2022
-3	Northern Illinois	2	2	0	0	1-0	1-0	0-0	2016	2021
	Northern Iowa	1	1	0	0	1-0	0-0	0-0	1993	1993
		1	0	1	0	0-0	0-0	0-0	1979	1979
	Northwestern	-		-						
	Ogden Athletic Club	1	1	0	0	0-0	1-0	0-0	1920	1920
	Ohio	3	2	1	0	1-0	1-0	0-1	2007	2022
	Ohio State	1	0	1	0	0-0	0-1	0-0	1997	1997
	Oklahoma	2	0	2	0	0-0	0-1	0-1	1976	1981
	Oklahoma State	8	1	7	0	1-2	0-4	0-1	1953	2003
	Oregon	2	0	2	0	0-0	0-2	0-0	2014	2017
	Oregon State	5	2	3	0	2-1	0-2	0-0	1958	1994
	Pacific	3	2	1	0	2-1	0-0	0-0	1973	1986
		2	1	1	0					
	Regis	_	1947	•	-	1-0	0-1	0-0	1925	1926
	Rice	1_	1.	0	0	1-0	0-0	0-0	1998	1998
	Richmond	2	2	0	0	2-0	0-0	0-0	1979	1980
	San Diego State	37	19	18	0	12-7	7-11	0-0	1978	2016
	San Francisco	1	0	1	0	0-0	0-1	0-0	1946	1946
	San Jose State	13	7	6	0	3-3	4-3	0-0	1959	2022
	Santa Clara	1	0	1	0	0-1	0-0	0-0	1931	1931
	South Dakota	5	5	0	0	5-0	0-0	0-0	1971	1984
	South Dakota Mines	2	1	0	1	1-0	0-0-1	0-0	1911	1912
	Southern Utah	1	1	0	0	1-0	0-0-1	0-0	2010	2010
		3		-						
	SMU	-	2	1	0	2-0	0-1	0-0	1996	1998
	St. Louis	2	0	2	0	0-0	0-2	0-0	1932	1939
ì	Syracuse	1	0	1	0	0-0	0-1	0-0	2006	2006
Š	TCU	8	2	6	0	1-3	1-3	0-0	1998	2011
Ŀ	Temple	2	1	1	0	1-0	0-0	0-1	1990	2011
7	Tennessee	3	1	2	0	0-0	1-1	0-1	1999	2008
	Texas	5	0	5	0	0-1	0-4	0-0	1974	2012
	Texas A&M	3	0	3	0	0-1	0-2	0-0	2000	2004
	Texas State	4	3	1	0	2-0	1-1	0-0	2011	2019
	Texas Tech	5	3	2	0 .	1-0	1-2	1-0	1938	1992
			1	1						
	Toledo	2	-	•	0	0-1	1-0	0-0	2010	2012
	Tulsa	/	4	3	0	3-0	1-3	0-0	1954	2022
	UConn	1	1	0	0	0-0	1-0	0-0	2021	2021
	UC Davis	1	1	0	0	1-0	0-0	0-0	2016	2016
	UCLA	1	1	0	0	0-0	0-0	1-0	2004	2004
	UNLV	25	14	- 11	0	8-4	6-7	0-0	1978	2020
	USC	1	0	1	0	0-0	1-0	0-0	1965	1965
	Utah	83	31	51	1	20-20	11-31-1	0-0	1904	2010
	Utah State	72	28	40	4	16-13-3	12-26-1	0-1	1903	2022
	Utah YMCA	1	1	0	0	0-0	1-0	0-0	1900	1900
	UTEP	33	26	6	1	13-1-1	12-5	0-0	1962	1995
	Virgi <mark>nia</mark>	2	1	1	0	1-0	0-1	0-0	2006	2007
	Washington	2	0	2	0	0-0	0-2	0-0	1979	2002
	Washington & Lee	1	1	0	0	0-0	0-0	1-0	1950	1950
	Washington State	7	2	5	0	0-3	2-2	0-0	1962	2018
	Weber State	4	4	0	0	4-0	0-0	0-0	1990	2011
	Western Michigan	1	1	0	0	1-0	0-0	0-0	1996	1996
	Western State	4	4	0	0	3-0	1-0	0-0	1925	1956
	Witchita State	4	3	1	0	2-0	1-0	0-0	1940	1982
	Wilson Beauties	1	1	0	0	1-0	0-0	0-0	1894	1894
	Wisconsin	3	1	2	0	0-1.	1-1	0-0	1973	1986
	Wofford	1	1	0	0	1-0	0-0	0-0	2018	2018
	Wyoming Alumni	1	1	0	0	1-0	0-0	0-0	1897	1897
	Wyoming Faculty	2	1	. 1	0	. 1-1	. 0-0	0-0	1904	1923
	Control of the Contro									

SEASON IN REVIEW



RECAP



Box Score (Final) The Automated ScoreBook Wyoming Cowboys vs Illinois (Aug 27, 2022 at Champaign, Illinois)

Score by Quarters	1	2	3	4	Total
Wyoming Cowboys	3	0	3	0	6
Illinois	7	10	7	14	38

Qtr	Time	Scoring play
1st	00:34	WYO - Hoyland, John 22 yd field goal, 8-70 4:05
2nd	08:12	FIGHTING - Brown, Chase 11 yd run (Griffin, Caleb kick), 6-59 2:19
	04:33	FIGHTING - Griffin, Caleb 27 yd field goal, 6-10 2:13
1st	14:19	FIGHTING - Brown, Chase 14 yd pass from (Griffin, Caleb kick), 2-52 0:3
3rd	12:15	WYO - Hoyland, John 46 yd field goal, 7-47 2:45
	02:56	FIGHTING - Bryant, Pat 8 yd pass from (Griffin, Caleb kick), 11-78 5:06
4th	14:56	FIGHTING - Brown, Chase 5 yd run (Griffin, Caleb kick), 5-44 1:14
	06.40	FIGHTING - Love III Boggio 33 vd run (Griffin Calob kick) 7-70 4:00

	WYO	FIGHTING
FIRST DOWNS	10	26
RUSHES-YARDS (NET)	31-182	41-260
PASSING YDS (NET)	30	217
Passes Att-Comp-Int	20-5-1	40-30-0
TOTAL OFFENSE PLAYS-YARDS	51-212	81-477
Fumble Returns-Yards	0-0	0-0
Punt Returns-Yards	0-10	0-30
Kickoff Returns-Yards	2-40	2-53
Interception Returns-Yards	0-0	1-40
Punts (Number-Avg)	8-38.2	4-46.2
Fumbles-Lost	2-1	1-0
Penalties-Yards	4-39	6-65
Possession Time	23:24	36:36
Third-Down Conversions	1 of 12	7 of 16
Fourth-Down Conversions	0 of 1	1 of 2
Red-Zone Scores-Chances	1-1	5-7
Sacks By: Number-Yards	0-0	0-0

RUSHING: Wyoming Cowboys-Swen, Titus 17-98; Peasley, Andrew 8-76; Braasch, Joseph 4-9; James, D.Q. 2-minus 1. Illinois-Brown, Chase 19-151; Love III, Reggie 3-46; McCray, Josh 8-33; Hayden, Chase 7-28, Devito, Tommy 2-4; TEAM 2-minus 2.

PASSING: Wyoming Cowboys-Peasley, Andrew 5-20-1-30. Illinois-Devito, Tommy 27-37-0-194; Sitkowski, Artur 3-3-0-23.

RECEIVING: Wyoming Cowboys-Cobbs, Joshua 2-14; Braasch, Joseph 1-7; Pelissier, Will 1-5; Welch, Treyton 1-4. Illinois-Williams, Isaiah 7-26; Hightower, Brian 4-32; Bryant, Pat 3-44; Washington, Case 3-26; Brown, Chase 3-16; Morris, Jonah 2-18; Hayden, Chase 2-12; McCray, Josh 2-7; Reiman, Tip 1-12; Marchese, Michae 1-10; Hank, Beatty 1-8; Scott, Miles 1-6.

INTERCEPTIONS: Wyoming Cowboys-None. Illinois-Witherspoon, Dev 1-40.

FUMBLES: Wyoming Cowboys-Swen, Titus 1-0; Braasch, Joseph 1-1, Illinois-Case, Kody 1-0,

Wyoming Cowboys (0-1) vs. Illinois (1-0)
Date: Aug 27, 2022 • Site: Champaign, Illinois • Stadium: Memorial Stadium
Attendance: 37832

Kickoff time: 3:01pm • End of Game: 6:32pm • Total elapsed time: 03:31 Officials: Referee: Snodgrass,Ron; Umpire: Hudak,Brad; Linesman: Hinkamper,Ric; Line judge: Loving Sr.,Kris; Back judge: Kemp,Jake; Field judge: Debuse,Kyle; Side judge: Steratore, Frank

Temperature: 84 • Wind: W 6mph • Weather: Sunny

RECAP: The Wyoming Cowboys fell to the Illinois Fighting Illini in the season opener on Saturday by a score of 38-6 in Memorial Stadium in Champaign, Illinois. It marked Wyoming's first loss in a non-conference season opener since falling to lowa in 2017. The contest saw 19 new players make their debuts and nine of those make their first career starts.

"We came into the contest with a plan to win, but we didn't execute," UW head coach Craig Bohl said. "Illinois had some playmakers make plays. To beat a Big Ten team, you need to be ahead in the turnover margin, and we didn't do that. We have to work on things to get better and move forward. This will be a learning experience for us, and our guys will band

Illinois held the Pokes to 222 yards of total offense. The Fighting Illini offense added 475 yards rushing for 260 yards and passing for 215. Illinois held a 36:36-23:24 advantage in time of possession.

The Cowboy offense was paced by Titus Swen with 98 yards rushing on 17 carries. Quarterback Andrew Peasley rushed for 76 yards and was 6-of-21 passing for 40 yards. Joshua Cobbs added two catches for 14 yards.

The defense was led by linebacker Easton Gibbs with nine tackles. Nose tackle Cole Godbout added seven tackles and one tackle for loss. DeVonne Harris, a defensive end added a career-high six tackles with a tackle for loss. In his first start, linebacker Shae Suiaunoa added six tackles for his career high. Wyett Ekeler added six tackles as well for a career high.

Kicker John Hoyland added a pair of field goals including a career-best 46 yarder.

Illinois got on the board first using a 60-yard kickoff return by Peyton Vinning to set up a two-play drive that ended in a Tommy DeVito touchdown pass to Chase Brown from 14 yards 41 seconds into the contest.

The Cowboy defense settled from their as the Wyoming offense tacked on a field goal from John Hoyland from 22-yards for a 7-3 contest in the closing minute of the first quarter. The drive was set up by a trio of runs. Swen added an 11-yard rush followed by a 17-yard and 37-yard rush from Peasley.

The Illini took a 14-7 advantage in the second quarter on a 11-yard run from Brown with 8:12 left in the first half. Illinois would add a field goal by Caleb Griffin from 27-yards for a 17-7 lead with 4:33 left in the frame. It was paced by an Illini interception returned into Cowboy territory.

The Pokes opened the second half with a field goal for a 17-6 contest for Illinois. This time a career long from Hoyland from 46-yards. The first drive of the frame saw Swen open with a 25-yard scamper. He also added an 11-yard carry, as Treyton Welch and Will Pelissier add a catch on the drive.

Illinois made it a 24-6 contest with 2:56 left in the third quarter on a 11-play, 78-yard drive. The tally was a pass from DeVito to Pat Bryant from six yards. The score was set up by a ground game for the Illini rushing for 31 yards.

The Cowboys went for it on fourth down but were stopped by Illinois. The Fighting Illinois responded with another score to take a 31-6 lead in the opening seconds of the fourth quarter. Brown found the endzone from five yards for his second score of the day.

The Illini added another score in the fourth quarter and took the contest 38-6.

The Illini were led by running back Chase Brown with 151 yards rushing and two touchdowns. Quarterback Tommy Devito added 192 yards passing going 27-of-37 with two touchdowns.

RECAP



Box Score (Final) The Automated ScoreBook Tulsa vs Wyoming Cowboys (Sep 03, 2022 at Laramie, Wyoming)

Score by Quarters	1	2	3	4	Total
Tulsa	3	17	7	7	37
Wyoming Cowboys	10	7	7	10	40

Qtr	Time	Scoring play
1st	14:23	WYO - Gibbs, Easton 0 yd FUMB: FUMB: (Hoyland, John kick), 225 0:37
	09:02	GOLDEN - Long, Zack 32 yd field goal, 13-62 5:21
	00:54	WYO - Hoyland, John 25 yd field goal, 13-67 8:08
2nd	08:27	GOLDEN - Anderson, Steven 1 yd run (Long, Zack kick), 11-77 4:47
	02:48	GOLDEN - Long, Zack 27 yd field goal, 10-86 3:56
	00:57	WYO - Pelissier, Will 48 yd pass from (Hoyland, John kick), 6-75 1:51
	00:08	GOLDEN - Jones, Malachai 5 yd pass from (Long, Zack kick), 5-75 0:49
3rd	12:12	WYO - Marquez, Ryan 9 yd PUNT: PUNT: (Hoyland, John kick), 3-3 1:00
	08:12	GOLDEN - Santana, JuanCar 41 yd pass from (Long, Zack kick), 9-75 4:00
4th	14:54	GOLDEN - Stokes, Keylon 19 yd pass from (Long, Zack kick), 8-55 3:17
	10:53	WYO - Hoyland, John 55 yd field goal, 8-37 4:01
	06:19	WYO - Cobbs, Joshua 51 yd pass from (Hoyland, John kick), 3-69 1:27
1st	00:00	GOLDEN - Long, Zack 25 yd field goal, 5-18 0:00
	00:00	WYO - Hoyland, John 25 yd field goal, 6-19 0:00
2nd	00:00	WYO - Hoyland, John 30 yd field goal, 6-12 0:00

ı		GOLDEN	WYO
	FIRST DOWNS	25	17
ı	RUSHES-YARDS (NET)	32-61	37-143
	PASSING YDS (NET)	460	256
١	Passes Att-Comp-Int	52-30-0	30-20-0
	TOTAL OFFENSE PLAYS-YARDS	84-521	67-399
	Fumble Returns-Yards	0-0	0-0
	Punt Returns-Yards	0-14	0-18
	Kickoff Returns-Yards	1-21	1-30
	Interception Returns-Yards	0-0	0-0
	Punts (Number-Avg)	4-38.2	5-47.8
	Fumbles-Lost	2-2	1-1
	Penalties-Yards	7-65	6-56
	Possession Time	30:45	29:15
	Third-Down Conversions	9 of 19	5 of 15
	Fourth-Down Conversions	0 of 0	0 of 0
	Red-Zone Scores-Chances	6-6	3-4
	Sacks By: Number-Yards	0-0	4-0

RUSHING: Tulsa-Anderson, Steven 10-40; Ford, Jordan 7-26; Gary, Tahj 3-6; Jackson, Bill 2-4; TEAM 1-minus 3; Brin,Davis 9-minus 12. Wyoming Cowboys-Peasley, Andrew 10-45; Swen, Titus 11-40; McNeely, Dawaii 6-26; Pelissier, Will 2-19; James, D.Q. 2-9; Braasch, Joseph 4-8; TEAM 2-minus 4.

PASSING: Tulsa-Brin, Davis 30-52-0-460. Wyoming Cowboys-Peasley, Andrew 20-30-0-256

RECEIVING: Tulsa-Stokes, Keylon 11-169; Santana, JuanCar 7-102; Jones, Malachai 6-103; Epps, Isaiah 4-79; Tryon,Bayne 1-7; Ford,Jordan 1-0. Wyoming Cowboys-Cobbs, Joshua 5-77; Christensen, Pa 4-Pelissier, Will 3-67; James, D.Q. 2-34; Wieland, Wyatt 2-20; Braasch, Joseph 2-10; Swen, Titus 1-2;

INTERCEPTIONS: Tulsa-None. Wyoming Cowboys-None.

FUMBLES: Tulsa-Stokes, Keylon 1-1; Brin, Davis 1-1. Wyoming Cowboys-Swen, Titus 1-1.

Tulsa (0-1) vs. Wyoming Cowboys (1-1) Date: Sep 03, 2022 • Site: Laramie, Wyoming • Stadium: Jonah Field at War M

Kickoff time: 1:35pm • End of Game: 5:39pm • Total elapsed time: 04:03 Officials: Referee: Noli,Jon; Umpire: Tucker,Rod; Linesman: Wright,Tony; Line judge: Kinner,Joh; Back judge: Baldwin,Dave; Field judge: Barnes,Brendon;

Temperature: 84 • Wind: • Weather: Sunny

RECAP: The Wyoming Cowboys excelled in all three phases of Saturday's home opener against the Tulsa Golden Hurricane. Wyoming scored a defensive touchdown, blocked a punt for a touchdown and scored two offensive touchdowns plus place-kicker John Hoyland made a career long 55-yard field goal and tied a career high with four made field goals, including the game winner in the second overtime as Wyoming captued a 40-37 double ovetime thriller.

Offensively, Cowboy quarterback Andrew Peasley had an outstanding day, completing 20 of 30 passes (66.7 percent) for 256 yards, two TD passes and no interceptions. Peasley also led Wyoming in rushing with 45 yards and accounted for 301 yards of total offense. He threw a touchdown pass of 48 yards to wide receiver Will Pelissier in the second quarter to give Wyoming a 17-13 lead, and he threw a 51-yard TD to wideout Joshua Cobbs in the fourth quarter to tie the game at 34-34 and force overtime. Cobbs set a new career high in receiving yards with 77 yards on five catches. Pelissier set career highs in both receptions (3) and receiving yards (67). Fullback/tight end Parker Christensen added four catches for 45 yards, which were both career highs for him. Eight different Cowboys caught passes from Peasley on the day. UW running back Titus Swen added 40 yards rushing on Saturday. The Pokes used four different running backs in the game as Dawaiian McNeely, D.Q. James and Joey Braasch all joined Swen in carrying the ball.

Wyoming's defense got the Cowboys off to a fast start as the game began with a big play by defensive tackle Jordan Bertagnole and safety Miles Williams. The two Cowboys put pressure on Tulsa quarterback Davis Brin on the second play of the game at the Tulsa 28-yard line. Bertagnole punched the ball out of Brin's hands and the ball bounded into the end zone and was recovered by Cowboy linebacker Easton Gibbs for a touchdown. Placekicker John Hoyland added the extra point and Wyoming had a 7-0 lead only 37 seconds into the game. Gibbs would lead the Pokes in tackles on the day with eight. His running mate at linebacker, Shae Suiaunoa was credited with seven tackles and had a huge sack in the second overtime. Nickel back Keonte Glinton recorded six tackles, one fumble recovery and three pass breakups, including a critical pass breakup on Tulsa's final possession in the second overtime to force the Golden Hurricane into a field-goal attempt that was unsuccessful and gave Wyoming it's 40-37 victory.

Saturday's game marked the first time since a Sept. 30, 2017, Wyoming home win over Texas State (45-10) that Wyoming scored a touchdown on offense, defense and special teams. Wyoming's special teams' touchdown came in the third quarter when Cowboy wide receiver Ryan Marguez blocked a Tulsa punt and then picked up the blocked punt and returned it nine yards for a TD.

SEASON IN NORTHERN COLORADO RECAP



Box Score (Final) The Automated ScoreBook Northern Colo. vs Wyoming Cowboys (Sep 10, 2022 at Laramie, Wyoming)

Score by Quarters	1	2	3	4	Total
Northern Colo.	0	0	3	7	10
Wyoming Cowboys	3	6	7	17	33

ı	Qtr	Time	Scoring play
ı	1st	04:27	WYO - Hoyland, John 23 yd field goal, 11-56 6:24
ı	2nd	13:42	WYO - Hoyland, John 41 yd field goal, 11-27 4:29
١		05:08	WYO - Hoyland, John 39 yd field goal, 9-25 3:05
1	3rd	07:54	BEARS - Green, Hunter 32 yd field goal, 12-45 4:49
ı		04:45	WYO - Swen, Titus 6 yd run (Hoyland, John kick), 10-75 3:09
ı	4th	14:48	BEARS - Sirmon, Jacob 6 yd pass from (Green, Hunter kick), 5-9 2:00
ı		06:50	WYO - Hoyland, John 35 yd field goal, 9-32 4:09
4		03:45	WYO - Swen, Titus 22 yd run (Hoyland, John kick), 1-22 0:06
		01:56	WYO - Swen Titus 1 vd run (Hoyland John kick) 2-3 0:38

	BEARS	WYO
FIRST DOWNS	9	18
RUSHES-YARDS (NET)	24-15	47-149
PASSING YDS (NET)	132	144
Passes Att-Comp-Int	36-16-2	30-19-0
TOTAL OFFENSE PLAYS-YARDS	60-147	77-293
Fumble Returns-Yards	0-0	0-0
Punt Returns-Yards	0-20	0-0
Kickoff Returns-Yards	6-86	1-20
Interception Returns-Yards	0-0	2-18
Punts (Number-Avg)	6-40.8	4-48.5
Fumbles-Lost	3-1	2-0
Penalties-Yards	7-52	7-57
Possession Time	23:39	36:21
Third-Down Conversions	4 of 16	8 of 18
Fourth-Down Conversions	1 of 3	1 of 2
Red-Zone Scores-Chances	2-2	4-4
Sacks By: Number-Yards	2-0	5-0

RUSHING: Northern Colo.-Dotson, Elijah 12-32; Gallup, Kurt 1-9; Robertson, Jacqu 2-6; McCaffrey, Dylan 2-minus 7; Sirmon, Jacob 7-minus 25. Wyoming Cowboys-Swen, Titus 15-76; McNeely, Dawaiia 14-48; Braasch, Joseph 9-38; James, D.Q. 3-12; TEAM 2-minus 1; Peasley, Andrew 3-minus 12; Stewart, Clayto 1-minus 12.

PASSING: Northern Colo.-Sirmon, Jacob 12-27-1-91; McCaffrey, Dylan 3-8-1-35; Graham, Trevis 1-1-0-6. Wyoming Cowboys-Peasley, Andrew 19-30-0-144.

RECEIVING: Northern Colo.-Dotson,Elijah 5-31; Pell,Alec 3-21; Arrington,Ty 2-32; Woods,Kassidy 2-25; Ford,Noah 2-9; Graham,Trevis 1-8; Sirmon,Jacob 1-6. Wyoming Cowboys-Wieland, Wyatt 5-53; Cobbs, Joshua 5-44; Christensen, P. 5-31; James, D.Q. 2-8; Swen, Titus 1-4; Brown, Alex 1-4.

INTERCEPTIONS: Northern Colo.-None. Wyoming Cowboys-Suiaunoa, Shae 1-18; Stone, Cameron 1-0.

FUMBLES: Northern Colo.-Sirmon, Jacob 1-0; Afari, David 1-0; Robertson, Jacqu 1-1. Wyoming Cowboys-Peasley, Andrew 1-0; Cobbs, Joshua 1-0.

Northern Colo. (0-2) vs. Wyoming Cowboys (2-1) Date: Sep 10, 2022 • Site: Laramie, Wyoming • Stadium: Jonah Field at War M Attendance: 22863

Kickoff time: 2:02pm • End of Game: 5:24pm • Total elapsed time: 03:21 Officials: Referee: Cuttone,Mike; Umpire: Malepeai,Ian; Linesman: Downum,Greg; Line judge: Owens,Carlos; Back judge: Aaronian,Michae; Field judge: Castleberry,Tre; Side judge: Corona,Richard; Temperature: 0 • Wind: • Weather: Sunny

REVIEW

RECAP: For the second straight week, all three phases of the Wyoming Cowboy Football team played critical roles in capturing a home victory. Wyoming was fueled by three turnovers from its defense that also held Northern Colorado to 147 yards of total offense, including only 15 rushing yards. The Wyoming special teams were led by place-kicker John Hoyland, who made four field goals for the second consecutive week to tie a career high, and the Cowboy offense featured an extremely balanced attack, rushing for 149 yards and passing for 144 for a total of 293 yards of total offense. In the end, the Cowboys recorded a 33-10 win to improve to 2-1 on the season. Northern Colorado fell to 0-2.

Wyoming's outstanding defense was led by linebacker Easton Gibbs, who totalled nine tackles, 2.0 tackles for loss, 1.0 sack and two quarterback hurries. His running mate at linebacker, Shae Suiaunoa, tallied a career high eight tackles, 1.0 sack, 1.0 tackle for loss, one quarterback hurry and the first pass interception of his career. Safety Wyett Ekeler added five tackles and a fumble recovery. Ekeler's fumble recovery was caused by his fellow safety Miles Williams, who also addeds three tackles. Defensive end Oluwaseyi Omotosho had a career high 3.0 sacks and forced one fumble. Omotosho is, the first Cowboy to record 3.0 sacks in a single game since former Cowboy linebacker and current Jacksonville Jaguar Chad Muma had 3.0 sacks against UNLV in 2020. Cornerback Cam Stone intercepted the first pass of his career to go with a pass breakup and one quarterback hurry.

On offense, junior running back Titus Swen rushed for 76 yards on 15 carries and scored a career high three rushing touchdowns. He was joined by running backs Dawaiian McNeely, with 48 rushing yards, and Joey Braasch, with 38. Cowboy quarterback Andrew Peasley completed 63.3 percent of his passes (19 of 30) for his second straight game completing over 60 percent of his pass attempts. Peasley threw for 144 yards and once again spread the ball around to eight different receivers. One of those receivers, Wyatt. Wieland, caught a career high five passes for a career best 53 yards. Wide receiver Joshua Cobbs and fullback/tight end Parker Christensen each added five catches for 44 and 31 yards, respectively.

On special teams, place-kicker Hoyland was not only a perfect 4 for 4 in field goals on the day, but he also was a perfect 3 for 3 in PATs and scored a total of 15 of Wyoming's 33 points. Cowboy punter Clayton Stewart averaged an amazing 48.5 yards per punt on four punts.


"This game didn't turn out the way I thought it would, but I was glad we got some separation at the end," said Wyoming head coach Craig Bohl at his postgame press conference. "There were some really good things we did. I thought our defensive guys did really well. We got good pressure on the quarterback.

"There was some resolve (among our guys), and there's things to improve. John Hoyland continues to be money, and we are excited about that.

"I'm glad we were able to pull away in the end. What you have (against an FCS opponent) is an opportunity for (their) players to show they belong on a different stage. You're going to get max effort, and we told our guys that. We anticipated that today and certainly got that (from Northern Colorado).

I know they talk about having a prolific passing game (at UNC), which I think they do, but we were able to make them one dimensional. If you can shut the run down, then you have so many more tools in your toolbox. That was going to be critical for us. They were constantly behind the sticks and then our defensive linemen were able to pin their ears back and get some pressure. I don't know how many times we hit the quarterback, but it was countless times."

AIR FORCE RECAP



Box Score (Final) The Automated ScoreBook Air Force vs Wyoming Cowboys (Sep 16, 2022 at Laramie, Wyoming)

Score by Quarters	1	2	3	4	Total
Air Force	0	0	7	7	14
Wyoming Cowboys	3	7	0	7	17

Scoring play
WYO - Hoyland, John 20 yd field goal, 15-73 7:32
WYO - Welch, Treyton 14 yd pass from (Hoyland, John kick), 3-42 1:25
FALCONS - Cormier, David 9 yd pass from (Dapore, Matthew kick), 13-75 7:15
FALCONS - Harris, Cade 41 yd pass from (Dapore, Matthew kick), 8-80 3:55
WYO - Swen, Titus 5 yd run (Hoyland, John kick), 8-75 3:52

	FALCONS	WYO
FIRST DOWNS	14	18
RUSHES-YARDS (NET)	40-171	35-180
PASSING YDS (NET)	101	162
Passes Att-Comp-Int	14-7-0	23-18-1
TOTAL OFFENSE PLAYS-YARDS	54-272	58-342
Fumble Returns-Yards	0-0	0-0
Punt Returns-Yards	0-0	0-0
Kickoff Returns-Yards	0-0	0-0
Interception Returns-Yards	1-15	0-0
Punts (Number-Avg)	5-42.8	4-51.5
Fumbles-Lost	0-0	0-0
Penalties-Yards	0-0	3-20
Possession Time	29:26	30:34
Third-Down Conversions	6 of 13	6 of 11
Fourth-Down Conversions	1 of 1	0 of 0
Red-Zone Scores-Chances	1-1	3-3
Sacks By: Number-Yards	0-0	1-0

RUSHING: Air Force-Eldridge III, Jo 13-104; Roberts, Brad 16-54; Daniels, Haaziq 9-6; Fattah, Omar 1-4; Jefferson,Ben 1-3. Wyoming Cowboys-Swen, Titus 19-102; McNeely,Dawaiia 7-42; Peasley, Andrew 5-36; Marquez, Ryan 1-6; Pelissier, Will 1-1; TEAM 2-minus 7.

PASSING: Air Force-Daniels, Haaziq 7-14-0-101. Wyoming Cowboys-Peasley, Andrew 18-23-1-162.

RECEIVING: Air Force-Patterson,Kyle 3-32; Harris,Cade 2-45; Terry,Amari 1-15; Cormier,David 1-9. Wyoming Cowboys-Cobbs, Joshua 6-45; Pelissier, Will 3-21; Wieland, Wyatt 2-33; Christensen, P. 2-30; Swen, Titus 2-8; Welch, Treyton 1-14; Marquez, Ryan 1-6; Brown, Alex 1-5.

INTERCEPTIONS: Air Force-Taylor, Trey 1-15. Wyoming Cowboys-None.

FUMBLES: Air Force-None. Wyoming Cowboys-None.

Air Force (2-1,0-1) vs. Wyoming Cowboys (3-1,1-0)
Date: Sep 16, 2022 • Site: Laramie, Wyoming • Stadium: Jonah Field at War M
Attendance: 18277

Kickoff time: 6:02pm • End of Game: 8:49pm • Total elapsed time: 02:47 Officials: Referee: Vandervelde,Mic; Umpire: Richeson,Robert; Linesman: Braun,John; Line judge: Deckard,Darren; Back judge: Ernest,Brian; Field judge: Asel,Robert; Side judge: Carson,Fulton; Temperature: 0 • Wind: • Weather: Cloudy

REVIEW

RECAP: From their first possession of Friday night's game, the Wyoming Cowboys showed they were determined to play their best football of the season and they did just that, winning their third straight game by capturing a 17-14 win over the previously unbeaten Air Force Falcons.

The Cowboy offense out gained the Falcons on both the ground and through the air on Friday night. Wyoming accounted for 180 rushing yards to Air Force's 171. The Cowboys threw for 162 yards to Air Force's 101. Wyoming also converted 6 of 11 third-down attempts and won the all-important time of possession battle when playing the Falcons, holding the ball for 30 minutes and 34 seconds to Air Force's 29 minutes and 26 seconds.

Facing an Air Force rushing attack that entered the game ranked No. 1 in the nation, averaging 508.5 yards per game, the Cowboy defense held the Falcons to 171 rushing yards -- 337.5 yards under their average.

There were plenty of individual accolades to pass around for the Pokes. Middle linebacker and defensive captain Easton Gibbs did not start the game after suffering with flu-like symptoms Thursday night and into Friday. Although he didn't start the game, he came in early in the first quarter and ended the day with six tackles and 1.0 tackle for a loss. His fellow defensive captain, nose tackle Cole Godbout, led all players in the game with nine tackles, had 1.0 tackle for loss and two quarterback hurries. Redshirt freshman defensive end Braden Siders had the best game of his young career with six tackles, and defensive tackle Jordan Bertagnole also made six tackles. Redshirt freshman linebacker Read Sunn, who started in place of Gibbs, contributed four tackles against the Falcons.

Cowboy running back Titus Swen recorded his first 100yard rushing game of the season and the fourth of his career with 102 rushing yards. Swen scored the winning touchdown with 6:06 remaining in the game on a five-yard run where he would not be stopped -- forcing his way into the end zone with the help of his teammates who pushed the Air Force defense back over the goal line. Swen also had a huge run on Wyoming's final possession of the game. Facing a third and 13 at the Wyoming 29-yard line, Swen cut back to his right and out ran the Air Force defense for a 17-yard gain and a first down. That play and a play later in the drive when his running back mate, Dawaiian McNeely, gained three yards on a third and two at the Air Force 46 enabled the Wyoming offense to run out the final 4 minutes and 47 seconds of the game and prevented Air Force from getting the ball back.

Quarterback Andrew Peasley played another exceptional game for the Cowboys. He completed 18 of 23 passes for a 78.3 completion percentage, 162 yards, one touchdown pass and one interception. It marked the third consecutive game this season that Peasley completed over 60 percent of his passes. He completed 20 of 30 passes (66.7 percent) in a win over Tulsa and 19 of 30 passes (63.3 percent) against Northern Colorado in a home victory. It marks the first time a Cowboy quarterback has completed over 60 percent of his passes in three consecutive games since Cameron Coffman accomplished that in 2015 against Washington State, New Mexico and Appalachian State.

The Wyoming Cowboys played a near perfect first half. Wyoming's defense held Air Force to only 87 yards of total offense and only 47 rushing yards, while the Cowboy offense generated 183 total yards in the first half, including 111 rushing yards and 72 passing yards.





Box Score (Final) The Automated ScoreBook Wyoming Cowboys vs BYU (Sep 24, 2022 at Provo, Utah)

Score by Quarters	1	2	3	4	Total
Wyoming Cowboys	3	7	0	14	24
BYU	7	7	14	10	38

ı			Scoring play
ı	1st	09:59	WYO - Hoyland, John 28 yd field goal, 10-57 3:55
ı		02:50	COUGARS - Brooks, Christop 6 yd run (Oldroyd, Jacob kick), 4-91 1:35
ı	2nd	13:03	WYO - Wieland, Wyatt 4 yd run (Hoyland, John kick), 10-75 4:47
١		00:04	COUGARS - Cosper, Brayden 3 yd pass from (Oldroyd, Jacob kick), 13-76 3
1	3rd	07:51	COUGARS - Epps, Kody 3 yd pass from (Oldroyd, Jacob kick), 9-83 5:07
ı		01:13	COUGARS - Hill, Keanu 9 yd pass from (Oldroyd, Jacob kick), 9-67 4:24
ı	4th	14:54	WYO - Welch, Treyton 19 yd pass from (Hoyland, John kick), 4-50 1:19
ı		05:31	COUGARS - Hill, Keanu 68 yd pass from (Oldroyd, Jacob kick), 3-72 1:36
		03:15	WYO - Cobbs, Joshua 4 yd pass from (Hoyland, John kick), 6-75 2:16
		01:24	COUGARS - Smith Justen 25 vd field goal, 5-67 1:51

	WYO	COUGARS
FIRST DOWNS	22	19
RUSHES-YARDS (NET)	34-124	30-188
PASSING YDS (NET)	154	337
Passes Att-Comp-Int	27-14-0	33-26-0
TOTAL OFFENSE PLAYS-YARDS	61-278	63-525
Fumble Returns-Yards	0-0	0-0
Punt Returns-Yards	0-0	0-30
Kickoff Returns-Yards	2-66	1-19
Interception Returns-Yards	0-0	0-0
Punts (Number-Avg)	6-44.5	4-46.8
Fumbles-Lost	1-0	1-0
Penalties-Yards	2-20	11-109
Possession Time	29:37	30:23
Third-Down Conversions	3 of 11	7 of 13
Fourth-Down Conversions	0 of 1	0 of 1
Red-Zone Scores-Chances	4-4	5-5
Sacks By: Number-Yards	1-0	2-0

RUSHING: Wyoming Cowboys-Swen, Titus 20-78; McNeely,Dawaiia 5-33; Peasley, Andrew 5-9; Wieland, Wyatt 3-6; Marquez, Ryan 1-minus 2. BYU-Davis,Miles 13-131; Hall,Jaren 8-17; Katoa,Lopini 5-17; Nacua,Puka 1-14; Brooks,Christop 2-10; TEAM 1-minus 1.

PASSING: Wyoming Cowboys-Peasley, Andrew 14-27-0-154, BYU-Hall, Jaren 26-32-0-337; TEAM 0-1-0-0,

RECEIVING: Wyoming Cowboys-Cobbs, Joshua 4-64; Swen, Titus 4-25; Wieland, Wyatt 2-27; Welch, Treyton 2-23; Pelissier, Will 1-8; Christensen, P. 1-7. BYU-Hill,Keanu 5-160; Cosper,Brayden 4-58; Davis,Miles 4-21; Epps,Kody 4-13; Nacua,Puka 3-26; Katoa,Lopini 3-15; Rex,Isaac 2-42; Wake,Masen

INTERCEPTIONS: Wyoming Cowboys-None. BYU-None.

FUMBLES: Wyoming Cowboys-Wieland, Wyatt 1-0. BYU-Davis, Miles 1-0.

Wyoming Cowboys (3-2,1-0) vs. BYU (3-1)
Date: Sep 24, 2022 • Site: Provo, Utah • Stadium: LaVell Edwards

Attendance: 60092

Kickoff time: 8:25pm • End of Game: 11:58pm • Total elapsed time: 03:33 Officials: Referee: Boitmann, Kevin; Umpire: Martin, Apollo; Linesman: Carmouche, Eric;

Line judge: Young,David; Back judge: Wetzel,Joel; Field judge: Vinzant,Ed; Side judge: Heiman,Steve;

Temperature: 67 • Wind: SW 4mph • Weather: Sunny

RECAP: The Cowboys (3-2 overall) dropped a 38-24 decision at longtime rival No. 19 BYU on Saturday evening in Lavelle Edwards Stadium in Provo, Utah in the first meeting between the schools since the 2016 season. The Pokes led in the second quarter, but a score until a late first half score by the Cougars propelled BYU to the victory.

"We had had a competitive first half and to beat BYU on the road we need to be able to stay on the field," UW head coach Craig Bohl said. Defensively we need to play and go after contested balls. We need to tackle better, and some of that has to do with BYU's ability. This is a hostile environment and is a tough place to play. We will hang together as a football team and get ready for San Jose State in War Memorial Stadium next week."

The Pokes were held to 278 yards of total offense in the game with the Cougar offense adding 525 yards for the game. BYU did their damage through the air with 337 passing yards and only 188 yards on the ground. The Pokes rushed for 124 yards and passed for 154 yards. BYU recorded

Wyoming was led by running back Titus Swen with 78 yards on 20 carries. Wide receiver Wyatt Wieland grabbed two catches for 27 yards and had three rushes with one touchdown. Quarterback Andrew Peasley was 14-of-27 passing for 154 yards tying a career best with two touchdown passes. Wide receiver Josh Cobbs added four catches for 64 yards. and a touchdown. Tight end Treyton Welch also added a touchdown in the contest.

The Cowboy defense was paced by safety Issac White with a season-high seven tackles. Defensive tackles Jordan Bertagnole added seven tackles as well coming one shy of his career high of eight. Cole Godbout also added seven tackles and had 2.5 tackles for loss and is one more tackle from loss to moving into the top-10 in UW history.

The Cougars were led by Hall with 337 yards passing going 26-of-32 with four touchdowns. Running back Miles Davis rushed for 131 yards on the night with Hill Grabbing five catches for 160 yards and two touchdowns. Defensive back Micah Harper added six tackles to lead the Cougars.

SEASON IN SAN JOSE STATE RECAP



Box Score (Final) The Automated ScoreBook San Jose St. vs Wyoming Cowboys (Oct 01, 2022 at Laramie, Wyoming)

Score by Quarters	1	2	3	4	Total
San Jose St.	2	17	7	7	33
Wyoming Cowboys	3	7	6	0	16

Qtr	Time	Scoring play
1st	11:41	WYO - Hoyland, John 42 yd field goal, 7-37 2:03
	07:45	SPARTANS - TEAM safety
2nd	11:34	SPARTANS - Schive, Taren 40 yd field goal, 9-57 3:52
	06:39	SPARTANS - Loving-Black, Sk 8 yd pass from TEAM (Schive, Taren kick), 4-60 1:26
	05:11	WYO - Wieland, Wyatt 38 yd pass from (Hoyland, John kick), 4-49 1:22
	00:16	SPARTANS - Cordeiro, Chevan 1 yd run (Schive, Taren kick), 10-75 4:55
3rd	13:43	SPARTANS - Robinson, Kairee 1 yd run (Schive, Taren kick), 2-27 0:35
	08:02	WYO - Christensen, P. 13 yd pass from (McNeely, Dawaiia kick failed), 4-80 1:40
4th	06:12	SPARTANS - Cordeiro Chevan 18 vd run (Schive Taren kick) 10-80 5:53

	SPARTANS	WYO
FIRST DOWNS	25	10
RUSHES-YARDS (NET)	39-142	31-143
PASSING YDS (NET)	314	110
Passes Att-Comp-Int	37-21-0	22-8-1
TOTAL OFFENSE PLAYS-YARDS	76-456	53-253
Fumble Returns-Yards	0-0	0-0
Punt Returns-Yards	0-5	0-0
Kickoff Returns-Yards	2-49	2-32
Interception Returns-Yards	1-0	0-0
Punts (Number-Avg)	5-41.2	6-51.8
Fumbles-Lost	1-0	0-0
Penalties-Yards	5-40	5-53
Possession Time	36:52	23:08
Third-Down Conversions	6 of 15	5 of 14
Fourth-Down Conversions	1 of 1	1 of 2
Red-Zone Scores-Chances	5-7	1-1
Sacks By: Number-Yards	2-0	2-0

RUSHING: San Jose St.-Robinson, Kairee 20-102; Cordeiro, Chevan 11-24; Sims, Kenyon 4-16; Eget, Walker 1-1; Garrett, Shamar 3-minus 1. Wyoming Cowboys-Peasley, Andrew 7-74; Swen, Titus 17-61; McNeely, Dawaiia 4-5; James, D.Q. 2-3; Clemons, Jayden 1-0.

PASSING: San Jose St.-Cordeiro, Chevan 21-37-0-314. Wyoming Cowboys-Peasley, Andrew 6-20-1-85; Clemons, Jayden 2-2-0-25.

RECEIVING: San Jose St.-Cooks, Elijah 8-177; Ross, Charles 6-66; Lockhart, Justin 2-27; Mazotti, Dominic 2-15; Braddock, Jermai 1-16; Loving-Black, Sk 1-8; Robinson, Kairee 1-5. Wyoming Cowboys-Wieland, Wyatt 2-44; Welch, Treyton 2-25; Christensen, P. 2-16; Cobbs, Joshua 1-25; Marcotte, Jacks 1-0.

INTERCEPTIONS: San Jose St.-Hall, Cade 1-0. Wyoming Cowboys-None.

FUMBLES: San Jose St.-Cordeiro, Chevan 1-0. Wyoming Cowboys-None.

San Jose St. (3-1,1-0) vs. Wyoming Cowboys (3-3,1-1) Date: Oct 01, 2022 • Site: Laramie, Wyoming • Stadium: Jonah Field at War M Attendance: 17765

Kickoff time: 5:31pm • End of Game: 9:16pm • Total elapsed time: 03:44 Officials: Referee: Davis,Timothy; Umpire: Orsot,Rico; Linesman: Powell,Henriett; Line judge: Hoslett,Steve; Back judge: Lewis,Robert; Field judge: McNally,Eric; Side judge: Claiborne,Keith;

Temperature: 0 • Wind: • Weather: Rain

REVIEW

RECAP: The Wyoming Cowboys entered Saturday night's home game versus San Jose State riding a three-game home winning streak, but that came to an end with a 33-16 loss at the hands of the Spartans. The loss evens Wyoming's record at 3-3 overall and 1-1 in the Mountain West Conference. San Jose State improved to 3-1 overall and 1-0 in the Mountain West.

Wyoming took an early lead when the Cowboy defense forced San Jose State into a three-and-out on its first series and the Cowboys took over at their own 39-yard line following a Spartan punt. Wyoming starting quarterback Andrew Peasley was forced out for a couple plays on the first series after taking a hard hit on his first play of the game. Back-up quarterback Jayden Clemons came in and completed a 25-yard pass to wide receiver Joshua Cobbs on a third-and-three, moving the ball down to the San Jose State 29-yard line. After a five-yard run by Swen that took the ball to the 24, place-kicker John Hoyland came in and kicked a 42-yard field goal to give the Pokes a 3-0 lead.

It marked the fifth straight game that Wyoming scored on its first offensive possession of a game.

But the Cowboy offense was challenged throughout the night by a talented San Jose State defense that held the Pokes to 253 yards of total offense (143 rushing and 110 passing), while the Spartan offense was able to generate 456 yards of total offense (142 rushing and 314 passing).

Peasley accounted for 159 yards of total offense (74 rushing and 85 passing) for the Cowboys and threw two touchdown passes of 38 yards to wide receiver Wyatt Wieland and 13 yards to tight end Parker Christensen. Running back Titus Swen added 61 rushing yards. On defense, linebacker Easton Gibbs made 11 tackles for his eighth career doublefigure tackle game. Nickel back Keonte Glinton had a career high nine tackles, and safety Wyett Ekeler added a career high seven tackles. The Pokes were able to create pressure on San Jose State quarterback Chevan Cordeiro, with 10 hurries and 2.0 sacks, but in the end it wasn't enough.

"I think that's an excellent San Jose State team," said Wyoming head coach Craig Bohl in his postgame press conference. "There are certainly things we could have done better tonight. We could have coached better. The players could have played better.

"I was concerned coming into this game. We had a lot of guys that were banged up. Their defensive front, they were much more impressive than on tape. There's a bunch of NFL guys on that front four.

"We had a hard time with some contested balls and that seems to be a broken record. Typically, where we were able to get some movement up front with our offensive line, we got taken to the woodshed.

"It's a disappointing loss, but that's a good football team (San Jose State).

"We got beat on offense. We got beat on defense. We came out ahead in the kicking game, but that's not enough to beat a good football team. It was a rough night. As a coach, I have to encourage these guys to stay in the fight. I don't think there's going to be a quit in them. But we've got to bounce back. There's a lot to play for. We have to get ready for New Mexico on the road."



The Automated ScoreBook Wyoming Cowboys vs New Mexico (Oct 08, 2022 at Albuquerque, New Mex)

Score by Quarters	1	2	3	4	Total
Wyoming Cowboys	0	7	10	10	27
New Mexico	14	0	0	0	14

Qtr	Time	Scoring play
1st	07:52	LOBOS - Kendrick, Miles 2 yd run (Steinkamp, Georg kick), 16-75 7:08
	03:17	LOBOS - Holaday, Justin 8 yd run (Steinkamp, Georg kick), 6-67 3:07
2nd	10:08	WYO - Welch, Treyton 47 yd pass from (Hoyland, John kick), 7-82 2:07
3rd	11:32	WYO - Welch, Treyton 29 yd pass from (Hoyland, John kick), 8-75 3:28
	06:09	WYO - Hoyland, John 27 yd field goal, 4-3 1:18
4th	08:42	WYO - Hoyland, John 19 yd field goal, 8-74 3:34
	01:09	WYO - Stone Cameron 38 vd INT: INT: (Hoyland John kick) 6-26 1:4:

	WYO	LOBOS
FIRST DOWNS	14	19
RUSHES-YARDS (NET)	39-130	48-197
PASSING YDS (NET)	174	122
Passes Att-Comp-Int	21-10-0	23-12-2
TOTAL OFFENSE PLAYS-YARDS	60-304	71-319
Fumble Returns-Yards	0-0	0-0
Punt Returns-Yards	0-0	0-45
Kickoff Returns-Yards	2-33	3-71
Interception Returns-Yards	2-38	0-0
Punts (Number-Avg)	8-44.1	7-42.6
Fumbles-Lost	2-0	2-1
Penalties-Yards	2-15	8-70
Possession Time	28:49	31:11
Third-Down Conversions	6 of 16	2 of 13
Fourth-Down Conversions	0 of 0	1 of 1
Red-Zone Scores-Chances	2-2	2-3
Sacks By: Number-Yards	5-0	1-0

RUSHING: Wyoming Cowboys-McNeely, Dawaiia 12-62; Swen, Titus 16-50; Braasch, Joseph 3-9; Peasley, Andrew 5-6; Wieland, Wyatt 1-4; James, D.Q. 1-0; TEAM 1-minus 1. New Mexico-Kendrick, Miles 19-72; Jones, Nate 17-66; Holaday, Justin 6-28; Hullaby, Jaden 5-25; Wooden, Bobby 1-6

PASSING: Wyoming Cowboys-Peasley, Andrew 10-21-0-174. New Mexico-Kendrick, Miles 11-17-1-107; Holaday, Justin 1-4-1-15; Hall, Trae 0-1-0-0; TEAM 0-1-0-0.

RECEIVING: Wyoming Cowboys-Welch, Treyton 4-87; Swen, Titus 2-43; Cobbs, Joshua 1-16; Wieland, Wyatt 1-14; Christensen, P. 1-8; O'Brien, Colin 1-6. New Mexico-Erickson, Andrew 2-46, Jourdain, Christ 2-18; Wooden, Bobby 2-16; Jones, Nate 2-6; Sanders, Jah'Mar 2-5

INTERCEPTIONS: Wyoming Cowboys-Stone, Cameron 1-38; Hawkins, Jakore 1-0. New Mexico-None.

FUMBLES: Wyoming Cowboys-McNeely, Dawaiia 1-0; Wieland, Wyatt 1-0. New Mexico-Jones, Nate 1-0;

Wyoming Cowboys (4-3,2-1) vs. New Mexico (2-4,0-3)
Date: Oct 08, 2022 • Site: Albuquerque, New Mex • Stadium: University Stadium

Kickoff time: 5:08pm • End of Game: 8:31pm • Total elapsed time: 03:23 Officials: Referee: Cuttone, Mike; Umpire: Malepeai, Ian; Linesman: Downum, Greg; Line judge: Owens,Carlos; Back judge: Aaronian,Michae; Field judge: Castleberry,Tre; Side judge: Corona,Richard;

Temperature: 61 • Wind: NE 8mph • Weather: Cloudy

REVIE

RECAP: The Wyoming Cowboys (4-3 overall, 2-1 MW) erased an early 14-0 hole in 27-14 win over New Mexico in University Stadium in Albuquerque, N.M. on Saturday evening. It marked the Cowboys third comeback victory of the season with the Cowboy defense holding the Lobos to under 100 yards of offense in the second half.

"It was a huge win for us tonight and it is tough to win here at New Mexico, UW Head coach Craig Bohl said. We overcame adversity tonight. We hunkered down on defense and made some plays on offense, and it is great to win on the road. Our guys have really hung in there after the start, and we started the second half strong and that was a tipping point. We are young and had some untimely things happen, but we came back strong and will fix those. We need the bye week and have played weeks of hard nose football."

The Cowboys recorded 304 yards of total offense on the night passing for 174 yards and rushing for 130 yards. The Lobos recorded 319 yards of total offense with 197 yards on the ground and 122 yards passing. Wyoming forced three turnovers in the contest and held the Lobos to 2-of-13 on third down.

Wyoming was led offensively by quarterback Andrew Peasley as he threw for 174 yards on 10-of-21 passing with two touchdowns. Tight end Treyton Welch had a career day with 87 yards receiving on four catches with a career-high two touchdowns. Running back Dawaiian McNeely rushed for a career-high 62 yards. Running back Titus Swen added 50 yards rushing and 43 yards receiving.

The Wyoming defense was paced by linebacker Easton Gibbs with 13 tackles tying a career best. Nickel Wrook Brown in his first start recorded a career-high 10 tackles. Defensive tackle Gavin Meyer added six tackles along with two sacks in the contest. He also blocked a field goal. Corners Cameron Stone and Jakorey Hawkins added interceptions in the contest.

The Lobos were led by Kendrick offensively with 107 yards passing going 11-of-17. He also rushed for 72 yards in the game. Cody Moon led the Lobo defense with nine tackles on the night.

SEASON IN TTAE STATE RECAP



Box Score (Final) The Automated ScoreBook Utah St. vs Wyoming Cowboys (Oct 22, 2022 at Laramie, Wyoming)

Score by Quarters	1	2	3	4	Total
Utah St.	0	7	7	0	14
Wyoming Cowboys	7	10	3	8	28

Qtr	Time	Scoring play
1st	05:02	WYO - Swen, Titus 30 yd run (Hoyland, John kick), 4-80 1:54
2nd	08:01	WYO - Swen, Titus 5 yd run (Hoyland, John kick), 8-67 3:37
	03:48	AGGIES - Davenport, Bisho 5 yd run (Coles, Connor kick), 5-17 2:05
	00:00	WYO - Hoyland, John 43 yd field goal, 4-50 0:19
3rd	07:09	AGGIES - Tyler Jr., Calvi 31 yd run (Coles, Connor kick), 7-62 3:06
	03:06	WYO - Hoyland, John 51 yd field goal, 10-52 3:56
4th	04:11	WYO - Swen, Titus 6 vd run (Swen, Titus kick), 9-83 4:39

	AGGIES	WYO
FIRST DOWNS	13	28
RUSHES-YARDS (NET)	36-113	50-330
PASSING YDS (NET)	104	199
Passes Att-Comp-Int	26-17-1	26-13-0
TOTAL OFFENSE PLAYS-YARDS	62-217	76-529
Fumble Returns-Yards	0-0	0-0
Punt Returns-Yards	0-0	0-0
Kickoff Returns-Yards	2-57	1-14
Interception Returns-Yards	0-0	12
Punts (Number-Avg)	8-50.6	5-39.4
Fumbles-Lost	0-0	1-1
Penalties-Yards	1-10	5-25
Possession Time	24:51	35:09
Third-Down Conversions	5 of 15	7 of 14
Fourth-Down Conversions	1 of 2	0 of 0
Red-Zone Scores-Chances	1-1	2-2
Sacks By: Number-Yards	2-0	6-0

RUSHING: Utah St.-Tyler Jr., Calvi 15-83; Davenport, Bisho 18-19; Briggs, Robert 2-6; Vaughn, Terrell 1-5. Wyoming Cowboys-Swen, Titus 28-160; James, D.Q. 10-120; Peasley, Andrew 6-29; Pelissier, Will 1-13; Braasch, Joseph 4-9; TEAM 1-minus 1.

PASSING: Utah St.-Davenport, Bisho 17-26-1-104. Wyoming Cowboys-Peasley, Andrew 13-26-0-199.

RECEIVING: Utah St.-Cobbs,Brian 5-45; Vaughn,Terrell 5-21; Tyler Jr.,Calvi 2-15; Sterzer,Josh 1-13; Davis,NyNy 1-10; Rowan,Kyrese 1-2; Davenport,Bisho 1-0; Briggs,Robert 1-minus 2. Wyoming Cowboys-Wieland, Wyatt 6-94; Welch, Treyton 3-39; O'Brien, Colin 1-46; Cobbs, Joshua 1-11; Swen, Titus 1-5; Marcotte, Jacks 1-4.

INTERCEPTIONS: Utah St.-None. Wyoming Cowboys-Ekeler, Wyett 1-minus 2.

FUMBLES: Utah St.-None. Wyoming Cowboys-Wieland, Wyatt 1-1.

Utah St. (3-5,2-2) vs. Wyoming Cowboys (5-3,3-1) Date: Oct 22, 2022 • Site: Laramie, Wyoming • Stadium: Jonah Field at War M Attendance: 21420

Kickoff time: 7:59pm • End of Game: 11:06pm • Total elapsed time: 03:06 Officials: Referee: McNeill,Cal; Umpire: Williams,David; Linesman: Shoup,George; Line judge: Kuntz,Jack; Back judge: Moore,Al; Field judge: Wirfel,Brian;

Side judge: Bessant,Tom; Temperature: 0 • Wind: • Weather: Cloudy

REVIEW

RECAP: The Wyoming Cowboys led from start to finish on Saturday night to win their fifth game of the season in a 28-14 home victory over Utah State on Homecoming. A crowd of 21,420 saw the Cowboys improve to 5-3 overall and 3-1 in the Mountain West to take sole possession of second place in the Mountain Division. Utah State is now 3-5 and 2-2 in the Mountain West.

The Cowboy offense exploded for 529 yards of total offense, which is the most this season for the Pokes and the most since UW totaled 531 yards in a 52-38 win over Kent State in last year's Famous Idaho Potato Bowl. It was the most yards of total offense for the Cowboys in a conference game since tallying 604 yards of total offense against Utah State in 2021 in a 44-17 road win in Logan, Utah.

Defensively, Wyoming held the Aggies to 217 yards of total offense, which was the second lowest offensive output by an opponent this year -- second only to Northern Colorado's 147 total yards.

Wyoming won the Bridger Rifle traveling trophy for the fourth time since the traveling trophy was established in 2013. The Bridger's Battle portion of the series between the Cowboys and Aggies now stands at 5-4 in favor of Utah State. Wyoming has won four of the last six meetings between the two long-time rivals in a series that dates back to 1903. Wyoming is now 48-46-3 in Homecoming games and is 43-27-2 in Homecoming games played in War Memorial Stadium.

The Wyoming offense was fueled by two 100-yard rushers in Titus Swen, who rushed for 160 yards and D.Q. James, who ran for 120. It was Swen's fifth 100-yard rushing game of his career. His only two better games were a 169-yard rushing performance at Utah State a year ago and a 166-yard game against Colorado State in 2021. For James, it was the first 100-yard rushing game of his career. Swen also rushed for a career best three touchdowns on the night, and he added a two-point conversion following UW's final TD for a total of 20 points in the game. He previously scored three rushing TDs against Northern Colorado earlier this season.

Cowboy junior quarterback Andrew Peasley completed 13 of 26 passes for 199 yards. He added 29 rushing yards for 228 yards of total offense. His favorite target on the night was wide receiver Wyatt Wieland, who caught a career high six passes for a career best 94 yards.

On defense, the Cowboys recorded 6.0 sacks and 11.0 tackles for loss led by defensive end DeVonne Harris, who recorded 3.0 sacks and defensive tackle Jordan Bertagnole, who was credited with 1.0 sack and nine tackles. Bertagnole and middle linebacker Easton Gibbs both registered nine tackles to lead Wyoming. Safety Wyett Ekeler intercepted Utah State quarterback Bishop Davenport to create Wyoming's one takeaway on the night. It was the first interception of Ekeler's career. The Cowboys committed only one turnover when Wieland muffed a punt in the second quarter that was recovered by USU's Jamie Nance.



BAWAIH RECAP



Box Score (Final) The Automated ScoreBook Wyoming Cowboys vs Hawaii (Oct 29, 2022 at Honolulu, Hawaii)

Score by Quarters	1	2	3	4	Total
Wyoming Cowboys	0	10	3	14	27
Hawaii	7	3	3	7	20

ı	Haw	<i>ı</i> aii		7	3	3	7	
	Qtr	Time	Scoring pla	y				

UH - Parson, Dedrick 22 yd pass from (Shipley, Matthew kick), 13-67 4:07 UH - Shipley, Matthew 29 yd field goal, 7-19 2:02 WYO - Peasley, Andrew 35 yd run (Hoyland, John kick), 4-75 1:51 WYO - Hoyland, John 34 yd field goal, 6-82 3:35 WYO - Hoyland, John 38 yd field goal, 11-54 7:26 UH - Shipley, Matthew 20 yd field goal, 11-54 7:26

WTO - Hoyland, John So Yu Held gold, 13-76 5:21 UH - Shipley, Matthew 20 yd ffeld goal, 13-76 5:21 WYO - McNeely, Dawaiia 61 yd run (Hoyland, John kick), 4-80 2:03 WYO - Peasley, Andrew 4 yd run (Hoyland, John kick), 9-61 5:08 UH - Bowens, Zion 20 yd pass from (Shipley, Matthew kick), 9-75 2:32

1		WYO	UH
١	FIRST DOWNS	19	22
ı	RUSHES-YARDS (NET)	44-365	29-145
ı	PASSING YDS (NET)	76	205
ı	Passes Att-Comp-Int	15-7-2	46-23-0
ı	TOTAL OFFENSE PLAYS-YARDS	59-441	75-350
ı	Fumble Returns-Yards	0-0	0-0
1	Punt Returns-Yards	0-0	0-17
ı	Kickoff Returns-Yards	0-0	4-78
ı	Interception Returns-Yards	0-0	2-30
ı	Punts (Number-Avg)	4-41.5	5-45.4
ı	Fumbles-Lost	1-0	1-0
ı	Penalties-Yards	6-60	2-20
ı	Possession Time	33:08	26:52
ı	Third-Down Conversions	4 of 11	6 of 17
ı	Fourth-Down Conversions	0 of 0	2 of 3
ı	Red-Zone Scores-Chances	3-3	3-4
ı	Sacks By: Number-Yards	1-0	3-0
ı			

RUSHING: Wyoming Cowboys-James, D.Q. 14-179; McNeely,Dawaiia 4-81; Peasley, Andrew 14-71; Braasch, Joseph 5-18; Swen, Titus 5-14; Pelissier, Will 1-4; TEAM 1-minus 2. Hawaii-Hines,Tylan 11-103; Parson,Dedrick 12-29; Schager,Brayden 4-14; Manning,Ilm 1-0; TEAM 1-minus 1.

PASSING: Wyoming Cowboys-Peasley, Andrew 7-15-2-76. Hawaii-Schager, Brayden 23-45-0-205; Scott, Dior

RECEIVING: Wyoming Cowboys-Cobbs, Joshua 3-50; Welch, Treyton 2-16; Braasch, Joseph 1-8; James, D.Q. 1-2. Hawaii-Bowens, Zion 4-35; Cenacle, Nick 4-22; Parson, Dedrick 3-48; Mokiao-Atimalal 3-34; Hines, Chuuky 3-24; Scott, Dior 2-23; Murray, Jordan 2-10; Hines, Tylan 1-5; Phillips, Caleb 1-4.

INTERCEPTIONS: Wyoming Cowboys-None. Hawaii-Manuma, Peter 2-30.

FUMBLES: Wyoming Cowboys-Peasley, Andrew 1-0. Hawaii-Scott, Dior 1-0.

Wyoming Cowboys (6-3,4-1) vs. Hawaii (2-7,1-3) Date: Oct 29, 2022 • Site: Honolulu, Hawaii • Stadium: Clarence T.C. Ching

Kickoff time: 6:07pm • End of Game: 9:14pm • Total elapsed time: 03:06 Officials: Referee: Davis, Timothy: Umpire: Orsot, Rico: Linesman: Line judge: Hoslett,Steve; Back judge: Lewis,Robert; Field judge: McNally,Eric; Side judge: Claiborne,Keith;

Temperature: 78 • Wind: NE 15mph • Weather: Sunny

REVIEW


RECAP: The Wyoming Cowboys earned their sixth win of the 2022 season on Saturday with a 27-20 road victory over the Hawai'i Rainbow Warriors, and with that sixth win earned bowl eligibility for the sixth time in the past seven seasons.

The Cowboys' victory on Saturday night was fueled by an outstanding rushing attack and a defense that made numerous key plays at critical moments in the game. UW rushed for 365 yards, which was a season high and marked the second consecutive week the Pokes rushed for over 300 yards. UW rushed for 330 against Utah State a week ago. Wyoming added 76 passing yards for 441 yards of total offense, and the Pokes averaged 7.5 yards per play on 59 total offensive plays.

Against Hawai'i, four different Cowboy running backs contributed. Junior starter Titus Swen carried five times for 14 yards before he was forced out of the game at the end of the first quarter due to injury. Redshirt freshman D.Q. James came in to lead UW with a career high 179 rushing yards. It was the second consecutive week that James rushed for over 100 yards. He had 120 a week ago against Utah State. Sophomore Dawaiian McNeely added a career best 81 yards on only four carries, including a 61-yard TD dash in the fourth quarter that gave Wyoming a lead that it would never relinquish. Junior quarterback Andrew Peasley carried 14 times for 71 yards and scored two rushing touchdowns of 35 and four yards, and redshirt freshman Joey Braasch contribued 18 vards on five carries.

The Cowboys were able to break up several pass plays at critical times. Sophomore cornerback Cameron Stone broke up three Hawai'i pass Sophomore safety Wyett Ekeler attempts. added two pass breakups, and redshirt freshman defensive end Braden Siders tipped another pass at the line of scrimmage. Sophomore linebackers Shae Suiaunoa and Easton Gibbs led the Cowboys in tackles with eight and seven tackles, respectively. Ekeler also added seven tackles.

SEASON IN COLORADO STATE RECAP



Box Score (Final) The Automated ScoreBook Wyoming Cowboys vs Colorado St. (Nov 12, 2022 at Fort Collins, Colora)

Score by Quarters	1	2	3	4	Total
Wyoming Cowboys	0	7	0	7	14
Colorado St.	7	3	0	3	13

Qtr	Time	Scoring play
1st	12:48	RAMS - Horton, Tory 72 yd PUNT: PUNT: (Boyle, Michael kick), 3-3 2:1
2nd	14:10	RAMS - Boyle, Michael 40 yd field goal, 14-35 7:32
	00:34	WYO - Clemons, Jayden 14 yd run (Hoyland, John kick), 12-69 6:33
4th	12:55	RAMS - Boyle, Michael 23 yd field goal, 12-74 6:23
	10:47	WYO - Brown, Alex 32 yd pass from (Hoyland, John kick), 2-33 0:35

	WYO	RAMS
FIRST DOWNS	12	18
RUSHES-YARDS (NET)	37-142	33-121
PASSING YDS (NET)	94	251
Passes Att-Comp-Int	15-9-1	26-18-1
TOTAL OFFENSE PLAYS-YARDS	52-236	59-372
Fumble Returns-Yards	0-0	0-0
Punt Returns-Yards	0-1	0-92
Kickoff Returns-Yards	0-0	1-10
Interception Returns-Yards	1-0	1-0
Punts (Number-Avg)	6-48.0	3-47.3
Fumbles-Lost	0-0	1-1
Penalties-Yards	5-40	3-35
Possession Time	29:19	30:41
Third-Down Conversions	5 of 13	6 of 13
Fourth-Down Conversions	0 of 0	1 of 1
Red-Zone Scores-Chances	1-2	2-3
Sacks By: Number-Yards	5-0	2-0

RUSHING: Wyoming Cowboys-Swen, Titus 16-73; Clemons, Jayden 5-32; James, D.Q. 6-24; McNeely,Dawaiia 6-21; Pelissier, Will 1-1; Peasley, Andrew 3-minus 9. Colorado St.-Morrow,Avery 22-104; Millen,Clay 11-17.

PASSING: Wyoming Cowboys-Clemons, Jayden 7-11-0-90; Peasley, Andrew 2-4-1-4. Colorado St.-Millen,Clay 18-26-1-251.

RECEIVING: Wyoming Cowboys-Christensen, P. 4-32; Swen, Titus 2-4; Brown, Alex 1-32; Cobbs, Joshua 1-18; Welch, Treyton 1-8. Colorado St.-Horton,Tory 8-168; Ross-Simmons,Ju 4-47; Brown,Louis 2-7; Montini,Peter 1-20; Arkin,Tanner 1-4; Morrow,Avery 1-3; Thomas,Jaylen 1-2.

INTERCEPTIONS: Wyoming Cowboys-Harrell, Deron 1-0. Colorado St.-Blackburn, Henry 1-0.

FUMBLES: Wyoming Cowboys-None. Colorado St.-Horton, Tory 1-1.

Wyoming Cowboys (7-3,5-1) vs. Colorado St. (2-8,2-4) Date: Nov 12, 2022 • Site: Fort Collins, Colora • Stadium: Canvas Stadium Attendance: 30300

Kickoff time: 5:02pm • End of Game: 8:12pm • Total elapsed time: 03:09 Officials: Referee: Watson, Christia; Umpire: Schindler, John; Linesman: Bascue, Bret Line judge: Cragg, Justin; Back judge: Lynn, Robert; Field judge: Binford, Matt; Side judge: Hoeff Danny:

Temperature: 40 • Wind: E 5mph • Weather: Sunny

REVIEW

RECAP: The Wyoming Cowboys (7-3 overall, 5-1 MW) rallied back from a 10-point deficit to defeat the Colorado State Rams (2-8, 2-4 MW) by a score of 14-13 on Saturday evening in Canvas Stadium in Fort Collins, Colo. It marked the fifth comeback win for the Cowboys this season. Backup quarterback Jayden Clemons connected with wide receiver Alex Brown on a 32-yard touchdown in the fourth that proved to be the winning score, as Wyoming earned the Bronze Boot for the 45th time.

The Cowboys have comeback wins this season over against Tulsa, Air Force, New Mexico and Hawai'i.

Wyoming has now won four-straight games for the longest winning streak since winning four-straight to open last season. The three-game win streak on the road is the longest since 1999 when Wyoming won at Air Force, Louisiana-Monroe and at Utah. The Pokes have also won six of their last seven contests.

"We certainly dug ourselves a hole in the beginning, but the effort was great and for a young team to go on the road and keep believing was great to see," UW head coach Craig Bohl. "It was a very physical game tonight and I'm sure Colorado State feels the same as well. This goes down as one of the classic Wyoming vs. Colorado State rivalry games. We did a good job offensively in the second half getting to the second level on the runs. The quarterback run game was also good for us tonight. But we are going to enjoy the night and start getting ready for Boise State tomorrow."


Wyoming allowed only six points defensively with the Rams recording 372 yards of offense with 251 yards through the air and 121 yards on the ground. Offensively, Wyoming had 236 yards of total offense rushing for 142 yards and passing for 94 yards. The Cowboy defense recorded five sacks and now have 18 sacks in their last four games.

Clemons finished the game 7-of-11 passing for 90 yards with a touchdown and added 32 yards on the ground with a touchdown. He entered the game in the second quarter and led the Pokes to their first score. Running back Titus Swen rushed for 73 yards to lead the team. Tight end Parker Christensen added four catches for 32 yards to lead the team.

"Clemons certainly played well tonight," Bohl said.
"He hasn't gotten a lot of repetition, but he has
studied well and made some big plays and certainly
his pass to Alex Brown was huge."

The Cowboy defense was led by Easton Gibbs with 12 tackles on the night. He also added a sack and two tackles for loss. Safety Isaac White added eight tackles with linebacker Shae Suiaunoa adding seven along with a career-high seven from nose tackle Gavin Meyer. Defensive tackle Jordan Bertagnole added six tackles and a career-high two sacks.

STATE RECAP



Box Score (Final) The Automated ScoreBook Boise St. vs Wyoming Cowboys (Nov 19, 2022 at Laramie, Wyoming)

Score by Quarters	1	2	3	4	Total
Boise St.	0	6	7	7	20
Wyoming Cowboys	7	3	7	0	17

Qtr	Time	Scoring play
1st	06:41	WYO - Wieland, Wyatt 2 yd run (Hoyland, John kick), 6-79 3:17
2nd	13:15	WYO - Hoyland, John 53 yd field goal, 10-41 5:11
	02:39	BRONCOS - Dalmas, Jonah 22 yd field goal, 13-80 6:33
	00:00	BRONCOS - Dalmas, Jonah 47 yd field goal, 8-43 1:04
3rd	04:57	BRONCOS - Green, Taylen 5 yd run (Dalmas, Jonah kick), 9-80 4:58
	00:42	WYO - Swen, Titus 83 yd run (Hoyland, John kick), 2-88 0:53
4th	07:20	BRONCOS - Bowens, Billy 38 yd pass from (Dalmas, Jonah kick), 11-78 6:12

	BRONCOS	WYO
FIRST DOWNS	25	11
RUSHES-YARDS (NET)	43-269	32-278
PASSING YDS (NET)	211	30
Passes Att-Comp-Int	34-20-0	16-3-3
TOTAL OFFENSE PLAYS-YARDS	77-480	48-308
Fumble Returns-Yards	0-0	0-0
Punt Returns-Yards	0-16	0-0
Kickoff Returns-Yards	3-90	1-23
Interception Returns-Yards	3-3	0-0
Punts (Number-Avg)	4-43.5	6-43.0
Fumbles-Lost	2-2	0-0
Penalties-Yards	3-20	1-5
Possession Time	36:29	23:31
Third-Down Conversions	4 of 13	1 of 10
Fourth-Down Conversions	1 of 2	0 of 0
Red-Zone Scores-Chances	2-2	1-1
Sacks By: Number-Yards	0-0	0-0

RUSHING: Boise St.-Holani, George 20-132; Jeanty, Ashton 13-91; Green, Taylen 9-47; TEAM 1-minus 1 Wyoming Cowboys-Swen, Titus 19-212; McNeely, Dawaiia 5-38; Clemons, Jayden 7-26; Wieland, Wyatt 1-2

PASSING: Boise St.-Green, Taylon 20-34-0-211, Wyoming Cowboys-Clemons, Jaydon 3-16-3-30,

RECEIVING: Boise St.-Caples, Latrell 5-39; Bowens, Billy 4-77; Holani, George 3-9; Koetter, Davis 2-38; Cobbs, Stefan 2-36; Smith, Riley 2-13; Hopper, Tyneil 1-4; Jeanty, Ashton 1-minus 5. Wyoming Cowboys-Cobbs, Joshua 2-13; Swen, Titus 1-17.

INTERCEPTIONS: Boise St.-Skinner, JL 2-3; Robinson, Rodney 1-0. Wyoming Cowboys-None.

FUMBLES: Boise St.-Holani, George 1-1; Koetter, Davis 1-1. Wyoming Cowboys-None.

Boise St. (8-3,7-0) vs. Wyoming Cowboys (7-4,5-2) Date: Nov 19, 2022 • Site: Laramie, Wyoming • Stadium: Jonah Field at War M Attendance: 17345

Kickoff time: 5:02pm • End of Game: 8:14pm • Total elapsed time: 03:11 Officials: Referee: Mar,Kevin; Umpire: Fitzgerald,Marl; Linesman: Edwards Line judge: Reilly, Scott; Back judge: Nixon, Lyndon; Field judge: Smith, Randy; Side judge: Murphy,James; Temperature: 23 • Wind: SW 10mph • Weather: Clear

REVIEW

RECAP: Saturday night's final home game of the 2022 season for Wyoming saw the Cowboys do what they've done throughout the season -- fight to the very end. But for the first time this year, Wyoming lost a game decided by one score as Boise State held off the Cowboys for a 20-17 road victory in Laramie. Wyoming is now 7-4 overall and 5-2 in Mountain West play. Boise State improved to 8-3 and 7-0 in conference play and clinched the Mountain Division title.

Wyoming had won four games this season decided by seven or fewer points and the Cowboys had recorded five come-from-behind wins, but that was not to be the case on Saturday.

The Cowboys played without several key players on the night, including quarterback Andrew Peasley, defensive tackle Jordan Bertagnole and running back D.Q. James. But the Cowboys responded how they have all season by having other players step in and play well. Bohl applauded his team's effort after the game.


"I'm proud of the effort our guys played with and we made a lot of plays tonight, but they (Boise State) made one more play than what we did and we lost the game," Bohl said. "We have an emerging football team. We had guys out there tonight, like some of our defensive tackles, who hadn't played a lot this year but because of injured players we called on those guys and they played their hearts out. It is a gut punch, but we'll bounce back. This football team has to hang together and move forward and get ready to play Fresno State.

"A lot of ups and downs in this ball game. I'm proud of our players -- how hard they played. They went out and competed. Hats off to Boise State. They are an excellent football team, and they're well coached.

"We knew we'd have an opportunity to win if we played well and a couple things went our way and it about did."

Cowboy running back Titus Swen had a career best night running behind a Wyoming offensive line who played outstanding, consistently opening up holes. Swen ended the game with a career high 212 rushing yards, including his 83-yard TD run. The junior averaged 11.2 yards per carry on 19 carries. He also caught one pass for 17 yards to account for 229 all-purpose yards. For the 2022 season, Swen has 964 yards on the season and will need just 36 yards the rest of this season to record his first 1,000yard rushing season.

FRESNO STATE RECAP



Box Score (Final) The Automated ScoreBook Wyoming Cowboys vs Fresno State (Nov 25, 2022 at Fresno,)

Score by Quarters	1	2	3	4	Total
Wyoming Cowboys	0	0	0	0	0
Fresno State	14	9	7	0	30

Qtr	Time	Scoring play
1st	02:17	BULLDOGS - Remigio, Nikko 6 yd pass from (Montano, Abraham kick), 8-41 3:5
	12:59	BULLDOGS - Mims, Jordan 4 yd run (Montano, Abraham kick), 5-66 2:01
2nd	10:50	BULLDOGS - 0 yd PUNT: , 316 1:32
	08:28	BULLDOGS - Mims, Jordan 1 yd run (Montano, Abraham kick), 6-27 2:09
3rd	07:55	BULLDOGS - Mims, Jordan 2 yd run (Montano, Abraham kick), 2-4 0:41

	WYO	BULLDOGS
FIRST DOWNS	12	18
RUSHES-YARDS (NET)	29-87	34-114
PASSING YDS (NET)	104	183
Passes Att-Comp-Int	29-12-2	32-21-0
TOTAL OFFENSE PLAYS-YARDS	58-191	66-297
Fumble Returns-Yards	0-0	0-0
Punt Returns-Yards	0-0	0-10
Kickoff Returns-Yards	0-0	1-50
Interception Returns-Yards	0-0	2-6
Punts (Number-Avg)	9-42.9	7-43.6
Fumbles-Lost	0-0	0-0
Penalties-Yards	7-70	9-75
Possession Time	26:55	33:05
Third-Down Conversions	3 of 14	4 of 12
Fourth-Down Conversions	0 of 1	0 of 1
Red-Zone Scores-Chances	0-1	4-4
Sacks By: Number-Yards	3-0	1-0

RUSHING: Wyoming Cowboys-Swen, Titus 24-75; Wieland, Wyatt 1-7; Peasley, Andrew 4-5. Fresno State-Mims, Jordan 16-52; Sherrod, Malik 9-48; Gilliam, Elijah 4-33; Dalena, Mac 1-1; TEAM 1-minus 1;

PASSING: Wyoming Cowboys-Peasley, Andrew 12-29-2-104, Fresno State-Haener, Jake 21-32-0-183,

RECEIVING: Wyoming Cowboys-Cobbs, Joshua 4-30; Gyllenborg, Joh 3-21; O'Brien, Colin 2-31; Miles, Nick 1-11; Marcotte, Jacks 1-7; Wieland, Wyatt 1-4. Fresno State-Pope, Zane 6-83; Remigio,Nikko 5-39; Moreno-Cropper, 3-20; Dalena,Mac 3-20; Mims,Jordan 1-7; Brooks,Erik 1-6; Pauwels,Raymond 1-5;

INTERCEPTIONS: Wyoming Cowboys-None. Fresno State-Langley, Malachi 1-11; Lockridge, Camer 1-minus 5.

FUMBLES: Wyoming Cowboys-None. Fresno State-None.

Wyoming Cowboys (7-5,5-3) vs. Fresno State (8-4,7-1)
Date: Nov 25, 2022 • Site: Fresno, • Stadium: Valley Children's St
Attendance: 40214

Kickoff time: 7:05pm • End of Game: 10:26pm • Total elapsed time: 03:20 Officials: Referee: Cuttone,Mike; Umpire: Malepeai,Ian; Linesman: Downum,Gregory; Line judge: Owens,Carlos; Back judge: Aaronian,Michae; Field judge: Castleberry,Tre; Side judge: Corona,Richard; Temperature: 0 • Wind: SE 1mph • Weather: Sunny

REVIE

RECAP: The Wyoming Cowboys could not overcome miscues in a 30-0 loss to Mountain Division Champion Fresno State (8-4 overall, 7-1 MW) on Friday evening in Valley Children's Stadium in Fresno, Calif. Wyoming finishes the regular-season with a 7-5 overall record and a 5-3 record in the Mountain West Conference, finishing in second place in the Mountain West Mountain Division. The Cowboys were picked to finish fifth in the Mountain Division in the preseason media poll.

"It was a rough night for us, and I think Fresno State played well," UW head coach Craig Bohl said. "Our guys fought hard, and our younger guys got some reps. We will learn from this. Fresno State has a great quarterback and defense. We couldn't establish the running game tonight. Overall, our defense really scrapped tonight, and we will move forward from there. We will get ready for the Bowl game and a special opportunity to play one more game this season."

The Cowboys were missing several key players on Friday night due to recent injuries, including defensive tackle Jordan Bertagnole, wide receiver Alex Brown, fullback/tight end Parker Christensen, cornerback Jakorey Hawkins, running back D.Q. James, running back Dawaiian McNeely, wide receiver Will Pelissier and tight end Treyton Welch.

Wyoming recorded 191 yards of total offense passing for 104 yards and rushing for 87 yards. Wyoming held Fresno State to only 297 yards of offense over 100 vards below their season average and 100 vards below their average yards passing per game at 183 for the night.

The Cowboy defense was paced by Easton Gibbs with 12 tackles, as he went over 100 for the season becoming the 61st player in Wyoming history to record 100-plus tackles in a season. Oluwaseyi Omotosho recorded a career-high eight tackles including a sack.

The Wyoming offense was paced by quarterback Andrew Peasley passing for 104 yards on 12-of-29 passing. Running back Titus Swen rushed for 75 yards going over 1,000 for the season. He is the 12th Cowboy to rush for 1,000 yards as that has been done 16 times. Wide receiver Josh Cobbs grabbed four passes for 23 yards. John Michael Gyllenborg recorded a career high three catches for 21 yards. 🐣

BARSTOOL SPORTS ARIZONA BOWL VS. OHIO RECAP

40



Box Score (Final) The Automated ScoreBook Ohio vs Wyoming Cowboys (Dec 30, 2022 at Tucson, Arizona)

Score by Quarters	1	2	3	4	Total
Ohio	8	3	7	6	30
Wyoming Cowboys	14	3	0	7	27

Time	Scoring play
10:12	WYO - Vaughn, Jordon 17 yd run (Hoyland, John kick), 9-70 4:42
08:23	BOBCATS - Jones, Jacoby 34 yd pass from (Wieland, Jonah kick), 5-58 1:
03:58	WYO - Welch, Treyton 17 yd pass from (Hoyland, John kick), 1-17 0:07
13:28	BOBCATS - Vakos, Nathanial 43 yd field goal, 12-49 5:30
00:04	WYO - Hoyland, John 53 yd field goal, 8-30 1:07
05:14	BOBCATS - Bangura, Sieh 3 yd run (Vakos, Nathanial kick), 4-56 2:07
04:17	BOBCATS - Vakos, Nathanial 45 yd field goal, 7-38 4:03
02:08	WYO - Vaughn, Jordon 5 yd run (Hoyland, John kick), 6-75 2:09
00:04	BOBCATS - Vakos, Nathanial 46 yd field goal, 10-55 1:59
00:00	WYO - Hoyland, John 29 yd field goal, 5-14 0:00
00:00	BOBCATS - Foster, Tyler 10 yd pass from, 5-25 0:00
	10:12 08:23 03:58 13:28 00:04 05:14 04:17 02:08 00:04 00:00

ı	FIRST DOWNS	22	17
1	RUSHES-YARDS (NET)	38-201	33-105
ı	PASSING YDS (NET)	184	186
a	Passes Att-Comp-Int	34-20-0	30-18-1
1	TOTAL OFFENSE PLAYS-YARDS	72-385	63-291
ı	Fumble Returns-Yards	0-0	0-0
ı	Punt Returns-Yards	0-5	0-0
ı	Kickoff Returns-Yards	4-95	3-51
ı	Interception Returns-Yards	1-15	0-0
ı	Punts (Number-Avg)	5-38.2	7-41.7
ı	Fumbles-Lost	2-1	0-0
ı	Penalties-Yards	4-43	3-28
ı	Possession Time	30:49	29:11
ı	Third-Down Conversions	7 of 16	7 of 16
ı	Fourth-Down Conversions	0 of 0	0 of 0
ı	Red-Zone Scores-Chances	2-2	4-4
ı	Sacks By: Number-Yards	4-0	3-0
1			

RUSHING: Ohio-Bangura,Sieh 25-138; Harris,CJ 10-52; McCormick,Nolan 2-6; Jones,Jacoby 1-5. Wyoming Cowboys-Vaughn, Jordon 16-67; Scott, Sam 3-11; Clemons, Jayden 2-10; Peasley, Andrew 11-9; Marquez,

PASSING: Ohio-Harris,CJ 20-33-0-184; Jones,Jacoby 0-1-0-0. Wyoming Cowboys-Peasley, Andrew

RECEIVING: Ohio-Cross,Miles 4-39; Wiglusz,Sam 4-27; Bangura,Sieh 4-18; Jones,Jacoby 3-44; Burton,Alec 2-26; Bostic,James 1-15; Foster,Tyler 1-10; Kacmarek,Will 1-5. Wyoming Cowboys-Welch, Treyton 5-91; Marquez, Ryan 4-38; Brown, Alex 3-28; Sargent, Jalen 2-12; Wieland, Wyatt 2-10; Merritt, Caleb 1-6; Driskill, Caleb 1-1.

INTERCEPTIONS: Ohio-Cox Jr., Torrie 1-15. Wyoming Cowboys-None

FUMBLES: Ohio-Wiglusz, Sam 1-1; Harris, CJ 1-0. Wyoming Cowboys-None.

Ohio (10-4,7-1) vs. Wyoming Cowboys (7-6,5-3) Date: Dec 30, 2022 • Site: Tucson, Arizona • Stadium: Arizona Stadium

Attendance: 27691

Kickoff time: 2:40pm • End of Game: 6:16pm • Total elapsed time: 03:36 Officials: Referee: Parker,Jeremy; Umpire: Yates,Jason; Linesman: Slaughter,Stuar; Line judge: Vinson,Jason; Back judge: Whaley,Larry; Field judge: Jackson,Grant; Side judge: Blackwell,Barry; Temperature: 60 • Wind: • Weather: Cloudy

RECAP: In one of the most exciting finishes of the college bowl season, the Wyoming Cowboys took a 24-21 lead with 2:08 remaining in regulation, but the Ohio Bobcats came back to send the game to overtime with a 56-yard field goal with only four seconds remaining. In overtime, Wyoming place-kicker John Hoyland gave the Cowboys a 27-21 lead in the first OT, but on a third and eight on Ohio's first overtime possession the Bobcats completed a 10-yard touchdown pass in the back of the end zone to capture a 30-27 win in the 2022 Barstool Sports Arizona Bowl.

For the Cowboys, it broke a three-game winning streak in bowl games. But the Cowboys ended the season with many accomplishments for a team that began the season picked to finish fifth. in the Mountain Division of the Mountain West Conference. Wyoming ended the season with a 7-6 record, finished second in the MW Mountain Division and won seven games for the fifth time in the past seven seasons (2016, 2017, 2019, 2021 and 2022). UW also appeared in its fifth bowl game in the past seven seasons (2016 Poinsettia Bowl, 2017 and 2021 Famous Idaho Potato Bowls and 2019 and 2022 Arizona Bowls), which is the most successful period in the 126-year history of Cowboy Football.

- Sophomore place-kicker John Hoyland kicked his 21st and 22nd field goals of the 2022 season, setting a new Wyoming single-season school record.
- Sophomore linebacker Easton Gibbs recorded 10 tackles in the Arizona Bowl to improve his season total to 121. That ties him for the 18th best single-season tackle total in school history, tying him with former Cowboy linebackers Bruce Mowry (1983 season) and Jim Talich (1997) season).
- Junior tight end Trevton Welch caught a singlegame best five passes for a career best 91 yards vs. Ohio.
- Redshirt freshman running back Jordon Vaughn, playing in his first game for Wyoming, carried the ball 16 times for 67 yards and scored two rushing touchdowns.
- Junior wide receiver Ryan Marguez caught a career high three passes for a career best 38 vards.
- Sophomore wide receiver Alex Brown caught a career best three passes.



2022-23 Wyoming Football Combined Team Statistics All games

Page 1/4 as of Jun 20, 2023

Team Results

	Date	Opponent		Score	Att.
	08/27/2022	at Illinois	L	6-38	37832
	09/03/2022	Tulsa	Wot2	40-37	20574
	09/10/2022	Northern Colo.	W	33-10	22863
*	09/16/2022	Air Force	W	17-14	18277
	09/24/2022	at BYU	L	24-38	60092
*	10/01/2022	San Jose St.	L	16-33	17765
*	10/08/2022	at New Mexico	W	27-14	14226
*	10/22/2022	Utah St.	W	28-14	21420
*	10/29/2022	at Hawaii	W	27-20	9346
*	11/12/2022	at Colorado St.	W	14-13	30300
*	11/19/2022	Boise St.	L	17-20	17345
*	11/25/2022	at Fresno St.	L	0-30	40214
	12/30/2022	vs Ohio	Lot1	27-30	27691

Rushing

1143111119									
Player	gp	att	gain	loss	net	avg	td	lg	avg/g
Titus Swen	12	207	1094	55	1039	5.0	8	83	86.6
Dawaiian McNeely	10	63	367	11	356	5.7	1	61	35.6
D.Q. James	9	40	355	9	346	8.7	0	74	38.4
Andrew Peasley	12	81	492	153	339	4.2	2	61	28.3
Joseph Braasch	8	29	95	4	91	3.1	0	11	11.4
Jayden Clemons	5	15	69	1	68	4.5	1	14	13.6
Jordon Vaughn	1	16	68	1	67	4.2	2	17	67.0
Will Pelissier	9	6	38	0	38	6.3	0	18	4.2
Wyatt Wieland	13	6	26	7	19	3.2	2	9	1.5
Ryan Marquez	13	3	14	2	12	4.0	0	8	0.9
Sam Scott	12	3	11	0	11	3.7	0	6	0.9
Clayton Stewart	13	1	0	12	-12	-12.0	0	0	-0.9
Team	13	9	0	16	-16	-1.8	0	0	-1.2
Total	13	479	2629	271	2358	4.9	16	83	181.4
Opponents	13	467	2289	294	1995	4.3	17	70	153.5

Passing

Player	gp	effic	comp-att-int	pct	yds	td	lg	avg/g
Andrew Peasley	12	105.9	144-275-9	52.4	1574	10	51	131.2
Jayden Clemons	5	74.1	12-29-3	41.4	145	1	32	29.0
Total	13	102.9	156-304-12	51.3	1719	11	51	132.2
Opponents	13	126.7	261-433-6	60.3	2821	19	68	217.0

Receiving

Receiving							
Player	gp	no.	yds	avg	td	lg	avg/g
Joshua Cobbs	12	35	407	11.6	2	51	33.9
Wyatt Wieland	13	23	299	13.0	1	39	23.0
Treyton Welch	12	22	308	14.0	5	47	25.7
Parker Christensen	11	19	169	8.9	1	29	15.4
Titus Swen	12	14	108	7.7	0	43	9.0
Will Pelissier	9	8	101	12.6	1	48	11.2
Alex Brown	12	6	69	11.5	1	32	5.8
Ryan Marquez	13	5	44	8.8	0	13	3.4
D.Q. James	9	5	44	8.8	0	23	4.9
Joseph Braasch	8	4	25	6.3	0	8	3.1
Colin O'Brien	9	4	83	20.8	0	46	9.2
Jackson Marcotte	12	3	11	3.7	0	7	0.9
John Michael Gyllenborg	12	3	21	7.0	0	10	1.8
Jalen Sargent	3	2	12	6.0	0	7	4.0
Caleb Driskill	13	1	1	1.0	0	1	0.1
Nick Miles	11	1	11	11.0	0	11	1.0
Caleb Merritt	1	1	6	6.0	0	6	6.0
Total	13	156	1719	11.0	11	51	132.2
Opponents	13	261	2821	10.8	19	68	217.0

Game Records

Record	Overall	Home	Away	Neutral
ALL GAMES	7-6	4-2	3-3	0-1
CONFERENCE	5-3	2-2	3-1	0-0
NON-CONFERENCE	2-3	2-0	0-2	0-1

Team Statistics

Rushing 112 115 Passing 81 121 Penalty 15 19 Rushing Yardage 2358 1995 Rushing attempts 479 467 Average per rush 4.9 4.3 Average per game 181.4 153.5 TDs Rushing 16 17 Passing Yardage 1719 2821 Comp-Att-Int 156-304-12 261-433-6 Average per pass 5.7 6.5 Average per game 132.2 217.0 Average per game 132.2 217.0 TDs Passing 11 19 Total offense 4077 4816 Average per play 5.2 5.4 Average per game 313.6 370.5 Kick returns: #-Yards 15-309 30-679 Punt returns: #-Yards 5-20 26-284 Int returns: #-Yards 5-6-48 68-634 Punts-Avg 75-44.1 66-43.7 Time of possession / game 29:06 30:54 Ard-down conversion 2/7 10/18 PAT-attempts (28-28) 100% (35-35) 100%		UW	ОРР
Passing Penalty Passing Attempts Average per rush Average per game Passing Yardage Penalt-Int Passing Yardage Penalt-Int Passing Yardage Penalt-Int Passing Per pass Per passing Per	First Downs	208	255
Penalty 15 19 Rushing Yardage 2358 1995 Rushing attempts 479 467 Average per rush 4.9 4.3 Average per game 181.4 153.5 TDs Rushing 16 17 Passing Yardage 1719 2821 Comp-Att-Int 156-304-12 261-433-6 Average per pass 5.7 6.5 Average per catch 11.0 10.8 Average per game 132.2 217.0 TDs Passing 11 19 Total offense 4077 4816 Average per play 5.2 5.4 Average per game 313.6 370.5 Kick returns: #-Yards 15-309 30-679 Punt returns: #-Yards 5-20 26-284 Int returns: #-Yards 6-54 12-109 Fumbles-Lost 10-4 16-8 Penalties-Yards 56-488 68-634 Punts-Avg 75-44.1 66-43.7 Time of possession / game 29:06 30:54 3rd-down con	Rushing	112	115
Rushing Yardage 2358 1995 Rushing attempts 479 467 Average per rush 4.9 4.3 Average per game 181.4 153.5 TDs Rushing 16 17 Passing Yardage 1719 2821 Comp-Att-Int 156-304-12 261-433-6 Average per pass 5.7 6.5 Average per catch 11.0 10.8 Average per game 132.2 217.0 TDs Passing 11 19 Total offense 4077 4816 Average per play 5.2 5.4 Average per game 313.6 370.5 Kick returns: #-Yards 15-309 30-679 Punt returns: #-Yards 5-20 26-284 Int returns: #-Yards 6-54 12-109 Fumbles-Lost 10-4 16-8 Penalties-Yards 56-488 68-634 Punts-Avg 75-44.1 66-43.7 Time of possession / game 29:06 30:54	Passing	81	121
Rushing attempts 479 467 Average per rush 4.9 4.3 Average per game 181.4 153.5 TDs Rushing 16 17 Passing Yardage 1719 2821 Comp-Att-Int 156-304-12 261-433-6 Average per pass 5.7 6.5 Average per catch 11.0 10.8 Average per game 132.2 217.0 TDs Passing 11 19 Total offense 4077 4816 Average per play 5.2 5.4 Average per game 313.6 370.5 Kick returns: #-Yards 15-309 30-679 Punt returns: #-Yards 5-20 26-284 Int returns: #-Yards 5-4 12-109 Fundles-Lost 10-4 16-8 Penalties-Yards 5-6-488 68-634 Punts-Avg 75-44.1 66-43.7 Time of possession / game 29:06 30:54 3rd-down conversion 61/175 73/190 Average per ush 10-8 PAT-attempts (28-28) 100% (35-35) 100%	Penalty	15	19
Average per rush Average per game 181.4 153.5 TDs Rushing 16 17 Passing Yardage 1719 2821 Comp-Att-Int 156-304-12 261-433-6 Average per pass 5.7 6.5 Average per catch 11.0 10.8 Average per game 132.2 217.0 TDs Passing 11 19 Total offense 4077 4816 Average per play Average per play 5.2 5.4 Average per game 313.6 370.5 Kick returns: #-Yards 15-309 Punt returns: #-Yards 15-309 Funt returns: #-Yards 16-54 Int returns: #-Yards 5-20 26-284 Int returns: #-Yards 5-6-48 Penalties-Yards 5-6-48 Penalties-Yards 5-6-48 Punts-Avg 75-44.1 66-43.7 Time of possession / game 29:06 30:54 3rd-down conversion 61/175 73/190 4rd-down conversion 2/7 10/18 PAT-attempts (28-28) 100% (35-35) 100%	Rushing Yardage	2358	1995
Average per game 181.4 153.5 TDs Rushing 16 17 Passing Yardage 1719 2821 Comp-Att-Int 156-304-12 261-433-6 Average per pass 5.7 6.5 Average per catch 11.0 10.8 Average per game 132.2 217.0 TDs Passing 11 19 Total offense 4077 4816 Average per play 5.2 5.4 Average per play 5.2 5.4 Average per game 313.6 370.5 Kick returns: #-Yards 15-309 Punt returns: #-Yards 15-309 15-20 26-284 Int returns: #-Yards 16-54 12-109 Fumbles-Lost 10-4 16-8 Penalties-Yards 5-6-488 68-634 Punts-Avg 75-44.1 66-43.7 Time of possession / game 29:06 30:54 3rd-down conversion 61/175 73/190 4rd-down conversion 2/7 10/18 PAT-attempts (28-28) 100% (35-35) 100%	Rushing attempts	479	467
TDs Rushing 16 177 Passing Yardage 1719 2821 Comp-Att-Int 156-304-12 261-433-6 Average per pass 5,7 6,5 Average per catch 11,0 10,8 Average per game 132,2 217,0 TDs Passing 11 19 Total offense 4077 4816 Average per play 5,2 5,4 Average per game 313,6 370,5 Kick returns: #-Yards 15-309 30-679 Punt returns: #-Yards 5-20 26-284 Int returns: #-Yards 6-54 12-109 Fumbles-Lost 10-4 16-8 Penalties-Yards 56-488 68-634 Punts-Avg 75-44,1 66-43,7 Time of possession / game 29:06 30:54 3rd-down conversion 61/175 73/190 4rd-down conversion 2/7 10/18 PAT-attempts (28-28) 100% (35-35) 100%	Average per rush	4.9	4.3
Passing Yardage 1719 2821 Comp-Att-Int 156-304-12 261-433-6 Average per pass 5.7 6.5 Average per catch 11.0 10.8 Average per game 132.2 217.0 TDs Passing 11 19 Total offense 4077 4816 Average per play 5.2 5.4 Average per game 313.6 370.5 Kick returns: #-Yards 15-309 30-679 Punt returns: #-Yards 5-20 26-284 Int returns: #-Yards 6-54 12-109 Fumbles-Lost 10-4 16-8 Penalties-Yards 56-488 68-634 Punts-Avg 75-44.1 66-43.7 Time of possession / game 29:06 30:54 3rd-down conversion 61/175 73/190 4rd-down conversion 2/7 10/18 PAT-attempts (28-28) 100% (35-35) 100%	Average per game	181.4	153.5
Comp-Att-Int 156-304-12 261-433-6 Average per pass 5.7 6.5 Average per catch 11.0 10.8 Average per game 132.2 217.0 TDs Passing 11 19 Total offense 4077 4816 Average per play 5.2 5.4 Average per game 313.6 370.5 Kick returns: #-Yards 15-309 30-679 Punt returns: #-Yards 5-20 26-284 Int returns: #-Yards 6-54 12-109 Fumbles-Lost 10-4 16-8 Penalties-Yards 56-488 68-634 Punts-Avg 75-44.1 66-43.7 Time of possession / game 29:06 30:54 3rd-down conversion 61/175 73/190 4rd-down conversion 2/7 10/18 PAT-attempts (28-28) 100% (35-35) 100%	TDs Rushing	16	17
Average per pass 5.7 6.5 Average per catch 11.0 10.8 Average per game 132.2 217.0 TDs Passing 11 19 Total offense 4077 4816 Average per play 5.2 5.4 Average per play 5.2 5.4 Average per game 313.6 370.5 Kick returns: #-Yards 15-309 30-679 Punt returns: #-Yards 5-20 26-284 Int returns: #-Yards 6-54 12-109 Fumbles-Lost 10-4 16-8 Penalties-Yards 56-488 68-634 Punts-Avg 75-44.1 66-43.7 Time of possession / game 29:06 30:54 3rd-down conversion 61/175 73/190 4rd-down conversion 22/7 150/18 PAT-attempts (28-28) 100% (35-35) 100%	Passing Yardage	1719	2821
Average per catch Average per game Average per play Average per play Average per play Average per game Avera	Comp-Att-Int	156-304-12	261-433-6
Average per game TDs Passing Total offense Average per play Average per play Average per game 313.6 Average per game 313.6 370.5 Kick returns: #-Yards Punt returns: #-Yards Fumbles-Lost Penalties-Yards Penalties-Yards Time of possession / game 30.54 30.679 30.679 30.679 26.284 12.109 Fumbles-Lost 10-4 16-8 Penalties-Yards 56-488 68-634 Punts-Avg 75-44.1 66-43.7 Time of possession / game 29:06 30:54 3rd-down conversion 61/175 73/190 4rd-down conversion 2/7 10/18 PAT-attempts (28-28) 100% (35-35) 100%	Average per pass	5.7	6.5
TDs Passing 11 19 Total offense 4077 4816 Average per play 5.2 5.4 Average per game 313.6 370.5 Kick returns: #-Yards 15-309 30-679 Punt returns: #-Yards 5-20 26-284 Int returns: #-Yards 6-54 12-109 Fumbles-Lost 10-4 16-8 Penalties-Yards 56-488 68-634 Punts-Avg 75-44.1 66-43.7 Time of possession / game 29:06 30:54 3rd-down conversion 61/175 73/190 4rd-down conversion 2/7 10/18 PAT-attempts (28-28) 100% (35-35) 100%	Average per catch	11.0	10.8
Total offense 4077 4816 Average per play 5.2 5.4 Average per game 313.6 370.5 Kick returns: #-Yards 15-309 30-679 Punt returns: #-Yards 5-20 26-284 Int returns: #-Yards 6-54 12-109 Fumbles-Lost 10-4 16-8 Penalties-Yards 56-488 68-634 Punts-Avg 75-44.1 66-43.7 Time of possession / game 29:06 30:54 3rd-down conversion 61/175 73/190 4rd-down conversion 2/7 10/18 PAT-attempts (28-28) 100% (35-35) 100%	Average per game	132.2	217.0
Average per play Average per game Average per game Size 5.4 Average per game 313.6 370.5 Kick returns: #-Yards Punt returns: #-Yards Fur returns: #-Yards Fumbles-Lost Fumbles-Lost Penalties-Yards 56-488 68-634 Punts-Avg 75-44.1 66-43.7 Time of possession / game 29:06 30:54 3rd-down conversion 61/175 73/190 4rd-down conversion 2/7 10/18 PAT-attempts (28-28) 100% (35-35) 100%	TDs Passing	11	19
Average per game 313.6 370.5 Kick returns: #-Yards 15-309 30-679 Punt returns: #-Yards 5-20 26-284 Int returns: #-Yards 6-54 12-109 Fumbles-Lost 10-4 16-8 Penalties-Yards 56-488 68-634 Punts-Avg 75-44.1 66-43.7 Time of possession / game 29:06 30:54 3rd-down conversion 61/175 73/190 4rd-down conversion 2/7 10/18 PAT-attempts (28-28) 100% (35-35) 100%	Total offense	4077	4816
Kick returns: #-Yards 15-309 30-679 Punt returns: #-Yards 5-20 26-284 Int returns: #-Yards 6-54 12-109 Fumbles-Lost 10-4 16-8 Penalties-Yards 56-488 68-634 Punts-Avg 75-44.1 66-43.7 Time of possession / game 29:06 30:54 3rd-down conversion 61/175 73/190 4rd-down conversion 2/7 10/18 PAT-attempts (28-28) 100% (35-35) 100%	Average per play	5.2	5.4
Punt returns: #-Yards 5-20 26-284 Int returns: #-Yards 6-54 12-109 Fumbles-Lost 10-4 16-8 Penalties-Yards 56-488 68-634 Punts-Avg 75-44.1 66-43.7 Time of possession / game 29:06 30:54 3rd-down conversion 61/175 73/190 4rd-down conversion 2/7 10/18 PAT-attempts (28-28) 100% (35-35) 100%	Average per game	313.6	370.5
Int returns: #-Yards 6-54 12-109 Fumbles-Lost 10-4 16-8 Penalties-Yards 56-488 68-634 Punts-Avg 75-44.1 66-43.7 Time of possession / game 29:06 30:54 3rd-down conversion 61/175 73/190 4rd-down conversion 2/7 10/18 PAT-attempts (28-28) 100% (35-35) 100%	Kick returns: #-Yards	15-309	30-679
Fumbles-Lost 10-4 16-8 Penalties-Yards 56-488 68-634 Punts-Avg 75-44.1 66-43.7 Time of possession / game 29:06 30:54 3rd-down conversion 61/175 73/190 4rd-down conversion 2/7 10/18 PAT-attempts (28-28) 100% (35-35) 100%	Punt returns: #-Yards	5-20	26-284
Penalties-Yards 56-488 68-634 Punts-Avg 75-44.1 66-43.7 Time of possession / game 29:06 30:54 3rd-down conversion 61/175 73/190 4rd-down conversion 2/7 10/18 PAT-attempts (28-28) 100% (35-35) 100%	Int returns: #-Yards	6-54	12-109
Punts-Avg 75-44.1 66-43.7 Time of possession / game 29:06 30:54 3rd-down conversion 61/175 73/190 4rd-down conversion 2/7 10/18 PAT-attempts (28-28) 100% (35-35) 100%	Fumbles-Lost	10-4	16-8
Time of possession / game 29:06 30:54 3rd-down conversion 61/175 73/190 4rd-down conversion 2/7 10/18 PAT-attempts (28-28) 100% (35-35) 100%	Penalties-Yards	56-488	68-634
3rd-down conversion 61/175 73/190 4rd-down conversion 2/7 10/18 PAT-attempts (28-28) 100% (35-35) 100%	Punts-Avg	75-44.1	66-43.7
4rd-down conversion 2/7 10/18 PAT-attempts (28-28) 100% (35-35) 100%	Time of possession / game	29:06	30:54
PAT-attempts (28-28) 100% (35-35) 100%	3rd-down conversion	61/175	73/190
	4rd-down conversion	2/7	10/18
2-point conversion-attempts (1-2) 50% (1-1) 100%	PAT-attempts	(28-28) 100%	(35-35) 100%
	2-point conversion-attempts	(1-2) 50%	(1-1) 100%

Interceptions

Player	no.	yds	avg	td	lg
Cameron Stone	2	38	19.0	1	38
Deron Harrell	1	0	0.0	0	0
Shae Suiaunoa	1	18	18.0	0	18
Wyett Ekeler	1	-2	-2.0	0	0
Jakorey Hawkins	1	0	0.0	0	0
Total	6	54	9.0	1	38
Opponents	12	109	9.1	0	40





2022-23 Wyoming Football Combined Team Statistics All games

Page 2/4 as of Jun 20, 2023

ield	Goals

Player	fg	pct.	01-19	20-29	30-39	40-49	50-99	lg	blk
John Hoyland	22-25	88.0	1-1	8-8	5-6	4-5	4-5	55	0
Opponents	16-29	55.2	0-0	8-11	2-3	6-12	0-3	47	1

Scoring

				PAT					
Player	td	fg	kick	rush	rcv	pass	dxp	saf	pts
John Hoyland	-	22-25	28-28	-	-	-	-	-	94
Titus Swen	8	-	-	1	-	-	-	-	50
Treyton Welch	5	-	-	-	-	-	-	-	30
Wyatt Wieland	3	-	-	-	-	-	-	-	18
Andrew Peasley	2	-	-	-	-	-	-	-	12
Joshua Cobbs	2	-	-	-	-	-	-	-	12
Jordon Vaughn	2	-	-	-	-	-	-	-	12
Jayden Clemons	1	-	-	-	-	-	-	-	6
Alex Brown	1	-	-	-	-	-	-	-	6
Ryan Marquez	1	-	-	-	-	-	-	-	6
Easton Gibbs	1	-	-	-	-	-	-	-	6
Parker Christensen	1	-	-	-	-	-	-	-	6
Dawaiian McNeely	1	-	-	-	-	-	-	-	6
Will Pelissier	1	-	-	-	-	-	-	-	6
Cameron Stone	1	-	-	-	-	-	-	-	6
Total	30	22-25	28-28	1	0	0	0	0	276
Opponents	37	16-29	35-35	0	1	1	0	2	311

Score by Periods

Team	1st	2nd	3rd	4th	ОТ	тот
Wyoming	53	74	46	94	9	276
Oppopents	60	82	76	75	ا م	311

Punting

Player	no.	yds	avg	lg	tb	fc	i20	50+	blk
Clayton Stewart	73	3194	43.8	67	10	22	21	19	0
Team	2	113	56.5	0	0	0	0	0	2
Total	75	3307	44.1	67	10	22	21	19	2
Onnonents	66	2887	43 7	63	8	30	22	16	1

Punt Returns

Player	no.	yds	avg	td	lg
Wyatt Wieland	2	0	0.0	0	0
Caleb Cooley	2	10	5.0	0	10
Cameron Stone	1	1	1.0	0	1
Total	5	20	4.0	1	10
Opponents	26	284	10.9	1	72

Kick Returns

1	Player	no.	yds	avg	td	lg				
	Cameron Stone	7	154	22.0	0	37				
1	Wyatt Wieland	6	145	24.2	0	29				
	Nick Miles	1	0	0.0	0	0				
1	Micah Young	1	10	10.0	0	10				
ı	Total	15	309	20.6	0	37				
J	Opponents	30	679	22.6	0	50				

All Purpose

All Purpose									
Player	g	rush	rcv	pr	kr	ir	total	avg/g	
Titus Swen	12	1039	108	0	0	0	1147	95.6	
Wyatt Wieland	13	19	299	0	145	0	463	35.6	
Joshua Cobbs	12	0	407	0	0	0	407	33.9	
D.Q. James	9	346	44	0	0	0	390	43.3	
Dawaiian McNeely	10	356	0	0	0	0	356	35.6	
Andrew Peasley	12	339	0	0	0	0	339	28.3	
Treyton Welch	12	0	308	0	0	0	308	25.7	
Cameron Stone	12	0	0	1	154	38	193	16.1	
Parker Christensen	11	0	169	0	0	0	169	15.4	
Will Pelissier	9	38	101	0	0	0	139	15.4	
Joseph Braasch	8	91	25	0	0	0	116	14.5	
Colin O'Brien	9	0	83	0	0	0	83	9.2	
Alex Brown	12	0	69	0	0	0	69	5.8	
Jayden Clemons	5	68	0	0	0	0	68	13.6	
Jordon Vaughn	1	67	0	0	0	0	67	67.0	
Ryan Marquez	13	12	44	9	0	0	65	5.0	
John Michael Gyllenborg	12	0	21	0	0	0	21	1.8	
Shae Suiaunoa	13	0	0	0	0	18	18	1.4	
Jalen Sargent	3	0	12	0	0	0	12	4.0	
Jackson Marcotte	12	0	11	0	0	0	11	0.9	
Nick Miles	11	0	11	0	0	0	11	1.0	
Sam Scott	12	11	0	0	0	0	11	0.9	
Caleb Cooley	3	0	0	10	0	0	10	3.3	
Micah Young	12	0	0	0	10	0	10	0.8	
Caleb Merritt	1	0	6	0	0	0	6	6.0	
Caleb Driskill	13	0	1	0	0	0	1	0.1	
Wyett Ekeler	13	0	0	0	0	-2	-2	-0.2	
Clayton Stewart	13	-12	0	0	0	0	-12	-0.9	
Total	13	2358	1719	20	309	54	4460	343.1	
Opponents	13	1995	2821	284	679	109	5888	452.9	

otal Offense

i otai Omense						
Player	g	plays	rush	pass	total	avg/g
Andrew Peasley	12	356	339	1574	1913	159.4
Titus Swen	12	207	1039	0	1039	86.6
Dawaiian McNeely	10	63	356	0	356	35.6
D.Q. James	9	40	346	0	346	38.4
Jayden Clemons	5	44	68	145	213	42.6
Joseph Braasch	8	29	91	0	91	11.4
Jordon Vaughn	1	16	67	0	67	67.0
Will Pelissier	9	6	38	0	38	4.2
Wyatt Wieland	13	6	19	0	19	1.5
Ryan Marquez	13	3	12	0	12	0.9
Sam Scott	12	3	11	0	11	0.9
Clayton Stewart	13	1	-12	0	-12	-0.9
Total	13	783	2358	1719	4077	313.6
Opponents	13	900	1995	2821	4816	370.5

Team Defense

			Tackles		Sacks	Pass defense			Fumbl	blkd				
##	Player	gp	ua	а	tot	tfl/yds	no-yds	int-yds	brup	qbh	fr-yds	ff	kick	saf
28	Easton Gibbs	13	64	57	121	9-29	3-8		1	4	1-0	1		





2022-23 Wyoming Football Combined Team Statistics All games

Page 3/4 as of Jun 20, 2023

T					Ta	ckles		Sacks	Pass	defen	se	Fumble	es	blk	d	1
4	##	Player	gp	ua	а	tot	tfl/yds	no-yds	int-yds	brup	qbh	fr-yds	ff	kick	saf	١
	43	Shae Suiaunoa	13	43	30	73	4.5-23	2.5-18	1-18	2	6					ĺ
	31	Wyett Ekeler	13	44	23	67	1-1		12	7	4	1-0	1			
	42	Isaac White	13	47	19	66	4-10	0.5-3		3	1					
	93	DeVonne Harris	13	30	26	56	13-54	8-40		1	6	1-44				
,	96	Jordan Bertagnole	11	25	26	51	7.5-59	5.5-57			4		2			
	44	Oluwaseyi Omotosho	11	27	19	46	7.5-43	6.5-42			10		1			
	86	Braden Siders	13	35	9	44	12.5-48	6-28		1	7					
Г	90	Gavin Meyer	13	20	20	40	5-27	4-23			1		1	1		١
	23	Wrook Brown	13	24	13	37	1.5-5			3						ı
	4	Cameron Stone	12	23	12	35	1-3		2-38	10	1		1			١
	94	Cole Godbout	7	18	15	33	4.5-7			1	11					١
Γ	7	Jakorey Hawkins	12	23	7	30			1-0	8						١
	2	Keonte Glinton	6	19	7	26				4		1-0				١
	25	Cole DeMarzo	13	9	15	24	0.5-1					1-0				
á	5	Deron Harrell	11	13	6	19			1-0	2		1-11				ı
	14	Miles Williams	13	13	6	19				2		1-0	1			ĺ
7	95	Caleb Robinson	13	7	7	14										l
	20	Ryan Marquez	13	7	1	8								1		١
-	45	Read Sunn	13	3	5	8	0.5-0									١
Γ	36	Caleb Driskill	13	4	2	6							1			ĺ
-	11	Wyatt Wieland	13	4		4										١
3	29	Matt Posas	12	3	1	4										١
	80	Parker Christensen	11	3		3										ı
	22	Joseph Braasch	8	2	1	3										١
	8	Buck Coors	4	2	1	3										
	33	Connor Shay	12		3	3										
-	84	John Michael Gyllenborg	12	1	2	3										ı
	6	Kolbey Taylor	9	3		3										
	58	Micah Young	12	3		3										
L	8	Joshua Cobbs	12	2		2										
	83	Will Pelissier	9	2		2										
	76	Emmanuel Pregnon	11	2		2										l
	32	Sam Scott	12	1	1	2										l
4	52	Carson York	13	1	1	2						1-0				١
•	91	Jaden Williams	3	1	1	2					1					
<	39	Clayton Stewart	13	1		1										l
	81	Treyton Welch	12	1		1										
L	46	John Hoyland	13	1		1										١
	72	Caden Barnett	12	1		1										
	63	Ben Florentine	2	1		1										
	22	Jovan Marsh	2	1		1										
•	88	Colin O'Brien	9								1			Ŀ		





2022-23 Wyoming Football Combined Team Statistics All games

Page 4/4 as of Jun 20, 2023

			Tackles		Sacks	Pass defense		se	Fumbles		blkd			
##	Player	gp	ua	a	tot	tfl/yds	no-yds	int-yds	brup	qbh	fr-yds	ff	kick	saf
	Totals	13	536	336	872	72-310	36-219	6-54	45	57	8-55	9	2	0
	Opponents	13	418	350	768	58-261	19-147	12-109	45	29	4-0	7	2	2



186



2022-23 Wyoming Football Overall Team Statistics All games

Page 1/2 as of Jun 20, 2023

Team Statistics

	UW	OPP
Scoring	276	311
Points per game	21.2	23.9
Points Off Turnovers	41	34
First Downs	208	255
Rushing	112	115
Passing	81	121
Penalty	15	19
Rushing Yardage	2358	1995
Yards gained rushing	2629	2289
Yards lost rushing	271	294
Rushing attempts	479	467
Average per rush	4.9	4.3
Average per game	181.4	153.5
TDs Rushing	16	17
Passing Yardage	1719	2821
Comp-Att-Int	156-304-12	261-433-6
Average per pass	5.7	6.5
Average per catch	11.0	10.8
Average per game	132.2	217.0
TDs Passing	11	19
Total offense	4077	4816
Total plays	783	900
Average per play	5.2	5.4
Average per game	313.6	370.5
Kick returns: #-Yards	15-309	30-679
Punt returns: #-Yards	5-20	26-284
Int returns: #-Yards	6-54	12-109
Kick return average	20.6	22.6
Punt return average	4.0	10.9
Int return average	9.0	9.1
Fumbles-Lost	10-4	16-8
Penalties-Yards	56-488	
Average per game	37.5	
Punts-Yards	75-3307	
Average per punt	44.1	43.7
Net punt average	36.2	
Kickoffs-Yards	63-3958	
Average per kick	62.8	
Net kick average	39.1	39.2
Time of possession / game	29:06	
3rd-down conversion		
	61/175	
3rd-down pct	<u> </u>	1 1 1 1 1 1 1 1 1 1 1 1 1 1 1 1 1 1 1 1
4rd-down conversion	2/7	10/18





2022-23 Wyoming Football Overall Team Statistics All games

Page 2/2 as of Jun 20, 2023

	/ /							
	UW	OPP						
4rd-down pct	29%	56%						
Sacks by-Yards	36-219	19-147						
Misc Yards	0	0						
Touchdowns scored	30	37						
Field goals - attempts	22-25	16-29						
On-Side kicks	0-0	0-1						
Red-zone scores	(29-32) 91%	(40-47) 85%						
Red-zone touchdowns	(16-32) 50%	(28-47) 60%						
PAT-attempts	(28-28) 100%	(35-35) 100%						
2-point conversion-attempts	(1-2) 50%	(1-1) 100%						
Attendance	118244	192010						
Games / Avg per game	6/19707	6/32002						
Neutral site games	-	1/27691						

Score by Periods

July 1 dill	-			A		
Team	1st	2nd	3rd	4th	ОТ	ТОТ
Wyoming	53	74	46	94	9	276
Opponents	69	82	76	75	9	311





2022-23 Wyoming Football Individual Statistics All games

Page 1/4 as of Jun 20, 2023

Rushing

Player	gp	att	gain	loss	net	avg	td	lg	avg/g
Titus Swen	12	207	1094	55	1039	5.0	8	83	86.6
Dawaiian McNeely	10	63	367	11	356	5.7	1	61	35.6
D.Q. James	9	40	355	9	346	8.7	0	74	38.4
Andrew Peasley	12	81	492	153	339	4.2	2	61	28.3
Joseph Braasch	8	29	95	4	91	3.1	0	11	11.4
Jayden Clemons	5	15	69	1	68	4.5	1	14	13.6
Jordon Vaughn	1	16	68	1	67	4.2	2	17	67.0
Will Pelissier	9	6	38	0	38	6.3	0	18	4.2
Wyatt Wieland	13	6	26	7	19	3.2	2	9	1.5
Ryan Marquez	13	3	14	2	12	4.0	0	8	0.9
Sam Scott	12	3	11	0	11	3.7	0	6	0.9
Clayton Stewart	13	1	0	12	-12	-12.0	0	0	-0.9
Team	13	9	0	16	-16	-1.8	0	0	-1.2
Total	13	479	2629	271	2358	4.9	16	83	181.4
Opponents	13	467	2289	294	1995	4.3	17	70	153.5

Passing

Player	gp	effic	comp-att-int	pct	yds	td	lg	avg/g
Andrew Peasley	12	105.9	144-275-9	52.4	1574	10	51	131.2
Jayden Clemons	5	74.1	12-29-3	41.4	145	1	32	29.0
Total	13	102.9	156-304-12	51.3	1719	11	51	132.2
Opponents	13	126.7	261-433-6	60.3	2821	19	68	217.0

Receiving

Player	gp	no.	yds	avg	td	lg	avg/g
Joshua Cobbs	12	35	407	11.6	2	51	33.9
Wyatt Wieland	13	23	299	13.0	1	39	23.0
Treyton Welch	12	22	308	14.0	5	47	25.7
Parker Christensen	11	19	169	8.9	1	29	15.4
Titus Swen	12	14	108	7.7	0	43	9.0
Will Pelissier	9	8	101	12.6	1	48	11.2
Alex Brown	12	6	69	11.5	1	32	5.8
Ryan Marquez	13	5	44	8.8	0	13	3.4
D.Q. James	9	5	44	8.8	0	23	4.9
Joseph Braasch	8	4	25	6.3	0	8	3.1
Colin O'Brien	9	4	83	20.8	0	46	9.2
Jackson Marcotte	12	3	11	3.7	0	7	0.9
John Michael Gyllenborg	12	3	21	7.0	0	10	1.8
Jalen Sargent	3	2	12	6.0	0	7	4.0
Caleb Driskill	13	1	1	1.0	0	1	0.1
Nick Miles	11	1	11	11.0	0	11	1.0
Caleb Merritt	1	1	6	6.0	0	6	6.0
Total	13	156	1719	11.0	11	51	132.2
Opponents	13	261	2821	10.8	19	68	217.0

Punt Returns

Player	no.	yds	avg	td	lg
Caleb Cooley	2	10	5.0	0	10
Ryan Marquez	0	9	0.0	1	9
Wyatt Wieland	2	0	0.0	0	0
Cameron Stone	1	1	1.0	0	1
Total	5	20	4.0	1	10
Opponents	26	284	10.9	1	72

Interceptions

Player	no.	yds	avg	td	lg
Cameron Stone	2	38	19.0	1	38
Deron Harrell	1	0	0.0	0	0
Shae Suiaunoa	1	18	18.0	0	18
Wyett Ekeler	1	-2	-2.0	0	0
Jakorey Hawkins	1	0	0.0	0	0
Total	6	54	9.0	1	38
Opponents	12	109	9.1	0	40

Kick Returns

Player	no.	yds	avg	td	lg
Cameron Stone	7	154	22.0	0	37
Wyatt Wieland	6	145	24.2	0	29
Nick Miles	1	0	0.0	0	0
Micah Young	1	10	10.0	0	10
Total	15	309	20.6	0	37
Opponents	30	679	22.6	0	50

Fumble Returns

Player	no.	yds	avg	td	lg
DeVonne Harris	1	44	44.0	0	44
Deron Harrell	1	11	11.0	0	11
Easton Gibbs	1	0	0.0	1	0
Miles Williams	1	0	0.0	0	0
Keonte Glinton	1	0	0.0	0	0
Wyett Ekeler	1	0	0.0	0	0
Cole DeMarzo	1	0	0.0	0	0
Carson York	1	0	0.0	0	0
Total	8	55	6.9	1	44
Opponents	4	0	0.0	0	0



REVIE



2022-23 Wyoming Football **Individual Statistics All games**

Page 2/4 as of Jun 20, 2023

Scoring

<u>secring</u>									
				PAT					
Player	td	fg	kick	rush	rcv	pass	dxp	saf	pts
John Hoyland	-	22-25	28-28	-	-	-	-	-	94
Titus Swen	8	-	-	1	-	-	-	-	50
Treyton Welch	5	-	-	-	-	-	-	-	30
Wyatt Wieland	3	-	-	-	-	-	-	-	18
Andrew Peasley	2	-	-	-	-	-	-	-	12
Joshua Cobbs	2	-	-	-	-	-	-	-	12
Jordon Vaughn	2	-	-	-	-	-	-	-	12
Jayden Clemons	1	-	-	-	-	-	-	-	6
Alex Brown	1	-	-	-	-	-	-	-	6
Ryan Marquez	1	-	-	-	-	-	-	-	6
Easton Gibbs	1	-	-	-	-	-	-	-	6
Parker Christensen	1	-	-	-	-	-	-	-	6
Dawaiian McNeely	1	-	-	-	-	-	-	-	6
Will Pelissier	1	-	-	-	-	-	-	-	6
Cameron Stone	1	-	-	-	-	-	-	-	6
Total	30	22-25	28-28	1	0	0	0	0	276
Opponents	37	16-29	35-35	0	1	1	0	2	311

Field Goals

Player	fg	pct.	01-19	20-29	30-39	40-49	50-99	lg	blk
John Hoyland	22-25	88.0	1-1	8-8	5-6	4-5	4-5	55	0
Opponents	16-29	55.2	0-0	8-11	2-3	6-12	0-3	47	1

FG Sequence		
Team Name	Wyoming	Opponents
Illinois	(22),(46)	42,(27),51
Tulsa	(25),(55),44,(25),(30)	(32),(27),49,(25),43
Northern Colo.	(23),(41),(39),(35)	(32)
Air Force	(20)	53
BYU	(28)	(25)
San Jose St.	(42)	26,(40),29
New Mexico	(27),(19)	45,22
Utah St.	(43),55,(51)	
Hawaii	(34),(38)	36,(29),(20)
Colorado St.	37	(40),(23),40
Boise St.	(53)	41,(22),(47)
Ohio	(53),(29)	(43),53,(45),(46)

Numbers in (parentheses) indicate field goal was made

Total Offense

Player	g	plays	rush	pass	total	avg/g
Andrew Peasley	12	356	339	1574	1913	159.4
Titus Swen	12	207	1039	0	1039	86.6
Dawaiian McNeely	10	63	356	0	356	35.6
D.Q. James	9	40	346	0	346	38.4
Jayden Clemons	5	44	68	145	213	42.6
Joseph Braasch	8	29	91	0	91	11.4
Jordon Vaughn	1	16	67	0	67	67.0
Will Pelissier	9	6	38	0	38	4.2
Wyatt Wieland	13	6	19	0	19	1.5
Ryan Marquez	13	3	12	0	12	0.9
Sam Scott	12	3	11	0	11	0.9
Clayton Stewart	13	1	-12	0	-12	-0.9
Team	13	0	-16	0	-16	-1.2
Total	13	783	2358	1719	4077	313.6
Opponents	13	900	1995	2821	4816	370.5

Punting

Player	no.	yds	avg	lg	tb	fc	i20	50+	blk
Clayton Stewart	73	3194	43.8	67	10	22	21	19	0
Team	2	113	56.5	0	0	0	0	0	2
Total	75	3307	44.1	67	10	22	21	19	2
Opponents	66	2887	43.7	63	8	30	22	16	1

Kickoffs

tienesis								
Player	no.	yds	avg	tb	ob	retn	net	ydln
John Hoyland	63	3958	62.8	28	2			
Total	63	3958	62.8	28	2	29	39.1	25
Opponents	62	3912	63.1	39	3	15	39.2	25





2022-23 Wyoming Football Individual Statistics All games

Page 3/4 as of Jun 20, 2023

All Purpose

Player	g	rush	rcv	pr	kr	ir	total	avg/g
Titus Swen	12	1039	108	0	0	0	1147	95.6
Wyatt Wieland	13	19	299	0	145	0	463	35.6
Joshua Cobbs	12	0	407	0	0	0	407	33.9
D.Q. James	9	346	44	0	0	0	390	43.3
Dawaiian McNeely	10	356	0	0	0	0	356	35.6
Andrew Peasley	12	339	0	0	0	0	339	28.3
Treyton Welch	12	0	308	0	0	0	308	25.7
Cameron Stone	12	0	0	1	154	38	193	16.1
Parker Christensen	11	0	169	0	0	0	169	15.4
Will Pelissier	9	38	101	0	0	0	139	15.4
Joseph Braasch	8	91	25	0	0	0	116	14.5
Colin O'Brien	9	0	83	0	0	0	83	9.2
Alex Brown	12	0	69	0	0	0	69	5.8
Jayden Clemons	5	68	0	0	0	0	68	13.6
Jordon Vaughn	1	67	0	0	0	0	67	67.0
Ryan Marquez	13	12	44	9	0	0	65	5.0
John Michael Gyllenborg	12	0	21	0	0	0	21	1.8
Shae Suiaunoa	13	0	0	0	0	18	18	1.4
Jalen Sargent	3	0	12	0	0	0	12	4.0
Jackson Marcotte	12	0	11	0	0	0	11	0.9
Nick Miles	11	0	11	0	0	0	11	1.0
Sam Scott	12	11	0	0	0	0	11	0.9
Caleb Cooley	3	0	0	10	0	0	10	3.3
Micah Young	12	0	0	0	10	0	10	0.8
Caleb Merritt	1	0	6	0	0	0	6	6.0
Caleb Driskill	13	0	1	0	0	0	1	0.1
Wyett Ekeler	13	0	0	0	0	-2	-2	-0.2
Clayton Stewart	13	-12	0	0	0	0	-12	-0.9
Team	13	-16	0	0	0	0	-16	-1.2
Total	13	2358	1719	20	309	54	4460	343.1
Opponents	13	1995	2821	284	679	109	5888	452.9



RECORDS & HISTORY:



NCAA RECORDS

(The NCAA only recognizes regular-season totals, which are reflected here. School records throughout the rest of this section include bowl-game statistics.)



MARCUS HARRIS (#23) became the greatest receiver in NCAA history during his career from 1993-96. Harris set NCAA records for most yards receiving (4,518) and most 100-yard receiving games (24). He also became the first receiver in NCAA history to amass 1,400 yards receiving in three different seasons. For his performance, Harris was named the recipient of the 1996 Biletnikoff Award, signifying the top receiver in the country. Harris currently ranks No. 5 in NCAA history in career receiving yards.



ANDREW WINGARD (#28) concluded his Wyoming career with 454 career tackles. That tied him for the Mountain West Conference record, ranked him No. 2 on the Wyoming career list and ranked him No. 20 in NCAA history.

TOTAL MANAGER

Marcus Harris, Wide Receiver, 1993-96

Most Career Receiving Yards:No. 54,518 - 1993-96Most 1,400-Yard Receiving Seasons:Tie No. 13 - 1993-96Most Touchdown Receptions in a Career:Tie No. 2038 - 1993-96Single-Season Yards per Game:Tie No. 20137.5 - 1996

Ryan Yarborough, Wide Receiver, 1990-93

Most Career Receiving Yards:No. 84,357 - 1990-93Most Touchdown Receptions in a Career:Tie No. 742 - 1990-93

Highest Average Gain Per Reception (Min. 200 catches):

No. 1 19.0 - 1990-93 (229 for 4,357)

Single-Season Yards per Game: Tie No. 20 137.5 - 1993

Jerry DePoyster, Placekicker/Punter, 1965-67

Avg. FG Attempts Per Game in a Career (3 Years): No. 1 3.10 - 1965-67 (93 in 30).

Average Field Goal Attempts Per Game in a Season: No. 1 3.80 - 1966 (38 in 10).

Most Field Goal Attempts of 40 Yards or More in a Single Season:

No. 1 25 - 1966 (6 made)

Most Field Goal Attempts of 50 Yards or More in a Single Season:

No. 1 17 - 1966 (5 made)

Most Field Goals Made of 50 Yards or More in a Single Game:

Tie No. 1 3 - vs. Utah, Oct. 8, 1966 (54, 54 and 52, one of five players)

Aron Langley, Punter, 1996-98

Career Punting Average (150-249 Punts):

No. 24 44.7

Sean Fleming, Placekicker, vs. Arkansas State 1990 **Cory Wedel,** Placekicker, vs. Idaho 1996

Single-Game Field Goals Made:

Tie No. 3 6

Dan Christopoulos, Placekicker, 1976-78

Longest Field Goal Made: Tie No. 11 62 yards vs. Colorado State 1977

Kevin Lowe, Running Back, 1981-84

Highest Average Gain per Rush in a Single-Game (min. 10 rushes):

No. 1 30.2 - vs. South Dakota State, Nov. 10, 1984 (302 in 10)

Jay Novacek, Tight End, 1982-84

Highest Average Gain per Reception by a Tight End in a Single-Season:

No. 1 22.6 - 1984 (745 in 33)

Josh Wallwork, Quarterback, 1995-96

Career Passing Efficiency (400-499 completions): No. 15 152.7 rating - 1995-96

Brett Smith, Quarterback, 2011-13

Most Yards of Total Offense in a Single Game: No. 10 640 - vs. Hawai'i, Nov. 23,

2013 (498 passing, 142 rushing)

Quarterback Gaining 400 Yards Passing and 100 Yards Rushing in a Single Game (one of 13 players): 640 - vs. Hawai'i, Nov. 23, 2013 (498 passing, 142 rushing)

Brian Hendricks, Linebacker, 2008-11

Most Tackles in a Single Game: Tied No. 21 23 - vs. Air Force, Oct. 17, 2009

Andrew Wingard, Safety, 2016-18

Most Tackles in a Career:Tied No. 21454 Total Tackles - 2016-18Most Solo Tackles in a Career:No. 15274 Solo Tackles - 2015-18

John Hoyland, Place-kicker, 2020-present

Season Field Goals Made Per Game: No. 22 2.17 (13/14)

Season Field-Goal Percentage: No. 22 929
Field-Goal Percentage: 2020 annual champion 929

RECOR

(The NCAA only recognizes regular-season totals, which are reflected here. School records throughout the rest of this section include bowl-game statistics.)

INDIVIDUAL NGAA RANIMMS

Eddie Talboom, Tailback/Placekicker, 1948-50

Highest Average Points Scored per Game in a Career: No. 6 10.8 - 1948-50 (303 points in 28 games, 34 touchdowns and 99 extra points)

Season Points Per Game:

No. 21 14.4 - 1950

(130 points in 9 games, 15 touchdowns

Randy Welniak, Quarterback, 1984-88

A Quarterback Gaining 300 Yards Passing and 100 Yards Rushing in a Single-Game (one of several players):

467 Total Yards - vs. Air Force 1988 (359 Passing and 108 Rushing)

Brian Hill, Running Back, 2014-16

A player to rush for at least 200 yards and have at least 100 receiving yards in a game in NCAA history. (one of several):

281 yards rushing and 106 receiving vs. Fresno State 2014

┆┖╬╵┆╲╏╶┸Ѵ┇Ѵ┰⋒╓ӫҡѵӣ╓ӫ╱┇┆

RECEIVING

Marcus Harris, 1996, Average Receiving Yards Per Game, 137.50

(1,650 yards, 12 games)

Marcus Harris, 1994, Average Receiving Yards Per Game, 119.25

(1,431 yards, 12 games)

Ryan Yarborough, 1993, Total Receiving Yards, 1,512 yards (67 receptions) Ryan Yarborough, 1992, Total Receiving Yards, 1,351 yards (86 receptions)

Dewey McConnell, 1951, Total Receptions, 47 receptions (725 yards)

Jim Crawford, 1956, Total Rushing Yards, 1,104 yards (200 rushes)

TOTAL OFFENSE

Josh Wallwork, 1996, Total Offense, 350.75 yards per game (4,209 yards, 12 games)

FIELD GOALS

Bob Jacobs, 1969, Total Field Goals Made, 18 field goals (18 of 27, 1.8/game) Bob Jacobs, 1968, Total Field Goals Made, 14 field goals (14 of 29, 1.4/game) Jerry DePoyster, 1966, Total Field Goals Made, 13 field goals (13 of 38, 1.3/game)

KICKOFF RETURNS

Earl Ray, 1941, Total Kickoff Return Yards, 496 yards (23 kickoff returns)

PUNT RETURNS

Vic Washington, 1966, Total Punt Return Yards, 443 yards(34 punt returns)

INTERCEPTIONS

Brian Lee, 1997, Interception Average, 0.73 interceptions per game (8 in 11)

PUNTING

Jack Weil, 1983, Punting Average, 45.6 yards per punt (2369 in 52) Chuck Spaulding, 1951, Punting Average, 43.5 yards per punt (1610 in 37)



Ryan Yarborough

(#16) ranks No. 8 in NCAA history in total receiving yards (4,357). He led the nation in total receiving yards in both 1992 (1,351) and 1993 (1,512).



Brian Lee (#45) led the nation in 1997 in interception average, picking off eight passes in 11 contests, or 0.73 per game.

SCORING

Most Points Scored, Both Teams (Regulation or Overtime):

No. 4 135 - Nov. 12, 2016 at UNLV – UNLV 69, Wyoming 66 (30T) Most Points Scored in a Single Game: 103 - vs. Colorado State College

Nov. 5, 1949 (15 TDs, 13 XPt.)

Most Touchdowns Scored in a Game: 15 - vs. Colorado State College

Nov. 5, 1949 (9 Rush., 6 Pass.)

Most Extra Points Made Kicking 13 - vs. Colorado State College

in a Single-Game: Nov. 5, 1949

DEFENSE

Highest Average Rushing Yards Lost Per Game by Opponent in a Single Season: 70.1 - 1968 (701 in 10 games on 458 rushes)

Highest per Game Average of Opponent Turnovers in a Single Season: 5.44 - 1950 (49 in 9 games, one of four teams)

LONGEST SERIES

Wyoming vs. Colorado State - 24th longest series in NCAA History

Undefeated and Untied Teams 1967 (10-0), **1956** (10-0),

1950 (9-0)

Passing Offense 1996 359.2 yards per game **Total Defense**

1968 206.8 yards per game 1960 149.6 yards per game

Turnovers Forced **2017** 38 Turnover Margin

2017 14/38

Rushing Defense

42.3 yards per game 1967 38.5 yards per game

Kickoff Returns (Offense) 28.3 yards per game

82.4 yards per game

29.3 yards per game 1950

1948 27.4 yards per game **Punt Returns (Offense)**

1959 16.6 yards per game **Punting**

1962 42.6 yards per game

RECEIVING



Marcus Harris (#23) owns virtually every receiving record in University of Wyoming history most yards receiving in a career (4,518), career receptions (259), receiving yards in a single season (1,650), receptions in a single season (109), yards in a single game (260) and receptions in a single game (16). Harris also led the nation in receiving for two seasons, 1994 and 1996, and ranked second in 1995.

GARFER

		CAREER	YARDS			
Rk.	Player	Years	Yards	Rec.	Avg./Rec.	TDs
1.	Marcus Harris	1993-96	4518	259	17.4	38
2.	Ryan Yarborough	1990-93	4446	239	18.6	42
3.	Jovon Bouknight	2002-05	3626	250	14.5	29
4.	Wendell Montgomery	1996-99	2883	181	15.9	10
5.	Tanner Gentry	2013-16	2815	180	15.6	20
6.	Ryan McGuffey	2000-03	2679	231	11.6	13
7.	Dominic Rufran	2011-14	2487	203	12.3	15
8.	Malcom Floyd	2000-03	2411	186	13.0	14
9.	Steve Martinez	1979-82	2043	124	16.5	10
10.	Robert Herron	2010-13	2030	152	13.4	20

CAREER RECEPTIONS

Rk.	Player	Years	Rec.
1.	Marcus Harris	1993-96	259
2.	Jovon Bouknight	2002-05	250
3.	Ryan Yarborough	1990-93	239
4.	Ryan McGuffey	2000-03	231
5.	Dominic Rufran	2011-14	203
6.	Malcom Floyd	2000-03	186
7.	Wendell Montgomery	1996-99	181
8.	Tanner Gentry	2013-16	180
9.	Michael Ford	2004-07	156
² 10.	David Leonard	2007-10	153

AREER TOUCHDOWN RECEPTIONS

	Rk.	Player	Year	s		TD	S
	1.	Ryan Yarborough	1990	-93		42	
10.5	2.	Marcus Harris	1993	-96		38	
	3.	Jovon Bouknight	2002	-05		29	
	4.	Tanner Gentry	2013	-16		20	
		Robert Herron	2010)-13		20	
	6.	Anthony Sargent	1986	i-87		19	
	7.	Dominic Rufran	2011	-14		15	
×	8.	Jake Maulhardt	2013	-16		14	
		Malcom Floyd	2000	-03		14	
		Gene Huey	1965			14	
VSTOR		Dewey McConnell	1948			14	
. 🝣	. +	Par 1 11 - 1 CT					
I					N		
		SING	LE-SEAS	DN YAR	RDS		_
· 00	Rk.	Player	Season	Yards	Rec.	Avg./Rec.	T
C -	1.	Marcus Harris	1996	1650	109	15.1	1
	2.	Ryan Yarborough	1993	1584	75	21.1	1
7	3.	Marcus Harris	1994	1431	71	20.2	1
	4.	Marcus Harris	1995	1423	78	18.2	1
6	5.	Ryan Yarborough	1992	1351	86	15.7	1
	6.	Tanner Gentry	2016	1326	72	18.4	1
ECORDS	7.	Jovon Bouknight	2005	1116	77	14.5	1
	8.	Ryan Yarborough	1991	1081	53	20.4	1
	9.	Joyon Bouknight	2004	1075	63	17.1	

Smart Streon

SINGLE-SEASON YARDS							
Player	Season	Yards	Rec.	Avg./Rec.	TDs		
Marcus Harris	1996	1650	109	15.1	13		
Ryan Yarborough	1993	1584	75	21.1	16		
Marcus Harris	1994	1431	71	20.2	11		
Marcus Harris	1995	1423	78	18.2	14		
Ryan Yar <mark>boro</mark> ugh	1992	1351	86	15.7	12		
Tanner Gentry	2016	1326	72	18.4	14		
Jovon Bouknight	2005	1116	77	14.5	12		
Ryan Yarborough	1991	1081	53	20.4	13		
Jovon Bouknight	2004	1075	, 63	17.1	7		
. Shawn Wiggins	1990	1018	58	17.6	6		

	SINGLE-GAME Y	<u>Yards</u>	•	
Rk.	Player, Game and Year	Yards	Rec.	Avg.
1.	Marcus Harris, vs. Fresno State 1994	260	10	26.0
2.	James Loving, vs. Houston 1987	247	6	41.2
3.	Ryan Yarborough, vs. Air Force 1993	241	7	34.4
4.	Scottie Vines, vs UNLV 2002	237	10	23.7
5.	Marcus Harris, vs. Iowa State 1996	223	16	13.9
6.	Chris McNeill, vs. Idaho 2012	219	8	27.4
7.	Ryan Yarborough, vs. San Diego State 1991	218	8	27.3
8.	Ryan Yarborough, vs. San Diego State 1993	217	10	21.7
9.	Ryan Yarborough, vs. UTEP 1993	213	10	21.3
10.	Ryan Yarborough, vs. Brigham Young 1991	205	11	18.6

SINGLE-GAME RECEPTION LEADERS

Rk.	Player, Game and Year	Rec.	Yards
1.	Marcus Harris, vs. Iowa State 1996	16	223
	Marcus Harris, vs. Colorado State 1996	16	191
3.	Brent Tillman, vs. San Diego State 1994	15	184
	Ryan McGuffey, vs. UNLV 2001	15	144
5.	Jovon Bouknight, vs. San Diego St. 2005	14	143
	Malcom Floyd, vs. San Diego St. 2003	14	120
7.	Ryan Yarborough, vs. Air Force 1992	13	202
	Ryan Yarborough, vs. BYU 1992	13	201
	Marcus Harris, vs. Air Force 1996	13	145
	Ryan McGuffey, vs. Kansas 2003	13	135
	David Leonard, vs. Florida Atlantic 2009	13	97

SUXIXAXIN AXID MIGGETHANIFOUS

TOTAL YARDS

4518 - Marcus Harris, 1993-96 Career: Single-Season: 1650 - Marcus Harris, 1996

Single-Game: 260 - Marcus Harris, vs. Fresno State 1994

AVERAGE YARDS PER GAME

Career: 98.2 - Marcus Harris, 1993-96 (4518 in 46) Single-Season: 137.5 - Marcus Harris, 1996 (1650 in 12)

AVERAGE YARDS PER RECEPTION

21.7 -Isiah Neyor, 2019-21 (1,126 in 19,20,21) Career: Single-Season: 24.7 - Archie Gray, 1973 (988 in 40) Single-Game: 47.5 - Josh Barge, vs. Ole Miss 2004 (95 in 2)

43.0 - Josh Doctson, vs. Colorado St. 2011 (129 in 3)

TOTAL RECEPTIONS

Career: 259 - Marcus Harris, 1993-96 Single-Season: 109 - Marcus Harris, 1996

Single-Game: 16 -Marcus Harris, vs. Iowa State, 1996, and CSU, 1996

AVERAGE RECEPTIONS PER GAME

Career: 5.6 -Marcus Harris, 1993-96 (259 in 46) Single-Season: 9.1 -Marcus Harris, 1996 (109 in 12)

TOTAL TOUCHDOWN RECEPTIONS

Career: 42 -Ryan Yarborough, 1990-93 Single-Season: 16 -Ryan Yarborough, 1993 Single-Game: 4 -Robert Herron, vs. Hawai'i 2013 4 - Marcus Harris, vs. Oklahoma State 1995

AVERAGE TOUCHDOWN RECEPTIONS PER GAME

Career: 0.9 -Ryan Yarborough, 1990-93 (42 in 46) 1.3 -Ryan Yarborough, 1993 (16 in 12) Single-Season:

CONSECUTIVE GAMES WITH AT LEAST ONE RECEPTION

Career: 49 -Dominic Rufran, vs. Weber State 2011 to New Mexico 2014 47 -Jovon Bouknight, vs. Tennessee 2002 to SDSU 2005

41 -Wendell Montgomery, vs. W. Michigan 1996 to SDSU 1999

Single-Season: 14 -Tanner Gentry, 2016

PASSING



Casey Bramlet (#14) holds the UW career record for passing yards. Bramlet, who played from 2000-03, concluded his career with 9,684 yards passing.

FAREER

	CAREER YARDS							
Rk.	Player 💮 🔪	Years	Yards	Att.	Comp.	%	Int.	TDs
1.	Casey Bramlet	2000-03	9684	1378	767	.557	48	56
2.	Brett Smith	2011-13	8834	1212	751	.619	28	76
3.	Tom Corontzos	1988-91	7945	1066	579	.543	39	48
4.	Jay Stoner	1997-2000	7674	1112	638	.574	39	37
5.	Josh Wallwork	1995-96	6453	729	449	.616	28	54
6.	Joe Hughes	1992-93	6078	787	452	.574	26	38
7.	Corey Bramlet	2002-05	5149	717	417	.582	31	29
8.	Josh Allen	2015-17	5066	649	365	.562	21	44
9.	Scott Runyan	1984-87	4817	675	319	.473	32	36
10.	Craig Burnett	1986-87	4373	667	378	.567	22	34

CAREER PASS ATTEMPTS

	Rk.	Player	Years	Att.	%
	1.	Casey Bramlet	2000-03	1378	.557
	2.	Brett Smith	2011-13	1212	.619
	3.	Jay Stoner	1997-2000	1112	.574
	4.	Tom Corontzos	1988-91	1066	.543
0	5.	Joe Hughes	1992-93	787	.574
9	6.	Josh Wallwork	1995-96	729	.616
	7.	Corey Bramlet	2002-05	717	.582
	8.	Scott Runyan	1984-87	675	.473
	9.	Craig Burnett	1986-87	667	.567
	10.	Karsten Sween	2006-09	655	.580
1					
	_	CARE	FR PASS C	NMPI FTI	nns
,	DI.	CARE		OMPLETI	
ch	Rk.	Player	Years	Comp.	%
60	1.5	Player Casey Bramlet	Years 2000-03	Comp. 767	% .557
60	1. 2.	Player	Years	Comp.	%
38	1.5	Player Casey Bramlet	Years 2000-03	Comp. 767	% .557
1880	1. 2.	Player Casey Bramlet Brett Smith	Years 2000-03 2011-13	Comp. 767 751	% .557 .619
RDS & 1	1. 2. 3.	Player Casey Bramlet Brett Smith Jay Stoner	Years 2000-03 2011-13 1997-2000	Comp. 767 751 638	% .557 .619 .574
ORDS & I	1. 2. 3. 4.	Player Casey Bramlet Brett Smith Jay Stoner Tom Corontzos	Years 2000-03 2011-13 1997-2000 1988-91	Comp. 767 751 638 579	% .557 .619 .574 .543
CORDS & 1	1. 2. 3. 4. 5.	Player Casey Bramlet Brett Smith Jay Stoner Tom Corontzos Joe Hughes	Years 2000-03 2011-13 1997-2000 1988-91 1992-93	Comp. 767 751 638 579 452	% .557 .619 .574 .543 .574
CORDS & 1	1. 2. 3. 4. 5. 6.	Player Casey Bramlet Brett Smith Jay Stoner Tom Corontzos Joe Hughes Josh Wallwork	Years 2000-03 2011-13 1997-2000 1988-91 1992-93 1995-96	Comp. 767 751 638 579 452 449	% .557 .619 .574 .543 .574 .616
FEORDS & 1	1. 2. 3. 4. 5. 6. 7.	Player Casey Bramlet Brett Smith Jay Stoner Tom Corontzos Joe Hughes Josh Wallwork Corey Bramlet	Years 2000-03 2011-13 1997-2000 1988-91 1992-93 1995-96 2002-05	Comp. 767 751 638 579 452 449 417	% .557 .619 .574 .543 .574 .616

	CARE	ER PASS (COMPLETIO	JNS
k.	Player	Years	Comp.	%
1	Casey Bramlet	2000-03	767	.557
	Brett Smith	2011-13	751	.619
	Jay Stoner	1997-2000	638	.574
	Tom Corontzos	1988-91	579	.543
	Joe Hughes	1992-93	452	.574
i.	Josh Wallwork	1995-96	449	.616
	Corey Bramlet	2002-05	417	.582
	Karsten Sween	2006-09	380	.580
١.	Craig Burnett	<u>1986-87</u>	378	.567
0.	Josh Allen	2015-17	365	.562

FAREER

	CARI	EER TOUCHD	OWN	PASSES
Rk.	Player	Years	TDs	
1.	Brett Smith	2011-13	76	
2.	Casey Bramlet	2000-03	56	
3.	Josh Wallwork	1995-96	5 4	
4.	Tom Corontzos	1988-91	48	
5.	Josh Allen	2015-17	44	
6.	Joe Hughes	1992-93	38	
7.	Jay Stoner	1997-2000	37	
8.	Scott Runyan	1984-87	36	
9.	Craig Burnett	1986-87	34	
10.	Corey Bramlet	2002-05	29	
	,			

		2TM	GLE-5	EASU	AY P	KDS			
Rk.	Player		Season	Yards	Att.	Comp.	%		TDs
1.	Josh Wallwork		1996	4090	458	286	.624		33
2.	Brett Smith		2013	3375	458	293	.627		29
3.	Joe Hughes		1993	3372	414	236	.570		24
4.	Casey Bramlet		2002	3290	464	277	.597		24
5.	Josh Allen		2016	3203	373	209	.560		28
6.	Craig Burnett		1987	3131	467	258	.552		21
7.	Casey Bramlet		2001	3069	432	225	.521		9
8.	Casey Bramlet		2003	3037	425	241	.567		22
9.	Tom Corontzos		1990	2956	399	211	.529	٠.	1 5
10.	Tom Corontzos		1991	2868	363	203	.559		1 9 •

SINGLE-CAME

SINGLE-GAME YARDS

			Att			
Rk.	Player, Game and Year	Yards	Comp.	%	Int.	TDs
1.	Brett Smith, vs. Hawai'i 2013	498	48-29	.604	0	_ 7
2.	Josh Wallwork, vs. Idaho 1996	485	53-29	.547	1	3
3.	Josh Wallwork, vs. AFA 1996	453	45-33	.733	0	1
	Casey Bramlet, vs. UNLV 2002	453	55-33	.600	1	5
5.	Craig Burnett, vs. OSU 1987	441	54-34	.630	1	2
6.	John Gustin, vs. UNM 1994	427	36-24	.667	1	1
7.	Joe Hughes, vs. UTEP 1993	422	42-26	.619	0	3
	Casey Bramlet, vs. Utah State 2001	422	38-22	.579	0	2
9.	Tom Corontzos, vs. SDSU 1990	421	32-20	.625	0	3
10.	Brett Smith, vs. UNLV 2012	412	33-25	.757	0	3

SUMMARY AND MISCELLANGOUS

TOTAL YARDS

9684 Casey Bramlet, 2000-03 Career: 4090 Josh Wallwork, 1996 Single-Season: Single-Game: 498 Brett Smith, vs. Hawai'i 2013

AVERAGE YARDS PER GAME

293.3 Josh Wallwork, 1995-96 (6453 in 22) Career: Single-Season: 340.8 Josh Wallwork, 1996 (4,090 in 12)

AVERAGE YARDS PER PASS ATTEMPT

Josh Wallwork, 1995-96 (6453 in 729) Career (Min. 200 Att.): 8.9 Single-Season (Min. 100 Att.): Eddie Talboom, 1950 (920 in 100) 9.2 15.3 Josh Wallwork, vs. UNLV 1996 (305 in 20) Single-Game (Min. 15 Att.):

AVERAGE YARDS PER PASS COMPLETION

Career (Min. 134 Comp.): Steve Cockreham, 1971-73 (2,702 in 153) 17.7 Single-Season (Min. 67 Comp.): 19.9 Scott Runyan, 1984 (1353 in 68) Single-Game (Min. 10 Comp.): 25.4 Gary Fox, vs. Arizona 1971(305 in 12)

TOTAL PASS ATTEMPTS

Career: Single-Season:	1378 467	Casey Bramlet, 2000-03 Brett Smith, 2013
	467	Craig Burnett, 1987
Single-Game:	65	Craig Burnett, vs. San Diego State 1986

PASSING

Suximain and Miscellanicous

AVERAGE PASS ATTEMPTS PER GAME

 Career:
 39.2
 Craig Burnett, 1986-87 (667 in 17)

 Single-Season:
 39.3
 Casey Bramlet, 2001 (432 in 11)

TOTAL PASS COMPLETIONS

 Career:
 767
 Casey Bramlet, 2000-03

 Single-Season:
 293
 Brett Smith, 2013

Single-Game: 37 Corey Bramlet, vs. San Diego State 2005 37 Craig Burnett, vs. San Diego State 1986

AVERAGE PASS
COMPLETIONS PER GAME

 Career:
 22.2
 Craig Burnett, 1986-87 (378 in 17)

 Single-Season:
 24.4
 Brett Smith, 2013 (293 in 12)

HIGHEST PASS-COMPLETION PERCENTAGE

 Career (Min. 200 Comp.):
 61.9%
 Brett Smith, 2011-13 (751 of 1212)

 Single-Season (Min. 100 Comp.):
 63.1%
 Cameron Coffman, 2015 (152 of 241)

 Single-Game (Min. 10 Comp.):
 90.9%
 Gary Fox, vs. AFA 1969 (10 of 11)

TOTAL TOUCHDOWN PASSES

Career: 76 Brett Smith, 2011-13
Single-Season: 33 Josh Wallwork, 1996
Single-Game: 7 Brett Smith, vs. Hawai'i 2013

AVERAGE TOUCHDOWN PASSES PER GAME

Career: 2.5 Josh Wallwork, 1995-96 (54 in 22) **Single-Season:** 2.8 Josh Wallwork, 1996 (33 in12)

PASS ATTEMPTS WITHOUT BEING INTERCEPTED

Consecutive: 183 Brett Smith, 10/20/12 to 8/31/13 Single-Game: 51 Casey Bramlet, vs. Air Force 2003

LOWEST PERCENTAGE OF PASS INTERCEPTIONS THROWN

Career (Min. 200 Att.): 2.30% Brett Smith, 2011-13 (28 of 1212) **Single-Season** (Min. 100 Att.): 1.38% Phil Davis, 1981 (2 of 145)

MOST PASS INTERCEPTIONS THROWN

Career: 48 Casey Bramlet, 2000-03 Single-Season: 21 Rick Costello, 1974

Single-Game: 6 Rick Costello, vs. Arizona 1974 6 Casey Bramlet, vs. SDSU 2001

HIGHEST AVERAGE PASS INTERCEPTIONS THROWN PER GAME

Career: 1.3 Craig Burnett, 1986-87 (22 in 17) **Single-Season:** 1.9 Rick Costello, 1974 (21 in 11)

LONGEST PASS PLAY

93 – Brett Smith to Robert Herron, vs. San Jose State 2013

PASSING EFFICIENCY

Single Season: Josh Allen, 127.78


Joe Hughes (#7) ranks sixth on the Wyoming career passing yardage list. Hughes had the third best singleseason passing total in school history when he threw for 3,372 yards in



Josh Wallwork (#7) became the first player in Wyoming history to pass for more than 4,000 yards in a single season (4,090 in 1996), and was one of the most accurate passers in school history, completing 61.6 percent of his passes from 1995-96. In 1996, he guided Wyoming's offense to the No. 1-ranking in the NCAA in passing. He ranks 10th in NCAA history in career passing efficiency, with a rating of 152.7.



RUSHING



an.		CAREE	R YARDS				
Rk.	Player	Years	Yards	Att.	Avg./Att	t. TDs	
1.	Brian Hill	2014-16	4,287	775	5.5	35	
2.	Xazavian Valladay	2018-21	3,281	626	5.2	19	
3.	Devin Moore	2005-08	2,963	553	5.4	15	
4.	Ryan Christopherson	1991-94	2,906	585	5.0	19	
5.	Wynel Seldon	2005-08	2,672	636	4.2	22	
6.	Marques Brigham	1995-98	2,605	595	4.4	25	
7.	Shaun Wick	2012-16	2,533	516	4.9	21	
8.	Gerald Abraham	1984-87	2,278	456	5.0	17	
9.	Derek Armah	2000-03	2,190	572	3.8	15	
10.	Kevin Lowe	1981-84	2.188	327	6.7	26	

CAREER RUSHING TOUCHDOWNS

		OMITTEE IN	COLLETION		DO 11
	Rk.	Player	Years		TDs
	<u>•</u> 1.	Brian Hill	2014-16		35
<u> </u>	2.	Eddie Talboom	1948-50		34
	3.	Phil Davis	1978-81		30
Sant To a	4.	Alvester Alexander	2009-11		27
* * * * *	5.	Kevin Lowe	1981-84		26
		Walt Goffigan	1980-83		26
	7.	Marques Brigham	1995-98		25
	8.	Wynel Seldon	2005-08		22
	9.	Shaun Wick	2012-16		21
	10.	Brett Smith	2011-13		20
×					
0					V
					N.
S		SING	LE-SEASO	N YAR	DS
	Rk.	Player	Carre	Vende	Att.
		Tayer	Season	Yards	ALL.
, T.	1.	Brian Hill	2016	1,860	349
C.L	1. <u>.</u> 2.				
60		Brian Hill Brian Hill	2016	1,860	349
60	2. 3. 4.	Brian Hill	2016 2015	1,860 1,631	349 281
18 8 H	2. 3.	Brian Hill Brian Hill Ryan Christopherson	2016 2015 1994	1,860 1,631 1455	349 281 300
DS & H	2. 3. 4.	Brian Hill Brian Hill Ryan Christopherson Nico Evans	2016 2015 1994 2018	1,860 1,631 1455 1325	349 281 300 203
IRDS & H	2. 3. 4. 5.	Brian Hill Brian Hill Ryan Christopherson Nico Evans Gerald Abraham Devin Moore	2016 2015 1994 2018 1987	1,860 1,631 1455 1325 1305	349 281 300 203 238
ORDS & H	2. 3. 4. 5. 6.	Brian Hill Brian Hill Ryan Christopherson Nico Evans Gerald Abraham Devin Moore Xazavian Valladay	2016 2015 1994 2018 1987 2008	1,860 1,631 1455 1325 1305 1301	349 281 300 203 238 249
CORDS & H	2. 3. 4. 5. 6. 7.	Brian Hill Brian Hill Ryan Christopherson Nico Evans Gerald Abraham Devin Moore Xazavian Valladay Myron Hardeman	2016 2015 1994 2018 1987 2008 2019	1,860 1,631 1455 1325 1305 1301 1265	349 281 300 203 238 249 247
ECORDS & H	2. 3. 4. 5. 6. 7.	Brian Hill Brian Hill Ryan Christopherson Nico Evans Gerald Abraham Devin Moore Xazavian Valladay Myron Hardeman Dabby Dawson	2016 2015 1994 2018 1987 2008 2019 1977	1,860 1,631 1455 1325 1305 1301 1265 1165	349 281 300 203 238 249 247 186
RECORDS & H	2. 3. 4. 5. 6. 7. 8	Brian Hill Brian Hill Ryan Christopherson Nico Evans Gerald Abraham Devin Moore Xazavian Valladay Myron Hardeman	2016 2015 1994 2018 1987 2008 2019 1977 1988	1,860 1,631 1455 1325 1305 1301 1265 1165 1119	349 281 300 203 238 249 247 186 151

Smar-Senson

SINGLE-SEASON YARDS								
Rk.	Player	Season	Yards	Att.	Avg./At	t. TDs		
1.	Brian Hill	2016	1,860	349	5.3	22		
2.	Brian Hill	2015	1,631	281	5.8	6		
3.	Ryan Christopherson	1994	1455	300	4.9	10		
4.	Nico Evans	2018	1325	203	6.5	8		
5.	Gerald Abraham	1987	1305	238	5.5	13		
6.	Devin Moore	2008	1301	249	5.2	7		
7.	Xazavian Valladay	2019	1265	247	5.1	6		
8	Myron Hardeman	1977	1165	186	6.3	9		
9.	Dabby Dawson	1988	1119	151	7.4	9		
10.	Marques Brigham	1998	1114	259	4.3	9		

CTM	CI	E .	CA	N/I E	· VA	RDS
2TIA	GL	.E-	GΑ	WI -	- T/A	KND

Rk.	Player, Game and Year	Yards	Att.	TDs
1.	Kevin Lowe, vs. South Dakota State 1984	302	10	3
2.	Brian Hill, vs. Nevada 2016	289	29	3
3.	Brian Hill, vs. Fresno State 2014	281	23	2
4.	Ryan Christopherson, vs. UTEP 1994	244	27	1
5.	Brian Hill, vs. Eastern Michigan 2015	242	21	2
6.	Shaun Wick, vs. San Jose State 2013	234	17	1
	Devin Moore, vs. San Diego State 2008	234	24	3
8.	Brian Hill, vs. UNLV 2015	232	35	1
9.	Myron Hardeman, vs. San Diego State 1978	230	29	0
10.	Dave Evans, vs. Colorado State 1984	228	29	2

SUMMARY AND MISCELLANGOUS

TOTAL YARDS

Brian Hill, 2014-16 4287 Career: Single-Season: 1860 Brian Hill, 2016

Single-Game: Kevin Lowe, vs. South Dakota State 1984 302

AVERAGE YARDS PER GAME

112.8Brian Hill, 2014-16 (4287 in 775) Career: 135.9Brian Hill, 2015 (1631 in 12) Single-Season:

AVERAGE YARDS PER RUSH

Career (Min. 200 Rushes): 6.7 Kevin Lowe, 1981-84 (2188 in 327) **Single-Season** (Min. 100 Rushes): 8.0 Kevin Lowe, 1984 (857 in 107) Single-Game (Min. 10 Rushes): 30.2 Kevin Lowe, vs. South Dakota State 1984

(302 in 10)

TOTAL RUSHES

Career:	775	Brian Hill, 2014-16
Single-Season:	349	Brian Hill, 2016
Single-Game:	37	Ryan Christopherson, vs. NE Louisiana 1994
-	37	Steve Cockreham, vs. Arizona State 1972

AVERAGE RUSHES PER GAME

Brian Hill, 2014-16 (775 in 28) Career: 20.4 Single-Season: Ryan Christopherson, 1994 (300 in 12) 25.0

TOTAL TOUCHDOWNS RUSHING

Brian Hill, 2014-16 Career: 35 Single-Season: Brian Hill, 2016 Single-Game: Alvester Alexander, 2010

AVERAGE TOUCHDOWNS **RUSHING PER GAME**

Brian Hill, 2014-16 (35 in 38) Career: Phil Davis, 1978-81 (30 in 33) 0.9 Single-Season: Brian Hill, 2016 (22 in 14) 1.6

MOST 100-YARD RUSHERS IN ONE GAME

3 - Alvester Alexander (151), Robert Herron (122) and Austyn Carta-Samuels (119) vs. New Mexico 2010 3 - Len Sexton (151), Jermaine McDowell (122) and Marques Brigham (117) vs. SDSU 1995

LONGEST RUSH

98 - Titus Swen, vs. Utah State 2021



In 2016, BRIAN HILL set the career rushing record with 4,287 yards, becoming the first Cowboy to ever surpass 3,000 yards rushing. He also broke his own single-season rushing record with 1,860 yards, as well as breaking the career rushing touchdowns record (35) and single-season rushing touchdowns record (22).

TOTAL OFFENSE



Brett Smith (#16) totaled 10,365 yards of total offense in his stellar career, which spanned from 2011-13. He became UW's all-time leader in that category after his junior season.

EAREER

CAREER YARDS

			iotai	NO. OT	yaras	yaras	
Rk.	Player	Years	Yards	Plays	Passing	Rushing	TDsR
1.	Brett Smith	2011-13	10365	1590	8834	1531	97
2.	Casey Bramlet	2000-03	9575	1674	9684	-109	70
3.	Tom Corontzos	1988-91	7642	1392	7945	-303	54
4.	Jay Stoner	1997-2000	7523	1387	7674	-151	44
5.	Josh Wallwork	1995-96	6753	845	6453	300	60
6.	Joe Hughes	1992-93	6249	944	6078	161	49
7.	Phil Davis	1978-81	5951	1112	4123	1828	53
8.	Josh Allen	2015-17	5833	604	5066	767	57
8.	Corey Bramlet	2002-05	5507	920	5149	358	36
9.	Scott Runyan	1984-87	5490	975	4817	673	45

TDsR — Stands for Touchdowns-Responsible-For, it includes all touchdown passes thrown by the individual and all touchdowns scored rushing by the individual.

SINGLE-SEASON

SINGLE-SEASON YARDS

		Total	Yards	Yards	
Player	Season	Yards	Passing	Rushing	TDsR
Josh Wallwork	1996	4209	4090	119	35
Brett Smith	2013	3948	3375	573	33
Josh Allen	2016	3726	3203	523	35
Joe Hughes	1993	3406	3372	34	28
Brett Smith	2011	3332	2622	710	30
Casey Bramlet	2002	3325	3290	35	29
Randy Welniak	1988	3206	2791	415	37
Craig Burnett	1987	3086	3131	-45	23
Brett Smith	2012	3085	2837	248	33
Casey Bramlet	2001	3048	3069	-21	15
	Josh Wallwork Brett Smith Josh Allen Joe Hughes Brett Smith Casey Bramlet Randy Welniak Craig Burnett Brett Smith	Josh Wallwork 1996 Brett Smith 2013 Josh Allen 2016 Joe Hughes 1993 Brett Smith 2011 Casey Bramlet 2002 Randy Welniak 1988 Craig Burnett 1987 Brett Smith 2012	Player Season Yards Josh Wallwork 1996 4209 Brett Smith 2013 3948 Josh Allen 2016 3726 Joe Hughes 1993 3406 Brett Smith 2011 3332 Casey Bramlet 2002 3325 Randy Welniak 1988 3206 Craig Burnett 1987 3086 Brett Smith 2012 3085	Player Season Yards Passing Josh Wallwork 1996 4209 4090 Brett Smith 2013 3948 3375 Josh Allen 2016 3726 3203 Joe Hughes 1993 3406 3372 Brett Smith 2011 3332 2622 Casey Bramlet 2002 3325 3290 Randy Welniak 1988 3206 2791 Craig Burnett 1987 3086 3131 Brett Smith 2012 3085 2837	Player Season Yards Passing Rushing Josh Wallwork 1996 4209 4090 119 Brett Smith 2013 3948 3375 573 Josh Allen 2016 3726 3203 523 Joe Hughes 1993 3406 3372 34 Brett Smith 2011 3332 2622 710 Casey Bramlet 2002 3325 3290 35 Randy Welniak 1988 3206 2791 415 Craig Burnett 1987 3086 3131 -45 Brett Smith 2012 3085 2837 248

TDsR — Stands for Touchdowns-Responsible-For, it includes all touchdown passes thrown by the individual and all touchdowns scored rushing by the individual.

RECORDS & HISTORY

Smart Tuxt

SINGLE-GAME YARDS

		lotai	NO. OT	yards	yards	
Rk.	Player, Game and Year	Yards	Plays /	Pass.	Rush.	TDsR
1.	Brett Smith, vs. Hawai'i 2013	640	67	498	142	8
2.	Josh Wallwork, vs. Idaho 1996	482	57	485	-3	3
3.	Josh Wallwork, vs. AFA 1996 476	53	453	23	1	
4.	Randy Welniak, vs. AFA 1988	467	54	359	108	4
5.	Joe Hughes, vs. UTEP 1993	447	46	422	25	4
6.	Casey Bramlet, vs. UNLV 2002	442	69	453	-11	5
7.	Tom Corontzos, vs. SDSU 1990	439	37	421	18	4
	Craig Burnett, vs. OSU 1987	439	58	441	-2	2
9.	Casey Bramlet, vs. Utah St. 2001	433	44	422	11	2
10.	John Gustin, vs. SDSU 1994	419	50	401	18	5

TDsR — Stands for Touchdowns-Responsible-For, it includes all touchdown passes thrown by the individual and all touchdowns scored rushing by the individual.

SUMMARY AND MISCELLANGOUS

TOTAL YARDS

 Career:
 10365
 Brett Smith, 2011-13

 Single-Season:
 4209
 Josh Wallwork, 1996

 Single-Game:
 640
 Brett Smith, vs. Hawai'i 2013

AVERAGE YARDS PER GAME

Career: 307.0 Josh Wallwork, 1995-96 (6753 in 22) **Single-Season:** 350.8 Josh Wallwork, 1996 (4209 in 12)

AVERAGE YARDS PER PLAY

Career: 8.0 Josh Wallwork, 1995-96 (6753 in 845) **Single-Season:** 8.0 Josh Wallwork, 1996 (4209 in 525)

TOTAL PLAYS

Career:1674Casey Bramlet, 2000-03Single-Season:592Brett Smith, 2013

Single-Game: 75 Casey Bramlet, vs. UNLV 2001

AVERAGE PLAYS PER GAME

Career: 45.5 Brett Smith, 2011-13 (1593 in 35) **Single-Season:** 49.3 Brett Smith, 2013 (592 in 12)

TOTAL POINTS RESPONSIBLE FOR (POINTS SCORED AND PASSED FOR)

Career: 582 Brett Smith, 2011-13

(Passed for 76 TDs, rushed for 20 and caught one TD)

Single-Season: 222 Randy Welniak, 1988

(Scored 16 TDs rushing and passed for 21 TDs)

Single-Game: 48 Brett Smith, vs. Hawai'i 2013

(Passed for seven TDs and rushed for one)

AVERAGE POINTS RESPONSIBLE FOR PER GAME

Career: 16.6 Brett Smith, 2011-13 (582 in 35) **Single-Season:** 19.8 Eddie Talboom, 1950 (178 in 9)



Josh Wallwork *led the nation in total offense in*1996, averaging 350.8 yards per

1996, averaging 350.8 yards per game, while quarterbacking the Cowboy offense to a No. 1 national ranking in passing.



Randy Welniak was the 1988 WAC Offensive Player of the Year.



Cooper Rothe (#40) is the greatest

scorer in University of Wyoming history.

CAREER POINTS SCORED

(Touchdowns scored receiving and rushing plus extra points and field goals.)

				Extra	Field	Total
Rk.	Player, Position	Years	TDs	Points	Goals	Points
1.	Cooper Rothe, pk	2016-19	0	165	59	342
2.	Sean Fleming, pk	1988-91	0	153	57	324
3.	Eddie Talboom, rb-pk	1948-50	34	99	0	303
4.	Cory Wedel, pk	1994-97	0	139	54	301
5.	Ryan Yarborough, wr	1990-93	42	2	0	256
6.	Marcus Harris, wr	1993-96	38	0	0	228
T7.	John Hoyland, pk	2020-Prese	ent 0	84	45	219
	Deric Yaussi, pk	2002-05	0	102	39	219
9.	Brian Hill, rb	2014-16	35	0	0	210
10.	Stuart Williams, pk	2011-14	0	119	23	188
	CAREED.	TOUCHD	OWN	000	DED	

CAREER TOUCHDOWNS SCORED

(Touchdowns			

	Rk.	Player	Years	TDs
	1.	Ryan Yarborough	1990-93	42
	2.	Marcus Harris	1993-96	38
~	3.	Brian Hill	2014-16	35
	4.	Eddie Talboom	1948-50	34
10R	5.	Jovon Bouknight	2002-05	30
		Phil Davis	1978-81	30
S	7.	Alvester Alexander	2009-11	27
	8.	Kevin Lowe	1981-84	26
I		Walt Goffigan	1980-83	26
	10.	Shaun Wick	2012-16	24
ab	d) e			
0-			האין הניגדי	<u>당(타</u> 감
ORDS		ТО	TAL POINTS	SCORE
	Care	eer: 342 Coope	er Roth, 2016-19	
	Sing	le-Season: 132 Brian	Hill, 2016 (22 TDs	3)
2	Sing	jle-Game: 30 Alvest	ter Alexander, vs.	Colorado
		AVEDACE	DOINTE CCO	DED D

BUCETALLEDER M COAN TRAVILLA

TOTAL POINTS SCORED

Single-Game: 30 Alvester Alexander, vs. Colorado State, 2010 (5 TDs)

AVERAGE POINTS SCORED PER GAME

10.8 Eddie Talboom, 1948-50 (303 in 28) Single-Season: 14.4 Eddie Talboom, 1950 (130 in 9)

TOTAL TOUCHDOWNS SCORED

Career: Ryan Yarborough, 1990-93

Single-Season: Brian Hill, 2016 22

Single-Game: Alvester Alexander, vs. Colorado State, 2010

AVERAGE TOUCHDOWNS SCORED PER GAME Eddie Talboom, 1948-50 (34 in 28) Career: 1 2

Single-Season: 1.7 Eddie Talboom, 1950 (15 in 9)

TOTAL POINTS SCORED BY KICKING (Extra Points and Field Goals)

Cooper Rothe, 2016-19 (58 Field goals, 160 Extra Points) Career: 342 Single-Season: 110 Sean Fleming, 1988 (17 Field goals, 59 Extra Points) Single-Game: 20 Cory Wedel, vs. Idaho 1996 (6 Field goals, 2 Extra Points) 20 Sean Fleming, vs. Arkansas State 1990 (6 FGs, 2 XPTs)

AVERAGE POINTS SCORED BY KICKING

Sean Fleming, 1988-91 (324 in 48) Career: 6.8 Single-Season: 9.16 John Hoyland, 2020 (55 in 6)

TOTAL EXTRA-POINT ATTEMPTS

Cooper Rothe, 2016-19 Career: 169 Single-Season: 64 Cooper Rothe, 2016

Cory Wedel, vs. Hawai'i 1996; Steve Tobin, vs. UTEP 1981 Single-Game:

Eddie Talboom, vs. Colorado State College 1949

Eddie Talboom, vs. Idaho State 1949

EXTRA-POINT ATTEMPTS PER GAME

Eddie Talboom, 1948-50 (133 in 28) Career: 4.8 Single-Season: 5.0 Eddie Talboom, 1950 (45 in 9)

TOTAL EXTRA POINTS MADE Cooper Rothe, 2016-19 Career: 165

Single-Season: 64 Cooper Rothe, 2016

Single-Game: Cory Wedel, vs. Hawai'i 1996; Steve Tobin, vs. UTEP 1981

AVERAGE **EXTRA POINTS MADE PER GAME**

Cory Wedel, 1994-97 (139 in 41) Career: 3.4

Single-Season: 4.6 Cooper Rothe, 2016 (64 in 14)

HIGHEST PERCENTAGE OF EXTRA POINTS MADI

Cory Wedel, 1994-97 (139 of 140) Career: 99.0%

John Hoyland, 2022 (28-28); John Hoyland, 2021 (40-40); Single-Season: 100.0%

John Hoyland, 2021 (16-16); Cooper Rothe, 2016 (64 of 64); Stuart Williams, 2014 (31 of 31); Derric Yaussi, 2004 (36 of 36); Cory Wedel, 1997 (38 of 38); Cory Wedel, 1996 (48 of 48); Cory Wedel, 1995 (39 of 39); Sean Fleming, 1990 (31 of 31); Sean Fleming, 1988 (59 of 59); Rick Donnelly, 1984 (30 of 30)

CONSECUTIVE EXTRA POINTS MADE

Cory Wedel, from UNM game 1994 to Fresno St. 1997 Career: 128

Single-Season: 64 Cooper Rothe, 2016

MOST TWO-POINT CONVERSION ATTEMPTS

Jimmy Walden, 1959 Season: 13

MOST SUCCESSFUL TWO-POINT CONVERSIONS SCORED

Kevin Ward, 1959 Season:

MOST SUCCESSFUL TWO-POINT CONVERSIONS **RESPONSIBLE FOR SCORING**

Season: Jimmy Walden, 1959 (Passed for 6, Rushed for 1)

TOTAL FIELD-GOAL ATTEMPTS

Sean Fleming, 1988-91; 93 - Jerry DePoyster, 1965-67 Career: 93

Single-Season: 38 Jerry DePoyster, 1966

Sean Fleming, vs. Arkansas State 1990 Single-Game:

Jerry DePoyster, vs. New Mexico 1967 Jerry DePoyster, vs. Brigham Young 1966

Cory Wedel, vs. Idaho 1996

AVERAGE FIELD-GOAL ATTEMPTS PER GAME

Jerry DePoyster, 1965-67 (93 in 30) Career: 3.1 Jerry DePoyster, 1966 (38 in 10) Single-Season: 3.8

TOTAL FIELD GOALS MADE

59 Cooper Rothe, 2016-19 Career:

Single-Season: 22 John Hoyland, 2022

Single-Game: Sean Fleming, vs. Arkansas State 1990

Cory Wedel, vs. Idaho 1996

AVERAGE FIELD GOALS MADE PER GAME

Career: 1.3 Cory Wedel, 1994-97 (54 in 41)

Bob Jacobs, 1968-70 (37 in 30) 1.2

Bob Jacobs, 1969 (18 in 10) and J.D. Wallum, 2001 (20 in 11) Single-Season: 1.8

LONGEST FIELD GOAL MADE

Dan Christopulos, vs. Colorado State 1977

RETURNS



Jovon Bouknight 2002-05 Wyoming's career leader in all-purpose yardage.



Darnell Clash 1980-82 Wyoming's career leader in total return yardage.



Selmer Pederson 1949-51 Wyoming's career leader in punt return yardage

BUOSIKAJIKSDENM CIKA YSKAMIKU

KICKOFF RETURNS

TOTAL YARDS

Jovon Bouknight, 2002-05 Career: Single-Season: 723 Marcell Gipson, 2009 Single-Game:

Jovon Bouknight, vs. Utah 2005 **AVERAGE YARDS PER GAME**

Prentice Rhone, 1992-93 (1186 in 23) Career: 51.6 Prentice Rhone, 1993 (617 in 11) Single-Season: 56.1

AVERAGE YARDS PER RETURN

Career (Min. 12): 33.7 Harry Geldien, 1950-52 (506 in 15)

Single-Season (Min. 1 Per Game): 39.0 Tyler Hall, 2017 (508 in 13)

64.5 Vic Washington, vs. BYU 1966 (129 in 2) Single-Game (Min. 2):

TOTAL RETURNS

Career: Jovon Bouknight, 2002-05 Single-Season: Marcell Gipson, 2009 Single-Game: Jovon Bouknight, vs. Utah 2005

VERAGE RETURNS PER GAME

Prentice Rhone, 1992-93 (58 in 23) Prentice Rhone, 1993 (31 in 11) Single-Season:

TOTAL TOUCHDOWNS SCORED BY KICKOFF RETURN

Career: Tyler Hall, 2017 Single-Season: Same as career list above. Single-Game: Cameron Stone, 2021 Tyler Hall, Two Times, 2017 Devin Moore, 2007 Alex English, 1999

Peter Gunn, 1988 Archie Gray, 1972 Vic Washington, 1966 Dick Behning, 1960 Sonny Jones, 1948

LONGEST KICKOFF RETURN

100 - Sonny Jones, vs. Colorado State College 1948

PUNT RETURNS **TOTAL YARDS**

Selmer Pederson, 1949-51 Career: Single-Season: 565 Vic Washington, 1967 Single-Game: Vic Washington, 1967 **AVERAGE YARDS PER GAME**

50.4 Vic Washington, 1966-67 (1008 in 20) Career:

56.5 Vic Washington, 1967 (565 in 10) Single-Season: **AVERAGE YARDS PER RETURN**

Career (Min. 25): 13.0

Selmer Pederson, 1949-51 (1080 in 83) Single-Season (Min. 1.5 Per Game): 16.1 Selmer Pederson, 1949 (386 in 24) Single-Game (Min. 3): Selmer Pederson, vs. Montana St. 36.3

TOTAL RETURNS

1949 (109 in 3)

Career: Austin Conway, 2016-19

Single-Season: Vic Washington, 1967

Single-Game: Vic Washington, vs. Wichita State 1967

VERAGE RETURNS PER GAME

Career: Vic Washington, 1966-67 (87 in 20) Single-Season: Vic Washington, 1967 (53 in 10)

DYNYARY AND MAGES

TOTAL TOUCHDOWNS SCORED BY PU

Career: Vic Washington, 1966-67 Single-Season: Vic Washington, 1966

Austin Conway, vs. UNLV 2016 Single-Game: Chris McNeill, vs. UNLV 2011 Josh Barge, vs. Ole Miss 2004

Kevin Parma, vs. Utah 1995 Eddie Pratt, vs. San Diego State 1994 Prentice Rhone, vs. San Diego State 1993 Robert Rivers, vs. Southwest Louisiana 1991

Robert Rivers, vs. Cal-Berkeley 1990 Tim Mara, vs. UTEP 1989

Chuck Kimbrough, vs. Houston 1987 Vic Washington, vs. Arizona 1967 Vic Washington, vs. UTEP 1966 Vic Washington, vs. Wichita State 1966 Vince Guinta vs. Montana 1956

Selmer Pederson vs. Montana State 1949

LONGEST PUNT RETURN

95 - Sonny Jones, vs. Montana State 1948

TOUCHDOWNS SCORED ON BLOCKED PUNTS

2 - Derrick Martin, 2003-05 Career:

Single-Game: 1 - Ghaali Muhammad vs. Texas 2009; Derrick Martin vs. Appalachian St. 2004; Derrick Martin vs. Montana St. 2003; Kofi Shuck vs. Hawaii 1996; John Burrough vs. NE Louisiana 1994; Vince Guinta vs. Montana 1956

COMBINED KICKOFF AND PUNT RETURNS TOTAL YARDS

Darnell Clash, 1980-82 Career: 2286 Darnell Clash, 1980 Single-Season: 1018

Single-Game: 219 Jovon Bouknight, vs. Utah 2005

AVERAGE YARDS PER GAME Prentice Rhone, 1992-93 (1837 in 23) Career: 79.9

Single-Season: Darnell Clash, 1980 (1018 in 11)

AVERAGE YARDS PER RETURN Career (Min. 40): 15.4 Prentice Rhone, 1992-93 (1837 in 119)

Single-Season (Min. 2 Per Game): 26.0 Jerry Marion, 1962 (519 in 20) Single-Game (Min. 5): 27.4 Jovon Bouknight, vs. Utah 2005 (219 in 8)

TOTAL RETURNS

Darnell Clash, 1980-82 Career: Darnell Clash, 1980 Single-Season:

Single-Game: Prentice Rhone, vs. Oregon State 1993

AVERAGE RETURNS PER GAME

Prentice Rhone, 1992-93 (119 in 23) Career: Vic Washington, 1966-67 (103 in 20)

Darnell Clash, 1980 (65 in 11) Single-Season:

TOTAL TOUCHDOWNS SCORED BY KICKOFF **AND PUNT RETURNS**

Career: Vic Washington, 1966-67 (1 KOR, 3 PR) Single-Season: Vic Washington, 1966 (1 KOR, 2 PR) Single-Game: Held by many, most recently Cameron State, 2021

ALL-PURPOSE YARDAGE

(Yards gained receiving, rushing and all returns, including interceptions.)

TOTAL YARDS

Jovon Bouknight, 2002-05 (3626 Rec., 2016 KOR, 279 Rush) Career: Devin Moore, 2008 (1301 Rush, 40 Rec., 667 KOR) Single-Season: Single-Game: Brian Hill, vs. Fresno State 2014 (281 Rush, 106 Rec.)

AVERAGE YARDS PER GAME

Career: Jovon Bouknight, 2002-05 (3626 Rec., 2016 KOR, 279 Rush, for a total of 5921 in 47 games) Devin Moore, 2008 (1301 Rush, 40 Rec., 667 KOR) Single-Season:



Prentice Rhone (#28) thrilled Wyoming crowds with his kickoff and punt returns during the 1992 and 93 seasons. He was named the WAC Special Teams Player of the Year in his junior season of 92.

PUNTING & DEFENSE



Galand Thaxton (#90) is Wyoming's career and single-season tackle leader. Thaxton, who helped lead the Cowboys to the 1987 WAC Championship, was an All-Western Athletic Conference selection in 1986 and 1987. He also earned Third Team Associated Press All-America honors in '87.

PUNTUNG

TOTAL PUNTS

Career: 292 Austin McCoy, 2008-11
Single-Season: 84 Bob Jacobs, 1970
Single-Game: 12 Bob Jacobs, vs. Arizona State 1970
Bob Jacobs, vs. Houston 1969

Bob Jacobs, vs. Houston 1969 Eddie Talboom, vs. Idaho 1950

AVERAGE PUNTS PER GAME

Career: 7.8 Bob Jacobs, 1968-70 (235 in 30) **Single-Season:** 8.4 Bob Jacobs, 1970 (84 in 10)

AVERAGE YARDS PER PUNT

 Career (Min. 60 Punts):
 45.8
 Rick Donnelly, 1981-84 (3802 in 83)

 Single-Season (Min. 30 Punts):
 47.5
 Rick Donnelly, 1984 (2990 in 63)

 Single-Game (Min. 5 Punts):
 57.3
 Chuck Spaulding, vs. New Mexico 1951(458 in 8)

LONGEST PUNT

90 – Sean Fleming, vs. Louisville 1989

CAREER PUNTING AVERAGE LEADERS (Min. 60 Punts)

(Beginning in 1951)

Punter, Year (Yards, Punts)	Avg.
Rick Donnelly, 1983-84 (3,702 yards, 81 punts	45.8
Aron Langley, 1996-98 (7,649 yards, 171 punts)	44.7
Billy Vinnedge, 2006-07 (5,535 yards, 129 punts)	42.9
Jack Weil <mark>, 1980-83 (9,840 yar</mark> ds, 231 punts)	42.6
Adam Brooks, 2004-05 (3,590 yards, 85 punts)	42.2
Luke Donovan, 2001-03 (7,488 yards, 178 punts)	42.1
Joe Marion, 1973-75 (7,366 yards, 175 punts)	42.1
Tom Waring, 1999-00 (4,666 yards, 111 punts)	42.0
Bob Jacobs, 1968-7 <mark>0 (9,834</mark> yards, 235 punts)	41.8
). Ethan Wood, 2013-16 (11,323 yards, 272 punts)	41.6

SINGLE-SEASON PUNTING AVERAGE LEADERS (Min. 30 Punts)

(Beginning in 1951)

	Punter, Year (Yards, Punts)	_	Avg.
1.	Rick Donnelly, 1984 (2,990 yards, 63 punts)		47.5
2.	Aron Langley, 1996 (1,738 yards, 38 punts)		45.7
3.	Jack Weil, 1983 (2,369 yards, 52 punts)		45.6
4.	Aron Langley, 1997 (3,568 yards, 79 punts)		45.2
	Brian Gragert, 1995 (1,808 yards, 40 punts)		45.2
6.	Mike Smith, 1979 (3,125 yards, 70 punts)		44.6
7.	Jack Weil, 1980 (1,892 yards, 43 punts)		44.0
8.	Chuck Spaulding, 1951 (1,610 yards, 37 punts)		43.5
9.	Aron Langley, 1998 (2,343 yards, 54 punts)		43.4
10.	Austin McCoy, 2009 (3,463 yards, 80 punts)		43.3

SINGLE-GAME PUNTING AVERAGE LEADERS (Min. 5 Punts)

(Beginning in 1951)

Pui	nter, Game (Yards, Punts)	Avg.
1.	Chuck Spaulding, 11-10-51 UNM (458 yards, 8 punts)	57.3
2.	Jack Weil, 9-17-83 Air Force (336 yards, 6 punts)	56.0
3.	Jack Weil, 11-1-80 Colorado State (389 yards, 7 punts)	55.6
4.	Brian Gragert, 10-29-94 Air Force (275 yards, 5 punts)	55.2
5.	Rick Donnelly, 10-13-84 BYU (324 yards, 6 punts)	54.0
6.	Sean Fleming, 10-22-90 Air Force (322 yards, 6 punts)	53.6
7.	Austin McCoy, 9-18-10 Boise State (374 yards, 7 punts)	53.4
8.	Mike Smith, 10-27-79 UNLV (373 yards, 7 punts)	53.3
9.	Austin McCoy, 9-26-09 UNLV (266 yards, 5 punts)	53.2
10.	Clayton Stewart, 10-1-22 SJSU (311 yards, 6 punts)	51.8

विश्वस्थातालयः विश्वराज्यस्य

CAREER TACKLE LEADERS

(Beginning in 1965 when defensive records began)

1.	467	Galand Thaxton 1984-87
2.	454	Andrew Wingard, 2015-2018
3.	440	Jim Talich 1994-97
4.	421	Logan Wilson, 2016-19
5.	379	John Salley 1979-82
6.	373	Chris Prosinski 2007-10
7.	368	Gabe Knapton 2008-11
8.	352	Ken Fantetti 1975-78
9.	344	Lucas Wacha 2013-16
10.	343	Ward Dobbs 2005-08
10.	343	Ward Dobbs 2005-08

SINGLE-SEASON TACKLE LEADERS

(Beginning in 1965 when defensive records began)

-		
1.	158	Galand Thaxton 1986
2.	143	Galand Thaxton 1987
	143	John Salley 1982
4.	142	Chad Muma 2021
5.	140	Chris Prosinski 2009
6.	139	Bruce Mowry 1984
7.	138	Jim Talich 1996
8.	136	Brian Brown 1997
9.	134	Jordan Stanton 2013
	134	Al Duyn 1973

TACKLES

Darakend energe

SINGLE-GAME TACKLE LEADERS

(Beginning in 1965 when defensive records began)

_		_
1.	23	Brian Hendricks, at Air Force 2009
2.	21	Frank Erzinger, vs. New Mexico 1972
3.	20	Marqueston Huff, at Utah State 2013
	20	Paul Nunu, vs. New Mexico 1976
5.	19	Daniel Gleason, at BYU 1968
	19	Jim Talich, at SMU 1997
7.	18	Chad Muma, at Colorado State 2020
	18	Jordan Stanton, vs. Colorado State 2013
	18	Margueston Huff, at Nebraska 2013
	18	Brian Hendricks, at Colorado 2009
	18	Gabe Knapton, at UNLV 2008
	18	Ward Dobbs, vs. Air Force 2006
	18	Ward Dobbs, at Utah 2005
	18	Jim Talich, vs. Air Force 1996
	18	Daryl Harris, at Air Force 1989
	18	Galand Thaxton, at Hawaii 1986
	18	Ken Fantetti, vs. Utah State 1977
	18	Ken Fantetti, vs. Utah 1978
	18	Don Meadows, vs. Arizona 1971
	18	Tom Gordon, vs. New Mexico 1970
	18	Jim House, vs. Colorado State 1967

CAREER SACK LEADERS

(Beginning in 1980 when sacks became a stat)

1.	49	Mitch Donahue 1987-90
2.	30	Pat Rabold 1985-88
	30	Jeff Knapton 1984-87
4.	27	Patrick Chukwurah 1997-00
5.	24	John Fletcher 2006-09
	24	Thomas Williams 1989-93
7.	23	David Edeen 1986-88
	23	Doug Rigby 1988-91
9.	21.5	Eddie Yarbrough 2012-15
10.	19	Brent Schieffer 1991-94
	19	Craig Schlichting 1986-89

SINGLE-SEASON SACK LEADERS

(Beginning in 1980 when sacks became a stat)

_	_	
1.	22	Mitch Donahue 1990
2.	19	Jeff Knapton 1987
3.	16	Pat Rabold 1988
4.	14	Pat Rabold 1987
5.	11	Brent Schieffer 1993
	11	Thomas Williams 1990
	11	Craig Schlichting 1988
	11	David Edeen 1988
9.	10.5	John Fletcher, 2007
10.	10	Mitch Donahue 1989
	10	Mitch Donahue 1988
	10	David Edeen 1987
	10	Jim Eliopulos 1981

SINGLE-GAME SACK LEADERS

(Beginning in 1980 when sacks became a stat)

1.	5.0	Dave Edeen, vs. BYU 1988
2.	4.0	Korey Jones, vs. Texas State 2001
3.	3.5	Josh Biezuns, vs. Colorado State 2010
	3.5	John Fletcher, vs. UNLV 2007
5.	3.0	17 times in UW history, most recently by:
		Chad Muma, at UNLV 2020
		Carl Granderson, vs. Boise State, 2017
		Eddie Yarbrough, vs. Idaho 2013
		Eddie Yarbrough, vs. UNLV 2012
		Gabe Knapton, vs. New Mexico 2010
		Mitch Donahue vs. Utah 1990

Mitch Donahue, vs. New Mexico 1990 Mitch Donahue, vs. UTEP 1990

Doug Rigby, vs. UTEP 1990

CAREER TACKLES FOR LOSS LEADERS

(Beginning in	2000 when	TFL became	a stat)
---------------	-----------	------------	---------

1.	39.0	Eddie Yarbrough 2012-15
2.	36.0	John Fletcher 2005-09
3.	35.5	Carl Granderson, 2015-2018
4.	35.0	Logan Wilson, 2016-19
5.	31.0	Josh Biezuns 2008-11
6.	26.5	Zach Morris 2001-04
7.	25.0	Andrew Wingard, 2015-2018
8.	24.0	Ward Dobbs 2005-08
9.	23.5	John Flora 2004-05
10.	22.5	Gabe Knapton 2008-11

SINGLE-SEASON TACKLES FOR LOSS LEADERS


(Beainnina	in 2000 whe	n TFL beca	me a stat)

1.	19.0	Patrick Chukwurah 2000
2.	16.0	Carl Granderson, 2017
3.	15.5	Youhanna Ghaifan, 2017
4.	14.0	John Fletcher 2007
5.	13.5	Braden Siders, 2022
6.	13.0	DeVonne Harris, 2022
	13.0	Weston Johnson 2009
8.	12.5	John Fletcher 2009
	12.5	Zach Morris 2004
10.	12.0	Eddie Yarbrough 2013
11.	11.0	Alijah Haliburton, 2019
	11.0	Logan Wilson 2018
	11.0	Kevin Prosser 2016
	11.0	Josh Biezuns 2011
	11.0	Mitch Unrein 2007
	11.0	Randy Tscharner 2003

SINGLE-GAME TACKLES FOR LOSS LEADERS

(Beginning in 2000 when TFL became a stat)

•	_	_	and the second s
1.		4.0	Youhanna Ghaifan vs. Texas St. 2017
		4.0	Eddie Yarbrough at UNLV 2012
		4.0	Korey Jones, vs. Texas State 2011
		4.0	Josh Biezuns, vs. Colorado State 2010
		4.0	Ward Dobbs, at Tennessee 2008
		4.0	John Fletcher, vs. Weber State 2009
		4.0	Randy Tscharner, vs. BYU 2003
8.		3.5	Chad Muma, at UNLV 2020
		3.5	Carl Granderson, vs. Boise St. 2017
		3.5	Eddie Yarbrough, vs. Idaho 2013
		3.5	John Fletcher, vs. UNLV 2007
		3.5	Zach Morris, vs. San Diego State 2004
		3.5	Eddie Yarbrough, vs. San Jose State



Mitch Donahue (#49) is Wyoming's career sack leader with 49. Donahue earned All-WAC honors in 1988, 89 and 90. He was the WAC Defensive Player of the Year in 89 and 90 and was a 1990 All-America selection.

INTERCEPTIONS

INTERCEPTION I-PADERS

TOTAL YARDS

Career: 211 Marcus Epps, 2015-2018
Single-Season: 165 Paul Toscano, 1966
Single-Game: 100 Jacque Finn, vs. BYU 2002

99 Blair Burns, vs. Colorado State 2012 *98 Pete Benedetti, vs. Utah 1984 *Indicates an intercepted fumble return.

AVERAGE YARDS PER GAME

 Career:
 10.2
 Paul Toscano, 1965-67 (203 in 20)

 Single-Season (Min. 4 Int.):
 21.5
 Blair Burns, 2011 (86 in 4)

 16.5
 Paul Toscano, 1966 (165 in 10)

AVERAGE YARDS PER INTERCEPTION

 Career (Min. 6 Int.):
 29.0
 Paul Toscano, 1965-67 (203 in 7)

 Single-Season (Min. 4 Int.):
 27.5
 Paul Toscano, 1966 (165 in 6)

Single-Game (Min. 2 Int.): 33.5 Marcus Epps, at Easter Michigan 2016 (67 in 2)

TOTAL INTERCEPTIONS

 Career:
 17
 Brian Lee, 1994-97

 Single-Season:
 8
 Brian Lee, 1996 and 1997

 Single-Game:
 3
 Shamiel Gary, vs. Weber State 2009

 3
 Selmer Pederson, vs. Denver 1950

 3
 Brian Lee, vs. SMU 1996

 3
 Brian Lee, vs. Montana 1997

TOTAL INTERCEPTIONS RETURNED FOR TOUCHDOWNS

 Career:
 2
 Chad Muma, 2018-21; Logan Wilson, 2016-19; Ward Dobbs, 2005-08; Brian Lee, 1994-97; Chuck Kimbrough, 1986-87; Jerry Berry, 1969

 Single-Season:
 2
 Chad Muma, 2021; Ward Dobbs, 2008;

ingle-Season: 2 Chad Muma, 2021; Ward Dobbs, 2008; Chuck Kimbrough, 1987; Jerry Berry, 1969

Single-Game: 1 Held by many, most recently by
Chad Muma vs. Nothern Illinios, 2021
Chad Muma vs. Ball State, 2021
Logan Wilson vs. Utah State, 2019
Kevin Prosser vs. Utah State, 2017

CAREER INTERCEPTION LEADERS

(Beginning in 1965 when defensive records began)

Brian Lee 1994-97 17 14 Paul Wallace1989-92 Mark Thomas 1983-86 10 10 Andrew Wingard, 2015-18 Logan Wilson, 2016-19 10 Tashaun Gipson 2008-11 Julius Stinson 2004-07 9 Steve McMillon 1984-1988 Michael Davis 1980-81 Kevin McClain 1974-76 Marcus Epps, 2015-18

SINGLE-SEASON INTERCEPTION LEADERS

(Beginning in 1965 when defensive records began)

Brian Lee 1997 Brian Lee 1996 Mark Thomas 1986 3. Bruce Small 1980 Michael Davis 1980 Dick Speights 1966 Paul Toscano 1966 6 Andrew Wingard, 2017 5 Julius Stinson 2007 Chris Dixon 2003 Je'Ney Jackson 1997 Paul Wallace 1992 Junior Marcellus 1992 Paul Wallace 1990 Darnell Clash 1982 Lee Mitchell 1981 Mike Dennis 1978

SINGLE-GAME INTERCEPTION LEADERS

(Beginning in 1965 when defensive records began)

1. Brian Lee, vs. Montana 1997
3 Brian Lee, vs. SMU 1996
3 Shamiel Gary, vs. Weber State 2009
3 Selmer Pederson, vs. Denver 1950
5. 2 50 times in UW history; most recently by:
Andrew Wingard, vs. New Mexico 2017
Marcus Epps, at Eastern Michigan 2016
Antonio Hull, vs. Air Force 2016
Tyran Finley, vs. Fresno State 2014
Blair Burns, vs. Bowling Green 2011
Tachaun Gippon, vs. HINIV 2009

Tashaun Gipson, vs. UNLV 2009 Chris Prosinski, vs. North Dakota State 2008 Julius Stinson, vs. Virginia 2007 Dorsey Golston, at TCU, 2006

Julius Stinson, vs. Louisiana-Monroe 2005



Brian Lee (#45) holds Wyoming records for career interceptions (17), single-season interceptions (8) and single-game interceptions (3). The single-game record he shares with Selmer Pederson and Shamiel Gary.



(The names and statistics in **bold** indicate single-season records for most receptions or most total yards gained.)

	4		REGENONG.	i bola ii	raicate sirigie .	scasori	l l	nost receptions of the	PASSING			
The same	Year	Player	Rec.	Yards	TD		Year	Player	Comp.	Att.	Yds.	TD
	1951	Dewey McConnell	47	775	8		1951	Harry Geldien	41	74	491	4
* ·	1952	Harry Geldien	11	216	1		1952	Chuck Spaulding	53	135	703	5
· · · ·	1953	Chick Magagna	8	177	2		1953	Joe Mastrogiavanni	60	129	890	3
	1954 1955	John Watts Bob Marshall	10 - 4	291 95	5		1954 1955	Joe Mastrogiavanni Joe Mastrogiavanni	50 20	113 54	798 329	1 6
4	1956	John Watts	10	287	4		1956	Larry Zowada	41	96	878	7
) , ***	1957	Russ Mather	12	319	1		1957	Larry Zowada	63	123	862	3
4,2700	1958	Bob Sawyer	7	215	1		1958	Jim Walden	21	50	491	5
	1959	Dick Hamilton	9	245	2		1959	Jim Walden	45	101	882	11
£	1960	Mark Smolinski	8	88	1		1960	Chuck Lamson	20	42	243	3
	1961	Mike Walker	9	118	1		1961	Andy Melosky	- 33	72	464	3
	1962	Tom Delaney	13	146	1		1962	Jeff Hartman	25	42	287	2
18	1963	Tom Delaney	19 32	301 519	3 3		1963 1964	Tom Wilkinson Tom Wilkinson	64	137	902 1021	10
-	1964 1965	Darryl Alleman Bill Prout	28	325	2		1964	Tom Wilkinson	60 84	115 154	1313	7 6
	1966	Jerry Marion	33	612	7		1966	Rick Egloff	83	188	1181	13
	1967	Gene Huey	53	868	5		1967	Paul Toscano	134	241	1191	18
-	1968	Gene Huey	43	626	9		1968	Skip Jacobson	81	151	1008	9
	1969	Bill Kyranris	35	571	5		1969	Ed Synakowski	94	200	1053	5
7	1970	Ken Hustad	25	238	2		1970	Scott Freeman	67	164	605	3
7	1971	Scott Freeman	44	803	3		1971	Gary Fox	171	328	2336	14
	1972	Scott Freeman	26	429	4		1972	Steve Cockreham	61	137	1010	8
	1973	Archie Gray	40	988	7		1973	Steve Cockreham	89	209	1639	13
	1974	Archie Gray	27	394	1		1974	Rick Costello	118	249	1639	6
18	1975	John Arnold	23	376	2		1975	Steve Trusso	24	48	381	-1
. O. J. W.	1976 1977	Walter Howard Walter Howard	16 24	305 491	3		1976 1977	Don Clayton Don Clayton	21 35	65 92	409 530	5 1
1000	1977	Dan Pittman	15	367	3		1977	Marc Cousins	52	138	928	6
	1979	Dan Pittman	41	733	6		1979	Phil Davis	113		1687	8
•	1980	Steve Martinez	27	513	4		1980	Phil Davis	63	147	1143	6
1	1981	Steve Martinez	37	629	4		1981	Phil Davis	75	145	1173	9
	1982	Steve Martinez	35	546	2		1982	Craig Johnson	79	175	1130	na.
1	1983	Chris Kolodzieski	43	576	5		1983	Brad Baumberger	112	189	1551	10
. A.	1984	Allyn Griffin	38	835	6		1984	Scott Runyan	68	148	1353	10
4	1985	Allyn Griffin	43	668	4		1985	Scott Runyan	62	153	919	7
A Shirt	1986	James Loving	54	673	6		1986	Scott Runyan	138	271	1651	12
	1987 1988	Bill Hoffman Ted Gilmore	69	799 594	3		1987	Craig Burnett	258	467 354	3131 2791	21
	1989	Gordy Wood	40 60	632	4		1988 1989	Randy Welniak Tom Corontzos	199 153	280	2005	21 14
	1990	Shawn Wiggins	58	1018	4		1990	Tom Corontzos	211	399	2956	15
	1991	Ryan Yarborough	53	1081	13		1991	Tom Corontzos	203	363	2686	19
•	1992	Ryan Yarborough	86	1351	12		1992	Joe Hughes	216	373	2706	1
	1993	Ryan Yarborough	75	1584	16		1993	Joe Hughes	236	414	3372	24
	1994	Marcus Harris	71	1431	11		1994	John Gustin	181	306	2757	17
S. 1	1995	Marcus Harris	78	1423	14 •		1995	Josh Wallwork	163	271	2363	21
	1996	Marcus Harris	109	1650	- 13		1996	Josh Wallwork	286	458	4090	33
Frank Comment	1997 1998	Wendell Montgome Wendell Montgome	ery 58 ery 57	905 789	4 0		1997 1998	Jay Stoner Jay Stoner	149 183	299 316	1890 2373	8
1.0	1999	Wendell Montgome		733	5		1990	Jay Stoner	135	222	1859	11 8
* .	2000	Ryan McGuffey	63	696	4		2000	Jay Stoner	171	275	1552	10
	2001	Ryan McGuffey	65	751	1		2001	Casey Bramlet	225	432	3069	9
4	2002	Jovon Bouknig <mark>h</mark> t	63	689	3		2002	Casey Bramlet	277	464	3290	24
	2003	Ryan McGuffey	68	815	5		2003	Casey Bramlet	241	425	3037	22
STOR	2004	Jovon Bouknight	63	1075	7		2004	Corey Bramlet	195	334	2409	12
0	2005	Jovon Bouknight	77	1116	12		2005	Corey Bramlet	214	359	2610	16
	2006	Michael Ford	60	674	4		2006	Karsten Sween	128	212	1304	9
	2007	Michael Ford	48	559	3		2007	Karsten Sween Chris Stutzriem	215	359	2028	12
	2008 2009	Greg Bolling David Leonard	26 77	271 705	2		2008	Austyn Carta-Samuels	55 191	98 326	660 1953	5 10
II.	2009	David Leonard	47	452	3		2009	Austyn Carta-Samuels	154	252	1702	9
,	2010	Dominic Rufran	44	402	2		2010	Brett Smith	253	415	2622	20
, ab	2012	Chris McNeill	63	722	5		2012	Brett Smith	205	330	2837	27
	2013	Dominic Rufran	75	960	8		2013	Brett Smith	293	467	3375	29
	2014	Dominic Rufran	45	596	0		2014	Colby Kirkegaard	206	359	2660	12
	2015	Jake Maulhardt	57	653	8		2015	Cameron Coffman	152	241	1951	18
OR	2016	Tanner Gentry	72	1326	14		2016	Josh Allen	209	373	3203	28
0	2017	Austin Conway	62	553	3		2017	Josh Allen	152	270	1812	16
, CS	2018	James Price	26	395	1		2018	Tyler Vander Waal	102	146	1310	5
DJ.	2019 2020	Raghib Ismail, Jr.	23	355	2		2019	Sean Chambers Levi Williams	42 50	121	915 877	7
100	2020	Ayden Eberhardt Isaiah Neyor	16 44	252 878	1 12	١ نظ	2020 2021	Sean Chambers	59 90	119 177	1125	1
W 7	2021	Joshua Cobbs	35	407	2	1, 4	2021	Andrew Peasley	144	275	1574	10
	_0_2	SQUARE CODDS	55	707	-			a.c.v i cubicy	144		1200	

YE

EAR-BY-YEAR

(The names and statistics in **bold** indicate single-season records for most receptions or most total yards gained.)

		(The na	mes and statistics	in bold in	dicate single
6 0	Year	Player	Rushes	Net.	Avg.
	1951	Harry Geldien	158	502	3.2
	1952	Chuck Spaulding	167	512	3.1
	1953 1954		144 122	624 750	4.3 6.1
	1955	Jerry Jester Jerry Jester	140	696	4.9
amust y	1956	Jim Crawford	200	1104	5.6
	1957	Greg Maushart	111	516	4.6
	1958	Dick Hamilton	62	381	6.1
•	1959 1960	Jerry Hill Jerry Hill	97 144	579 636	5.9 4.4
9	1961	Chuck Lamson	93	451	4.4
100	1962	Rick Desmarais	77	301	3.9
	1963	Wayne Linton	82	317	3.9
-	1964	Jeff Hartman	77	301	3.9
8	1965 1966	Jim Kiick Jim Kiick	131 145	534 597	4.1 4.1
	1967	Jim Kiick	155	583	3.8
-	1968	Dave Hampton	137	749	5.5
	1969	Frosty Franklin	151	541	3.6
	1970	Frosty Franklin	149	542	3.6
	1971	Forrest Franklin	196	534	3.8
	1972 1973	Charles Shaw Andy Dixon	158 90	797 487	5.0 5.4
	1974	Robbie Wright	140	604	4.3
	1975	Lawrence Gaines	161	894	5.6
10	1976	Robbie Wright	135	718	5.3
3 A 3 .	1977	Myron Hardeman	186	1165	6.3
1	1978	Myron Hardeman Phil Davis	119 240	658	6.5
	1979 1980	Mandel Robinson	152	629 873	2.6 5.7
X .	1981	Phil Davis	142	575	4.0
1	1982	Walter Goffigan	121	586	4.8
	1983	Walter Goffigan	161	827	5.0
1. 14.	1984	Dave Evans	183	979	5.3
. # Ž	1985 1986	Toriano Taylor Gerald Abraham	136 139	692 668	5.1 4.7
A 1. 1	1987	Gerald Abraham	238	1305	5.5
100	1988	Dabby Dawson	151	1119	7.4
r , * , #	1989	Dabby Dawson	182	1005	5.5
	1990	Dwight Driver	154	684	4.4
	1991 1992	Terrance Hendricks Dwight Driver	164 229	815 1027	5.0 4.5
	1992	Ryan Christopherson	229	1047	4.5
	21994	Ryan Christopherson	300	1455	4.9
<u> </u>	1995	Len Sexton	129	810	6.3
	1996	Len Sexton	164	826	5.0
August 1998 The State of	1997	Marques Brigham	153	696	4.5
0.3	1998 1999	Marques Brigham Cliff Brye	259 76	1114 451	4.3 5.9
	2000	Nate Scott	110	645	5.9
	2001	Nate Scott	111	550	5.0
	2002	Derek Armah	124	596	4.8
	2003	Derek Armah	177	683	3.9
8	2004	Ivan Harrison Wynel Seldon	159 187	587 871	3.7 4.7
10	2005 2006	Wynel Seldon	156	610	3.9
	2007	Devin Moore	198	965	4.9
	2008	Devin Moore	249	1301	5.2
=	2009	Alvester Alexander	136	640	4.7
ECORDS & HISTOR	2010	Alvester Alexander	189	792 710	4.2 5.1
cit.	2011 2012	Brett Smith D.J. May	139 77	710 374	5.1 4.9
" ~ "	2012	Shaun Wick	166	979	5.9
	2014	Brian Hill	145	796	5.5
7	2015	Brian Hill	251	1631	5.8
N. S.	2016	Brian Hill	349	1860	5.3
	2017 2018	Trey Woods Nico evans	142 203	493 1325	3.5 6.5
(3)	2018	Xazavian Valladay	203 247	1265	5.1
نبلخ ا	2020	Xazavian Valladay	99	550	5.6
	2021	Xazavian Val <mark>la</mark> day	209	1070	5.1
, N.	2022	Titus Swen	207	1039	5.0
Anna Control		and the state of t			

ords f	for most	receptions or most to	tal wards as	inad)	A.D.	0
orus r	OI IIIOSI	TOTAL	Ó	TITES.		
Year		Player	Plays	Rush	Pass	—— Total
1951		Harry Geldien	UT S A	502	491	993
1952		Chuck Spaulding	13.3	512	703	1215
1953		Joe Mastrogiavanni	1.76	624	890	1514
1954 1955		Joe Mastrogiavanni	23.4	95 696	798 69	893 765
1956		Jerry Jester Jim Crawford	4	1104	10	1114
1957		Larry Zowada	1	-48	862	814
1958		Jim Walden		79	491	570
1959		Jerry Hill		579	84	663
1960		Jerry Hill		636	12	648
1961		Mike Walker		350	118	468
1962		Jim Hill	-	98	248	346
1963		Tom Wilkinson	209	80	902	982
1964 1965		Tom Wilkinson	165 200	-31 -98	1021	990 1215
1965		Tom Wilkinson Rick Egloff	247	249	1313 1191	1440
1967		Paul Toscano	335	124	1791	1915
1968		Skip Jacobson	201	- 9	1008	999
1969		Ed Synakowski	267	46	1057	1103
1970		Scott Freeman	241	190	605	795
1971		Gary Fox	369	-161	2336	2175
1972		Steve Cockreham	308	521	1010	1531
1973		Steve Cockreham	337	179	1649	1829
1974		Rick Costello	319	-221	1639	1418
1975 1976		Lawrence Gaines Marc Cousins	161 167	894 523	403	894 926
1970		Myron Hardeman	186	1165	403	1165
1978		Marc Cousins	297	322	928	1250
1979		Phil Davis	481	629	1687	2316
1980		Phil Davis	298	521	1143	1664
1981		Phil Davis	287	575	1173	1748
1982		Craig Johnson	355	536	1130	1666
1983		Brad Baumberger	374	534	1552	2085
1984		Scott Runyan	283	407	1353	1760
1985 1986		Scott Runyan Scott Runyan	268 310	166 44	919 1651	1085 1695
1987		Craig Burnett	498	-45	3131	3086
1988		Randy Welniak	505	415	2791	3206
1989		Tom Corontzos	364	-95	2005	1910
1990		Tom Corontzos	509	-64	2956	2892
1991		Tom Corontzos	449	-139	2868	2729
1992		Joe Hughes	491	137	2706	2843
1993		Joe Hughes	473	34	3372	3406
1994		John Gustin	378	38	2757	2795
1995		Josh Wallwork Josh Wallwork	320 525	181 110	2363 4090	2544 4209
1996 1997		Jay Stoner	525 364	119 113	1890	2003
1998		Jay Stoner	398	4	2373	2377
1999		Jay Stoner	288	-94	1859	1765
2000		Jay Stoner	328	-174	1552	1378
2001		Casey Bramlet	521	-21	3069	3048
2002		Casey Bramlet	565	35	3290	3325
2003		Casey Bramlet	523	-101	3037	2936
2004		Corey Bramlet	458	209	2409	2618
2005		Corey Bramlet	441 267	109 -88	2610 1304	2719 1216
2006 2007		Karsten Sween Karsten Sween	428	-121	2028	1907
2008		Devin Moore	249	1301	-	1301
2009		Austyn Carta-Samuels	468	366	1953	2319
2010		Austyn Carta-Samuels	369	395	1072	2094
2011		Brett Smith	554	710	2622	3332
2012		Brett Smith	444	248	2837	3085
2013		Brett Smith	592	573	3375	3948
2014		Colby Kirkegaard	437	-110	2660	2550
2015		Cameron Coffman	286 515	-118	1951	1833
2016 2017		Josh Allen Josh Allen	515 362	523 204	3203 1812	3726 2016
2017		Nico Evans	203	1325	1012	1391

Nico Evans

Sean Chambers

Levi Williams

Levi Williams

Andrew Peasley

YEAR-BY-YEAR

(The names and statistics in **bold** indicate single-season records for most receptions or most total yards gained.)

		GEORING Statistics in bold indicate single-season					GOOD REFUENS							
The same	Year	Player	TD	PAT-K	PAT-R	FG	Points	Year		Player	e Turken?	No.	Yds.	Avg.
*	1950	Eddie Talboom	15	40	0-0	0-0	130	1951		Harry Gelden		11	335	30.5
*	1951	Harry Geldien	11	0-0	0-0	0-0	66	1952		Harold Farmer		8	143	17.9
	1952 1953	Chuck Spaulding Joe Mastrogiavanni	6 9	1-1 13-14	0-0 0-0	0-0 0-0	37 67	1953 1954		No Records Kept		8	221	27.6
	1953	Joe Watts	8	0-0	0-0	0-0	48	1952		Jerry Jester Jerry Jester		8 1	25	27.6
	1955	Joe Mastrogiavanni	3	20-24	2-2	0-0	42	1956		Jim Crawford		12	306	25.5
	1956	Jim Crawford	14	12-19	0-0	0-0	96	1957		Gene Domzalski		7	183	26.1
	1957	Greg Maushart	5	0-0	0-0	0-0	30	1958		Bob Sawyer		9	226	25.1
•	1958	Dick Hamilton	5	0-0	0-0	0-0	30	1959		Jerry Hill		4	70	17.5
7	1959	Jerry Hill	8	0-0 0-0	1-1 0-0	0-0 0-0	50 36	1960		Bud Snyder		- 5	114	22.8
	1960 1961	Jerry Hill Mike Walker	6 5	0-0	1-1	0-0	32	1961		Bob Bisacre		5	89	17.8
100	1962	Rick Desmarais	6	0-0	0-0	0-0	36	1962		Dave Martin		11	275	25.0
AP CONTRACT	1963	Wayne Linton	5	0-0	0-0	0-0	30	1963 1964		Darrell Workman Jerry Marion		8 7	166 202	20.8 28.9
	1964	George Squires	0	20-21	0-0	7-12	41	1965		Bill Prout		14	338	24.1
	1965	Jerry DePoyster	0	21-26	0-0	8-18	45	1966		Vic Washington		7	234	33.4
	1966	Jerry DePoyster	0	32-39	0-0	13-38	71	1967		Hub Lindsey		7	181	25.9
- ,	1967 1968	Jerry DePoyster Bob Jacobs	0	21-31 26-29	0-0 0-0	15-37 14-29	66 68	1968		Jim Keen		11	188	17.0
	1969	Bob Jacobs	0	20-29	0-0	18-28	76	1969		Frosty Franklin		10	191	19.1
	1970	Scott Freeman	4	0-0	0-0	0-0	24	1970		Tom Silvanic		12	248	20.7
1	1971	Jerry Gadlin	7	0-0	0-0	0-0	42	1971		Steve Cockreham		4	95	23.8
	1972	Archie Cockreham	10	0-0	1-3	0-0	62	1972 1973		Archie Gray		9	251 125	27.9
ĺ	1973	Joe Marion	0	29-30	0-0	5-15	44	1973		George Kockyer Robbie Wright		5 9	238	25.0 26.4
	1974	Robbie Wright	9	0-0	0-0	0-0	54	1975		Scott C. Parham		11	237	21.5
1	1975 1976	Andy Dixon Marc Cousins	6 10	0-0 0-0	0-0 0- 0	0-0 0-0	36 60	1976		Latraia Jones		4	124	31.0
Real I	1970	Myron Hardeman	9	0-0	0-0	0-0	54	1977		Tony Caldwell		6	149	24.8
y his also also also	1978	Dan Christopulos	0	23-27	0-0	16-22	71	1978		Danny Pittman		14	271	19.4
(1979	Phil Davis	10	0-4	0-0	0-0	60	1979		Mike Dennis		8	168	21.0
	1980	Steve Tobin	0	37-38	0-0	11-15	70	1980		Darnell Clash		26	595	22.9
	1981	Phil Davis	10	0-0	0-0	0-0	60	1981		Darnell Clash		21	490	23.3
√ /	1982	Steve Tobin	0	26-28	0-0	9-13	53	1982 1983		Darnell Clash Kevin Lowe		11 14	216 305	19.6 21.8
1	1983 1984	Walter Goffigan Kevin Lowe	10 13	0-0 0-0	1-1 1-1	0-0 0-0	62 80	1984		Kevin Lowe		29	642	21.0
1	1985	Stan Waddell	7	0-0	0-0	0-0	42	1985		Steve Vana		21	445	21.2
2. 1	1986	Greg Worker	Ó	25-27	0-0	10-17	55	1986		Anthony Sargent		18	386	21.4
7	1987	Greg Worker	0	47-48	0-0	15-28	92	1987		James Loving		9	154	17.1
1	1988	Sean Fleming	0	59-59	0-0	17-25	110	1988		Peter Gunn		30	701	23.4
1 1	1989	Sean Fleming	0	33-34	0-0	10-19	63	1989		Peter Gunn		22	467	21.2
All y	1990	Sean Fleming	0	31-31	0-0	19-29	88	1990		Amaicure Harris		16	359	22.4
	1991 1992	Ryan Yarborough Dwight Driver	13 12	0-0 0-0	0-0 2-2	0-0 0-0	78 74	1991		Amaicure Harris		12	247	20.6
7.5	1993	Ryan Yarborough	16	0-0	1-2	0-0	98	1992 1993		Prentice Rhone Prentice Rhone		27 31	569 617	21.1 19.9
	• 1994	Ryan Christopherson	11	0-0	0-0	0-0	66	1994		Richard Peace		17	339	19.9
*		Marcus Harris	11	0-0	0-0	0-0	66	1995		Richard Peace		19	420	22.1
-372,50	1995	Marcus Harris	14	0-0	0-0	0-0	- 84	1996		Margues Brigham		16	369	23.1
	1996	Cory Wedel	0	48-48	0-0	20-27	108	1997		Brahms Derenoncourt		11	314	28.6
	1997 1998	Cory Wedel Aaron Elling	0	38-38 21-22	0-0 0-0	14-22 16-20	80 69	1998		Tim Beasley		10	220	22.0
×	1999	Aaron Elling	0	33-34	0-0	11-21	66	1999		Alex English		10	292	29.2
•	2000	Aaron Elling	0	16-16	0-0	10-14	46	2000		Travis Short Leonard Jones		15 12	256 210	17.1 17.5
2	2001	J.D. Wallum	0	17-18	0-0	20-23	77	2002		Leonard Jones		28	570	20.4
	2002	Scottie Vines	9	0-0	1-1	0-0		2002		Jovon Bouknight		26	616	23.7
0	2003	Deric Yaussi	0	34-35	0-0	12-17	70	2004		Jovon Bouknight		23	527	22.9
6	2004 2005	Deric Yaussi Jovon Bouknight	0 12	36-36 0-0	0-0 0-0	18-25 0-0	90 72	2005		Jovon Bouknight		20	555	27.8
STOR	2005	Aric Goodman	0	18-20	0-0	10-16	48	2006	5	Devin Moore		15	245	16.3
	2007	Billy Vinnedge	0	22-24	0-0	13-18	61	2007		Troy Lewis		25	621	24.8
3	2008	Devin Moore	_	0-0	0-0	0-0	42	2008		Devin Moore		31	667	21.5
Z	2009	lan Watts	0	19-21	0-0	12-15	55	200 9		Marcell Gipson Ghaali Muhammad		32 22	723 510	22.6 23.2
,	2010	Alvester Alexander	14	0-0	0-0	0-0	84	2010		Dominic Rufran		17	369	23.2
ab.	2011 2012	Brett Smith Stuart Williams	11	0-0 35-37	1-1 0-0	0-0 7-12	68 56	2012		D.J. May		9	188	20.9
	2012	Shaun Wick	11	35-37 0-0	0-0	7-12 0-0	56 66	2013		Jalen Claiborne		16	293	18.3
S	2013	Stuart Williams	0	31-31	0-0	12-17	67	2014		D.J. May		10	242	24.2
	2015	Jake Maulhardt	8	0-0	0-0	0-0	48	2015		D.J. May		24	630	26.2
	2016	Brian Hill	22	0-0	0-0	0-0	132	2016		D.J. May		16	447	27.9
0	2017	Cooper Rothe	0	36-37	0-0	15-18	81	2017		Tyler Hall		15	508	33.9
	2018	Cooper Rothe	0	28-28	0-0	16-17	76	2018		Tyler Hall		5	112	22.4
RECORD	2019	Cooper Rothe John Hoyland	0	37-40 16-16	0-0 0-0	15-22 13-14	82 55	2019 2020		Tyler Hall Dontae Crow		8 13	267 285	33.4 21.9
100	2020 2021	Isaiah Neyor,	13	0-0	0-0	0-0	80	2020		Titus Swen		12	285	19.2
	2022	John Hoyland	0	28-28	0-0	22-25	94	2022		Cam Stone		7	154	22.0

207

YEAR-BY-YEAR

(The names and statistics in **bold** indicate single-season records for most receptions or most total yards gained.)

		Pt	mi Bed	RN5				it v	PUNHING		
1	Year	Player	No.	Yds.	Avg.	_	Year	Player	No.	Yds.	Avg.
* .	1951	Selmer Pederson	39	420	10.8		1951	Chuck Spaulding	37	1610	43.5
*	1952	Harold Farmer	24	264	11.0		1952	Chuck Spaulding	59	2382	40.4
	1953	No Records Kept		40	12.0		1953 1954	Joe Mastrogiavanni Jerry Jester	37	1 <mark>19</mark> 1 1169	32.1 37.7
• . •	1954 1955	Butch Wilson Pete Kutches	4	48	12.0 8.0		1955	Jerry Jester Jerry Jester	7	192	27.4
and the second of the second o	1956	John Watts	3	85	2.8		1956	Larry Zowada	75	1537	34.2
	1957	Jack Allen	5	86	17.2		1957	Larry Zowada	27	1073	39.7
***	1958	Jack Allen	4	123	30.7		1958	Jim Walden	20	801	40.1
• •	1959	Jim Walden	10	86	8.6		1959	Jim Walden	35	1291	37.0
2	1960	Bud Snyder	8	146	18.3		1960 1961	Bud Snyder Jim Gidley	14 27	519 923	37.1 34.2
·	1961 1962	Bud Spicer Dave Marion	6 9	143 244	23.8 27.1		1962	Dave Martin	36	1545	42.9
_ · · · · >	1963	Garry McLean	3	46	15.3		1963	Tom Wilkinson	30	1062	35.4
	1964	Jerry Marion	14	83	5.9		1964	Jerry Marion	27	1080	40.0
	1965	Bill Prout	9	58	6.4		1965	Jerry DePoyster	36	1556	43.2
1	1966	Vic Washington	34	443	13.0		1966	Jerry DePoyster	45	1807	40.2
	1967	Vic Washington	53	565	10.6		1967 1968	Jerry DePoyster Bob Jacobs	62 72	2585 3032	41.7 42.1
	1968 1969	Jim Barrows Jim Barrows	22 25	244 212	11.1 8.5		1969	Bob Jacobs	72 79	3355	42.1
	1909	Tom Silvanic	21	118	5.6		1970	Bob Jacobs	84	3447	41.4
	1971	Dave Wentworth	4	53	13.3		1971	Dan Holladay	70	2538	36.3
-	1972	Archie Gray	8	58	7.3		1972	Mike Heber	54	1894	35.1
	1973	Aaron Kyle	6	52	8.7		1973	Joe Marion	70	2979	42.6
	1974	Karl Coleman	4	48	12.0		1974 1975	Joe Marion Joe Marion	56 49	2378 2009	42.5 41.0
10	1975 1976	John Arnold John Arnold	5 18	27 126	5.4 7.0		1975	Mike Smith	55	2124	38.6
1 2 a :	1970	Myron Hardeman	4	75	8.8		1977	Mike Smith	59	2376	40.3
	1978	Myron Hardeman	9	97	10.8		1978	Don Clayton	57	2446	42.9
Ž.	1979	Steve Martinez	17	101	5.9		1979	Mike Smith	70	3125	44.6
	1980	Darnell Clash	39	423	10.8		1980	Jack Weil	43	1892	44.0
	1981	Darnell Clash	28	339	12.1		1981 1982	Jack Weil Jack Weil	65 71	2693 2886	41.4 40.6
4	1982 1983	Darnell Clash Oliver Davis	28 30	223 284	8.0 9.5		1983	Jack Weil	52	2369	45.6
1	1984	Oliver Davis	23	204	9.5		1984	Rick Donnelly	63	2990	47.5
100	1985	Steve Vana	16	143	8.9		1985	Tom Kilpatrick	61	2488	40.8
# 1	1986	Anthony Sargent	22	258	7.8		1986	Tom Kilpatrick	53	2163	40.3
7	1987	Anthony Sargent	48	367	7.6		1987	Tom Kilpatrick	70	2972	42.5
18	1988	Freddie Dussett	33	259	7.9		1988 1989	Tom Kilpatrick Sean Fleming	56 68	2355 2877	42.1 42.3
	1989 1990	Tim Mara Robert Rivers	34 19	301 253	8.9 13.3		1990	Sean Fleming	74	2907	39.3
4	1991	Robert Rivers	24	265	11.0		1991	Sean Fleming	55	2185	39.7
• 6	1992	Prentice Rhone	30	317	10.6		1992	Brian Gragert	67	2461	36.7
	1993	Prentice Rhone	31	334	10.8		1993	Brian Gragert	58	2355	40.6
	<u>9</u> 1994	Eddie Pratt	9	97	10.8		1994 1995	Brian Gragert Brian Gragert	72 40	3014 1808	41.9 45.2
	1995 1996	Kevin Parma Marcus Harris	14 20	171 187	12.2 9.4		1995	Aron Langley	38	1738	45.2
	1997	Mike Jenkins	31	256	8.3		1997	Aron Langley	79	3568	45.2
Paris de la	1998	Jon Jennings	27	174	6.4		1998	Aron Langley	54	2343	43.4
1.5	1999	Jon Jennings	26	224	8.6		1999	Tom Waring	52	2164	41.6
	2000	Ryan McGuffey	17	135	7.9		2000	Tom Waring	59 57	2502 2317	42.2
	2001 2002	Scottie Vines Scottie Vines	18 15	108 103	6.0 6.9		2001 2002	Luke Donovan Luke Donovan	58	2493	40.6 43.0
	2002	Josh Barge	24	229	9.5		2003	Luke Donovan	63	2678	42.5
	2004	Hoost Marsh	25	337	13.5		2004	Adam Brooks	54	2297	42.5
	2005	Hoost Marsh	25	205	8.2		2005	Adam Brooks	31	1293	41.7
HISTOR	2006	Hoost Marsh	24	205	8.5		2006	Billy Vinnedge	61	2634	43.2
	2007	Hoost Marsh	30	200	6.7		2007 2008	Billy Vinnedge Austin McCoy	68 69	2901 2618	42.7 37.9
	2008	David Leonard David Leonard	11	81 207	7.4 12.9		2009	Austin McCoy	80	3463	43.3
Ξ	2010	David Leonard	4	31	7.8		2010	Austin McCoy	68	2911	42.8
*	2011	Chris McNeill	6	101	16.8		2011	Austin McCoy	75	3015	40.2
g cib	2012	Blair Burns	12	122	10.2		2012	Tim Gleeson	62	2666	43.0
7.	2013	Jalen Claiborne	13	42	3.2		2013	Ethan Wood	69	2933	42.0
	2014	Jalen Claiborne	14	139	9.9		2014 2015	Ethan Wood Ethan Wood	66 67	2730 2800	41.4 41.8
3	2015 2016	Tanner Gentry Austin Conway	7 31	73 203	10.4 6.5		2015	Ethan Wood	70	2800	41.8
12	2016	Austin Conway	22	203	10.4		2017	Tim Zaleski	87	3409	39.2
0	2018	Austin Conway	27	156	5.8		2018	Tim Zaleski	36	1395	38.8
(C)	2019	Austin Conway	34	366	10.8		2019	Ryan Galovich	63	2653	42.1
RECORDS	2020	Dontae Crow	10	57	5.7		2020	Nick Null	29	1122	38.7
12	2021	Ayden Eberhardt	11 2	37 · 10	3.4 5.0		2021	Ralph Fawaz Caleb Stewart	58 72	2466 3164	42.5 43.9
	2022	Caleb Cooley	2	10	5.0		2022	Careb Stewart	12	, JIUT	

208

YEAR-BY-YEAR

(The names and statistics in **bold** indicate single-season records for most receptions or most total yards gained.)

INTERRESPINONS

6	Ay		<u>-</u>
	Year		No.
× ,	1951	Bill Hileman	5
*	1952	None	
	1953	None	7
	1954	Joe Mastrogiavanni	2
4	1955	Vince Guinta	1
) · · · · · · · · · · · · · · · · · · ·	1956	Greg Maushart, Larry Zowanda	2
4,500	1957 1958	Greg Maushart None	2
•	1958	None	
	1960	Dick Hamilton, Bud Snyder	3
8	1961	Vince Zimmer	2
100	1962	Rick Desmarais	1
2000	1963	Dan Prevo	2
AND WAR	1964	Dan Prevo	5
-	1965	Dick Speights	3
100	1966	Dick Speights, Paul Toscano	6
	1967	Vic Washington	4
,	1968	Jim Stankus	3
	1969	Brent Engleright	4
	1970	Steve Washington	4
	1971	Mel Meadows	2
	1972	Allen Duyn	3
	1973	Fritz Turner	2
	1974	Kevin McClain	3
10	1975	Kevin McClain	3
A	1976	Sammy Steinmark	3
1247	1977 1978	Saunders Montague Mike Dennis	5
1	1979	Kenneth Jones	4
7	1980	Bruce Small	6
· X	1981	Lee Mitchell	5
	1982	Darnell Clash	5
1.	1983	Peter Benedetti	2
. 4	1984	Peter Benedetti	3
1 1	1985	Mark Thomas	3
# /	1986	Mark Thomas	6
	1987	Steve McMillon	4
19	1988	Ronald Dean	3
1 1	1989	Paul Wallace	3
	1990	Paul Wallace	5 2
	1991 1992	Jermaine Hester Paul Wallace	5
7	1993	Seven individuals	1
	1994	Steve Hendrix	3
1 0 m	1995	Three individuals	3
	1996	Brian Lee	8
1	1997	Brian Lee	8
Park Comment	1998	Greg Van Leer	4
1.5	1999	Matt Lehning	4
	2000	Eric Lee, Jacque Finn	2
	2001	Eric Lee	4
4	2002	Jacque Finn	3
	2003	Chris Dixon	5
2	2004	Terrance Butler	4
. 6	2005	Derrick Martin, John Wendling	3 4
	2006 2007	Dorsey Golston Julius Stinson	5
	2007	Ward Dobbs, Chris Prosinski	3
	2009	Shamiel Gary, Tashaun Gipson, Weston Johnson	3
7	2010	Tashaun Gipson	3
,	2011	Blair Burns	4
cih.	2012	Chad Reese	3
# S S S S S S S S S S S S S S S S S S S	2013	Marqueston Huff, Jordan Stanton	2
	2014	Tyran Finley	2
0	2015	Marcus Epps	2
	2016	Marcus Epps, Antonia Hull, Logan Wilson	3
	2017	Andrew Wingard	5
	2018	Andrew Wingard, Logan Wilson, Antonio Hull	2
	2019	Logan Wilson	4
	2020	C Coldon	2
18	2021	Chad Muma	3
	2022	Cam Stone	. 2

TEAM RECORDS

UFFENSE SING	HE=SEASON	Avg. Yards Per Punt (Min. 5 Punts):	UNTING 53.8 vs. New Mexico 1951 (484 in 9)
PASSII	AC .	Total Punts:	17 vs. Denver 1946
Total Yards: 4310	1996		ST DOWNS
Avg. Yards Per Game: 359.2 Avg. Yards Per Pass Attempt: 9.2	1996 (4310 in 12) 1958 (899 on 98)	Total First Downs: Total First Downs by Rushing:	35 vs. SDSU 1994 25 vs. Richmond 1980, vs. New Mexico 1968
Avg. Yards Per Pass Completion: 22.5	1958 (899on 40)	Total First Downs by Passing:	24 vs. Oklahoma State 1987
Total Pass Attempts: 573	1987	Total First Downs by Penalty:	6 vs. LaMonroe 2005, vs. Hawaii 1981
Avg. Pass Attempts Per Game: 47.0 Total Pass Completions: 310	1986 (564 in 12) 1987	Total Fumbles:	JMBLES 11 vs. UTEP 1975
Avg. Pass Completions Per Game: 25.4	1986 (305 in 12)	Total Fumbles Lost:	7 vs. Brigham Young 1977
Highest Pass-Completion Percentage: 62.8% Total Touchdown Passes: 35	2013 (297 of 473) 1996	PE	NALTIES
Lowest % of Pass Interceptions Thrown: 1.7%	2009 (7 of 410)	Total Yards:	178 vs. Colorado State 1981 18 vs. Colorado State 1989
Most Pass Interceptions Thrown: 25 Most Interception Return Yards Allowed: 435	1970 1974	Total Penalties:	18 vs. Colorado State 1989
Highest Avg. Int. Yards Allowed Per Game: 39.5	1974 (435 in 11)	Maganga (STREET STREET
Highest Avg. Int. Yards Allowed Per Return: 22.7 Most Int. Returns for Touchdowns Allowed: 3	2015 (250 in 11) 1989, 1999, 2000, 2001, 2007 and 2008		
RUSHI			NG DEFENSE
Total Yards: 3245	1983	Fewest Total Yards Allowed: Fewest Yards Allowed Per Game:	576 1949 57.6 1949 (576 in 10)
Avg. Yards Per Game: 284.1	1949 (2841 in 10)	Fewest Pass Attempts Allowed:	97 1954
Avg. Yards Per Rush: 5.7 Total Rushes: 731	1949 (2841 in 501) 1982	Fewest Pass Attempts Allowed Per Game:	9.7 1954 (97 in 10)
Avg. Rushes Per Game: 60.9	1982 (731 in 12)	Fewest Pass Completions Allowed:	46 1961 and 1954
TOTAL OFF		Fewest Pass Comp. Allowed Per Game: Lowest Pass-Completion % Allowed:	4.6 1961 and 1954 (46 in 10) 29.8% 1949 (48 of 161)
Total Yards: 6083 Avg. Yards Per Game: 498.9	2016 1996 (5987 in 12)	Fewest Touchdown Passes Allowed:	1 1949
Avg. Yards Per Play: 6.6	1996 (5987 in 904)	RUSHI	NG DEFENSE
Total Plays: 1023	1987 1986 (959 in 12)	Fewest Total Yards Allowed:	385 1966
Avg. Plays Per Game: 79.9 SCORI		Fewest Yards Allowed Per Game: Lowest Avg. Yards Allowed Per Rush:	38.5 1966 (385 in 10) 1.1 1966 (385 in 357)
Total Points: 511	1988	Fewest Rushes Allowed:	319 1961
Avg. Points Scored Per Game: 39.3	1988 (511 in 13)	Fewest Rushes Allowed Per Game:	31.9 1961 (319 in 10)
Total Touchdowns Scored: 66 Total Extra-Point Attempts: 64	1988, 2016 2016		L DEFENSE
Total Extra Points Made: 64	2016	Fewest Total Yards Allowed:	1490 1960 1460 in 10)
Most Two-Point Conversion Attempts: 26	1959	Fewest Yards Allowed Per Game: Lowest Avg. Yards Allowed Per Play:	149.0 1960 (1490 in 10) 2.8 1966 (1883 in 668)
Most Successful Two-Point Conversions: 12 Total Field-Goal Attempts: 38	1959 1966	Fewest Plays Allowed:	438 1961
Total Field Goals Made: 20	1996 and 2001	Fewest Plays Allowed Per Game:	43.8 1961 (438 in 10)
KICKOFF RE			NG DEFENSE
Total Yards: 1206 Avg. Yards Per Game: 100.5	2007 2007 (1206 in 12)	Fewest Total Points Allowed:	52 1950 1950 (F2 in 0)
Avg. Yards Per Return: 29.3	1950 (468 in 16)	Fewest Points Allowed Per Game: Fewest Total Touchdowns Allowed:	5.8 1950 (52 in 9) 8 1950
Total Returns: 51	1988, 2002 and 2007	Fewest Touchdowns Allowed Per Game:	0.9 1950 (8 in 9)
PUNT RET		KICKOFF RE	ETURN COVERAGE
Total Yards: 669 Avg. Yards Per Game: 66.9	1967 1967 (669 in 10)	Lowest Avg. Yards Allowed Per Return:	14.1 1974
Avg. Yards Per Return: 20.8	1955 (229 in 11)		URN COVERAGE
Total Returns: 62 PUNTI	1967	Lowest Avg. Yards Allowed Per Return:	4.6 2016
Avg. Yards Per Punt: 46.7	1984	Fewest Total First Downs Allowed:	76 1961 and 1950
Total Punts: 101	1946	Fewest First Downs Allowed Per Game:	7.6 1961 (76 in 10)
FIRST DO	WNS	Fewest First Downs Allowed by Rushing:	29 1967
Total First Downs: 315	1996	Fewest First Downs Allowed by Passing:	19 1949
Avg. First Downs Per Game: 26.3 Total First Downs by Rushing: 180	1996 (315 in 12) 1983	FUMB	
Total First Downs by Passing: 193	1996	Most Total Fumbles by Opponent: Most Total Fumbles Lost by Opponent:	48 1974 28 1950
Total First Downs by Penalty: 29 FUMBL	2005 and 2007		EPTIONS AND
Total Fumbles: 51	1975		PTION RETURNS
Total Fumbles Lost: 32	1977	Total Yards:	349 2016
PENALT		Avg. Yards Per Game:	29.5 1959 (295 in 10)
Total Yards: 857 Avg. Yards Per Game: 89.2	1981 1950 (803 in 9)	Avg. Yards Per Interception (Min. 10):	23.3 2016 (349 in 15) 24 1997
Total Penalties: 97	1994	Total Interceptions: Avg. Interceptions Per Game:	2.3 1959 (23 in 10)
Onnewen Cov	THE CHANGE	Total Touchdowns Scored:	4 1969
Uppense Sin			
PASSII		Uerense	STRICTE-UNKE
Total Yards: 499 Total Pass Attempts: 65	vs. Houston 1987 vs. San Diego State 1986	PASSI	NG DEFENSE
Total Pass Attempts: 65 Total Pass Completions: 37	vs. San Diego State 1986 vs. San Diego State 2005	Fewest Total Yards Allowed:	0 vs. Oklahoma State 1954 vs. Denver 1946
. 37	vs. San Diego State 1986	Fewest Yards Allowed Per Pass Attempt:	0.0 vs. Oklahoma State 1954 vs. Denver 1946
Highest Pass-Comp. % (Min. 15 Att.): 75.0% Total Touchdown Passes 7	vs. UNLV 1996 (15 of 20) vs. Hawai'i 2013	Fewest Yards Allowed Per Pass Comp.:	0.0 vs. Oklahoma State 1954 vs. Denver 1946
RUSHI		Fewest Pass Attempts Allowed: Fewest Pass Completions Allowed:	vs. Oklahoma State 1954 vs. Oklahoma State 1954 vs. Denver 1946
Total Yards: 504	vs. Colorado State College 1949		NG DEFENSE
Avg. Yards Per Rush: 11.5 Total Rushes: 85	vs. Colorado State College 1949 (505 in 44) vs. Arizona State 1972	Fewest Total Yards Allowed:	-104 vs. Utah State 1968
TOTAL OFF		Fewest Yards Allowed Per Rush:	-3.0 vs. UTEP 1968 (-60 in 20)
Total Yards: 871	vs. Colorado State College 1949	Fewest Rushes Allowed:	18 vs. Virginia 2007, vs. UTEP 1965
Avg. Yards Per Play: 14.8	vs. Colorado State College 1949 (871 in 59)		L DEFENSE 25 vs. Wichita State 1966
Total Plays: 99	vs. Colorado State 1969	Fewest Total Yards Allowed: Fewest Yards Allowed Per Play:	25 vs. Wichita State 1966 0.4 vs. Wichita State 1966 (25 in 57)
Total Points: SCORI	vs. Colorado State College 1949	Fewest Plays Allowed:	31 vs. Denver 1946
Total Touchdowns Scored: 15	vs. Colorado State College 1949	P	UNTING
Total Extra-Point Attempts: 15 Total Extra Points Made: 13	vs. Colorado State College 1949 vs. Colorado State College 1949	Most Opponent Punts Forced:	17 vs. San Jose State 1969
Most Two-Point Conversion Attempts: 8	vs. Montana 1959	Most Opponent Punts Blocked:	2 vs. Colorado Western 1956, vs. Denver 1949
Most Successful Two-Point Conversions: 4	vs. Montana 1959		ST DOWNS
Total Field-Goal Attempts: 6	vs. Idaho 1996, vs. Arkansas State 1990, vs. New Mexico 1967, vs. Brigham Young 1966	Fewest Total First DownsAllowed: Fewest First Downs Allowed by Rushing:	vs. Montana State 1950 vs. San Jose State 1967, vs. Wichita State 1966
Total Field Goals Made: 6	vs. Idaho 1996, vs. Arkansas State 1990		vs. Colorado State College 1948
/ KICKOFF RE		Fewest First Downs Allowed by Passing:	0 vs. Many teams, most recently at Air Force 2011
Total Yards: 228 Avg. Yards Per Return (Min. 3 Returns): 42.0	vs. Colorado State 2007 vs. Denver 1946 (168 in 4)		LES CAUSED
Total Returns: 9	vs. BYU 2006, vs. Utah 2005, vs. LSU 1977,	Most Total Fumbles by Opponent:	10 vs. New Mexico 1962, vs. Colorado State 1950
Total Touchdowns Scored	vs. Utah 1973, vs. UTEP 1970, vs. USC 1965	Most Total Fumbles Lost by Opponent:	8 vs. Colorado State 1950
Total Touchdowns Scored: 2	vs. New Mexico 1950		D INTERCEPTION RETURNS
Total Yards: PUNT RET	vs. Arizona 1967	Total Yards: Total Interceptions:	119 at Eastern Michigan 2016 6 vs. Brigham Young 1977, vs. Arizona 1974,
Avg. Yards Per Return (Min. 5 Returns): 28.0	vs. UNLV 1981 (140 in 5)	. San interceptions.	vs. SDSU 2001
Total Returns: 12 Total Touchdowns Scored: 2	vs. Wichita State 1967 vs. Denver 1959	TURNO	VERS FORCED
2		Turnovers:	8 vs. Central Michigan, 2017

210



FRED HESS

1893, *1894, 1898 4-4-0, .500 Record three seasons



况ほSOULE

*1894, 1895, 1896, 1897, 1899 8-1-1, .850 Record five seasons

*Hess and Soule were co-head coaches during the 1894 season.

		_	
VI	О	4	
-	•		

(1-0-0)Captain: none CHEYENNE HIGH 14-0

(3-0-	0)	Captain:	Herbert	Brees
013	LARAMIE TOWN TEAM	•	W	14-0
กรา	WILCON DEVILLE		14/	16.0

WILSON BEAUTIES NO. 5 HOSE COMPANY

(1-0-0)Captain: Herbert Brees N29 NORTHERN COLORADO

<u>118816</u>			
(2-0-0)	Captain: Herber	t Brees	
031 at Northern Colorado	W	10-6	
N 7 DENVER MANUAL	W	18-14	

1897 (2-0-0)

Captain: Harry Houston W 4-0 N25 ALUMNI D16 CHEYENNE HIGH 16-0

<u> </u>				
(0-4-0) Captain: Harry Houston				
015	COLORADO MINES	Ĺ	0-29	
N 5	at Colorado Mines	L	0-50	
N24	DENVER	L	0-5	
N29	I ARAMIE HIGH	I	8-11	

Captain: Fred Brees N30 at Colorado State D16 NORTHERN COLORADO



WILLIAM McMURRAY

1900-1906 16-11-1, .589 Record

seven seasons

1900

(3-3-	0)	Captain:	Charles	Ponting
027	LARAMIE TOWN TEAM	1	W	27-0
N 3	at Denver Athletic Clul)	L	0-33
N10	at Colorado		L	6-10
N17	at Utah YMCA		W	16-0
N24	at Colorado State		L	0-16
N29	NORTHERN COLORADO		W	56-0
		0.0		

(1-0-0)Captain: none N28 LARAMIE ATHLETIC CLUB

		4	_
(1-0-	-0)	Captain:	none
D13	CHEYENNE HIGH	. W	18-0
	4005	7	

1903			
(3-2-	0)	Captain: Julius	Merz
016	LARAMIE HIGH	W	15-0
024	LARAMIE ATHLETIC CLUB	W	6-0
N14	at Colorado State	L	0-17
N21	at Utah State	L	0-46
N26	LARAMIE ATHLETIC CLUB	W	11-0

1904

Captain: J. Gillespie W 56-0 (4-1-1) O15 CHEYENNE HIGH UTAH 0-23 031 N 8 at Cheyenne High N12 FACULTY 12-6 11-0 N19 at Fort Warren N24 COLORADO STATE 12-0 6-6

1005

(3-4-	O) Captain:	: Herbert Kei	nnedy
0 7	at Utah	L	0-31
015	at Colorado Mines	L	0-28
022	at Colorado	L	0-69
N 5	NORTHERN COLORADO	W	22-0
N18	at Cheyenne High	W	10-0
N25	at Colorado State	L	5-34
N30	FORT WARREN	W	26-0

(1-1-0)Captain: none 015 COLORADO MINES 0-35 LARAMIE HIGH 12-0



16-0

16-6

ROBERT EHLMAN 1907-1908

3-3-0, .500 Record two seasons

1907

(2-1-0)	Captain: M.E.	Corthel
O12 FORT WARREN	W	12-2
019 at Colorado Mines	48.00	0-77
N29 at Fort Russell	W	56-0

	3	
(1-2-0)	Captain: n	one
O27 FORT WARREN	W	66-0
N 7 at Utah	L	0-75
N14 COLORADO STATE	L	0-20



1909-1911 11-12-1, .479 Record

three seasons

1909

(3-5-0)	Captain: M.E.	Corthell
O 2 at Cheyenne High	W	30-0
O 9 at Denver	L	0-56
O12 LARAMIE HIGH	W	25-0
O16 at Colorado State	L	3-32
O30 COLORADO COLLEGE	L	5-44
N 6 at Fort Russell	L	6-15
N13 FORT RUSSELL	W	18-0
N20 COLORADO MINES	L	6-23
400	10	

999 M

		•		_
(4-4-	0)	Captain:	Harry	H. Hill
0 1	at Cheyenne High	The	W	61-12
0 8	at Denver		-	3-17
015	at Colorado College		L	0-23
022	at Colorado		L	3-14
N 8	ALL-STAR TEAM		W	17-0
N12	at Colorado Mines		L	8-9
N19	NEBRASKA WESLEYAN		W	5-0
N24	COLORADO STATE		W	10-0
	191	<u>1</u>		
(4-3-	1)	Captain	: S.M.	Fuller
\$30	LARAMIE HIGH		W	74-0

\$30 LARAMIE HIGH at Colorado College

9-29

014	at South Dakota Mines	T	0-0
021	COLORADO MINES	W	5-0
028	at Colorado	L	3-18
N13	NEBRASKA WESLEYAN	W	21-0
N18	DENVER	L	0-6
N3U	at Colorado State	W	27-0



L G EXCELENT

1912 2-7-0, .222 Record one season

1912

(2-7-0)	Captain: S.M. Fuller
O 5 at Utah	L 0-9
O12 at Colorado College	/ L 0-35
O19 at Colorado	L 0-75
O26 at Colorado Mines	L 0-42
N 2 at Utah State	L 0-53
N 9 SOUTH DAKOTA MINES	W 14-3
N16 CHADRON STATE	W 25-0
N23 KEARNEY STATE	L 25-41
N28 at Colorado State	L 0-33



R. W. THACKER

1913-1914 1-10-0, .091 Record two seasons

HOUS

(0-5-	0)	Captain: Harry I	Rogers
0 4	at Colorado	L	0-7
011	at Colorado College	L L	0-49
018	COLORADO MINES	L	0-40
N 8	DENVER	r L	0-26
N27	at Colorado State	4 665	0-61
	191	141	

(1-5-	-0)	Captai	n: none
S30	CHEYENNE HIGH	W	18-10
010	at Utah	L	0-20
017	COLORADO MINES	L	0-25
024	COLORADO STATE	L	10-48
N 7	at Utah State	L	3-24
N21	DENVER	L	0-31



JOHN CORBEIT

1915-1923 15-44-3, .266 Record nine seasons

1915

(2-6-	0)	Captain:	none
S25	LARAMIE HIGH	W	19-0
0 2	at Colorado	L	0-30
0 9	UTAH	L	7-70
016	at Colorado Mines	L	0-19
023	DENVER	L	7-19
027	UTAH STATE	W	13-7
N 6	COLORADO STATE	L	0-47
N19	at Nebraska Wesleyan	L	0-20
	4040		

	<u> </u>		_ 1	
1-4-	0)	Captain: L.E	. Mau	
530	at Colorado State	L	0-40	
O 7	COLORADO	L	10-16	
014	DENVER	L	10-19	
021	at Utah State	W	23-10	
028	COLORADO MINES	L	7-30	
	1917			
3-4-	0)	Captain:	none	
0 6	COLORADO STATE	W	6-0	
112	COLORADO MINIES	1	3-51	

0)	Captain:	none
COLORADO STATE	·W	6-0
COLORADO MINES	L	3-51
at Utah	L	0-14
at Utah State	L	0-57
DENVER	L	0-18
NORTHERN COLORADO	W	7-0
at Northern Colorado	W	8-0
	COLORADO STATE COLORADO MINES at Utah at Utah State DENVER NORTHERN COLORADO	COLORADO STATE W COLORADO MINES L at Utah L at Utah State L DENVER L NORTHERN COLORADO W

Wyoming had a football team, but no games were played because of the influenza epidemic.

ME SCO

		To Salar		
	าเกร	ເດ		
(3-5-			row V	1/ Willic
		otann. 7 ma		0-28
			_	0-14
			_	6-0
				16-6
				36-6
				10-14
			ī	0-41
			Ĺ	0-6
	102	20		
(4-5-	-1) Ca _l	otain: Milv	vard S	impson
0 2	COLORADO STATE		L	0-13
0 9	at Denver		W	10-7
016	at Colorado State		L	0-42
023	COLORADO		L	0-7
030	at Colorado Mines		W	14-7
N 2	at Nebraska Wesleyan		W	14-7
N 6	at Colorado College		L	17-20
N13	DENVER		L	0-3
N20	at Utah		T	0-0
N25	at Ogden Athletic Club		W	3-0
	199	21		_
(1-4-	-2) Captai	n: Robert .	Steele	Wilson
0 1	at Colorado State		T	7-7
0 8	COLORADO COLLEGE		L	0-10
011	at Utah State		L	3-4
	at Utah		L	3-14
			• • •	14-7
				9-9
N11	at Idaho		L	3-31
	199	292		
(1-8-	-0) Cap	tain: Geor	ae He	gewald
\$30	at Colorado College		L	0-20
0 7	at Colorado Mines		L	0-32
014	COLORADO STATE		L	0-60
025	UTAH		L	0-27
N 4	at Denver		L	0-7
N11	at Utah State		L	0-25
N14	at Brigham Young		L	0-7
N21	at Gonzaga		L	0-77
N30	BRIGHAM YOUNG		W	13-0
	d Od	DET		
(0 0	O) Car	tain: C E	Mitto	nbraka:
	\$27 0 4 011 018 025 N 8 N15 N20 0 2 0 9 0 16 023 030 0 N 2 N 6 N13 N20 N25 (1-4-5-0 0 1 0 8 0 1 0 1 0 1 0 7 0 1 0 7 0 1 0 7 0 7 0 1 0 7 0 7 0 7 0 7 0 7 0 7 0 7 0 7 0 7 0 7	(3-5-0) Cay S27 COLORADO STATE 0 4 at Colorado State 0 11 MONTANA STATE 018 COLORADO MINES 025 at Denver N 8 NEBRASKA WESLEYAN N15 at Creighton N20 UTAH STATE (4-5-1) Cay 0 2 COLORADO STATE 0 9 at Denver 016 at Colorado State 023 COLORADO 030 at Colorado Mines N 2 at Nebraska Wesleyan N 6 at Colorado College N13 DENVER N20 at Utah N25 at Ogden Athletic Club (1-4-2) Captai 0 1 at Colorado State 0 8 COLORADO COLLEGE 0 1 at Utah N25 at Utah 0 2 COLORADO MINES 0 1 at Utah 0 2 COLORADO STATE 0 3 at Colorado Mines 0 4 COLORADO STATE 0 530 at Colorado Mines 0 4 COLORADO STATE 0 540 Cap 0 7 at Colorado Mines 0 4 COLORADO STATE 0 550 at Colorado Mines 0 4 COLORADO STATE 0 550 at Colorado Mines 0 551 Cap 0 7 at Colorado Mines 0 7 Cap 0 7 at Colorado Mines 0 7 Cap 0 7	COLORADO STATE at Colorado State O11 MONTANA STATE O18 COLORADO MINES O25 at Denver N 8 NEBRASKA WESLEYAN N15 at Creighton N20 UTAH STATE (4-5-1) Captain: Milm O 2 COLORADO STATE O 9 at Denver O16 at Colorado State O23 COLORADO O30 at Colorado Mines N 2 at Nebraska Wesleyan N 6 at Colorado College N13 DENVER N20 at Utah N25 de COLORADO O1 at Colorado State O26 COLORADO O37 at Colorado College N10 DENVER N20 at Utah N25 at Ogden Athletic Club (1-4-2) Captain: Robert State O 8 COLORADO COLLEGE O11 at Utah State O14 COLORADO MINES O29 at Denver N11 at Idaho (1-8-0) Captain: Georg S30 at Colorado Mines O14 COLORADO STATE O25 UTAH N 4 at Denver N11 at Utah State O14 COLORADO STATE O15 TATH N 4 at Denver N11 at Utah State N14 at Brigham Young N15 RIGHAM YOUNG RIGHT STATE O17 CAPTAIN STATE O18 AT COLORADO STATE O19 CAPTAIN GEORG O19 CAPTAIN GEORG O19 CAPTAIN GEORG O19 CAPTAIN GEORG O11 COLORADO STATE O19 CAPTAIN GEORG O1	(3-5-0) Captain: Andrew V S27 COLORADO STATE L 0 4 at Colorado State L 011 MONTANA STATE W 018 COLORADO MINES W 025 at Denver W N 8 NEBRASKA WESLEYAN L N15 at Creighton L N20 UTAH STATE L (4-5-1) Captain: Milward S 0 2 COLORADO STATE L 0 3 at Denver W 016 at Colorado State L 03 COLORADO CL 030 at Colorado Mines W N 6 at Colorado Mines W N 6 at Colorado College L N13 DENVER L N20 at Utah T N25 at Ogden Athletic Club W (1-4-2) Captain: Robert Steele 0 1 at Colorado State L 0 8 COLORADO COLLEGE L 0 1 at Utah L 0 2 COLORADO MINES W 0 3 at Utah L 0 4 Utah L 0 5 at Utah L 0 5 at Utah L 0 6 at Colorado State L 0 7 Captain: Robert Steele 0 1 at Colorado State L 0 8 COLORADO MINES W 0 9 at Denver T 0 9 at Utah L 0 1 at Utah State L 0 1 at Utah L 0 1 at Utah L 0 1 at Utah L 0 2 COLORADO MINES W 0 3 at Colorado College L 0 7 at Colorado College L 0 8 at Utah L 0 1 at Utah L 0 1 at Utah State L 0 1 at Colorado College L 0 7 at Colorado Mines L 0 1 at Utah State L 0 1 at Gonzaga L

	<u> </u>		_
(0-8-	0) Captain: C.E.	Witten	braker
S29	at Colorado State	L	0-33
0 6	COLORADO COLLEGE	L	7-34
013	at Utah	L	0-79
020	FACULTY	L	0-14
027	COLORADO MINES	L	0-20
N 3	at Denver	L	0-45
N16	UTAH STATE	L	6-20
N24	at Colorado	L	3-20



RECORDS & HISTORY

WILL (LONE STAR) 回国起 1924-1926 10-13-2, .440 Record three seasons

		JC 477 1	
(2-6-	-0)	Captain: George	Mabee
011	at Denver	L	0-7
018	NORTHERN COLORAD	0 W	33-8
025	COLORADO	L	0-21
N 1	at Colorado Mines	L	3-6
N 5	MONTANA STATE	_ W	18-17
N11	at Utah	Contract of La	0-28
N15	at Utah State		2-25
N22	at Colorado College	L	3-28
	ดีต	בוסוב	
(6-3-	-0)	Captai	n: none
0 3	KEARNEY STATE	W	34-0
010	at Western State	W	7-0
017	COLORADO MINES	W	43-0
024	REGIS	W	24-0
030	at Montana State	W	7-0
N 5	at Utah State	L	13-26
N11	NORTHERN COLORAD	0 W	13-10
N18	UTAH	L	6-7
N26	at Colorado State		0-40

1924

	7161246		_
(2-4-	2)	Captain:	none
0 6	NEBRASKA WESLEYAN	Ĺ	7-14
0 9	KEARNEY STATE	W	48-0
016	at Colorado	T	13-13
023	UTAH STATE	T	6-6
N 6	at Colorado College	L	0-25
N13	MONTANA STATE	L	0-10
N20	at Regis	L	7-22
N25	WESTERN STATE	W	71-0



GEORGE MALAREN 1927-1929 7-19-0, .269 Record three seasons

1927		
(4-5-0)	Captain:	none
S24 BLACK HILLS STATE	W	31-6
O 1 at Creighton	L	0-13
O 8 at Denver	L	0-7
O15 CHADRON STATE	W	30-13
O22 at Utah State	L	0-42
O29 COLORADO COLLEGE	L	8-12
N11 MONTANA STATE	L	0-6
N19 MONTEZUMA COLLEGE	W	26-0
N24 at Northern Colorado	• W	27-6
1928		_
(2.7.0)	C4-!	

(2-7-	-0)	Captain:	none
S22	BLACK HILLS STATE	·W	31-6
S29	KEARNEY STATE	W	19-6
0 6	at Chicago	L	0-47
019	at Utah State	L	6-24
027	NORTHERN COLORADO	L	0-28
N 3	at Denver	L	7-26
N10	at Montana State	L	7-14
N17	at Chadron State	L	0-31
N24	at Colorado College	L	25-48
	4000		

)		
(1-7-0	0)	Captain:	none
S27	BLACK HILLS STATE	W	13-6
0 4	at Colorado State	L	7-20
012	at Denver	L	6-19
026	UTAH STATE	L	7-12
N 2	at Northern Colorado	L	0-6
N11	MONTANA STATE	L	0-13
N16	UTAH	L	0-44
N23	at Brigham Young	L	0-40



JOHN RHODES 1930-1932 10-15-2, .407 Record three seasons

none
12-19
0-72
13-20
8-13
6-6
21-6
7-19
19-6
none
59-0
59-0 25-0
25-0
25-0 0-3
25-0 0-3 13-6
25-0 0-3 13-6 32-13
25-0 0-3 13-6 32-13 0-12
25-0 0-3 13-6 32-13 0-12 6-26

1930

. 41	71616174	* 100 m	
(2-6-	-1)	Captain:	none
0 1	CHADRON STATE	W	28-6
0 7	at St. Louis	L	6-20
015	MONTANA STATE	W	13-7
022	at Colorado College		6-15
029	BRIGHAM YOUNG		0-25
N 5	at Denver	L	0-7
N11	NORTHERN COLORADO	T	0-0
N18	at Creighton	L	0-34
N24	at Colorado State	L	0-23



WILLARD WITTE 1933-1938 16-30-3, .357 Record six seasons

	1933		7 . 41	
(2-6-	-1)	Captain	: none	
S23	at Fort Warren	W	33-0	
S30	COLORADO STATE	L	0-7	
0 7	at Colorado College MONTANA STATE	7	0-0	
021	at Northern Colorado		0-7 0-27	
028	at Colorado		12-40	
N 4	at Utah State		0-27	
N25	WESTERN STATE	W	6-0	
N30	at Brigham Young	L 1	0-3	
	1954			
(3-5-	-0)	Captain	: none	
S22	at Fort Warren	, W	40-0	
S29	at Nebraska	L	0-50	
0 6	BRIGHAM YOUNG	W	6-0	
013 020	at Montana State UTAH STATE	W L	25-6 0-19	
020	at Denver	480	0-19	
N 3	at Colorado State	7.0	0-16	
N17	NORTHERN COLORADO	Ĺ	6-9	
	1935		H 16.3	
(4-4-		Captain	nono	
S22	at Fort Warren	W	15-0	
S28	COLORADO STATE	ï	3-12	
0 5	COLORADO MINES	W	40-0	
011	at Denver	L	0-14	
026	BRIGHAM YOUNG	L	6-13	
N 2 N 9	at Montana State at Utah State	W	6-2 0-16	
N 9	at Colorado	L W	6-0	
INZJ	at Colorado	VV	0-0	
(2.5	1936			
(2-5-	-1)	Captain	none	
0 2	-1) at Northern Colorado	Ĺ	: none 7-13	
0 2 010	at Northern Colorado UTAH STATE	Ĺ L	: none 7-13 0-25	
0 2	-1) at Northern Colorado	Ĺ	: none 7-13	
0 2 010 017 024 031	at Northern Colorado UTAH STATE COLORADO STATE at Denver COLORADO MINES	L L T L W	7-13 0-25 0-0 14-25 27-0	
0 2 010 017 024 031 N 7	at Northern Colorado UTAH STATE COLORADO STATE at Denver COLORADO MINES MONTANA STATE	L L T L W	7-13 0-25 0-0 14-25 27-0 19-6	
0 2 010 017 024 031 N 7 N21	at Northern Colorado UTAH STATE COLORADO STATE at Denver COLORADO MINES MONTANA STATE at Brigham Young	L L T L W W L	7-13 0-25 0-0 14-25 27-0 19-6 7-32	
0 2 010 017 024 031 N 7	at Northern Colorado UTAH STATE COLORADO STATE at Denver COLORADO MINES MONTANA STATE at Brigham Young at Arizona	L L T L W	7-13 0-25 0-0 14-25 27-0 19-6	
0 2 010 017 024 031 N 7 N21 N28	at Northern Colorado UTAH STATE COLORADO STATE at Denver COLORADO MINES MONTANA STATE at Brigham Young at Arizona	L L T L W W L	7-13 0-25 0-0 14-25 27-0 19-6 7-32	
0 2 010 017 024 031 N 7 N21 N28	at Northern Colorado UTAH STATE COLORADO STATE at Denver COLORADO MINES MONTANA STATE at Brigham Young at Arizona	L L T L W W L L	: none 7-13 0-25 0-0 14-25 27-0 19-6 7-32 0-58	
0 2 010 017 024 031 N 7 N21 N28	at Northern Colorado UTAH STATE COLORADO STATE at Denver COLORADO MINES MONTANA STATE at Brigham Young at Arizona TICKETO TO at Fort Warren	L L T L W W L L	: none 7-13 0-25 0-0 14-25 27-0 19-6 7-32 0-58	
0 2 010 017 024 031 N 7 N21 N28 (3-5- S25 0 2	at Northern Colorado UTAH STATE COLORADO STATE at Denver COLORADO MINES MONTANA STATE at Brigham Young at Arizona TOP TOP TOP TOP TOP TOP TOP TOP TOP TO	L L W W L L Captain W L	: none 7-13 0-25 0-0 14-25 27-0 19-6 7-32 0-58	
0 2 010 017 024 031 N 7 N21 N28 (3-5- S25 0 2 0 9	at Northern Colorado UTAH STATE COLORADO STATE at Denver COLORADO MINES MONTANA STATE at Brigham Young at Arizona TIPETT O) at Fort Warren at Nevada at Colorado College	L L T L W W L L	: none 7-13 0-25 0-0 14-25 27-0 19-6 7-32 0-58	
0 2 010 017 024 031 N 7 N21 N28 (3-5- S25 0 2	at Northern Colorado UTAH STATE COLORADO STATE at Denver COLORADO MINES MONTANA STATE at Brigham Young at Arizona TOP TOP TOP TOP TOP TOP TOP TOP TOP TO	L L W W L L Captain W L	: none 7-13 0-25 0-0 14-25 27-0 19-6 7-32 0-58	
0 2 010 017 024 031 N 7 N21 N28 (3-5- S25 0 2 0 9 016	at Northern Colorado UTAH STATE COLORADO STATE at Denver COLORADO MINES MONTANA STATE at Brigham Young at Arizona ICO at Fort Warren at Nevada at Colorado College at Colorado State	L U W W L L Captain W L W	7-13 0-25 0-0 14-25 27-0 19-6 7-32 0-58 	
O 2 O10 O17 O24 O31 N 7 N21 N28 (3-5- S25 O 2 O 9 O16 O23 N 6 N13	at Northern Colorado UTAH STATE COLORADO STATE at Denver COLORADO MINES MONTANA STATE at Brigham Young at Arizona TIETTO TO at Fort Warren at Nevada at Colorado College at Colorado State at Utah State BRIGHAM YOUNG at Denver	Captain W L L W U L L L L L L L L L L L L L L L	7-13 0-25 0-0 14-25 27-0 19-6 7-32 0-58 : none 20-0 7-9 6-9 7-0 7-34 0-19 6-21	
0 2 010 017 024 031 N 7 N21 N28 (3-5- S25 0 2 0 9 016 023 N 6	at Northern Colorado UTAH STATE COLORADO STATE at Denver COLORADO MINES MONTANA STATE at Brigham Young at Arizona TICE TO at Fort Warren at Nevada at Colorado College at Colorado State at Utah State BRIGHAM YOUNG	L U T L W W L L Captain W L L	7-13 0-25 0-0 14-25 27-0 19-6 7-32 0-58 : none 20-0 7-9 6-9 7-34 0-19	
O 2 O10 O17 O24 O31 N 7 N21 N28 (3-5- S25 O 2 O 9 O16 O23 N 6 N13	at Northern Colorado UTAH STATE COLORADO STATE at Denver COLORADO MINES MONTANA STATE at Brigham Young at Arizona TIETTO TO at Fort Warren at Nevada at Colorado College at Colorado State at Utah State BRIGHAM YOUNG at Denver	Captain W L L W U L L L L L L L L L L L L L L L	7-13 0-25 0-0 14-25 27-0 19-6 7-32 0-58 : none 20-0 7-9 6-9 7-0 7-34 0-19 6-21	
O 2 O10 O17 O24 O31 N 7 N21 N28 (3-5- S25 O 2 O 9 O16 O23 N 6 N13	at Northern Colorado UTAH STATE COLORADO STATE at Denver COLORADO MINES MONTANA STATE at Brigham Young at Arizona I STATE O) at Fort Warren at Newada at Colorado College at Colorado State at Utah State BRIGHAM YOUNG at Denver NORTHERN COLORADO	Captain W L L W U L L L L L L L L L L L L L L L	7-13 0-25 0-0 14-25 27-0 19-6 7-32 0-58 7-9 6-9 7-9 6-9 7-34 0-19 6-21 33-0	
0 2 010 017 024 031 N 7 N21 N28 (3-5- 525 0 2 0 9 016 023 N 6 N13 N25	at Northern Colorado UTAH STATE COLORADO STATE at Denver COLORADO MINES MONTANA STATE at Brigham Young at Arizona TOPIC	Captain W U L U Captain W L L W Captain W Captain W Captain	: none 7-13 0-25 27-0 19-6 7-32 0-58 : none 20-0 7-9 6-9 7-0 7-34 0-19 6-21 33-0	
0 2 010 017 024 031 N 7 N21 N28 (3-5-525 0 2 9 016 023 N 66 N13 N25 (2-5-517 524	at Northern Colorado UTAH STATE COLORADO STATE at Denver COLORADO MINES MONTANA STATE at Brigham Young at Arizona TOPICATOR TOPICA	Captain W Captain W Captain W Captain W	: none 7-13 0-25 27-0 19-6 7-32 0-58 : none 20-0 7-9 6-9 7-0 7-34 0-19 6-21 33-0	
0 2 010 017 024 031 N 7 N21 N28 (3-5- 50 2 0 9 016 023 N 6 N13 N25 (2-5- 517 524	at Northern Colorado UTAH STATE COLORADO STATE at Denver COLORADO MINES MONTANA STATE at Brigham Young at Arizona TO at Fort Warren at Nevada at Colorado College at Colorado State at Utah State BRIGHAM YOUNG at Denver NORTHERN COLORADO TO at Fort Warren at Nevada at Colorado State at Utah State BRIGHAM YOUNG at Denver NORTHERN COLORADO TO at Fort Warren at Fort Warren at Fort Warren at Fort Warren	Captain W Captain W Captain W Captain W Captain T	: none 7-13 0-25 0-0 14-25 27-0 19-6 7-32 0-58 : none 20-0 7-9 6-9 7-0 7-34 0-19 6-21 33-0	
0 2 010 017 024 031 N 7 N21 N28 (3-5- 525 0 2 0 9 016 023 N13 N25 (2-5- 517 524 0 1 0 8	at Northern Colorado UTAH STATE COLORADO STATE at Denver COLORADO MINES MONTANA STATE at Brigham Young at Arizona TOPIC STATE THE	Captain W U L U Captain W L L U Captain W L L L U Captain U U L L L L L L L L L L L L L L L L L	: none 7-13 0-25 27-0 19-6 7-32 0-58 : none 20-0 7-9 6-9 7-0 33-0 : none 20-7 0-35 : none 20-7 0-31 33-0	
0 2 010 017 024 031 N 7 N21 N28 (3-5: \$25 0 2 0 9 013 N 25 \$17 \$24 0 1 \$0 1 \$0 22 \$0 9 \$0 \$0 \$0 \$0 \$0 \$0 \$0 \$0 \$0 \$0 \$0 \$0 \$0	at Northern Colorado UTAH STATE COLORADO STATE at Denver COLORADO MINES MONTANA STATE at Brigham Young at Arizona TO at Fort Warren at Nevada at Colorado College at Colorado State at Utah State BRIGHAM YOUNG at Denver NORTHERN COLORADO TO at Fort Warren at Texas Tech COLORADO STATE at Fort Warren at Texas Tech COLORADO STATE at Brigham Young DENVER	Captain W L L W Captain W L L U U Captain U L L L L L L L L L L L L L L L L L L	: none 7-13 0-25 27-0 19-6 7-32 0-58 : none 20-7 7-34 0-19 6-21 33-0 : none 20-7 0-35 0-0 13-22 0-6	
0 2 010 017 024 031 N 7 7 N21 N28 022 029	at Northern Colorado UTAH STATE COLORADO STATE at Denver COLORADO MINES MONTANA STATE at Brigham Young at Arizona 10 at Fort Warren at Nevada at Colorado College at Colorado State at Utah State BRIGHAM YOUNG at Denver NORTHERN COLORADO 11 at Fort Warren at Nevada at Colorado State at Utah State BRIGHAM YOUNG at Denver NORTHERN COLORADO 10 at Fort Warren at Texas Tech COLORADO STATE at Brigham Young DENVER at Colorado	Captain W Captain W Captain W Captain U U U U Captain U U U U U U U U U U U U U U U U U U U	: none 7-13 0-25 0-0 14-25 27-0 19-6 7-32 0-58 : none 20-0 7-9 6-9 7-0 7-34 0-19 6-21 33-0 : none 20-7 0-35 0-0	
0 2 010 017 024 031 N 7 N21 N28 (3-5: \$25 0 2 0 9 013 N 25 \$17 \$24 0 1 \$0 1 \$0 22 \$0 9 \$0 \$0 \$0 \$0 \$0 \$0 \$0 \$0 \$0 \$0 \$0 \$0 \$0	at Northern Colorado UTAH STATE COLORADO STATE at Denver COLORADO MINES MONTANA STATE at Brigham Young at Arizona TO at Fort Warren at Nevada at Colorado College at Colorado State at Utah State BRIGHAM YOUNG at Denver NORTHERN COLORADO TO at Fort Warren at Texas Tech COLORADO STATE at Fort Warren at Texas Tech COLORADO STATE at Brigham Young DENVER	Captain W L L W Captain W L L U U Captain U L L L L L L L L L L L L L L L L L L	: none 7-13 0-25 27-0 19-6 7-32 0-58 : none 20-7 7-34 0-19 6-21 33-0 : none 20-7 0-35 0-0 13-22 0-6	

-TIME SCORES



JOEL HUNIT 1939 0-7-1, .063 Record one season

_		
1	- 12 (I. I	

(0-7-	1)	Captain:	none
S29	at New Mexico	Ĺ	7-34
0 7	at Utah	L	0-60
013	at Denver	L	7-32
028	COLORADO	L	7-27
N 4	at Colorado State	L	0-22
N10	at St. Louis	L	6-39
N18	UTAH STATE	L	13-20
N25	BRIGHAM YOUNG	T	7-7



OKIE BLANGHARD 1940 1-7-1, .167 Record one season

1940

(1-7-	1)	Captain:	none
S28	NEW MEXICO	W	7-3
0 5	COLORADO STATE	I	0-0
012	at Brigham Young		0-20
019	at Denver	State of Sta	9-41
026	at Colorado	L	0-62
N 2	CHADRON STATE	L	9-12
N 9	UTAH	L	7-34
N16	at Wichita State	L	0-2
N23	at Utah State	L	0-16



BERNARD (BUNNY) OAKES 1941-1946 6-20-2, .250 Record six seasons, 1943-45 no team because of WWII

1941

(2-7-1)	Captain: none
S26 at Northern Colorado	W 19-6
O 4 at Colorado State	L 0-27
O11 at Utah	L 6-60
O18 DENVER	L 0-40
O25 at Colorado	L 0-27
N 1 at Colorado College	L 0-16
N 8 BRIGHAM YOUNG	L 7-23
N15 UTAH STATE	W 12-6
N20 COLORADO MINES	T 0-0
N29 at New Mexico	L 0-28
19	42

			_
(3-5-	0)	Captain:	none
S26	COLORADO STATE	L	0-10
0 2	at Brigham Young	W	13-6
010	NORTHERN COLORADO	W	33-0
017	at Denver	L	14-17
024	at Colorado Mines	W	26-6
031	at Colorado	.* L ø	7-28
N14	UTAH	L	7-34
N21	at Utah State	_ L	6-14

RECORDS & HISTORY

No football at Wyoming; wartime.

ากสด

			_
(1-8-	-1)	Captain:	none
S21	NORTHERN COLORADO	W	7-0
S28	COLORADO MINES	T	7-7
0 5	COLORADO STATE	Ł	0-7
012	COLORADO	L	0-20
019	at Minnesota	L	0-46
026	at Utah	L	7-27
N 2	at B <mark>ri</mark> gham Young	L	3-6
N 9	DENVER	L	6-19
N16	at Utah State	L	7-21
N24	at San Francisco	L	7-39



BOWDEN WYATT 1947-1952 39-17-1, .693 Record six seasons

1047

(4-5-	0)	Captain: Ed	d Che	noweth		
S27	at Arizona	-	L	7-27		
0 4	BRIGHAM YOUNG		W	12-7		
011	COLORADO MINES		W	53-6		
018	UTAH STATE		W	33-19		
025	UTAH		L	7-26		
N 1	at Northern Colorado		W	44-14		
N 8	at Denver		L	7-27		
N15	at Colorado		L	6-21		
N22	at Colorado State		L	6-21		
	4040					

1948

(4-5-0)	(a _l	otain	: G	ieorge	Waters
S25 COLORADO COLLEGE					W	61-7
O 2 NORTHERN COLORAD	0				W	48-0
O 9 IDAHO STATE					W	40-13
O16 COLORADO STATE					L	20-21
O23 at Utah					L	7-19
O30 at Utah State					L	34-45
N13 at Montana State					W	46-12
N20 at Brigham Young					· L	14-15
N25 at Denver					- L -	0-13

1040

r 1 C) - 1 C)					
(9-1-	0)	Captain: Carl	Rollins		
S17	at Idaho State	W	58-13		
S24	at New Mexico	W	41-14		
0 1	at Colorado State	W	8-0		
0 8	MONTANA STATE (in Billing	s) W	48-0		
015	UTAH STATE	W	27-0		
022	UTAH	W	13-0		
029	BRIGHAM YOUNG	W	45-0		
N 5	at Northern Colorado	W	103-0		
N12	at Baylor	L	7-32		
N24	at Denver	W	25-6		
	S17 S24 O 1 O 8 O15 O22 O29 N 5 N12	S24 at New Mexico O 1 at Colorado State O 8 MONTANA STATE (in Billing O15 UTAH STATE O22 UTAH O29 BRIGHAM YOUNG N 5 at Northern Colorado N12 at Baylor	S17 at Idaho State W S24 at New Mexico W O 1 at Colorado State W O 8 MONTANA STATE (in Billings) W O15 UTAH STATE W O22 UTAH W O29 BRIGHAM YOUNG W N 5 at Northern Colorado W N12 at Baylor L		

(10-0)-0)	: Dick Cal	mpbell
S16	MONTANA STATE	W	61-13
S23	BAYLOR	W	7-0
0 7	COLORADO STATE	W	34-0
014	at Utah State	W	40-7
021	at Utah	W	53-13
028	NEW MEXICO	W	44-0
N 4	at Idaho (UW ranked 18th)	W	14-7
N11	at Brigham Young (UW ranked 14th)	W	48-0
N23	at Denver (UW ranked 12th)	W	42-12
	GATOR BOWL		
J 1	Washington & Lee (UW ranked 12th, W&	&L 18th) W	20-7
(UW fir	nished 12th in final AP polls)		

1951

(7-2-	1)	Captain: James	Martin
\$15	at Florida	Ĺ	0-13
S22	IDAHO	W	28-0
S29	DENVER	W	20-14
0 6	UTAH STATE	W	37-0
013	at Colorado State	L	7-14
020	BRIGHAM YOUNG	< * > T	20-20
027	at Utah	W	13-0
N 3	at Montana	. W	34-7
N10	at New Mexico	W	41-7
N24	at Arizona State	W	20-7
	40	-	

		JCJ74		
(5-4-	0)	Captain:	Harry	Geldein
S27	MONTANA		W	14-0
0 4	at Utah State		W	14-0
011	COLORADO STATE		L	0-14
018	NEW MEXICO		L	0-7
025	UTAH		L	21-27
N 1	at Brigham Young		W	24-13
N 8	at Kansas State		W	20-7
N27	at Denver		W	21-14
D 6	at Houston		L	0-20



PHIL DICKENS 1953-1956

29-11-1, .720 Record four seasons

1953

(5-4-1)	Captain: Dale I	laupt
S19 NEW MEXICO STATE	W	47-0
S26 at Montana	W	27-7
0 3 UTAH STATE	W	20-13
O10 COLORADO STATE	W	21-14
O17 at lowa	L	7-21
O24 at Utah	L	12-13
O31 BRIGHAM YOUNG	W	27-0
N 7 at Oklahoma State	L	14-20
N14 at New Mexico	L 14	7-9
N26 at Denver	T	13-13
	_	

1954

1 1 to JC Jr 1					
(6-4	-0)	Captain: Frani	k Radella		
\$18	OKLAHOMA STATE	·	6-14		
S25	KANSAS STATE	- E	13-21		
0 2	DENVER	W	23-21		
0 9	at Colorado State	W	34-0		
016	NEW MEXICO	W	9-7		
023	UTAH	T TELEVISION	7-14		
N 6	at Utah State	W	21-12		
N13	at Brigham Young	W	34-13		
N20	at Tulsa	W	28-27		
N27	at Arizona	L	40-42		

	19	55	
(8-3-	0)	Captain: Ray L	.utterman
S17	at Kansas State	· W	38-20
S24	Montana (in Billings)	W	35-6
0 1	UTAH STATE	W	21-13
0 8	COLORADO STATE	L	13-14
015	TULSA	W	23-19
022	at Utah	W	23-13
029	BRIGHAM YOUNG	W	14-6
N12	at New Mexico	W	20-0
N24	at Denver	L	3-6
D 3	at Houston	L	14-26
	SUN BOWL		
J 2	Texas Tech	W	21-14

1956

				_
(10-0)	-0)	Captain:	Ove Sta	apleton
S15	WESTERN STATE		W	40-13
S22	at Arizona		W	26-20
S29	DENVER		W	27-0
0 6	at Colorado State		W	20-12
013	NEW MEXICO		W	20-13
020	UTAH		W	30-20
027	KANSAS STATE		W	27-15
N 3	at Utah State		W	21-0
N10	Montana (in Billings)		W	34-13
N17	at Brigham Young		W	7-6
(UW fin	ished 19th in final AP polls)			

BOB DEVANEY 1957-1961 35-10-5, .750 Record five seasons

1957

				_
(4-3-	3)	Captain: Gr	eg M	aushart
S21	KANSAS STATE	•	W	12-7
S28	Montana (in Billings)		W	20-0
0 5	UTAH STATE		T	19-19
012	COLORADO STATE		W	27-13
019	BRIGHAM YOUNG		T	0-0
026	at Utah		L	15-23
N 2	AIR FORCE		T	7-7
N 9	at Oklahoma State		L	6-39
N16	at New Mexico		W	20-13
N28	at Denver		L	13-14

RECORDS & HISTORY

*	NE.)58	
(8-3-	0)	aptain: Dale N	1emmelaar
S20	at Kansas State	10	14-17
S27	Montana (in Billings)	V	V 21-14
0 4	DENVER	V	V 15-12
011	OREGON STATE	V	V 28-0
018	at Colorado State	V	V 7-6
025	NEW MEXICO		L 12-13
N 1	UTAH	V	V 25-20
N 8	at Utah State	V	V 41-13
N15	at Air Force		6-21
N22	at Brigham Young	V	V 22-14
	SUN BOWL		
D31	Hardin-Simmons	V	V 14-6
	<u> </u>) 5 9	
(9-1-	-0)	Captain: Len	Kuczewski
S19	Montana (in Billings)	V	V 58-0
S26	AIR FORCE		7-20
0.3	UTAH STATE	V	V 27-2

1959					
	(9-1-	-0)	Captain: Len Kucz	zewski	
	S19	Montana (in Billings)	W	58-0	
	S26	AIR FORCE	L	7-20	
۰	0 3	UTAH STATE	W	27-2	
	010	COLORADO STATE	W	29-0	
	017	BRIGHAM YOUNG	W	21-6	
	024	at Utah	W	21-7	
	031	at North Carolina State	W	26-0	
	N 7	at San Jose State	W	28-7	
	N14	at New Mexico	W	25-20	
	N21	at Denver	W	45-0	
	(UW fi	nished 16th in final AP polls)			
	TIPEN				

			_
(8-2-	(0) Captai	n: Mark Sm	olinski
S17	Montana (in Billings)	W	14-0
S24	NEW MEXICO	W	13-3
0 1	at Arizona	L	19-21
0 8	DENVER	W	41-2
015	at Colorado State	W	40-8
022	AIR FORCE	W	15-0
029	UTAH	W	17-7
N 5	at Utah State (USU ranked 18th)	L	13-17
N12	at Texas Tech	W	10-7
N19	at Brigham Young	W	30-6
	4004		

<u> </u>		
(6-1-2) Captains: Bob Bisacre &	Chuck	Lamson
S16 at Montana	W	29-0
S23 NORTH CAROLINA STATE	W	15-14
S30 at Kansas	T	6-6
O 7 UTAH STATE	T	6-6
014 COLORADO STATE	W	18-7
O21 BRIGHAM YOUNG	W	36-8
028 at Utah	W	13-6
N 4 at Arizona	L	15-20
N11 at New Mexico	W	33-7



LICOYD EATON 1962-1970 57-33-2, .630 Record nine seasons

1962 Captain: Bruce Wright W 13-0 L 21-25

		•)74	
(5-5-	0)	Captain: Bruce	Wright
S15	at Montana	W	13-0
S22	NEW MEXICO*	L	21-25
S29	WASHINGTON STATE	L	15-21
0 6	UTAH*	W	16-7
013	at Texas-El Paso	W	14-6
020	ARIZONA*	W	31-8
027	at Colorado State	. W	28-7
N 3	at Air Force		14-35
N10	at Utah State	1 7 6 1.4	6-20
N17	at Brigham Young*		7-14
	ั้งเกา	207	
		·)÷)	— .
(6-4-		ack Balls & Tom L	
S21	at Montana	W	35-0
S28	UTAH STATE	W	21-14
0 5	KANSAS	L L	21-25
012	COLORADO STATE	W	21-3
019	BRIGHAM YOUNG*	W	41-14
026	at Utah*	W	26-23
N 2	at Arizona*	- L	7-15

at New Mexico*

at Arizona State*

	1964		_	1
(6-2	2-2) Captains: Dick Barry, Jeff Harti	man & Bi	ll Levine	
S19		W	31-7	
S26		W	28-7	
0 3		W	17-14 14-13	
017		W	20-6	-
024		ï	7-15	
031		Ĺ	6-17	
N 7	' at Utah State	T	20-20	
N14		T	7-7	
N21	at Brigham Young*	W	31-11	
	1965		_	
(6-4	4-0) Captains: Darryl Alleman	& Tom W	ilkinson	
S18	AIR FORCE	W	31-14	
S25		W	33-14	
0 2		W	19-0	
0 9	at Utah* 5 TEXAS-EL PASO	L W	3-42 38-14	
	B BRIGHAM YOUNG*	W	34-6	
N 6		W	27-9	
N13		ï	0-13	
	at Arizona State*	Ĺ	10-14	
N27	at USC (USC ranked 8th)	L	6-56	
	1966			
(10	-1-0) Captains: Rick Eglof	f & Tom	Frazier	
\$17		W	13-0	
S24		W	23-6	
0 1		W	36-6	
0 8		W	40-7	
015	INLW WILKICO	W	37-7	
022		W	35-10	
N 5		L W	10-12 55-0	
N12		W	31-7	- 1
N19	. at remas Erraso	W	47-14	
	SUN BOWL			
D24	Florida State	W	28-20	
	<u>1967</u>		_	
	-1-0) Captains: Mike D		m Kiick	
S16		W	36-17	-
S23		W	37-10	-
S30		W	13-10	
0 7		W	26-10 28-0	
021		W	30-7	
028		W	15-13	
N 4		W	28-7	
N11		W	42-6	
N18	B at Texas-El Paso (UW ranked 6th)	W	21-19	
	SUGAR BOWL			
J 1	Louisiana State (UW ranked 7th)	L	13-20	•
(UVV	finished season ranked 6th)			
<i>(</i> = .	1968		-	-
	3-0) Captains: Jim Hous			
S21	at Nebraska (Nebraska ranked 14th) UTAH STATE	L W	10-13 48-3	
S28		L	3-10	
0 5		W	27-13	
012		W	20-17	
019		W	20-9	-
026		W	35-6	
N 2		W	46-14	
N16		W	26-19	
N23		L	7-14	
	1(1)(1)(1)			_
	4-0) Captains: Larry Nels &			
S20		W	23-7	
S27 0 4		W	27-25 39-3	
011		W	37-9	
018		W	40-7	
	DRIGHAM TOUNG TOW TAILKELL TO I			

Captains: Tom Gorman & Dale Pernula AIR FORCE **UTAH STATE** 29-42 ARIZONA STATE* (ASU ranked 18th) at Colorado State* UTAH* 0 3 010 3-52 16-6 017 16-20 NEW MEXICO* 7-17 024 at Brigham Young' 3-23 at Texas-El Paso* 7-47 at Houston 0-28 at Arizona 12-38 FRITZ SHURMUR 1971-1974 15-29-0, .341 Record four seasons 1971 (5-6-0) Captains: Mick Carter & Gary Fox S11 SOUTH DAKOTA W 42-28 S12 at Colorado (CU ranked 12th) L 13-56 at Air Force COLORADO STATE* ARIZONA* 17-6 14-3 BRIGHAM YOUNG* TEXAS-EL PASO* at Utah* 7-12 29-16 023 030 at Utah State 31-29 N13 at Arizona State* (ASU ranked 9th) at New Mexico* 14-49

(4-/-((i) Captains: Nick Bebout	& Ed S	chmidt
S 9	IDAHO STATE	W	30-14
S16	at Air Force	L	14-45
S23	at Kansas	L	14-52
S30	ARIZONA STATE* (ASU ranked 11th)	W	45-43
0 7	NEW MEXICO*	L	14-17
014	at Colorado State*	W	28-9
021	UTAH*	L	6-27
028	UTAH STATE	L	23-35
N 4	at Brigham Young*	L	14-33
N11	at Texas-El Paso*	L	13-20
N25	at Arizona*	W	22-14
	1973		_
(4-7-	O) Captains: Ste	ve Cocl	kreham,

(4-7-0		Captains: Stev		
		Frank Erzinger	& Dar	n Fedore
S15	ARIZONA*		L	7-21
S22	PACIFIC		W	49-14
S29	TEXAS-EL PASO*		W	31-8
0 6	at Wisconsin		L	28-37
013	at Utah*		L	16-50
020	COLORADO STATE*		W	35-3
027	BRIGHAM YOUNG*		W	41-21
N 3	at Utah State		L	20-31
N10	at Arizona State* ('UW ranked 14th)	L	0-47
N17	at New Mexico*	· ·	L	21-23
N 24	at Houston (UH rank	ked 14th)	L	0-35
	9	1974		

(2-9-		Mike Lo	piccolo
		& Tony V	/illiams
S14	UTAH STATE	L	7-17
S21	at Texas (UT ranked 9th)	L	7-34
S28	AIR FORCE	W	20-16
0 5	ARIZONA STATE* (ASU ranked 18th)	L	10-16
012	at Brigham Young*	L	7-38
019	NEW MEXICO*	L	21-32
026	UTAH*	W	31-13
N 2	at Colorado State*	L	6-11
N 9	at Texas-El Paso*	L	13-35
N16	PACIFIC	L	14-50
N23	at Arizona*	L	14-21



SAN JOSE STATE (UW ranked 16th) at Arizona State* (UW ranked 15th)

at New Mexico* at Houston (UH ranked 19th)

16-7 14-30

10-34

12-24 14-41

6-17

6-35

N 8 at Utah*

RECORDS & HISTORY

ALL-TIME SCORES



1975-1976 1975-1976 10-13-0, .435 Record two seasons

_				
n	Œ	7	Λ	3

(2-9-	0) Captains: Andy Dixon	& Aar	on Kyle
S13	IDAHO STATE	L	3-16
S20	at Colorado	L	10-27
S27	ARIZONA* (Arizona ranked 15th)	L	0-14
0 4	COLORADO STATE*	L	0-3
011	at Utah*	L	13-16
018	TEXAS-EL PASO*	W	31-14
025	BRIGHAM YOUNG*	L	20-33
N 1	at Utah State	L	21-27
N 8	at Arizona State* (ASU ranked 10th)	L	20-21
N15	at New Mexico*	L	32-38
N22	at Air Force	W	24-10

1976

(8-4-			
	Kevin McCla	in & Pau	ıl Nunu
S11	SOUTH DAKOTA	W	48-7
S18	at Michigan State	L	10-21
S25	UTAH STATE	W	20-3
0 2	ARIZONA STATE*	W	13-10
0 9	at Brigham Young*	W	34-29
016	NEW MEXICO*	W	24-23
023	UTAH*	W	45-22
030	at Colorado State*	L	16-19
N 6	at Arizona*	W	26-24
N13	at Texas-El Paso*	W	14-10
N20	at Air Force	L	21-41
	FIESTA BOWL		
D25	Oklahoma (OU ranked 8th)	L	7-41



BILL LEWIS 1977-1979 14-20-1, .414 Record three seasons

1977

(4-6-1) Captains: Francis Chesle			
	Dave Clements & 1	Nalter	Howard
S10 A	IR FORCE	T	0-0
S17 T	EXAS-EL PASO*	W	27-17
S24 a	t Michigan State	L	16-34
0 1 A	.RIZONĂ*	W	13-12
0 8 a	t Utah*	L	13-23
022 B	RIGHAM YOUNG* (BYU ranked 17th)	L	7-10
029 C	OLORADO STATE*	W	29-13
N 5 a	t Arizona State* (ASU ranked 19th)	L	0-45
N12 a	t Utah State	L	31-32
N19 a	t New Mexico*	W	23-21
N26 a	t Louisiana State	L	7-66
	1978		

	<u> 19</u>	7 /8		
(5-7	-0) Captains: Ken	Fantetti &	Marc	Cousins
S16	SOUTH DAKOTA		W	30-11
S23	at Texas (UT ranked 6th)		L	3-17
S30	UTAH STATE		L	13-20
0 7	NEW MEXICO*		L	15-19
014	SAN DIEGO STATE*		W	31-22
021	UTAH*		W	34-21
028	at Colorado State*		W	13-3
N 4	at Brigham Young*		L	14-48
N11	at Nevada-Las Vegas		L	10-12
N18	at Hawaii		L	22-27
N25	at Texas-El Paso*		W	51-21
D 2	at Louisiana State		L	17-24

1979

<u> </u>		
(5-7-0) Captains: Pat Ogrin, Danny Pittm	an, Vic	Baginski,
Mike Dennis, Scott Winfield	l & Hug	ıh Albora
S 8 at Washington (UWash ranked 15th)	L	2-38
S15 at Northwestern	L	22-27
S22 RICHMOND	W	9-7
S29 COLORADO STATE*	L	16-20
O 6 TEXAS-EL PASO*	W	23-3
O13 at Utah*	L	14-24
O20 BRIGHAM YOUNG* (BYU ranked 13th)	L	14-54
027 NEVADA-LAS VEGAS	L	24-28
N 3 at San Diego State*	L	21-31
N10 ARKANSAS STATE	W	17-14
N17 at Hawaii*	W	21-13
N24 at New Mexico*	W	+3-17
+ Forfeit win for Wyoming		



PAT DYE 1980 6-5-0, .545 Record

one season

1980

(6-5-6	Captains: Greg Taylor	r & Guy	Frazier
S13	OREGON STATE	W	30-10
S20	RICHMOND	W	35-14
S27	HAWAII*	W	45-20
0 4	NEW MEXICO*	L	21-24
011	at Brigham Young*	L	17-52
018	UTAH*	W	24-21
025	SAN DIEGO STATE*	W	34-9
N 1	at Colorado State*	L	25-28
N 8	at Nevada-Las Vegas	L	26-33
N15	at Air Force*	L	7-25
N22	at Texas-El Paso*	W	52-7



AL MINGAID 1981-1985 29-29-0, .500 Record five seasons

1981

(8-3-	O) Captains: Gary Crum, Phil Davis	& Jim	Eliopulos
S 5	CAL STATE-FULLERTON	W	38-13
S12	at Oklahoma (OU ranked 3rd)	L	20-37
S19	at Air Force*	W	17-10
0 3	NEVADA-LAS VEGAS	W	45-21
010	HAWAII*	L	9-14
017	TEXAS-EL PASO*	W	63-12
024	BRIGHAM YOUNG* (BYU ranked 13th)	W	33-20
031	COLORADO STATE*	W	55-21
N 7	at San Diego State*	W	24-13
N14	at Utah*	L	27-30
N21	at New Mexico*	W	13-12
	1000		
	S 5 S12 S19 O 3 O10 O17 O24 O31 N 7 N14	S 5 CAL STATE-FULLÉRTON at Oklahoma (OU ranked 3") s19 at Air Force* 0 3 NEVADA-LAS VEGAS 010 HAWAII* 017 TEXAS-EL PASO* 024 BRIGHAM YOUNG* (BYU ranked 13") 031 COLORADO STATE* N 7 at San Diego State* N14 at Utah*	S12 at Oklahoma (OU ranked 3**) L S19 at Air Force* W O 3 NEVADA-LAS VEGAS W O10 HAWAII* L O17 TEXAS-EL PASO* W O24 BRIGHAM YOUNG* (BYU ranked 13**) W O31 COLORADO STATE* W N 7 at San Diego State* W N14 at Utah* L

(5-7-	0) Captains: Joe Digiorgio	& John	Salley
S 4	NEW MEXICO*	L	20-41
S11	at Colorado State*	L	3-9
S18	LONG BEACH STATE	W	36-27
S25	at Colorado	W	24-10
0 2	at Hawaii*	W	28-10
0 9	SAN DIEGO STATE*	L	21-24
016	CAL STATE-FULLERTON	L	16-20
023	UTAH*	W	16-13
030	at Air Force*	L	34-44
N 6	at Brigham Young*	L	13-23
N13	WICHITA STATE	W	24-20
N20	at Texas-El Paso*	L	32-39

1005

(7-5-	-0) Captains: Walt Goffigan, E		
		eve Nighsi	vonger
S 3	SOUTH DAKOTA	Ŵ	34-13
S10	at Nebraska (Nebraska ranked 1st)	L	20-56
S17	AIR FORCE*	W	14-7
S24	at Kansas State	L	25-27
0 1	TEXAS-EL PASO*	W	49-17
0 8	BRIGHAM YOUNG* (BYU ranked 20	th) L	10-41
015	at Utah*	L	14-69
022	COLGATE	W	49-29
N 5	at New Mexico*	L	10-17
N12	at San Diego State*	W	33-21
N19	COLORADO STATE*	W	42-17
N26	at Hawaii*	W	31-13
	1004		

	<u> </u>		_
(6-6-0			
	Bruce Mowry & T.	roy Sci	hroeder
S 1	SOUTH DAKOTA	W	31-13
S 8	at Nebraska (Nebraska ranked 1st)	L	7-42
S15	AIR FORCE*	W	26-20
S22	at Oregon State	L	14-41
S29	UTAH*	W	21-14
0 6	SAN DIEGO STATE*	L	0-21
013	at Brigham Young*# (BYU ranked 5th)	L	38-41
020	NEW MEXICO*	W	59-21
027	at Colorado State*	W	43-34
N 3	at Hawaii*	L	28-31
N10	SOUTH DAKOTA STATE	W	45-29
N17	at Texas-El Paso*	L	22-35
#Ever	ntual National Champion	•	

1985

		_
(3-8-0) Captains: Pete Benedetti, I		
	Tin	n Gosar
S 7 at Baylor	L	18-39
S14 AIR FORCE*	L	7-49
S21 CAL STATE-FULLERTON	W	31-8
S28 WISCONSIN	L	17-41
O 4 at Utah*	L	20-37
O12 HAWAII*	L	18-26
O26 COLORADO STATE*	L	19-30
N 2 at Brigham Young* (BYU ranked 17th)	L	0-59
N 9 SAN ĎIEGO STATĚ*	W	41-20
N16 at New Mexico*	L	16-41
D 7 Texas-El Paso*+	W	23-21
+ Game played at Melbourne, Australia		



DENNIS ERIGKSON 1986 6-6-0, .500 Record

one season

1986

(6-6-	0) Captains: Brian Ceta	k, Mike G	arvey &
		Galand T	haxton
S 6	BAYLOR	e sit a	28-31
S13	PACIFIC	W	23-20
S20	at Air Force*	W	23-17
S27	at Wisconsin	W	21-12
0 4	at Iowa State	L	10-21
011	UTAH*	W	38-14
018	BRIGHAM YOUNG*	L	22-34
025	at Colorado State*	L	15-20
N 1	NEW MEXICO*	• W	35-25
N 8	TEXAS-EL PASO*	W	41-12
N15	at San Diego State*	L	24-31
N29	at Hawaii*	75 L	19-35



1987-1990 35-15-0, .700 Record four seasons

(10-3	3-0) Captains: Craig Burnet	t, Jeff Kna	pton &
		Galand T	haxton
S 5	AIR FORCE*	W	27-13
S12	at Washington State	L	28-43
S19	OKLAHOMA STATE	L	29-35
S26	IOWA STATE	W	34-17
0 3	SAN DIEGO STATE*	W	52-10
010	at Brigham Young*	W	29-27
017	HOUSTON	W	37-35
031	COLORADO STATE*	W	20-15
N 7	at New Mexico*	W	59-16
N14	at Utah*	W	31-7
N21	at Texas-El Paso*	W	37-13
N28	at Hawaii*	W	24-20
	HOLIDAY BOWL		
D30	lowa (lowa ranked 18th)	L	19-20
	1000		

1988					
(11-2	2-0) Captains: Pat Rabold & Ra	andy	Welniak		
S 1	BRIGHAM YOUNG*	W	24-14		
S 8	at Louisville	W	44-9		
S17	LOUISIANA TECH	W	38-6		
S24	at Air Force*	W	48-45		
0 1	CAL STATE-FULLERTON (UW ranked 18th)	W	35-16		
0 8	at San Diego State* (UW ranked 16th)	W	55-27		
015	NEW MEXICO* (UW ranked 14th)	W	55-7		
022	UTAH* (UW ranked 12th)	W	61-18		
029	at Colorado State* (UW ranked 10th)	W	48-14		
N 5	TEXAS-EL PASO* (UW ranked 10th)	W	51-6		
N12	at Houston (UW ranked 10th)	L	10-34		
N19	at Hawaii* (UW ranked 16th)	W	28-22		
	HOLIDAY BOWL				
D30	Oklahoma State (UW ranked 15th, OSU was 12	Oth) L	14-62		
		*			

ALL-TIME SCORES

*	1989		
	0) Captains: Craig S <mark>chl</mark> ichting & Da	abby	Dawson
S 2	LOUISVILLE	L	21-28
S10	at Air Force*	L	7-45
S16	HAWAII*	W	20-15
S23	WASHINGTON STATE (WSU ranked 19th)	L	23-29
\$30	at Oklahoma State	L	7-27
0 7	at Brigham Young*	L	20-36
014	UTAH*	W	45-24
028	at New Mexico*	W	24-23
N 4	COLORADO STATE*	W	56-35
N11	at San Diego State*	L	17-27
N18	TEXAS-EL PASO*	W	41-10

	1990		
(9-4-0) Captains: Mitch Donahue &	& Shawn	Wiggins
S 1	TEMPLE	W	38-23
5 8	at Washington State	W	34-13
S15	ARKANSAŠ STATE	W	34-27
S22	AIR FORCE*	W	24-12
S29	at Utah*	W	28-10
0 6	SAN DIEGO STATE*	W	52-51
013	NEW MEXICO* (UW ranked 23rd)	W	25-22
020	WEBER STATE (UW ranked 21st)	W	21-12
027	at Texas-El Paso* (UW ranked 18th)	W	17-10
N 3	at Colorado State* (UW ranked 19th)) L	8-17
N10	BRIGHAM YOUNG* (UW ranked 25th,	BYU was 8th)	L 14-45
N17	at Hawaii*	L	17-38
	COPPER BOWL		
D31	California	L	15-17



1991-1996 39-30-1, .564 Record six seasons

1991

(4-6-	1) Captains: Tom Corontzos,	Robert R	ivers &
		Doug	Rigby
A31	HAWAII*	L	17-32
S 7	at Colorado (Colorado ranked 12th)	L	13-30
S14	S. WESTERN LOUISIANA	W	28-15
S21	TEXAS TECH	W	22-17
S28	TEXAS-EL PASO*	T	28-28
0 5	at Air Force*	L	28-51
012	UTAH*	L	42-57
019	at New Mexico*	W	39-19
026	COLORADO STATE*	W	35-28
N 2	at San Diego State*	L	22-24
N 9	at Brigham Young*	L	31-56
	4000		

(5-7-0	0) Captains: Dorell Drake	, Jarod 1	hiele &
		Matt Sv	venson
S 5	NEVADA	W	25-6
S12	at Texas Tech	L	32-49
S19	AIR FORCE*	L	28-42
S26	at Louisville	W	26-24
0 3	SAN JOSE STATE	L	24-26
010	NEW MEXICO*	W	35-21
017	BRIGHAM YOUNG*	L	28-31
024	at Colorado State*	W	31-14
031	at Fresno State*	L	31-42
N 7	SAN DIEGO STATE*	W	17-6
N14	at Utah*	L	7-38
N21	at Hawaii*	L	18-42
	1005		

IVZ I	al Nawaii	L	10-42
	1993		
(8-4-	0) Captains: Kurt Whitehead,		
		Joe	Hughes
S 4	OREGON STATE	L	16-27
S11	NORTHERN IOWA	W	45-42
S18	at San Jose State	W	36-25
S25	UTAH*	W	28-12
0 2	at Air Force*	W	31-18
0 9	at Texas-El Paso*	W	33-26
023	HAWAII*	W	48-10
030	FRESNO STATE*	W	32-28
N13	at New Mexico* (UW ranked 23rd)	L	7-10
N20	COLORADO STATE*	L	21-41
N27	at San Diego State*	W	43-38
	COPPER BOWL		
D30	Kansas State (KSU ranked 20th)	L	17-52

1004

(6-6-0) Captains: J			
	Ryan Christopherson &	Tyrone	Williams
S 3	UTEP*	W	36-13
S10	at Oregon State	L	31-44
S17	TULSA	W	17-7
S24	at Utah*	L	7-41
0 1	at Nebraska# (Nebraska ranked 2nd)	L	32-42
0 8	NE LOUISIANA	W	28-14
015	at Fresno State*	L	24-38
022	SAN DIEGO STATE*	W	52-35
029	AIR FORCE*	L	17-34
N 5	at Colorado State* (CSU ranked 14th)	L	24-35
N12	NEW MEXICO*	W	38-28
N19	at Hawai'i*	W	13-10
#Ever	ntual National Champion		

1005

(6-5-0	0) Captains: Joe Cummings & J	eremy	Gilstrap		
S 9	at Air Force*	L	10-34		
S16	HAWAI'I*	W	52-6		
S23	OKLAHOMA STATE	W	45-25		
0 7	at Tulsa	L	6-35		
014	LOUISVILLE	W	27-20		
021	at Brigham Young*	L	20-23		
028	COLORADO STATE*	L	24-31		
N 4	UTAH*	L	24-30		
N11	at San Diego State* (SDSU ranked 25th) W	34-31		
N18	FRESNO STATE*	W	38-10		
N25	at UTEP*	W	42-19		

1996

(10-2	2-0) Captains: Marcus Har	ris, E	rent Leu
		Stev	e Scifres
A31	IDAHO	W	40-38
S 7	at Iowa State	W	41-38 ot
S14	HAWAI'I*	W	66-0
S21	AIR FORCE*	W	22-19
528	at UNLV*	W	33-21
0 5	at San Jose State* (UW ranked 25th)	W	45-22
012	WESTERN MICHIGAN (UW ranked 24th)	W	42-28
019	FRESNO STATE* (UW ranked 23rd)	W	42-21
N 2	SMU* (UW ranked 17th)	W	59-17
N 7	at San Diego State* (UW ranked 16th)	L	24-28
N16	at Colorado State* (UW ranked 23rd)	W	25-24
D 7	vs. Brigham Young# (UW ranked 22nd, BYU wa	s 6th) L	25-28 ot
(UW fir	nished ranked 22 nd)		
#Inal	ugural WAC Championship Game		

3

1997-1999 23-12-0, .657 three seasons

1997

(8-5-0	D) Captains: Marques Brig	ham, Jay	Korth,
Jeff	Leonard, Donovan McComb, Jim	Talich, Cory	Wedel
A28	at Ohio State (OSU ranked 9th)	L	10-24
S 6	IOWA STATE	W	56-10
S13	at Hawai'i*	W	35-6
S20	SAN JOSE STATE*	W	30-10
S27	at Colorado# (Colorado ranked 16th)	L#	19-20
0 4	MONTANA	W	28-13
011	at Nevada	W	34-30
018	COLORADO STATE*	L	7-14
025	at SMU*	L	17-22
N 1	SAN DIEGO STATE*	W	41-17
N 8	UNLV*	W	35-23
N15	at Air Force*	L	3-14
N22	at Fresno State*	L	7-24
#Win	by forfeit		

1998

(8-3-0)		
Captains: Brian Brown, Demetrius H	amil	ton, Zach
Keiter, Aron Langley, Jeff Smith, C	Greg	Van Leer
12 MONTANA STATE	W	17-9
19 at Georgia (Georgia ranked 12th)	L	9-16
26 LOUISIANA TECH	W	31-19
) 3 UTAH*	W	27-24
010 SMU*	W	12-7
017 at UNLV*	W	28-25 ot
D24 RICE*	W	34-24
031 at TCU*	W	34-27
l 7 at Colorado State*	W	27-19
N14 AIR FORCE* (UW ranked 25th, AF was 23rd)	L	3-10
V21 at Tulsa	L	0-35
Western Athletic Conference Game		

1999

(7-4-0) Captains: Dan Delcorio,	Robbie	Duncan
Jared Jarnagin, Wendell Montgomery, Br.	ian Van	Emmerik
S 4 at Tennessee (UT ranked 3rd)	L	17-42
S11 WEBER STATE	W	41-16
S25 at Air Force* (AF ranked 24th)	W	10-7
O 2 IDAHO	W	28-13
O 9 UNLV*	L	32-35
O16 at Louisiana-Monroe	W	38-20
O23 COLORADO STATE*	L	13-24
N 6 at Utah*	W	43-29
N13 BRIGHAM YOUNG* (BYU ranked 15th)	W	31-17
N20 NEW MEXICO*	W	42-28
N27 at San Diego State*	L	7-39
* Mountain West Conference Game		



2000-2002 5-29-0, .147 three seasons

2000

(1-10)	-0) Captains: Patrick	Chukv	vurah,
	Mark Sheller, Jay Stoner	& Leo	Caires
A31	at Auburn	L	21-35
S 9	at Texas A&M	L	3-51
S16	CENTRAL MICHIGAN	W	31-10
S23	NEVADA	L	28-35
S30	at New Mexico	L	10-45
0 7	SAN DIEGO STATE*	L	0-34
014	AIR FORCE*	L	34-51
021	at UNLV*	L	23-42
026	at Brigham Young*	L	7-19
N11	UTAH*	L	0-34
N16	at Colorado State* (CSU was receiving votes)	L	13-37

2001

			_
(2-9-	-0) Captains: Leo Caires, A	Adam Go	ldberg,
	Ryan McC	Guffey &	Al Rich
S 1	FURMAN	Ŵ	20-14
S 6	TEXAS A&M	L	20-28
S22	at Utah State	W	43-42
S29	COLORADO STATE*	L	14-42
0 6	NEW MEXICO*	L	29-30
013	at Air Force*	L	13-24
020	at Utah*	L	0-35
027	UNLV*	L	26-47
N10	BRIGHAM YOUNG* (BYU ranked 8th)	L	34-41
N17	at San Diego State*	L	16-38
N24	at Kansas	L	14-27

			_
(2-1	0-0) Captains: Jon Aimone,		
	Ryan McGuffey, J.D. Wallum &	Hermar	n White
A31	vs. Tennessee (in Nashville) (UT ranked	4th) L	7-47
S7	at Central Michigan	L	20-32
S14	BOISE STATE	L	13-35
S21	at Washington (UWash ranked 13th)	L	7-38
05	THE CITADEL	W	34-30
012	at Colorado State*	L	36-44
019	SAN DIEGO STATE*	L	20-24
026	AIR FORCE* (AF ranked 22 nd)	W	34-26
N2	at UNLV*	L	48-49ot
N9	at Brigham Young*	L	31-35
N16	UTAH*	L	18-23
N30	at New Mexico*	L	20-49

L-TIME SCORES



TOE GLENN 2003-2008 30-41-0, .423 six seasons

2003

(4-8-	0) Captains: Casey Bramlet &	Tyler Got	tschalk
A 30	MONTANA STATE	W	21-10
S 6	at Oklahoma State	L	24-48
S13	KANSAS	L	35-42
S20	at Air Force*	L	29-35
S27	at Boise State	L	17-33
011	at Utah State	W	48-21
018	BRIGHAM YOUNG*	W	13-10
025	at San Diego State*	L	20-25
N1	COLORADO STATE*	W	35-28
N15	at Utah*	L	17-47
N22	NEW MEXICO*	L	3-26
N29	UNLV*	L	24-35

(7-5-			
	Zach	Morris	s, Guy Tuell
S 4	APPALACHIAN STATE	W	53-7
S 11	at Texas A&M	L	0-31
S 25	OLE MISS	W	37-32
0 2	LOUISIANA-MONROE	W	31-10
09	SAN DIEGO STATE*	W	20-10
0 16	at Brigham Young*	L	13-24
0 22	at Colorado State*	L	7-30
030	AIR FORCE*	W	43-26
N 6	at UNLV*	W	53-45 (3ot)
N 13	UTAH* (Utah ranked 7th)	L	28-45
N 20	at New Mexico*	L	9-16
	LAS VEGAS BOWL		
D 23	vs. UCLA	W	24-21

			_
(4-7-	0) Captains: Corey Bramlet,		
		Ron	Rockett
S 3	at Florida (Florida ranked 10th)	L	14-32
S 10	LOUISIANA-MONROE	W	38-0
S 17	at Air Force*	W	29-28
S 24	at Ole Miss	W	24-14
0 1	UNLV*	W	42-17
0 8	TCU*	L	14-28
0 15	NEW MEXICO*	L	24-27
0 22	at Colorado State*	L	31-39
N 5	at Utah*	L	13-43
N 12	BRIGHAM YOUNG*	L	21-35
N 19	at San Diego State*	L	21-34
	0000		

2 - 0 - 5		74000		
*	(6-6-	0) Captains: Chase Johnson 8	& Joi	hn Wendling
	S 2	UTAH STATE	W	38-7
	S 9	at Virginia	L	12-13 (1ot)
3.0	S16	BOISE STATE	L	10-17
	S23		L	24-31
	S30	at Syracuse	L	34-40 (2ot)
	0 7	at New Mexico*	W	14-10
	014	UTAH*	W	31-15
	021	COLORADO STATE*	W	24-0
	028		L	3-26
	N 4		W	27-24
2	N 9	at Brigham Young* (BYU ranked 25th)	L	7-55
	N18	at UNLV*	W	34-26
		2007		
	(5-7-	0) Cap <mark>t</mark> ains: Wade Betschai	rt S	oan Claffoy
	()	Michael Medin	a D	evin Moore
, 🥌	S 1	VIRGINIA	W	
T	S 8	UTAH STATE	W	32-18
,	S 15	at Boise State	L	14-24
0.1	S 22	at Ohio	W	34-33
* CO *	0 6	TCU*	W	24-21
	0 13	NEW MEXICO*	L	3-20
	0 20	at Air Force* (AF was receiving votes)	L	12-20
	0 27	UNLV*	W	29-24
	N 3	at San Diego State*	L	24-27
	N 10	at Utah*	L	0-50
	N 17	BRIGHAM YOUNG*	· L	10-35
	N 23	at Colorado State*	L	28-36
. 😂	-			
W.		I .		

V18	at UNLV"	VV	34-26
	2007		
5-7-			
	Michael Medir	ia, Dev	in Moore
5 1	VIRGINIA	W	23-3
8	UTAH STATE	W	32-18
5 15	at Boise State	L	14-24
5 22	at Ohio	W	34-33
0 6	TCU*	W	24-21
O 13	NEW MEXICO*	L	3-20
O 20	at Air Force* (AF was receiving votes)	L	12-20
O 27	UNLV*	W	29-24
V 3	at San Diego State*	L	24-27
V 10	at Utah*	L	0-50
V 17	BRIGHAM YOUNG*	• L	10-35
V 23	at Colorado State*	L	28-36

(4-8-0	0) Captains: Ward Dobbs	& Devin	Moore
A 30	OHIO	W	21-20
S 6	AIR FORCE*	L	3-23
S 13	NORTH DAKOTA STATE	W	16-13
S 20	at Brigham Young* (BYU ranked 14th)	L	0-44
S 27	BOWLING GREEN	L	16-45
0 4	at New Mexico*	L	0-24
0 11	UTAH* (Utah ranked 14th)	L	7-40
0 25	at TCU* (TCU ranked 15th)	L	7-54
N 1	SAN DIEGO STATE*	W	35-10
N 8	at Tennessee	W	13-7
N 13	at UNLV*	L	14-22
N 22	COLORADO STATE*	L	20-31

DAVE GHRISTENSEN 2009-2013 27-35-0, .435 five seasons

(7-6-			
	Weston Johnso	n, D	arius Terry
S 5	WEBER STATE	W	29-22
S 12	TEXAS (UT ranked 2 nd)	L	10-41
S 19	at Colorado	L	0-24
S 26	UNLV*	W	30-27
0 3	at Florida Atlantic	W	30-28
0 10	NEW MEXICO*	W	37-13
0 17	at Air Force*	L	0-10
0 31	at Utah* (Utah ranked 19th)	L	10-22
N 7	BRIGHAM YOUNG* (BYU ranked 25th)	L	0-52
N 14	at San Diego State*	W	30-27
N 21	TCU* (TCU ranked 4th)	L	10-45
N 27	at Colorado State*	W	17-16
	NEW MEXICO BOWL		
D 19	vs. Fresno State	W	35-28 (2ot)
	S 5 S 12 S 19 S 26 O 3 O 10 O 17 O 31 N 7 N 14 N 21 N 27	Weston Johnson S 5 WEBER STATE S 12 TEXAS (UT ranked 2nd) S 19 at Colorado S 26 UNLV* O 3 at Florida Atlantic O 10 NEW MEXICO* O 17 at Air Force* O 31 at Utah* (Utah ranked 19th) N 7 BRIGHAM YOUNG* (BYU ranked 25th) N 14 at San Diego State* N 21 TCU* (TCU ranked 4th) N 27 at Colorado State* NEW MEXICO BOWL	Weston Johnson, D.

<u>എന</u>പന

(3-9-	0) Captains: Chris Prosinski,	David	Leonard,
	Brian Hendricks, Austyr	n Carta	n-Samuels
S 4	SOUTHERN UTAH	W	28-20
S 11	at Texas (UT ranked 5th)	L	7-34
S 18	BOISE STATE (BSU ranked 3rd)	L	6-51
S 25	AIR FORCE* (AF was receiving votes)	L	14-20
0 2	at Toledo	W	20-15
09	at TCU* (TCU ranked 5th)	L	0-45
0 16	UTAH* (UW ranked 11th)	L	6-30
0 23	at Brigham Young*	L	20-25
030	SAN DIEGO STATE* (SDSU was receiving vo	tes) L	38-48
N 6	at New Mexico*	L	31-34
N 13	at UNLV*	L	16-42
N 20	COLORADO STATE*	W	44-0
	0044		

(8-5-6	0) Captains: S	elected eac	h game
S 3	WEBER STATE	W	35-32
S 10	TEXAS STATE	W	45-10
S 17	at Bowling Green	W	28-27
S 24	NEBRASKA (Nebraska ranked 9th)	L	14-38
8 0	at Utah State	L	19-63
0 15	UNLV*	W	41-14
0 29	at San Diego State*	W	30-27
N 5	TCU* (TCU was receiving votes)	L	20-31
N 12	at Air Force*	W	25-17
N 19	NEW MEXICO*	W	31-10
N 26	at Boise State* (BSU ranked 7th)	L	14-36
D 3	at Colorado State*	W	22-19
	NEW MEXICO BOWL		
D 17	vs. Temple	L	15-37

(4-8-		Nick	Carlson,
	Luke Ru	tt, Bre	tt Smith
S 1	at Texas (UT ranked 15th)	<u> </u>	17-37
S 8	TOLEDO	· L ·	31-34
S 15	CAL POLY	L	22-24
S 22	at Idaho	W	40-37
0 6	at Nevada*	L .	28-35
0 13	AIR FORCE*	L	27-28
0 20	at Fresno State*	L .	14-42
0 27	BOISE STATE* (BSU ranked 21st)	L .	14-45
N 3	COLORADO STATE*	W	45-31
N 10	at New Mexico*	W	28-23
N 17	at UNLV*	W	28-23
N 24	SAN DIEGO STATE* (SDSU was receiving votes) L	28-42

(5-7-			
	Brett Smit	n, Iy	ler Strong
A 30	at Nebraska (Nebraska ranked 18th)	L	34-37
57	IDAHO	W	42-10
S 14	NORTHERN COLORADO	W	35-7
S 21	at Air Force*	W	56-23
S 28	at Texas State	L	21-42
0 12	NEW MEXICO*	W	38-31
0 19	COLORADO STATE*	L	22-52
0 26	at San Jose State*	L	44-51
N 9	FRESNO STATE* (Fresno St. ranked 16th)	L	10-48
N 16	at Boise State*	L	7-48
N 23	HAWAI'I*	W	59-56
N 30	at Utah State*	L	7-35



GRAIG BOILL 2014-present 45-50-0, .474 eighth season

2014

(4-8-	0) Captains: Colby Kirkegaard	, Dor	ninic Rufran,
	Darrenn White,	Eddi	e Yarbrough
A30	MONTANA	W	17-12
S6	AIR FORCE*	W	17-13
S13	at Oregon (Oregon ranked 2nd)	L	14-48
S20	FLORIDA ATLANTIC	W	20-19
S27	at Michigan State (MSU ranked 9th)	L	14-56
011	at Hawai'I*	L	28-38
018	SAN JOSE STATE*	L	20-27 (1ot)
025	at Colorado State*	L	31-45
N1	at Fresno State*	W	45-17
N7	UTAH STATE*	L	3-20
N22	BOISE STATE*	L	14-63
N29	at New Mexico*	L	30-36

2015

(2-10-			
Shau	n Wick, Chase Roullier, Siaosi Hala'	api'api,	Lucas Wacha
S05	NORTH DAKOTA	L	13-24
S12	EASTERN MICHIGAN	L	29-48
S19	at Washington State	L	14-31
S26	NEW MEXICO*	L	28-38
003	at Appalachian State	L	13-31
010	at Air Force*	L	17-31
017	NEVADA*	W	28-21
024	at Boise State*	L	14-34
030	at Utah State*		27-58
N07	COLORADO STATE*	L	7-26
N14	at San Diego State*	L	3-38
N28	UNLV*	W	35-28

2016

(8-6-0	O) Captains: Marcus	Epps	s, Josh Allen,
	Lucas Wacha, Chase Roullie	r, Ja	cob Hollister
S03	NORTHERN ILLINOIS	W	40-34 (3ot)
S10	at Nebraska	L	17-52
S17	UC DAVIS	W	45-22
S23	at Eastern Michigan	L	24-27
001	at Colorado State*	W	38-17
800	AIR FORCE*	W	35-26
022	at Nevada*	W	42-34
029	BOISE STATE* (BSU ranked 13th)	W	30-28
N05	UTAH STATE*	W	52-28
N12	at UNLV*	L	66-69 (3ot)
N19	SAN DIEGO STATE* (SDSU ranked 24th)	W	34-33
N26	at New Mexico*	L	35-56
D03	SAN DIEGO STATE (SDSU was receiving vote	s) L	24-27
D21	BYU#	L	21-24
#- Po	insettia Bowl - San Diego, Calif.		

(8-5-6	0) Captains: Marcus i	Epps,	Josh Allen,
	Drew Van Maane	n, Lo	gan Wilson
S03	at lowa	L	3-24
S09	GARDNER-WEBB	W	27-0
S16	OREGON	L	13-49
S23	HAWAI'I*	W	28-21 OT
S30	TEXAS STATE	W	45-10
014	at Utah State*	W	28-23
021	at Boise State*	L	14-24
028	NEW MEXICO*	W	42-3
N04	COLORADO STATE*	W	16-13
N11	at Air Force*	W	28-14
N18	FRESNO STATE*	L	7-13
N25	at San Jose State*	.r	17-20
#- Fa	mous Idaho Potato Bowl - Boise,	Idaho	

TIME SCORES

(6-6-	0) Captains: Ma	rcus Epps, Ni	co Evans,
Coni	ner Cain, Austin Fort, Andr <mark>ev</mark>	v Wingard, Log	an Wilson
A25	at New Mexico State	W	29-7
S 01	WASHINGTON STATE	L	19-41
S08	at Missouri	L	13-40
S15	WOFFORD	W	17-14
S29	BOISE STATE *	L	14-34
006	at Hawai'i *	_ L	13-17
013	at Fresno State *	L	3-27
020	UTAH STATE *	L	16-24
026	at Colorado State *	W	34-21
N03	SAN JOSE STATE *	W	24-9
N17	AIR FORCE *	W	35-27
N24	at New Mexico *	W	31-3

(8-5-	0) Captains: Sean Chambers	, Aust	tin Conway,
WE.	Josiah Hall, Josh Harshma	an, Lo	gan Wilson
A31	MISSOURI	W	37-31
S07	at Texas State	W	23-14
S14	IDAHO	W	21-16
521	at Tulsa	L	21-24
S28	UNLV*	W	53-17
012	at San Diego State*	L	22-26
019	NEW MEXICO*	W	23-10
026	NEVADA*	W	31-3
N09	at #21 Boise State*	L	17-20 (ot)
N16	at Utah State*	L	21-26
N22	COLORADO STATE*	W	17-7
N30	at Air Force*	L	6-20
D31	vs Georgia State#	W	38-17
#NO	VA Home Loans Arizona Bowl - Tu	icson.	Ariz.

(2-4-	0) Captains:	Sean Chambers, Gar	rett Crall,
1 4		Keegan Cryder, Ch	ad Muma
024	at Nevada	Section of the second	34-37
030	HAWAI'I	W	31-7
N05	at CSU	L	24-34
N27	at UNLV	W	45-14
D05	at New Mexico	. L	16-17
D12	BOISE STATE		9-17

ภกภา

	(7-6	-0) Captains: Sean Cham	bers, Ga	rrett Crall,
		Keegan Cryder, Chad Muma,	Xazavia	n Valladay
	S4	MONTANA STATE	W	19-16
٥,	S11	at Northern Illinois	W	50-43
	S18	BALL STATE	W	45-12
Î	S25	at UConn	W	24-22
	09	at Air Force*	L	14-24
è	016	FRESNO STATE*	L	0-17
۱	023	NEW MEXICO*	L	3-14
	030	at San Jose State*	L	21-27
	N6	COLORADO STATE*	W	31-17
0	N12	at Boise State*	L	13-23
	N20	at Utah State*	W	44-17
	N27	HAWAII*	L	14-38
	D21	vs. Kent State#	W	52-38
		mous Idaho Potato Bowl - Boise,	Idaho	
	*Moi	untain West Conference Games		

(7-6-0) Captains: Andrew Peasley, Treyton Welch,

		Easton G	ibbs and	d Cole	Godbou
	A27 at Illinois			L	38-6
	S3 TULSA			W 40	0-37, 2OT
~	S10 NORTHERN CO	OLORADO		W	33-10
	S16 AIR FORCE*			W	17-14
	S24 at BYU			L	38-24
	O1 SAN JOSE STA	TE*		L	33-16
	O8 at New Mexic	0*		W	27-14
	O22 UTAH STATE*			W	28-14
	029 at Hawaii*			W	27-20
æ.	N11 at Colorado St	tate*		W	14-13
,	N19 BOISE STATE*			L	20-17
cik	N25 at Fresno Stat	e*		L	30-0
61 A) 6	D30 vs Ohio#				30-27, OT
	#Barstool Sports Ari			ıriz.	
	*Mountain West Con	ference Gam	ies		
0	As of en	d of 2	022	S B	aso n
	56	weeks rank	ed in the	AP poll	
6	No. 6 (1967)	UW's highe			
	No. 11 ASU (1972)	9			nas defeated
	11-64	all-time reco			
	10-58	UW unrank			
	1-4	UW ranked			
	1-4	ovv ranked	, vs. ranke	u oppo	Juents

As of end of 2022 sees

56	weeks ranked in the AP poll
No. 6 (1967)	UW's highest AP ranking
No. 11 ASU (1972)	highest ranked opponent UW has defeated
11-64	all-time record vs. ranked opponents
10-58	UW unranked, vs. ranked opponents
1-4	UW ranked, vs. ranked opponents
28-9	UW ranked, vs. unranked opponents
7-19	UW vs. ranked at home
3-39	UW vs. ranked on the road
1-6	UW.vs. ranked at neutral locations

Larry Birleffi



LARRY BIRLEFFI, flanked by former UW Athletics Director Paul Roach (on left) acknowledges the crowd on Oct. 17, 1992, the day UW dedicated the press area in the War Memorial Stadium Press Box as "The Larry Birleffi Press Room".

In 1992 the University of Wyoming Athletics Department honored long-time newspaper, radio and TV personality Larry Birleffi, by naming the working press area in the War Memorial Stadium media facility after him.

For over 50 years, and 1200 events, Birleffi covered the Cowboys and Cowgirls for newspaper, radio and television. While coaches, players and fans have come and gone, Birleffi was there. He was the one common thread through the tapestry that is Wyoming tradition. He carried the word of Wyoming athletics longer, and more effectively, than any other. He was inducted into the University of Wyoming Athletics Hall of Fame in 1996.

Born in Hartville, Wyoming's first incorporated town on April 17, 1918, Birleffi graduated from the University of Wyoming in 1942. He had begun covering the Cowboys for the UW student newspaper the Branding Iron in 1937.

Birleffi died on September 27, 2008.



LL-TIME CONFERENCE STANDINGS

MOUNTAIN	WEST
Confere	NCE

\ \\		20	22							
N. T.	/lou	ntair	Divisio	n						
	Co	nfere	ence	Ove	erall					
	W	L	Pct.	W	L	Pct.				
Boise State	8	0	1.000	10	4	.714				
Wyoming	5	3	.625	7	6	.538				
Utah State	5	3	.625	6	7	.462				
Air Force	5	3	.625	10	3	.769				
Colorado State	3	5	.375	3	9	.250				
New Mexico	0	8	.000	2	10	.167				
West Division										
	W	est D	ivision							
		est D nfere		Ove	erall					
,				Ove W	erall L	Pct.				
No. 24 Fresno State	Co W		ence		erall L 4	<u>Pct.</u> .714				
No. 24 Fresno State San Diego State	Co W	nfere L	ence Pct.	W	L					
	Co W	nfere L 1 3 3	ence Pct. .875	W	L	.714				
San Diego State	Co W 7	nfere 1 3	ence Pct. .875 .625	W 10 7	L 4 6	.714 .538				
San Diego State San Jose State	7 5 5	nfere L 1 3 3	ence Pct. .875 .625	10 7 7	4 6 5	.714 .538 .583				
San Diego State San Jose State UNLV	7 5 5 3	1 3 3 5	ence Pct. .875 .625 .625 .375	W 10 7 7 5	4 6 5 7	.714 .538 .583 .417				

Mountain Division								
	Conference				Overall			
	W	L	Pct.	W	L	Pct.		
No. 24 Utah State	6	2	.750	11	3	.786		
Air Force	6	2	.750	10	3	.769		
Boise State	5	3	.625	7	5	.583		
Wyoming	2	6	.250	7	6	.538		
Colorado State	2	6	.250	3	9	.250		
New Mexico	1	7	.125	3	9	.250		
	We	st D	ivision					

	W	est D	ivisior	า			
	Conference				Overall		
4	W	L	Pct.		W	L	Pct.
No. 25 San Diego State	7	1	.875		12	2	.857
Fresno State	6	2	.750		10	3	.769
Nevada	5	3	.625		8	5	.615
San Jose State	3	5	.375		5	7	.417
Hawaii	3	5	.375		6	7	.462
UNLV	2	6	.250		2	10	.167

		<u> </u>	<u> 174U</u>			_
4	Cor	nfer	ence	Ove	_	
11	W	L	Pct.	W	L	Pct.
San Jose State	6	0	1.000	7	1	.875
Boise State	5	0	1.000	5	2	.714
Nevada	6	2	.750	7	2	.778
San Diego St.	4	2	.667	4	4	.500
Hawai'i	4	4	.500	5	4	.556
Fresno St.	3	3	.500	3	3	.500
Air Force	2	2	.500	3	3	.500
Colorado St.*	2	3	.400	1	3	.250
Wyoming	2	4	.333	2	4	.333
New Mexico	2	5	.286	2	5	.286
Utah State*	1	6	.143	1	5	.167
UNLV	0	6	.000	0	6	.000
*C-11- C+-+		f f - '4		4-1- C4-	4	44

*Colorado State received a forfeit win over Utah State and the Aggies received a forfeit loss. The win and loss are reflected in the 2020 conference-only standings and, per the NCAA, do not count toward either institution's overall won-loss record.

		<u> </u>	776			_	
. GULFET	Vloui	ntaiı	n Divisio	n			
	Conference			Ove	Overall		
and the state of	W	L	Pct.	W	L	Pct.	
Boise State*!	8	0	1.000	12	2	.857	
Air Force	7	1	.857	11	2	.846	
Utah State	6	2	.750	7	6	.538	
Wyoming	4	4	.500	8	5	.615	
Colorado State	3	5	.375	4	8	.333	
New Mexico *Divisional Champion	0	8	.000	2	10	.167	

		W	lest D	ivisior	1			
		Cc	onfere	ence		Ov	erall	
		W	L	Pct.		W	L	Pct.
	Hawai'i*	5	3	.625		10	5	.667
	San Diego State		3	.625		10	3	.769
	Nevada	4	4	.500		7	6	.538
	Fresno State	2	6	.250		4	8	.333
	UNLV	2	6	.250		4	8	.333
	San José State	2	6	.250		5	7	.417
.	*Divisional Champion							
	! Mountain West Champic	n		40				
	-		54 (1)	<u> 18</u>				_
'	N	lοι	untair	Divis	ior	1		
		Co	nfere	nce		Ov	erall	
		W	L	Pct.		W	L	Pct.
	Boise State*	7	1	.875		10	3	.769
	Utah State	7	1	.875		11	2	.846
	Wyoming	4	4	.500		6	6	.500
٠	Air Force	3	5	.378		5	7	.417
	Colorado State	2	6	.250		3	9	.250
	New Mexico	1	7	.125		3	9	.250
	*Divisional Champion							
				ivisior	1	_		
			nfere				erall	
	- C 41	W	<u>L</u>	Pct.		W	<u></u>	Pct.
	Fresno State *!	7	_1_	.875		12	2	.857
	Nevada	5	3	.625		8	5	.615
	Hawai'i	5	3	.625		8	6	.571
	San Diego State		4	.500		7	6	.538
	UNLV	2	6	.250		4	8	.333
	San Jose State	1	7	.125		1	11	.083

				לענו/			_		
Mountain Division									
		Co	nfere	ence	Ove	Overall			
		W	L	Pct.	W	L	Pct.		
	Boise State *!	7	1	.875	11	3	.786		
	Wyoming	5	3	.625	8	5	.615		
	Colorado State	5	3	.625	7	6	.538		
	Air Force	4	4	.500	5	7	.417		
	Utah State	4	4	.500	6	7	.462		
	New Mexico	1	7	.125	3	9	.250		
	*Divisional Champion								
		10/	+ F	\::a:a					

West Division								
	Cor	ifere	ence	Ove				
	W	L	Pct.	W	L	Pct.		
Fresno State *	7	1	.875	10	4	.714		
San Diego State	6	2	.750	10	3	.769		
UNLV	4	4	.500	5	7	.417		
Nevada	3	5	.375	3	9	.250		
Hawai'i	1	7	.125	3	9	.250		
San Jose State	1	7	.125	2	11	.154		
*Divisional Champion								
! Mountain West Champio	on							

! Mountain West Champion

2	0	1	ļ(6

Mountain Division									
	Co	nfere	nce	Ove	Overall				
	W	L	Pct.	W	L	Pct.			
Boise State	6	2	.750	10	3	.769			
New Mexico	6	2	.750	9	4	.692			
Wyoming*	6	2	.750	8	6	.571			
Air Force	5	3	.625	10	3	.769			
Colorado State	5	3	.625	7	6	.538			
Utah State	1	7	.125	3	9	.250			
*Divisional Champion									

	vve	ST L	ivision				
	Conference				Overall		
	W	L	Pct.		W	L	Pct.
San Diego St.*!	6	2	.750		11	3	.786
Hawai'i	4	4	.500		7	7	.500
Nevada	3	5	.375		5	7	.333
UNLV	3	5	.375		4	8	.333
San José State	3	5	.375		4	8	.333
Fresno State	0	8	.000		1	11	.083
*Divisional Champion			B 2 4				
! Mountain West Champio	n	1	-				

			A 2.			
Til 4	1	20	15	-41		_
N	/lou	ntaiı	n Divisio	n		
	Co	nfere	ence	Ove	rall	
君をたるかい	W	L	Pct.	W	L	Pct.
Air Force	6	2	.750	8	5	.615
Boise State	5	3	.625	8	4	.667
Colorado State	5	3	.625	7	5	.583
New Mexico	5	3	.625	7	5	.583
Utah State	5	3	.625	6	6	.500
Wyoming •	2	6	.250	2	10	.167
	W	est D	Division			
	Co	nfere	ence	Ove	erall	
	W	L	Pct.	W	L	Pct.
San Diego St.	8	0	1.000	10	3	.769
Nevada	4	4	.500	6	6	.500
San Jose State	4	4	.500	5	7	.417
Fresno State	2	6	.250	3	9	.250
UNLV	2	6	.250	3	9	.250
Hawai'i	0	8	.000	3	10	.300
		20	14			200
N	/lou	ntaiı	n Divisio	n	100	13
	Co	nfere	ence	Ove	erall	Mr.
	W	L	Pct.	W	L	Pct.
Boise State	7	1	.875	11	2	.846

Boise State	7	1	.875	11	2	.846
Colorado State	6	2	.750	10	2	.833
Utah State	6	2	.750	9	4	.692
Air Force	5	3	.625	9	3	.750
Wyoming	2	6	.250	4	8	.833
New Mexico	2	6	.250	4	8	.833
	W	est D	ivisio	า		
	Co	nfere	ence	O١	/eral	
-	Co	nfere L	nce Pct.	٥١ W	eral L	Pct.
Fresno State		nfere L 3			eral L 7	
Fresno State San Diego State	W 5	L	Pct.	W	L	Pct.
	W 5	<u>L</u>	Pct. .625	W	7	Pct. .462
San Diego State	W 5 5	L 3 3	Pct. .625 .625	W 6 7	7 5	Pct. .462 .583

UNLV

San Jose State

Hawai'i

Hawai'i

					_
/lou	ntair	n Divis	ion		
Co	nfere	ence	Ove	rall	
W	L	Pct.	W	L	Pct.
7	1	.875	9	5	.643
6	2	.750	8	5	.615
5	3	.625	8	6	.571
3	5	.375	5	7	.417
1	7	.125	3 🕌	9	.250
0	8	.000	2	10	.167
W	est D	ivisio	n		
Co	nfere	ence	Ove	rall	
W	L	Pct.	W	L	Pct.
7	1	.875	11	2	.846
6	2	.750	8	5	.615
5	3	.625	7	6	.538
	Co W 7 6 5 3 1 0 W Co W 7 6	Confere W L 7 1 6 2 5 3 3 5 1 7 0 8 West D Confere W L 7 1 6 2	Conference W L Pct. 7 1 .875 6 2 .750 5 3 .625 3 5 .375 1 7 .125 0 8 .000 West Division Conference W L Pct. 7 1 .875 6 2 .750	W L Pct. W 7 1 .875 9 6 2 .750 8 5 3 .625 8 3 5 .375 5 1 7 .125 3 0 8 .000 2 West Division Conference Ove W L Pct. W 7 1 .875 11 6 2 .750 8	Conference Overall W L Pct. W L 7 1 .875 9 5 6 2 .750 8 5 5 3 .625 8 6 3 5 .375 5 7 1 7 .125 3 9 0 8 .000 2 10 West Division Coverall W L Pct. W L 7 1 .875 11 2 6 2 .750 8 5

		20	12			
Shirtman and	Co	nfere	nce	Ove	rall	100
	W	L	Pct.	W	L	Pct.
Boise State	7	1	.875	11	2	.846
Fresno State	7	1	.875	9	4	.692
San Diego State	7	1	.875	9	4	.692
Air Force	5	3	.625	6	7	.462
Nevada	4	4	.500	7	6	.538
Wyoming	3	5	.375	4	8	.333
Colorado State	3	5	.375	4	8	.333
UNLV	2	6	.250	2	11	.154
Now Movico	1	7	125	1	Ω	200

.625

6 8

.500

		<u> </u>	J (*) (*)			_
	Cor	nfer	ence	Ove	erall	1 7
	W	L	Pct.	W	L	Pct.
TCU	7	0	1.000	11	2	.846

.125

RECORDS & HISTORY

ALL-TIME CONFERENCE STANDINGS

		1		1			
	Boise State	6	1	.857	12	1	.923
	Wyoming	5	2	. 714 .571	8	5	.615
	San Diego State Air Force	3	3	.429	8	5	.615 .538
	Colorado State	1	6	.423	3	9	.250
	UNLV	1	6	.143	2	10	.167
	New Mexico	1	6	.143	1	11	.083
	- 1 - 1 - 1 - 1 - 1 - 1 - 1 - 1 - 1 - 1	9					. `
		Con			Ove		100
	TCU	W	<u>L</u>	Pct.	W	<u>L</u>	Pct.
	TCU 1.000	8	0	1.000	13	0	
	Utah	7	1	.875	10	3	.769
	San Diego State		3	.625	9	4	.692
	Air Force	5	3	.625	9	4	.692
	BYU Colorado State	5 2	3 6	.625 .250	7 3	6 9	.538 .250
	UNLV	2	6	.250	2	11	.154
	Wyoming	1	7	.125	3	9	.250
	New Mexico	1	7	.125	1	11	.083
		9	20(<u> </u>			
		Con			Ove	rall	
	TCU	W	<u>L</u>	Pct.	W	<u>L</u>	Pct.
	BYU	8 7	0	1.000 .875	12 11	1	.923 .846
	Utah	6	2	.750	10	3	.769
	Air Force	5	3	.625	8	5	.615
	Wyoming	4	4	.500	7	6	.538
	UNLV San Diego State	3	5 6	.375 .250	5 4	7	.417 .333
	New Mexico	1	7	.125	1	11	.083
	Colorado State	0	8	.000	3	9	.250
	WEREL . J.	9	20	1)[:3			
		Con	fere	nce	Ove	rall	
	// /	W	L	Pct.	W	L	Pct.
	Utah	8	0	1.000	13	0	
	1.000 TCU	7	1	.875	11	2	.846
	BYU	6	2	.750	10	3	.769
	Air Force	5	3	.625	8	5	.615
	Colorado State	4	4	.500	7	6	.538
	UNLV New Mexico	2	6	.250 .250	5 4	7 8	.417 .333
	Wyoming	1	7	.125	4	8	.333
١	San Diego State	1	7	.125	2	10	.167
	- M	9	20	<u> 1</u> 77			
	- 3/	Con	fere	nce	Ove	rall	
		W	L	Pct.	W	L	Pct.
	BYU Air Force	8	0	1.000	11	2 4	.846
	Air Force Utah	6 5	2 3	.750 .625	9 9	4	.692 .692
	New Mexico	5	3	.625	9	4	.692
	TCU	4	4	.500	8	5	.615
	San Diego State	2	5 6	.375 .250	4	8 7	.333 . 417
	Wyoming Colorado State	2	6	.250	5 3	9	.250
	UNLV	1	7	.125	2	10	.167
		9	2(1)(
		Con	fere	nce	Ove	rall	
	A CONTRACTOR	W	L	Pct.	W	L	Pct.
	BYU	8	0	1.000	11	2	.846
	TCU	6	2	.750	11	2	.846
	TCU Utah	6 5	2 3	.750 .625	11 8	2 5	.846 .615
	TCU	6 5 5 4	2 3 3 4	.750	11	2	.846 .615 . 500 .462
	TCU Utah Wyoming New Mexico Air Force	6 5 5 4 3	2 3 3 4 5	.750 .625 . 625 .500 .375	11 8 6 6 4	2 5 6 7 8	.846 .615 . 500 .462 .333
	TCU Utah Wyoming New Mexico Air Force San Diego State	6 5 5 4 3	2 3 3 4 5 5	.750 .625 . 625 .500 .375	11 8 6 6 4 3	2 5 6 7 8 9	.846 .615 .500 .462 .333 .250
	TCU Utah Wyoming New Mexico Air Force San Diego State Colorado State	6 5 5 4 3	2 3 3 4 5	.750 .625 . 625 .500 .375 .375	11 8 6 6 4	2 5 6 7 8 9	.846 .615 . 500 .462 .333 .250
	TCU Utah Wyoming New Mexico Air Force San Diego State	6 5 5 4 3 1	2 3 3 4 5 7 7	.750 .625 .625 .500 .375 .375 .125	11 8 6 6 4 3 4	2 5 6 7 8 9	.846 .615 .500 .462 .333 .250
	TCU Utah Wyoming New Mexico Air Force San Diego State Colorado State	6 5 5 4 3 1 1	2 3 3 4 5 5 7 7	.750 .625 .625 .500 .375 .375 .125	11 8 6 6 4 3 4 2	2 5 6 7 8 9 8 10	.846 .615 . 500 .462 .333 .250
	TCU Utah Wyoming New Mexico Air Force San Diego State Colorado State	6 5 5 4 3 1	2 3 3 4 5 5 7 7	.750 .625 .625 .500 .375 .375 .125	11 8 6 6 4 3 4	2 5 6 7 8 9 8 10	.846 .615 . 500 .462 .333 .250
	TCU Utah Wyoming New Mexico Air Force San Diego State Colorado State UNLV	6 5 4 3 1 1 Con W	2 3 4 5 7 7 fere L	.750 .625 .625 .500 .375 .375 .125 .125 .125 .nce Pct.	11 8 6 6 4 3 4 2 Ove W	2 5 6 7 8 9 8 10 rall	.846 .615 . 500 .462 .333 .250 .333 .167
	TCU Utah Wyoming New Mexico Air Force San Diego State Colorado State UNLV TCU BYU	6 5 4 3 1 1 Con W 8 5	2 3 4 5 7 7 7 fere L 0 3	.750 .625 .625 .500 .375 .375 .125 .125 .125 .125 .125	11 8 6 6 4 3 4 2 Ove W	2 5 6 7 8 9 8 10 rall L	.846 .615 . 500 .462 .333 .250 .333 .167
	TCU Utah Wyoming New Mexico Air Force San Diego State Colorado State UNLV	6 5 4 3 1 1 Con W	2 3 4 5 7 7 fere L	.750 .625 .625 .500 .375 .375 .125 .125 .125 .nce Pct.	11 8 6 6 4 3 4 2 Ove W	2 5 6 7 8 9 8 10 rall	.846 .615 . 500 .462 .333 .250 .333 .167

'						- ·.	. `
:	Utah 4	4	.500	7	5	.583	
5	New Mexico 4	4	.500	6	5	.545	
,	San Diego State 4	4 5	.500	5 4	7	.417	
)	Air Force 3 Wyoming 2	6	.375 .250	4	7 7	.364 . 364	
,	UNLV 1	7	.125	2	9	.182	
		20	<u> 04</u>				
		onfero L	ence Pct.	Ove W	erall	Det	
	Utah 7	0	1.000	12	<u>L</u>	Pct.	Ē
	1.000	_		_	_		1
,	New Mexico 5 BYU 4	2	.714 .571	7 5	5 6	.583 .455	F
	Wyoming 3	4	.429	7	5	.583	2
	Air Force 3	4	.429	5	6	.455	1
5	Colorado State 3 San Diego State 2	4 5	.429 .286	4 4	7 7	.364 .364	i
ļ	UNLV 1	6	.143	2	9	.182	
)		20	03				
		onfer			erall	ъ.	7
	Utah 6	<u>L</u>	Pct. .857		<u>L</u>	.833	١
	New Mexico 5	2	.714	8	5	.615	F
	Colorado State 4	3	.571	7	6	.538]
)	Air Force 3 San Diego State 3	4	.429 .429	7 6	5	.583	5
,	BYU 3	4	.429	4	8	.333	ί
3	UNLV 2 Wyoming 2	5 5	.286 .286	6 4	6 8	.500 . 333	
:	vvyonning 2	20		4	0	.333	
Ī	Co	onfer		Ove	erall	And I	È,
	W		Pct.	W	L_	Pct.	7
	Colorado State 6 New Mexico 5	1 2	.857 .714	10 7	4 7	.714 .500	<i> </i>
	Air Force 4	3	.571	8	5	.615	1
	San Diego State 4	3 4	.571	4	9	.308 .455	
	Utah 3 UNLV 3	4	.429 .429	5 5	6 7	.433	
)	BYU 2	5	.286	5	7	.417	ì
	Wyoming 1	6 20	.143 ∏ ¶	2	10	.167	
		onfer		Ove	erall		
3	W	L	Pct.	W	L	Pct.	Ī
,	BYU 7 Colorado State 5	0 2	1.000 .714	12 7	2 5	.857 .583	F
	Utah 4	3	.571	8	4	.667	i
	New Mexico 4	3	.571	6	5	.545	E
	UNLV 3 Air Force 3	4	.429 .429	4 6	7	.364 .500	l
	San Diego State 2	-5	.286	3	8	.273	ī
2	Wyoming 0	7	.000	2	9	.189	
	- C	20 onfer		Ον/	erall	•	
	W		Pct.	W	L	Pct.	
)	Colorado State 6	1	.857	10	2	.833	Ī
,	Air Force 5 UNLV 4	2	.714 .571	9 8	3 5	.750 .615	(
	BYU 4	3	.571	6	6	.500	5
	New Mexico 3	4	.428	5	7	.416 .362	F
	Utah 3 San Diego State 3	4	.428 .428	4 3	7 8	.272	S
.	Wyoming 0	7	.000	1	10	.091	įί
)		10	99				
				0	erall		
)		onfer				Dct	
)	Co W Utah 5	L	Pct. .714	W	<u>L</u>	Pct. .750	Ē
)	Utah 5 Colorado State 5	2 2 2	.714 .714	9 8	3 4	.750 .667	F
	Utah 5 Colorado State 5 BYU 5	2 2 2 2	Pct. .714 .714 .714	9 8 8	3 4 4	.750 .667 .667	F
	Utah 5 Colorado State 5 BYU 5 Wyoming 4	2 2 2	.714 .714	9 8	3 4	.750 .667 .667	F
	Utah 5 Colorado State 5 BYU 5	2 2 2 2 3	Pct. .714 .714 .714 .571	9 8 8 7	3 4 4 4	.750 .667 .667	F

Western Athletic Conference

G	IN	*	REN	4 2		
4	Ş	19	3 8	9	Þ	
			Division			P .
			ence	Ove		
DVIII	W	<u>L</u>	Pct.	W	<u>L</u>	Pct.
BYU San Diago State	7	1	.875 .875	9 7	5	.643 .583
San Diego State Utah	5	3	.625	7	4	.636
Fresno State	5	3	.625	5	6	.455
San Jose State	3	5	.375	4	8	.333
UTEP	3	5	.375	3	8	.273
New Mexico	1	7	.125	3	9	.250
Hawai`i	0	8	.000	0	12	.000
IV			Division			
			ence		erall	Det
Air Force	<u>W</u> 7	<u>L</u> 1	Pct. .875	<u>W</u> 12	<u>L</u>	.923
Wyoming	6	2	. 750	8	3	.727
Colorado State	5	3	.625	8	4	.667
Rice	5	3	.625	5	6	.455
TCU	4	4	.500	7	5	.583
SMU	4	4	.500	5	7	.417
Tulsa	2	6	.250	4	7	.364
UNLV	0	8	.000	0	11	.000
	Ş	19	= 7/	١		
			Division	0		
	W	Tere L	ence Pct.	W	erall L	Pct.
Colorado State	7	1	.875	11	2	.846
Air Force	6	2	.750	10	3	.769
Fresno State	5	3	.625	6	6	.500
Wyoming	4	4	.500	7	6	.538
San Diego State		4	.500	5	7	.417
San Jose State	4	4	.500 .250	4	7	.364
UNLV Hawai`i	1	6 7	.250	3	8 9	.273 · .250
		-	Division	_	9	.230
			ence	Ove	rall	
	W	L	Pct.	W	L	Pct.
New Mexico	6	2	.750	9	4	.692
Rice	5	3	.625	7	4	.636
SMU	5	3	.625	6	5	.545
Utah	5	3	.625	6	5	.545
BYU	4	4	.500	6	5	.545
UTEP Tulsa	2	5 6	.375 .250	4 2	7	.364 .182
TCU	1	7	.125	1	10	.091
100	•		1123	'	10	.051
1			Division			
	Cor	fere	ence	Ove	erall	
	W	Ļ	Pct.	W	Ţ_	Pct.
Wyoming	7	1	.875	10	2	.833
Colorado State San Diego State	6	2	.750 .750	7 8	5 3	.583 .727
Air Force	5	3	.625	6	5	.545
Fresno State	3	5	.375	4	7	.364
San Jose State	3	5	.375	3	9	.250
Hawai`i	1	7	.125	2	10	.167
UNLV	1	7	.125	1	11	.083
IV	loun	tain	Division	า		
			ence		erall	
DVIII	W	L	Pct.	W	<u>L</u>	Pct.
BYU	8	0	1.000 .750	14 7	1 4	.933
Rice Utah	6	2	.750 .750	8	4	.636 .667
SMU	4	4	.500	5	6	.455
New Mexico	3	5	.375	6	5	.545
TCU	3	5	.375	4	7	.364
Tulsa UTEP	2	6 8	.250	4	7 9	.364

ALL-TIME CONFERENCE STANDINGS

1		Section of the sectio)	U Ų	J	L	-		_
	×.		ก		95 [^]	1				l
١	-	Co	_	_	nce	0	ve	rall	-	
	47	W		L	Pct.	v		L	Pct.	_
١	Colorado State BYU	6		2	.750 .750	8 8		4	.667 .667	B
	Utah	6		2	.750	7		4	.636	
	Air Force	6		2	.750	8		5	.615	٧
	San Diego State Wyoming	4		3 4	.625 .500	8 6		5	.667 . 545	S
	Fresno State	2		6	.250	5		7	.417	C
	Hawai`i	2		6	.250	4		8	.333	ľ
	UTEP		П	7 ••••	.125	2		10	.167	N
		<u></u>			nce	Ov	ora	.II	-	
		W			Pct.	W		''' T	Pct.	
d	Colorado State	7	1	0	.875	10	2	0	.833	V
	Utah BYU	6	2	0	.750 .750	10 10	2	0	.833 .769	ľ
	Air Force	6	2	0	.750	8	4	0	.667	H
	Wyoming	4	4	0	.500	6	6	0	.500	B
	New Mexico	4	4	0	.500	5	7	0	.417	A
	Fresno State San Diego State	3	4	1	.438 .250	5 4	7 7	1	.423 .364	S
	UTEP	1	6	1	.188	3	7	1	.318	N
	Hawai`i	0	8	0	.000	3	8	1	.292	'
١		_	1	\sim	<u> </u>				_	
		Co			nce Pct.	Ov W	era L	all T	Pct.	_
	Fresno State	6	2	0	.750	8	4	0	.667	V B
į	Wyoming	6	2	0	.750	8	4	0	.667	A
	BYU Utah	5	2	0	.750 .625	6 7	6	0	.500 .538	i
	Colorado State	5	3	0	.625	5	6	0	.455	S
	New Mexico	4	4	0	.500	6	5	0	.545	F
	San Diego State		4	0	.500	6	6	0	.500	6
	Hawai`i Air Force	3 1	5 7	0	.375 .125	6 4	6 8	0	.500 .333	N
	UTEP	0	8	0	.000	1	11		.083	
			1		<u> </u>				_	
ì					nce	Ov				S
Ĭ	Hawai`i	<u>W</u>	<u>L</u> 2	<u>T</u>	Pct. .750	<u>W</u> 11	<u>L</u> 2	<u>T</u>	<u>Pct.</u> .846	В
١	Fresno State	6	2	0	.750	9	4	0	.692	A
	BYU	6	2	0	.750	8	5	0	.615	0
	San Diego State Air Force	5 4	3 4	0	.625 .500	5 7	5 5	1 0	.500 .583	V
	Utah	4	4	0	.500	6	6	0	.500	l N
	Wyoming	3	5	0	.375	5	7	0	.417	L
	Colorado State New Mexico	3 2	5	0	.375 .250	5 3	7 8	0	.417 .273	
	UTEP	1	7	0	.125	1		0 0	.091	
			1	9	<u> 110</u>				_	-
		Co			nce Pct.	Ov W			Det	B
	BYU	7	0	1	.983	8	<u>L</u> 3	<u>T</u>	.692	Ļ
	San Diego State	6	1	1	.813	8	4	1	.654	F
	Air Force	6	2	0	.750	10	3	0	.769	S
	Utah Hawai`i	4	4 5	0	.500	7 4	5 7	0 1	.583 .375	N
	Wyoming	2	5	1	.313	4	6	1	.409	V
	UTEP	2	5	1	.313	4	7	1	.375	١ ل
	Colorado State New Mexico	2	6	0	.250 .250	3	8	0	.273 .250	
	New Mexico	2	ñ		.230 .1 (1)	3	9	U	.230	
		Co	_		nce	Ov	era	all	-	B
		W	L	T	Pct.	W	L	T	Pct.	F
	BYU Colorado Stato	7	1	0	.875	10	3	0	.769	ĺί
	Colorado State San Diego State	6 5	1 2	0	.857 .714	9	4 5	0	.692 .545	S
	Wyoming	5		0	.625	9	4	0	.692	V
	Hawai`i	4	4		.500	7	5	0	.583	N
	Air Force Utah	3	4	0	.429 .250	7 4	5 7	0	.583 .364	ί
		/ .	O	U	.200	4	/	U	.504	

	٢	15		<u>L</u> "	J	V	<u>L</u>	-
				36			- 1	
	Co			nce Pct.	Ov W	erall L T	Pct.	
BYU	7	1	0	.875	10	3 0	.769	B
Air Force	5	1	1	.786	8	4 1	.654	A
Hawai`i	5	2	1	.688	9	3 1	.731	V
Wyoming	5	3	0	.625	5	6 0	.455	I.
San Diego State		3	0	.571	6	5 1	.542	-
Colorado State Utah	4 2	3	0	.571 .250	5 4	5 1 8 0	.500 .333	
UTEP	1	7	0	.125	2	100	.167	s
New Mexico	0	7	0	.000	2	100	.167	ĺ
		1		38			_	
Conf	ere W		e T	Pct.	ver W	all L T	Pct.	
Wyoming	8	0	0	1.000	11	2 0	.846	B
UTEP	6	2	0	.750	10	3 0	.769	N
Hawai`i	5	3	0	.625	9	3 0	.750	A
BYU Utah	5 4	3	0	.625 .500	9 6	4 0	.692 .545	S
Air Force	3	5	0	.375	5	5 0 7 0	.417	F
San Diego State		5	0	.375	3	8 0	.273	6
New Mexico	1	7	0	.125	2	100	.167	V
Colorado State	1	7	0	.125	1	100	.091	Ι
		1		377				
	Co			nce Pct.	Ov W	erall L T	Pct.	
Wyoming	8	0	0	1.000	10	3 0	.767	B
BYU	7	1	0	.875	9	4 0	.692	H
Air Force	6	2	0	.750	9	4 0	.692	L
UTEP	5	3	0	.625	7	4 0	.636	V
San Diego State Hawai`i	3	4 5	0	.500 .375	5 5	7 0 7 0	.417 .417	S
Utah	2	6	0	.250	5	7 0	.417	
Colorado State	1	7	0	.125	1	11 0	.083	lί
New Mexico	0	8	0	.000	0	11 0	.000	C
		1	9				_	
				nce		erall		
Can Diago State	<u>W</u>	<u>L</u> 1	<u>T</u>	Pct. .875	<u>W</u> 8	L T 4 0	<u>Pct.</u> .667	B
San Diego State BYU	6	2	0	.750	8	5 0	.615	ŀ
Air Force	5	2	0	.714	6	5 0	.545	Ιi
Hawai`i	4	4	0	.500	7	5 0	.583	V
Colorado State	4	4	0	.500	6	5 0	.545	S
, ,	4	4			6	6 0	.500	N
New Mexico	2	5	0	.286	4	8 0	.333	A
UTEP	2	6	0	.250	4	8 0	.333	ļι
Utah	1	7	0	.125	2	9 0	.182	
3	Co	1 nfe	_	3 <mark>-5</mark> nce	Ov	erall	-	
100	W		Т	Pct.	W	LT	Pct.	B
Air Force	7	1	0	.875	12	1 0	.923	S
BYU	7	1	0	.875	11	3 0	.786	l
Utah	5	3		.625	8	4 0	.667	
Hawai`i Colorado State	4	3	1	.563	4	6 2	.417	N
San Diego State		4	0	.500 .438	5 5	7 0 6 1	.417 .458	V
New Mexico	2	6	0	.250	3	8 0	.438	ľ
Wyoming	2	6	Ö	.250	3	8 0	.273	`
UTEP	1	7	0	.125	1	100	.091	
		1		341			_ :::	
	Co	nfe L	re	nce Pct.	Ov W	erall L T	Pct.	B
BYU	8	0	0	1.000	13	0 0	1.000	V
Hawai`i	5	2	0	.714	7	4 0	.636	Ň
Air Force	4	3		.571	8	4 0	.667	(
Utah	4	3	1	.562	6	5 1	.542	S
San Diego State		3	1	.562	4	7 1	.375	l
Wyoming	4	4		.500	6	6 0	.500	
Colorado State	3	5		.375 .125	3 4	8 0	.273 .333	
New Mexico	1	7						1

and the same of the	1			<u> </u>		-		D .
110 0	_			35	_	ij	_	
	W	nte L	erei T	nce Pct.	Ov W	eral L	II T	Pct.
BYU	7	0	0	1.000	11	1	0	.917
Air Force	5	2	0	.714	10	2	0	.833
Wyoming New Mexico	5	3	0	. 625	7	5	0	. 583
Hawai`i	3	3	1	.500	5	5	1	.500
Utah	4	4	0	.500	5	7	0	.417
Colorado State	4	4	0	.500	5	7	0	.417
San Diego State UTEP	0	6 8	1	.187 .000	2	9	1	.208 .167
OTE	0	1		.000 32	_	10	0	.107
	Co			nce	Ov	eral	<u> </u>	-
-	W		Т	Pct.	W	L	T	Pct.
BYU	7	1	0	.875	8	4	0	.667
New Mexico Air Force	6 4	1	0	.857 .571	10 8	1 5	0	.909
San Diego State	-	3	0	.571	7	5	0	.583
Hawai`i	4	4	0	.500	6	5	0	.545
Utah	3	4	0	.428	5	6	0	.454
Colorado State Wyoming	3 2	5 6	0	.375 . 250	4 5	7	0	.364 .417
UTEP	1	6	0	.143	2	10	_	.167
		1	9	31		7	Ŧ.	
			ere	nce		eral	I	
BYU	7	1	0	Pct. .875	11	<u>L</u>	T 0	Pct. .846
Hawai`i	6	1	0	.857	9	2	0	.818
Utah	5	1	1	.786	8	2	1	.773
Wyoming	6	2	0	.750	8	3	0	.727
New Mexico San Diego State	3	4 5	1	.437	4	7	1	.375 .545
Air Force	2	5	0	.285	4	7	0	.363
,					-		_	
UTEP	1	6	0	.143	1	10	0	.091
UTEP Colorado State	0	8	0	.000	0	10 12		.000
	0	8 ¶	0 :]{	.000	0	12	0	
	Co	8 ¶ nfe	0 ere	.000 <mark>:}()</mark> nce	0 Ov	12 eral	0	.000 -
	0	8 ¶	0 :]{	.000	0	12	0	
Colorado State	0 Co W 6 6	8 nfe L 1	0 ere: T 0 0	.000 nce Pct. .857 .857	Ov W	12 eral L 1 2	0 II T 0 0	.000
BYU Hawai`i Utah	0 W 6 6 5	8 nfe L 1 1	0 ere: T 0 0	.000 :(I) nce Pct. .857 .857 .786	0 Ov W 12 9 6	12 eral L 1 2 4	0 II T 0 0	.000 - - - - .923 .818 .591
BYU Hawai`i Utah Wyoming	0 W 6 6 5 4	8 nfe L 1 1 1 4	0 ere: T 0 0 1 0	.000 :: II nce Pct857 .857 .786 .500	0 Ov W 12 9 6 6	12 eral L 1 2 4 5	0 II T 0 0 1 0	.000
BYU Hawai`i Utah	0 W 6 6 5 4	8 nfe L 1 1	0 ere: T 0 0	.000 :(I) nce Pct. .857 .857 .786	0 Ov W 12 9 6	12 eral L 1 2 4	0 II T 0 0	.000
BYU Hawai`i Utah Wyoming San Diego State	0 W 6 6 5 4 4 3	8 nfe L 1 1 4 4	0 rei	.000 .000 .000 .000 .857 .857 .786 .500 .500 .428 .143	0 W 12 9 6 6 4	12 eral L 1 2 4 5 8 7 9	0 II T 0 0 1 0 0 1 1	.000
BYU Hawai`i Utah Wyoming San Diego State New Mexico	0 W 6 6 5 4 4 3	8 nfe L 1 1 4 4 4 6 6	0 erei T 0 0 1 0 0 0 0	.000 	0 W 12 9 6 6 4 4	12 eral 1 2 4 5 8 7	0 II T 0 0 1 0 0 1 1	.000
BYU Hawai`i Utah Wyoming San Diego State New Mexico Air Force	0 Co W 6 6 5 4 4 3 1 1	8 nfe L 1 1 4 4 6 6 ¶	0 erei T 0 0 1 0 0 0	.000 .000	0 Ov W 12 9 6 6 4 4 2 1	12 eral 1 2 4 5 8 7 9 11	0 II T 0 0 1 0 0 1 0	.000 Pct923 .818 .591 .545 .333 .364 .208
BYU Hawai`i Utah Wyoming San Diego State New Mexico Air Force	Co W 6 6 5 4 4 3 1 1	8 nfe L 1 1 4 4 6 6 ¶	0 erei T 0 0 1 0 0 0	.000 .000	Ov W 12 9 6 6 4 4 2 1	12 eral L 1 2 4 5 8 7 9	0 II T 0 0 1 0 0 1 0 0 II	.000 Pct
BYU Hawai`i Utah Wyoming San Diego State New Mexico Air Force UTEP BYU	0 W 6 6 5 4 4 3 1 1	8 nfe L 1 1 4 4 6 6 6 L 0	0	.000 .000 .000 .000 .000 .000 .000 .00	Ov. W 12 9 6 6 4 4 2 1 Ov. W 11	12 eral 1 2 4 5 8 7 9 11 eral L	0 II T 0 0 0 1 0 0 1 T 0 0 II T 0	.000 Pct923 .818 .591 .545 .333 .364 .208 .083 Pct917
BYU Hawai`i Utah Wyoming San Diego State New Mexico Air Force UTEP BYU San Diego State	0 W 6 6 5 4 4 3 1 1	8 nfe L 1 1 4 4 6 6 1 1 1 1 1 1 1 1 1 1 1 1 1 1	0 0 1 0 0 0 0 0 0 0 0 0 0 0 0 0 0 0 0 0	.000 .000	0	eral 1 2 4 5 8 7 9 11 L 1 3	0	.000
BYU Hawai`i Utah Wyoming San Diego State New Mexico Air Force UTEP BYU San Diego State Utah	0 Co W 6 6 5 4 4 3 1 1 Co W 7 5 5	8 nfe L 1 1 4 4 6 6 6 L 0 2 2	0	.000 .000 .000 .000 .000 .000 .000 .00	0	eral 1 2 4 5 8 7 9 11	0 II T 0 0 0 1 0 0 0 II T 0 0 0 0	.000
BYU Hawai`i Utah Wyoming San Diego State New Mexico Air Force UTEP BYU San Diego State	0 W 6 6 5 4 4 3 1 1	8 nfe L 1 1 4 4 6 6 1 1 1 1 1 1 1 1 1 1 1 1 1 1	0 0 1 0 0 0 0 0 0 0 0 0 0 0 0 0 0 0 0 0	.000 .000	0	eral 1 2 4 5 8 7 9 11 L 1 3	0	.000
BYU Hawai`i Utah Wyoming San Diego State New Mexico Air Force UTEP BYU San Diego State Utah Hawai`i New Mexico Colorado State	0 Co W 6 6 5 4 4 3 1 1 Co W 7 5 5 3 3 3 3	8 nfe L 1 1 4 4 6 6 6 L 0 2 2 4 4 4	0 erei T 0 0 0 0 0 0 0 0 0 0 0 0 0 0 0 0 0 0	.000 .000 .000 .000 .000 .000 .000 .00	0	12 eral 1 2 4 5 8 7 9 11 eral L 1 3 6 5 6 7	0	.000
BYU Hawai`i Utah Wyoming San Diego State New Mexico Air Force UTEP BYU San Diego State Utah Hawai`i New Mexico Colorado State Wyoming	0 Co W 6 6 5 4 4 3 1 1 Co W 7 5 5 3 3 3 2	8 nfe L 1 1 4 4 4 6 6 1 1 1 1 4 4 4 5 5	0 erei T 0 0 0 0 0 0 0 0 0 0 0 0 0 0 0 0 0 0	.000 .000 .000 .000 .000 .000 .000 .00	0 Ov W 12 9 6 6 4 4 2 1 Ov W 11 8 6 6 6 4 4 4	12 eral 1 2 4 5 8 7 9 11 eral 1 3 6 5 6 7 8	0 II T 0 0 0 1 0 0 0 0 1 0 1 0	.000 Pct
BYU Hawai`i Utah Wyoming San Diego State New Mexico Air Force UTEP BYU San Diego State Utah Hawai`i New Mexico Colorado State	0 Co W 6 6 5 4 4 3 1 1 Co W 7 5 5 3 3 3 3	8 nfe L 1 1 4 4 4 6 6 1 1 1 1 4 4 4 5 7	0 0 1 0 0 0 0 0 0 0 0 0 0 0 0 0 0 0 0 0	.000 .000 .000 .000 .000 .000 .000 .00	0	12 eral 1 2 4 5 8 7 9 11 eral L 1 3 6 5 6 7	0	.000
BYU Hawai`i Utah Wyoming San Diego State New Mexico Air Force UTEP BYU San Diego State Utah Hawai`i New Mexico Colorado State Wyoming	0 Co W 6 6 5 4 4 3 1 1 Co W 7 5 5 3 3 3 2 0	8 nfe L 1 1 4 4 4 6 6 1 1 1 4 4 4 5 7 1 1 1 1 1 1 1 1 1 1 1 1 1 1 1 1 1 1	0 0 1 0 0 0 0 0 0 0 0 0 0 0 0 0 0 0 0 0	.000 .000 .000 .000 .000 .000 .000 .00	Ov W 12 9 6 6 4 4 2 1	12 eral 1 2 4 5 8 7 9 11 1 2 4 5 6 7 8 7 9 1 1 3 6 6 7 8 7 8 7 8 7 8 8 8 8 8 9 9 9 8 9 9 9 9 9 9 9 9 9 9 9 9 9	0 II T 0 0 0 1 0 0 0 1 0 0 0 0 1 0 0 0 0 0 0	.000
BYU Hawai`i Utah Wyoming San Diego State New Mexico Air Force UTEP BYU San Diego State Utah Hawai`i New Mexico Colorado State Wyoming	0 Co W 6 6 5 4 4 3 1 1 Co W 7 5 5 3 3 3 2 0	8 nfe L 1 1 4 4 4 6 6 1 1 1 4 4 4 5 7 1 1 1 1 1 1 1 1 1 1 1 1 1 1 1 1 1 1	0 0 1 0 0 0 0 0 0 0 0 0 0 0 0 0 0 0 0 0	.000 .000 .000 .000 .000 .000 .000 .00	Ov W 12 9 6 6 4 4 2 1	12 eral 1 2 4 5 8 7 9 11 eral 1 3 6 5 6 7 8	0 II T 0 0 0 1 0 0 0 1 0 0 0 0 1 0 0 0 0 0 0	.000 Pct
BYU Hawai`i Utah Wyoming San Diego State New Mexico Air Force UTEP BYU San Diego State Utah Hawai`i New Mexico Colorado State Wyoming UTEP BYU BYU	0 Co W 6 6 5 4 4 3 1 1 Co W 7 5 5 3 3 3 2 0 Co W 5	8	0 0 1 0 0 0 0 0 0 0 0 0 0 0 0 0 0 0 0 0	.000 .000 .000 .000 .000 .000 .000 .00	Ov. W 12 9 6 6 4 4 2 1 1 Ov. W W 11 1 8 6 6 6 4 4 4 2 2 Ov. W 9	12 eral 1 2 4 5 8 7 9 11 1 3 6 5 6 7 8 9 eral 1 1 3 6 7 8 9 9 9 1 1 1 1 1 1 1 1 1 1 1 1 1 1 1 1	0	Pct923 .818 .591 .545 .333 .364 .208 .083 .917 .727 .500 .545 .500 .375 .333 .182 .9 .750
BYU Hawai`i Utah Wyoming San Diego State New Mexico Air Force UTEP BYU San Diego State Utah Hawai`i New Mexico Colorado State Wyoming UTEP BYU BYU Utah	0 Co W 6 6 5 4 4 3 1 1 Co W 7 5 5 3 3 3 2 0 Co W 5 4	8	0 0 1 0 0 0 0 0 0 0 0 0 0 0 0 0 0 0 0 0	.000 .000 .000 .000 .000 .000 .000 .00	Ov W 12 9 6 6 4 4 2 1 Ov W 11 8 6 6 6 4 4 4 2 2 Ov W 9 8	12 eral 1 2 4 5 8 7 9 11 eral 1 3 6 5 6 7 8 9 eral 1 4 3	0	.000
BYU Hawai`i Utah Wyoming San Diego State UTEP BYU San Diego State Utah Hawai`i New Mexico Colorado State Wyoming UTEP BYU BYU Utah Wyoming	0 Co W 6 6 5 4 4 3 1 1 Co W 7 5 5 3 3 3 2 0 Co W 5 4 4	8	0 0 0 0 0 0 0 0 0 0 0 0 0 0 0 0 0 0 0	.000 .000 .000 .000 .000 .000 .000 .00	Ov W 12 9 6 6 4 4 2 1 Ov W 11 8 6 6 6 4 4 2 2 Ov W 9 8 5	12 eral 1 2 4 5 8 7 9 11 eral 1 3 6 5 6 7 8 9 eral 1 3 7	0 II T 0 0 0 1 T 0 0 0 0 0 0 0 0 0	.000 - Pct923 .818 .591 .545 .333 .364 .208 .083 - Pct917 .727 .500 .545 .500 .375 .333 .182 Pct750 .727 .417
BYU Hawai`i Utah Wyoming San Diego State New Mexico Air Force UTEP BYU San Diego State Utah Hawai`i New Mexico Colorado State Wyoming UTEP BYU Utah Wyoming New Mexico Colorado State	0 Co W 6 6 5 4 4 3 1 1 Co W 7 5 5 3 3 3 2 0 Co W 5 4 4 3 2	8	0 0 1 0 0 0 0 0 0 0 0 0 0 0 0 0 0 0 0 0	.000 .000 .000 .000 .000 .000 .000 .00	Ov W 12 9 6 6 4 4 2 1 Ov W 11 8 6 6 6 4 4 4 2 2 Ov W 9 8	12 eral 1 2 4 5 8 7 9 11 eral 1 3 6 5 6 7 8 9 eral 1 4 3	0	.000
BYU Hawai`i Utah Wyoming San Diego State New Mexico Air Force UTEP BYU San Diego State Utah Hawai`i New Mexico Colorado State Wyoming UTEP BYU Utah Wyoming New Mexico Colorado State San Diego State San Diego State	0 Co W 6 6 5 4 4 3 1 1 Co W 7 5 5 3 3 3 2 0 Co W 5 4 4 3 2 2	8 1 1 1 1 4 4 4 6 6 6 1 1 1 1 4 4 4 6 6 6 1 1 1 1	0 0 1 0 0 0 0 0 0 0 0 0 0 0 0 0 0 0 0 0	.000 .000 .000 .000 .000 .000 .000 .00	Ov W 12 9 6 6 4 4 2 1 Ov W 9 8 5 7 5 4	12 eral 1 1 2 4 5 8 7 9 11 eral 1 3 6 5 6 7 8 9 eral 1 4 3 7 5 6 7	0	.000 - Pct923 .818 .591 .545 .333 .364 .208 .083 - Pct917 .727 .500 .545 .500 .375 .333 .182 - Pct750 .727 .417 .583 .454 .364
BYU Hawai`i Utah Wyoming San Diego State New Mexico Air Force UTEP BYU San Diego State Utah Hawai`i New Mexico Colorado State Wyoming UTEP BYU Utah Wyoming New Mexico Colorado State	0 Co W 6 6 5 4 4 3 1 1 Co W 7 5 5 3 3 3 2 0 Co W 5 4 4 3 2	8 1 1 1 1 4 4 4 6 6 1 1 1 1 4 4 4 5 7 1 1 1 2 2 3 4	0 0 1 0 0 0 0 0 0 0 0 0 0 0 0 0 0 0 0 0	.000 .000 .000 .000 .000 .000 .000 .00	Ov W 12 9 6 6 4 4 2 1 Ov W 9 8 5 7 5	12 eral 1 2 4 5 8 7 9 1 1 eral 1 3 6 5 6 7 8 9 eral 1 4 3 7 5 6	0 II T 0 0 0 1 0 0 0 0 0 0	.000

ALL-TIME CONFERENCE STANDINGS

	Parally -		_	7 7	_			
8		Я	9	7/7/	1			
-	Co			nce	Ov	erall	_	
A. CI I		L			W	LT	Pct.	A : CI I
Arizona State BYU	6	1	0	.857 .857	9	3 0 2 0	.750 .818	Arizona State New Mexico
Colorado State	5	2	0	.714	9	2 1	.792	Arizona
Wyoming	4	3	0	.571	4	6 1	.409	
Arizona New Mexico	3	4	0	.428 .286	5	7 0 7 0	.417 .417	Utah Wyoming
Utah	2	5	0	.286	3	8 0	.273	Colorado Stat
UTEP	0	7	0	.000	1	100	.091	UTEP
		1	9	7/6			_	
				nce		erall		
BYU	<u>W</u>	<u>L</u> 1	<u>T</u>	Pct. .857	<u>W</u> 9	L T 3 0	<u>Pct.</u> .750	Arizona State
*Wyoming	6	1	0	.857	8	4 0	.667	New Mexico
Arizona State	4	3	0	.571	4	7 0	.364	Utah
Utah	3	3	0	.500	3	8 0	.273	UTEP
Arizona New Mexico	3	4	0	.428 .428	5	6 0 7 0	.454 .364	Arizona Colorado Stat
Colorado State	2	4	0	.333	6	5 0	.545	BYU
UTEP	0	7	0	.000	1	11 0	.083	Wyoming
				7/5			_	2 1 2 2
				nce		erall	D-4	
Arizona State	<u>W</u>	<u>L</u>	<u>T</u>	Pct. 1.000	<u>W</u> 12	L T 0 0	Pct. 1.000	Arizona State
Arizona	5	2	0	.714	9	2 0	.818	Utah
Colorado State	4	2	0	.667	6	5 0	.545	BYU
BYU New Mexico	4	3	0	.571 .571	6	5 0	.545	Wyoming Arizona
Utah	1	4	0	.200	1	100	.091	UTEP
Wyoming	1	6	0	.143	2	9 0	.181	New Mexico
UTEP	0	6	0	.000	1	10 0	.091	Colorado Stat
	_	_		7/43	_		-	
	Co W	nte L	re	nce Pct.	Ov W	erall L T	Pct.	
BYU	6	0	1	.929	7	4 1	.625	Wyoming
Arizona	6	1	0	.857	9	2 0	.818	Arizona State
Arizona State New Mexico	4	3 4	0	.571 .429	7 4	5 0 6 1	.583 .409	Arizona UTEP
UTEP	3	4	0	.429	4	7 0	.364	Utah
Colorado State	2	3	1	.417	4	6 1	.409	Colorado Stat
Utah	1	5	0	.167	1	100	.091	BYU
Wyoming	1	6 ¶	0 •••	.143	2	9 0	.182	New Mexico
	Co	_		nce	Ov	erall	-	
. 5				Pct.	W		Pct.	
Arizona	6	1	0	.857	8	3 0	.736	Wyoming
Arizona State Utah	6 4	1	0	.857 .667	11 7	1 0 5 0	.916 .583	Arizona State BYU
BYU	3	4	0	.428	5	6 0	.454	Utah
New Mexico	2	_	0	.428	4	7 0	.363	Arizona
	3	4						
Wyoming	3	4	0	.428	4	7 0	.363	New Mexico
Wyoming Colorado State UTEP								New Mexico
Colorado State	3 2	4	0 0 0	. 428 .333	4 5	7 0 6 0	. 363 .454	New Mexico
Colorado State	3 2 0	4 7 ¶	0 0 0	.428 .333 .000	4 5 0	7 0 6 0	. 363 .454	Wyoming
Colorado State UTEP	3 2 0 Co W	4 7 ¶ nfe	0 0 0 ere	.428 .333 .000 7/2 nce Pct.	4 5 0 Ov W	7 0 6 0 11 0 erall L T	.363 .454 .000 - Pct.	Wyoming BYU
Colorado State UTEP Arizona State	3 2 0 Co W 5	4 7 1 nfe L	0 0 0 ere T 0	.428 .333 .000 7/22 nce Pct. .833	4 5 0 Ov W 10	7 0 6 0 11 0 erall L T 2 0	.363 .454 .000 - Pct. .833	Wyoming BYU Arizona State
Colorado State UTEP Arizona State BYU Utah	3 2 0 Co W	4 7 ¶ nfe	0 0 0 ere T 0 0	.428 .333 .000 7/2 nce Pct.	4 5 0 Ov W	7 0 6 0 11 0 erall L T	.363 .454 .000 - Pct.	Wyoming BYU
Colorado State UTEP Arizona State BYU Utah Arizona	3 2 0 Co W 5 5 5	4 7 1 nfe L 1 2 2 3	0 0 0 0 ere T 0 0 0	.428 .333 .000 .72 nce Pct. .833 .714 .714	4 5 0 Ov W 10 7 6 4	7 0 6 0 11 0 erall L T 2 0 4 0 5 0 7 0	.363 .454 .000 - Pct. .833 .636 .546 .363	Wyoming BYU Arizona State Utah
Arizona State BYU Utah Arizona Wyoming	3 2 0 Co W 5 5 4 3	4 7 nfe L 1 2 2 3 4	0 0 0 0 ere T 0 0 0 0	.428 .333 .000 7/2 nce Pct. .833 .714 .714 .572 .428	4 5 0 Ov W 10 7 6 4 4	7 0 6 0 11 0 erall L T 2 0 4 0 5 0 7 0 7 0	.363 .454 .000 - Pct. .833 .636 .546 .363 .363	Wyoming BYU Arizona State Utah Arizona
Arizona State BYU Utah Arizona Wyoming New Mexico	3 2 0 Co W 5 5 4 3 2	4 7 1 1 2 2 3 4 4	0 0 0 0 0 0 0 0 0 0	.428 .333 .000 7/2 nce Pct. .833 .714 .714 .572 .428 .333	4 5 0 Ov W 10 7 6 4 4 3	7 0 6 0 11 0 erall L T 2 0 4 0 5 0 7 0 8 0	.363 .454 .000 - Pct. .833 .636 .546 .363 .363 .273	Wyoming BYU Arizona State Utah Arizona
Arizona State BYU Utah Arizona Wyoming	3 2 0 Co W 5 5 4 3	4 7 nfe L 1 2 2 3 4	0 0 0 0 ere T 0 0 0 0	.428 .333 .000 7/2 nce Pct. .833 .714 .714 .572 .428	4 5 0 Ov W 10 7 6 4 4	7 0 6 0 11 0 erall L T 2 0 4 0 5 0 7 0 7 0	.363 .454 .000 - Pct. .833 .636 .546 .363 .363	Wyoming BYU Arizona State Utah Arizona New Mexico
Arizona State BYU Utah Arizona Wyoming New Mexico Colorado State	3 2 0 Co W 5 5 5 4 3 2	4 7 1 nfe L 1 2 2 3 4 4 4	0 0 0 0 0 0 0 0 0 0 0	.428 .333 .000 7/2 nce Pct. .833 .714 .714 .572 .428 .333 .200	4 5 0 Ov W 10 7 6 4 4 3 1	7 0 6 0 11 0 erall L T 2 0 4 0 5 0 7 0 8 0 10 0	.363 .454 .000 - Pct. .833 .636 .546 .363 .273 .091	Wyoming BYU Arizona State Utah Arizona New Mexico
Arizona State BYU Utah Arizona Wyoming New Mexico Colorado State	3 2 0 Co W 5 5 5 4 3 2	4 7 1 nfe L 1 2 2 3 4 4 4	0 0 0 0 0 0 0 0 0 0 0	.428 .333 .000 7/2 nce Pct. .833 .714 .714 .572 .428 .333 .200	4 5 0 Ov W 10 7 6 4 4 3 1	7 0 6 0 11 0 erall L T 2 0 4 0 5 0 7 0 8 0 10 0	.363 .454 .000 - Pct. .833 .636 .546 .363 .273 .091	Wyoming BYU Arizona State Utah Arizona New Mexico BYU Arizona State Wyoming
Arizona State BYU Utah Arizona Wyoming New Mexico Colorado State	3 2 0 Co W 5 5 5 4 3 2	4 7 1 nfe L 1 2 2 3 4 4 4	0 0 0 0 0 0 0 0 0 0 0	.428 .333 .000 7/2 nce Pct. .833 .714 .714 .572 .428 .333 .200	4 5 0 Ov W 10 7 6 4 4 3 1	7 0 6 0 11 0 erall L T 2 0 4 0 5 0 7 0 8 0 10 0	.363 .454 .000 - Pct. .833 .636 .546 .363 .273 .091	Wyoming BYU Arizona State Utah Arizona New Mexico BYU Arizona State Wyoming New Mexico
Arizona State BYU Utah Arizona Wyoming New Mexico Colorado State	3 2 0 Co W 5 5 5 4 3 2	4 7 1 nfe L 1 2 2 3 4 4 4	0 0 0 0 0 0 0 0 0 0 0	.428 .333 .000 7/2 nce Pct. .833 .714 .714 .572 .428 .333 .200	4 5 0 Ov W 10 7 6 4 4 3 1	7 0 6 0 11 0 erall L T 2 0 4 0 5 0 7 0 8 0 10 0	.363 .454 .000 - Pct. .833 .636 .546 .363 .273 .091	Wyoming BYU Arizona State Utah Arizona New Mexico BYU Arizona State Wyoming

			_	CU		_		
-		ก		7 1				
	Co			nce	Ove	era	II	_
Arizona State	<u>W</u>	<u>L</u>	<u>T</u>	Pct. 1.000	<u>W</u>	<u>L</u>	<u>T</u>	<u>Pct.</u> .917
New Mexico	5	1	0	.833	6	3	2	.636
Arizona BYU	3	3 4	0	.500 .429	5 5	6	0	.455 .455
Utah	3	4	0	.429	3	8	0	.273
Wyoming Colorado State	3 1	4	0	. 429 .200	5 3	6 8	0	. 455 .273
UTEP	1	6	0	.143	5	6	0	.455
		1	9	7/U				_
	Co W	nfe L	erei T	nce Pct.	Ov W	era L	II T	Pct.
Arizona State	7	0	0	1.000	11	0	0	1.000
New Mexico Utah	5 4	1	0	.833 .667	7 6	3	0	.700 .600
UTEP	4	3	0	.571	6	4	0	.600
Arizona	2	4	0	.333	4	6	0	.400
Colorado State BYU	1	3	0	.250 .143	4 3	7	0	.364 .273
Wyoming	1	6	0	.143	1	9	0	.100
2 1 2 1 1 1 1 1 1 1 1 1 1 1 1 1 1 1 1 1	Ca			nce	0		11	-
	W		T	Pct.	Ov W	era L	'' T	Pct.
Arizona State Utah	6 5	1	0	.875 .833	8	2	0	.800
BYU	э 4	3	0	.571	6	4	0	.800
Wyoming	4	3	0	.571	6	4	0	.600
Arizona UTEP	3	3 5	0	.500 .286	3	7 6	0	.300 .400
New Mexico	1	5	0	.167	4	6	0	.400
Colorado State	0	4	0	.000	4	6	0	.400
	Co	¶ nfe		nce	Ove	era	II	- :
	W	L	Т	Pct.	W	L	T	Pct.
Wyoming	6	1	0	.857	7	3	0	700
Arizona State	5	1	0	.833				. 700 .800
Arizona State Arizona	5 5	1 1	0	.833 .833	8	2	0	.800 .727
Arizona UTEP	5 3	1	0	.833 .500	8 8 4	2 3 5	0 0 1	.800 .727 .450
Arizona	5	1	0	.833	8	2	0	.800 .727
Arizona UTEP Utah Colorado State BYU	5 3 2 1	1 3 3 4 5	0 0 0 0	.833 .500 .400 .200 .167	8 8 4 3 2	2 3 5 7 8	0 0 1 0 0	.800 .727 .450 .300 .200
Arizona UTEP Utah Colorado State	5 3 2 1	1 3 3 4	0 0 0	.833 .500 .400 .200	8 4 3 2	2 3 5 7 8	0 0 1 0 0	.800 .727 .450 .300 .200
Arizona UTEP Utah Colorado State BYU	5 3 2 1 1 0	1 3 4 5 7	0 0 0 0 0	.833 .500 .400 .200 .167 .000	8 8 4 3 2 2 0	2 3 5 7 8 10	0 0 1 0 0 0	.800 .727 .450 .300 .200
Arizona UTEP Utah Colorado State BYU New Mexico	5 2 1 1 0 Co	1 3 4 5 7 1 nfe	0 0 0 0 0 ere	.833 .500 .400 .200 .167 .000	8 4 3 2 2 0 Ove	2 3 5 7 8 8 10	0 0 1 0 0 0 0	.800 .727 .450 .300 .200 .200 .000
Arizona UTEP Utah Colorado State BYU New Mexico Wyoming Arizona State	5 3 2 1 1 0 Co W 5 4	1 3 4 5 7 1 nfe L 0	0 0 0 0 0 0 erei T 0	.833 .500 .400 .200 .167 .000 .77 nce Pct. 1.000 .800	8 4 3 2 2 0 Ove W 10 8	2 3 5 7 8 10 era L 1 2	0 0 1 0 0 0 0 0	.800 .727 .450 .300 .200 .200 .000 Pct. .909 .800
Arizona UTEP Utah Colorado State BYU New Mexico Wyoming Arizona State BYU	5 3 2 1 1 0 Co W 5 4 3	1 3 4 5 7 1 nfe L 0 1 2	0 0 0 0 0 0 erei T 0 0	.833 .500 .400 .200 .167 .000 .77 nce Pct. 1.000 .800	8 8 4 3 2 2 0 Ove W 10 8 6	2 3 5 7 8 8 10 era L 1 2 4	0 0 1 0 0 0 0 0	.800 .727 .450 .300 .200 .000 .000 .000 .000
Arizona UTEP Utah Colorado State BYU New Mexico Wyoming Arizona State BYU Utah Arizona	5 3 2 1 1 0 Co W 5 4 3 2 1	1 3 4 5 7 1 0 1 2 3 4	0 0 0 0 0 0 erei T 0 0 0	.833 .500 .400 .200 .167 .000 .77 nce Pct. 1.000 .800	8 4 3 2 2 0 Ove W 10 8	2 3 5 7 8 8 10 1 2 4 7 6	0 0 1 0 0 0 0 0	.800 .727 .450 .300 .200 .200 .000 .000
Arizona UTEP Utah Colorado State BYU New Mexico Wyoming Arizona State BYU Utah	5 3 2 1 1 0 Co W 5 4 3 2	1 3 4 5 7 1 0 1 2 3 4 5	0 0 0 0 0 0 0 0 T 0 0 0 0	.833 .500 .400 .200 .167 .000 .77 nce Pct. 1.000 .800 .600 .400 .200	8 8 4 3 2 2 0 Ove W 10 8 6 4	2 3 5 7 8 10 era L 1 2 4 7	0 0 1 0 0 0 0 0 0	.800 .727 .450 .300 .200 .200 .000 .000
Arizona UTEP Utah Colorado State BYU New Mexico Wyoming Arizona State BYU Utah Arizona	5 3 2 1 1 0 Co W 5 4 3 2 1 0	1 3 4 5 7 1 0 1 2 3 4 5 1 2 3 4 5	0 0 0 0 0 0 0 Ere i T 0 0 0	.833 .500 .400 .200 .167 .000 .77 nce Pct. 1.000 .800 .600 .400 .200	8 8 4 3 2 2 0 Ove W 10 8 6 4 3 1	2 3 5 7 8 8 10 era L 7 6 9	0 0 1 0 0 0 0 0 0 0 0 0 0 0 0 0 0 0 0 0	.800 .727 .450 .300 .200 .200 .000 .000
Arizona UTEP Utah Colorado State BYU New Mexico Wyoming Arizona State BYU Utah Arizona New Mexico	5 3 2 1 1 0 Co W 5 4 3 2 1 0	1 3 4 5 7 1 1 1 1 1 1 1 1 1 1 1 1 1 1 1 1 1 1	0 0 0 0 0 0 0 0 0 0 0 0 0 0 0 0	.833 .500 .400 .200 .167 .000 .77 .nce .Pct. 1.000 .800 .400 .200 .000	8 8 4 3 2 2 0 Ove W 10 8 6 4 3 1	2 3 5 7 8 8 10 era L 2 4 7 6 9 era L	0 0 1 0 0 0 0 0 0 0 0 0 0 0 0 0 0 0 0 1 0	.800 .727 .450 .300 .200 .000 .000 .000 .000 .000 .00
Arizona UTEP Utah Colorado State BYU New Mexico Wyoming Arizona State BYU Utah Arizona New Mexico Wyoming	5 3 2 1 1 0 Co W 5 4 3 2 1 0 Co W 5 5	1 3 4 5 7 1 1 2 3 4 5 1 1 1 1 1 1 1 1 1 1 1 1 1 1 1 1 1 1	0 0 0 0 0 0 0 0 0 0 0 0 0 0 0 0 0 0 0	.833 .500 .400 .200 .167 .000 .77 nce Pct. 1.000 .400 .200 .000	8 8 4 3 2 2 0 Ove W 10 8 6 4 3 1	2 3 5 7 8 8 10 1 2 4 7 6 9	0 0 1 0 0 0 0 0 0 0 0 1 0 0 0 0 0 1 0 0 0 1 0 0 0 0 1 0	.800 .727 .450 .300 .200 .200 .000 .000 .000 .000 .00
Arizona UTEP Utah Colorado State BYU New Mexico Wyoming Arizona State BYU Utah Arizona New Mexico Wyoming BYU Arizona State	5 3 2 1 1 0 Co W 5 4 3 2 1 0 Co W 5 3 3 3 3 3 3 3 3 3 3 3 3 3 3 3 3 3 3	1 3 3 4 5 7 1 1 1 1 1 1 1 1 1 1 1 1 1 1 1 1 1 1	0 0 0 0 0 0 0 0 0 0 0 0 0 0 0 0 0 0 0	.833 .500 .400 .200 .167 .000 .77 nce Pct. 1.000 .800 .600 .400 .200 .000 .500 .600 .600 .600	8 8 4 3 2 2 0 0 WW 10 8 6 4 3 1 1 Over WW 5 5	2 3 5 7 8 8 10 era L 1 2 4 7 6 9 era L 1 2 5	0 0 1 0 0 0 0 0 0 0 0 0 0 1 0 0 0 0 0 0	.800 .727 .450 .300 .200 .200 .000 .000 .000 .000 .00
Arizona UTEP Utah Colorado State BYU New Mexico Wyoming Arizona State BYU Utah Arizona New Mexico Wyoming BYU Arizona State Utah	5 3 2 1 1 0 Co W 5 4 3 2 1 0 So W 5 3 3 3 3	1 3 3 4 5 7 11 0 1 2 3 4 5 11 0 2 2 2 2	0 0 0 0 0 0 0 0 0 0 0 0 0 0 0 0 0 0 0	.833 .500 .400 .200 .167 .000 .377 .nce .ever. .400 .200 .000 .400 .200 .000 .500 .600 .600 .600	8 8 4 3 2 2 0 0 Ove W 10 8 6 4 3 1 Ove W 10 8 5 5	2 3 5 7 8 8 10 era L 1 2 4 7 6 9 era L 1 2 5 5	0 0 0 1 0 0 0 0 0 0 0 0 1 0 0 0 0 0 1 0 0 0 0 0 0 0 0 0 0 0 0 0 0 0 0 0 0 0	.800 .727 .450 .300 .200 .200 .000 .000 .000 .000 .00
Arizona UTEP Utah Colorado State BYU New Mexico Wyoming Arizona State BYU Utah Arizona New Mexico Wyoming BYU Arizona State	5 3 2 1 1 0 Co W 5 4 3 2 1 0 Co W 5 3 3 3 3 3 3 3 3 3 3 3 3 3 3 3 3 3 3	1 3 3 4 5 7 1 1 2 3 4 5 1 1 1 1 1 1 1 1 1 1 1 1 1 1 1 1 1 1	0 0 0 0 0 0 0 0 0 0 0 0 0 0 0 0 0 0 0	.833 .500 .400 .200 .167 .000 .000 .77 	8 8 4 3 2 2 0 0 WW 10 8 6 4 3 1 1 Over WW 5 5	2 3 5 7 8 8 10 era L 1 2 4 7 6 9 era L 1 2 5	0 0 1 0 0 0 0 0 0 0 0 0 0 1 0 0 0 0 0 0	.800 .727 .450 .300 .200 .200 .000 .000 .000 .000 .00
Arizona UTEP Utah Colorado State BYU New Mexico Wyoming Arizona State BYU Utah Arizona New Mexico Wyoming BYU Arizona State Utah Arizona State Utah Arizona	5 3 2 1 1 0 5 4 3 2 1 0 W 5 3 3 3 3 3 1 0	1 3 3 4 5 7 1 nfe L 0 1 2 3 4 5 1 nfe L 0 2 2 2 4 5 1	0 0 0 0 0 0 0 0 0 0 0 0 0 0 0 0 0 0 0	.833 .500 .400 .200 .167 .000 .77 nce Pct. 1.000 .800 .600 .200 .000 .51 .600 .600 .600 .600 .600 .600 .600 .60	8 8 4 3 2 2 0 OV W 10 8 6 4 3 1 OV W 10 8 5 5 3 2	2 3 5 7 8 8 10 era L 1 2 5 5 7 8	0 0 1 0 0 0 0 0 0 0 1 0 0 0 0 0 0 0 0 0	.800 .727 .450 .300 .200 .000 .000 .000 .000 .000 .364 .350 .100 .000 .000 .364 .350 .100 .000 .000
Arizona UTEP Utah Colorado State BYU New Mexico Wyoming Arizona State BYU Utah Arizona New Mexico Wyoming BYU Arizona State Utah Arizona State Utah Arizona	5 3 2 1 1 0 5 4 3 2 1 0 W 5 4 3 3 3 1 0 0 Co W	1 3 3 4 5 7 1 nfe L 0 1 2 3 4 5 1 nfe L 0 2 2 4 5 1 nfe	0 0 0 0 0 0 0 0 0 0 0 0 0 0 0 0 0 0 0	.833 .500 .400 .200 .167 .000 .377 nce Pct. 1.000 .800 .600 .400 .200 .000 .600 .600 .600 .600 .600	8 8 4 3 2 2 0 Ove W 10 8 6 4 3 1 Ove W 10 8 5 5 3 2 Ove Ove W 10 8 5 5 3 2 Ove	2 3 5 7 8 8 10 era L 1 2 5 5 7 8 era	0 0 1 0 0 0 0 0 0 0 0 0 0 0 0 0 0 0 0 0	.800 .727 .450 .300 .200 .200 .000 .000 .000 .000 .00
Arizona UTEP Utah Colorado State BYU New Mexico Wyoming Arizona State BYU Utah Arizona New Mexico Wyoming BYU Arizona State Utah Arizona State Utah Arizona	5 3 2 1 1 0 Co W 5 4 3 2 1 0 Co W 5 3 3 3 1 0	1 3 3 4 5 7 1 1 2 3 4 5 1 1 1 1 1 1 1 1 1 1 1 1 1 1 1 1 1 1	0 0 0 0 0 0 0 0 0 0 0 0 0 0 0 0 0 0 0	.833 .500 .400 .200 .167 .000 .000 .000 .400 .200 .000 .500 .600 .600 .600 .600 .200 .000	8 8 4 3 2 2 0 OV W 10 8 6 4 3 1 OV W 10 8 5 5 3 2	2 3 5 7 8 8 10 era L 1 2 5 5 7 8 era L 4	0 0 1 0 0 0 0 0 0 0 0 1 0 0 0 0 0 0 0 0	.800 .727 .450 .300 .200 .000 .000 .000 .000 .000 .00
Arizona UTEP Utah Colorado State BYU New Mexico Wyoming Arizona State BYU Utah Arizona New Mexico Wyoming BYU Arizona State Utah Arizona New Mexico BYU Arizona State BYU Arizona State	5 3 2 1 1 0 Co W 5 4 3 2 1 0 Co W 5 3 3 3 3 3 1 0 0 0 0 0 0 0 0 0 0 0 0 0 0	1 3 3 4 5 7 1 nfe L 0 2 2 2 4 5 1 1 1	0 0 0 0 0 0 0 0 0 0 0 0 0 0 0 0 0 0 0	.833 .500 .400 .200 .167 .000 .77 	8 8 4 3 2 2 0 0 W 10 8 6 4 3 1 1 Ove W 6 6 6	2 3 5 7 8 8 10 era L 1 2 5 5 7 8 era L 4 4	0 0 1 0 0 0 0 0 0 0 0 0 0 0 0 0 0 0 0 0	.800 .727 .450 .300 .200 .000 .000 .000 .000 .000 .364 .350 .100 .500 .500 .500 .200 .200
Arizona UTEP Utah Colorado State BYU New Mexico Wyoming Arizona State BYU Utah Arizona New Mexico Wyoming BYU Arizona State Utah Arizona State Utah Arizona State Utah Arizona New Mexico BYU BYU	5 3 2 1 1 0 Co W 5 4 3 2 1 0 Co W 5 3 3 3 1 0	1 3 3 4 5 7 1 nfe L 0 1 2 3 4 5 1 nfe L 1 1 2	0 0 0 0 0 0 0 0 0 0 0 0 0 0 0 0 0 0 0	.833 .500 .400 .200 .167 .000 .000 .000 .400 .200 .000 .500 .600 .600 .600 .600 .200 .000	8 8 4 3 2 2 0 0 W 10 8 6 4 3 1 1 0 W W W 0 0 0 0 0 0 0 0 0 0 0 0 0 0	2 3 5 7 8 8 10 era L 1 2 5 5 7 8 era L 4	0 0 1 0 0 0 0 0 0 0 0 0 0 0 0 0 0 0 0 0	.800 .727 .450 .300 .200 .000 .000 .000 .000 .000 .800 .600 .364 .350 .100 .500 .500 .500 .200 .200
Arizona UTEP Utah Colorado State BYU New Mexico Wyoming Arizona State BYU Utah Arizona New Mexico Wyoming BYU Arizona State Utah	5 3 2 1 1 0 Co W 5 4 3 2 1 0 Co W 5 3 3 3 3 1 0 0 0 0 0 0 0 0 0 0 0 0 0 0 0	1 3 3 4 5 7 1 nfe L 0 1 2 3 4 5 1 nfe L 1 1 2	0 0 0 0 0 0 0 0 0 0 0 0 0 0 0 0 0 0 0	.833 .500 .400 .200 .167 .000 .77 nce Pct. 1.000 .800 .400 .200 .000 .600 .600 .600 .600 .200 .000	8 8 4 3 2 2 0 Ove W 10 8 6 4 3 1 Ove W 6 6 6 6 6	2 3 5 7 8 8 10 era L 1 2 4 7 6 9 era L 4 4 4 4	0 0 1 0 0 0 0 0 0 0 0 0 0 0 0 0 0 0 0 0	.800 .727 .450 .300 .200 .000 .000 .000 .000 .000 .364 .350 .100 .500 .500 .500 .500 .200 .200

3 1 次		1					J	[J				
917		a		34		ďЪ	-	9				
100				nce	0	era	11	- 1				
	W		re	nce Pct.	W	era L	T	Pct.				
Arizona	3	1	0	.750	6	3	1	.650				
Utah	3	1	0	.750	9	2	0	.818				
New Mexico	3	1	0	.750	9	2	0	.818				
Wyoming	2	2	0	.500	6	2	2	.700				
BYU	0	4	0	.000	3	6	1	.350				
Arizona State	0	2	0	.000	8	2	0	.800				
1111111		1		323			_	_				
				nce		era		Б.,				
W L T Pct. W L T Pct. New Mexico 3 1 0 .750 6 4 0 .600												
Arizona	2	2	0	.500	5	5	0	.500				
Utah	2	2	0	.500	4	6	0	.400				
Wyoming	2	3	Ö	.400	6	4	0	.600				
BYU	0	4	0	.000	2	8	0	.200				
Arizona State*	3	0	0	1.000	8	1	0	.889				
*Played fewer tha					ber d	of g	ame	!S 🦸				
				32			4	TRAL.				
				nce		era						
N	W	L	<u>T</u>	Pct.	7		T 1	Pct.				
New Mexico Wyoming	2 2	1	1	.625	5	2 5	0	.750 . 500				
BYU	2	2	0	.500	4	6	0	.400				
Arizona	2	2	0	.500	5	5	0	.500				
Utah	1	2	_	.375	4	5	1	.450				
Arizona State*	1	1	0	.500	7	2	1	.750				
*Played fewer tha	an q	ual	ifyii	ng num	ber d	of g	ame	es.				
BALK			_									
Skyli	NI	E/	41	Mou	IN	T/	M	N				
40%			-									
STATE	Ð	Ľ	Ľ	NFI		7	Y L	E				
		1	9(<u>R</u> E				HEA				
	Co	nfe	ere	nce	Ov	era	Ш					
	W	L	T	Pct.	W	L	T	Pct.				
Wyoming	5	0	1	.917	6	1	2	.778				
Utah State	5	0	1	.917	9	0	1	.950				
Utah	3	3	0	.500	6	4	0	.600				
New Mexico Montana	3	4	0	.500 .333	6	6	0	.600 .250				
BYU	2	4	0	.333	2	8	0	.200				
Colorado State	0	6	0	.000	0	_	0 (.000				
colorado State		Ň		.	Ü	10	, 0	.000				
				nce	0.4	era	II.	-				
	W	L	T	Pct.	W	L	T	Pct.				
Wyoming	6	1	0	.857	8	2	Ö	.800				
Utah State	6	1	0	.857	9	2	0	.818				
Utah	5	1	0	.833	7	3	0	.700				

.800 .600 .364 .350 .100	Wyoming Utah State Utah New Mexico Montana BYU Denver Colorado State	6 5 4 2 1	1 1 2 5 6 6	0 0 0 0 0 0 0	.857 .857 .833 .667 .286 .286 .143	8 9 7 5 3 3 2	2 3 5 5 8 7 8	0 0 0 0 0 0 0	.800 .818 .700 .500 .500 .273 .300
Pct.			1	9	39				1.0
. 909 .800		Co W	nfe L	re	nce Pct.	Ov W	era L	II T	Pct.
.500 .500 .300 .200 ————————————————————————————————	Wyoming Colorado State New Mexico Utah Denver Utah State BYU Montana	7 5 4 3 2 2 2 1	0 2 2 5 5 5 5	0 0 0 0 0 0 0	1.000 .714 .667 .600 .286 .286 .286	9 6 7 5 2 5 3 1	1 4 3 5 8 6 7 8	0 0 0 0 0 0 0	.900 .600 .700 .500 .200 .454 .300
.300						-			

RECORDS & HISTORY

ALL-TIME CONFERENCE STANDINGS

		- 0			-						
	*		Я	9	5 8	1			_		5
١	-	Co	nfe	ere	nce	Ov	era	II			Con
	47		L		Pct.	W	L	T	Pct.	114-1-	W
١,	Wyoming New Mexico	6 5	1	0	. 857 .833	7 7	3	0	. 700	Utah New Mexico	5 5
	BYU	5	2	0	.714	6	4	0	.600	Colorado A&M	5
	Colorado State		3	0	.571	6	4	Ö	.600	Wyoming	4
	Utah	3	3	0	.500	4	7	0	.364	BYU	3
	Utah State	2	5	0	.286	3	7	0	.300	Utah State	3
	Denver Montana	2	5 7	0	.286	2	8	0	.200	New Mexico Montana	2
	Montana	U	1	0	.000	U	10	0	.000	Wioritaria	' <
					nce	Ov			_		Con
			L		Pct.	W	L	''' T	Pct.		W
	Utah	5	1	0	.833	6	4	0	.600	Utah	4
49	BYU	5	1	1	.786	5	3	2	.600	Wyoming	5
	Denver	5	2	0	.714	6	4	0	.600	Denver Colorado A&M	4
	Wyoming New Mexico	3 2	2 4	0	. 571 .333	4 4	3	3	. 550 .400	BYU	2
	Montana	2	5	0	.286	2	7	0	.222	Utah State	2
	Colorado State	2	5	0	.286	3	7	Ö	.300	New Mexico	2
	Utah State	1	5	1	.214	2	7	1	.250	Montana	1
	-		1	9	56				_		
		Co	nfe		nce	Ov	era	Ш			Con
	106	W			Pct.	W		T	Pct.	Wyoming	
	Wyoming 1.000	7	0	0	1.000	10	0	0		1.000	
	Utah	5	1	0	.833	5	5	0	.500	Colorado A&M	4
	Denver	4	3	0	.571	6	4	0	.600	Denver Utah	2
,	Utah State	4	3	0	.571	6	4	0	.600	BYU	1
	Colorado A&M	2	4	0	.333	2 4	7	1	.222 .400	Utah State	0
	New Mexico BYU	1	5	1	.214	2	7	0 1	.222		5
	Montana	1	6	Ö	.143	1	9	Ö	.100		_
			0	•				U	. 100		Con
			ĭ				,	U	.100		Con W
	· —	Co	1	9		Ov	_	_	_	Wyoming	W 5
		Co	¶ nfe	9	55		era L	_	- Pct.	Colorado A&M	W 5 4
	Colorado A&M	W	¶ nfe L	ere T	nce Pct. .857	Ov W	era L	III T 0	Pct. .800	Colorado A&M Denver	W 5 4 2
	Colorado A&M Utah	W 6 4	1 1 1	ere T 0	nce Pct. .857 .800	Ov W 8 6	era <u>L</u> 2	III T 0 0	Pct800 .667	Colorado A&M	W 5 4
	Colorado A&M Utah Wyoming	6 4 5	1 1 1 2	T 0 0 0	nce Pct. .857 .800	Ov W 8 6 8	era L 2 3	III 0 0 0 0	Pct. .800 .667	Colorado A&M Denver Utah	W 5 4 2 2
	Colorado A&M Utah	W 6 4	1 1 1	ere T 0	nce Pct. .857 .800	Ov W 8 6	era <u>L</u> 2	III T 0 0	Pct800 .667	Colorado A&M Denver Utah Utah State	W 5 4 2 2 1
	Colorado A&M Utah Wyoming Denver	W 6 4 5 5	1 1 1 2 2 4 4	0 0 0 0	nce Pct. .857 .800 . 714 .714	Ov W 8 6 8	era 2 3 3 2	0 0 0 0	Pct. .800 .667 . 727 .800	Colorado A&M Denver Utah Utah State	W 5 4 2 2 1
	Colorado A&M Utah Wyoming Denver Utah State Montana New Mexico	W 6 4 5 5 3 2 1	nfe L 1 1 2 2 4 4 5	0 0 0 0 0 0	nce Pct. .857 .800 .714 .714 .429 .333 .167	Ov W 8 6 8 8 4 3 2	era L 2 3 3 6 7 8	0 0 0 0 0	Pct800 .667 .727 .800 .400 .300 .200	Colorado A&M Denver Utah Utah State BYU	W 5 4 2 2 1 0 Con
	Colorado A&M Utah Wyoming Denver Utah State Montana	W 6 4 5 5 3 2	nfe L 1 1 2 2 4 4 5 7	0 0 0 0 0 0 0	nce Pct. .857 .800 . 714 .714 .429 .333 .167 .000	Ov W 8 6 8 8 4 3	era 2 3 3 6 7	0 0 0 0 0	Pct800 .667 .727 .800 .400 .300	Colorado A&M Denver Utah Utah State BYU Utah	W 5 4 2 2 1 0 Con W
	Colorado A&M Utah Wyoming Denver Utah State Montana New Mexico	W 6 4 5 3 2 1 0	nfe L 1 1 2 4 4 5 7	0 0 0 0 0 0 0	nce Pct. .857 .800 .714 .714 .429 .333 .167 .000	Ov W 8 6 8 8 4 3 2	era L 2 3 3 6 7 8 9	0 0 0 0 0 0 0 0 0 0 0 0 0 0 0 0 0 0 0	Pct800 .667 .727 .800 .400 .300 .200	Colorado A&M Denver Utah Utah State BYU	W 5 4 2 2 1 0 Con
	Colorado A&M Utah Wyoming Denver Utah State Montana New Mexico	W 6 4 5 5 3 2 1 0	nfe L 1 1 2 2 4 4 5 7	0 0 0 0 0 0 0 0	nce Pct. .857 .800 .714 .714 .429 .333 .167 .000	Ov W 8 6 8 8 4 3 2 1	era L 2 3 3 2 6 7 8 9	0 0 0 0 0 0 0	Pct. .800 .667 .727 .800 .400 .300 .200 .100	Colorado A&M Denver Utah Utah State BYU Utah Colorado A&M Denver Utah State	W 5 4 2 2 1 0 Con W 5 4 2 2
	Colorado A&M Utah Wyoming Denver Utah State Montana New Mexico BYU	W 6 4 5 5 3 2 1 0	nfe 1 1 2 2 4 5 7 1 nfe L	0 0 0 0 0 0 0 0	nce Pct. .857 .800 .714 .714 .429 .333 .167 .000	Ov W 8 6 8 8 4 3 2 1	era L 2 3 3 2 6 7 8 9 era L	0 0 0 0 0 0 0	Pct. .800 .667 .727 .800 .400 .300 .200 .100	Colorado A&M Denver Utah Utah State BYU Utah Colorado A&M Denver Utah State BYU	W 5 4 2 2 1 0 Con W 5 4 2 2 1
	Colorado A&M Utah Wyoming Denver Utah State Montana New Mexico	W 6 4 5 5 3 2 1 0 Co W 6	nfe L 1 1 2 2 4 4 5 7	0 0 0 0 0 0 0 0	nce Pct. .857 .800 .714 .714 .429 .333 .167 .000	Ov W 8 6 8 8 4 3 2 1	era L 2 3 3 2 6 7 8 9	0 0 0 0 0 0 0	Pct. .800 .667 .727 .800 .400 .300 .200 .100	Colorado A&M Denver Utah Utah State BYU Utah Colorado A&M Denver Utah State	W 5 4 2 2 1 0 Con W 5 4 2 2
	Colorado A&M Utah Wyoming Denver Utah State Montana New Mexico BYU	W 6 4 5 5 3 2 1 0 Co W 6 5 4	nfe L 1 1 2 2 4 4 5 7 1 1 1 1 3	0 0 0 0 0 0 0 0 0 0 0 0 0 0	nce Pct. .857 .800 .714 .429 .333 .167 .000 .700 .700 .700 .700 .700 .700 .7	Ov W 8 6 8 8 4 3 2 1	era L 2 3 3 2 6 7 8 9 era L 1	0 0 0 0 0 0 0 0 0 0 0 0 0 0 0 0 0 0 0	Pct. .800 .667 .727 .800 .400 .300 .200 .100 — Pct. .900	Colorado A&M Denver Utah Utah State BYU Utah Colorado A&M Denver Utah State BYU	5 4 2 2 1 0 Con W 5 4 2 2 1 0
	Colorado A&M Utah Wyoming Denver Utah State Montana New Mexico BYU Denver Wyoming Utah State New Mexico	W 6 4 5 5 3 2 1 0 Co W 6 5 4 3	nfe L 1 1 2 2 4 4 5 7 11 1 1 3 3	0 0 0 0 0 0 0 0 0 0 0 0 0 0 0 0 0 0 0	Pct857 .000 .714 .429 .333 .167 .000 .764 .857 .857 .857 .500	Ov. W 8 6 8 8 4 3 2 1 Ov. W 9 6 4 5	era L 2 3 2 6 7 8 9 era L 1 4 6 5	0 0 0 0 0 0 0 0 0 0 0 0 0 0 0 0 0 0 0	Pct. .800 .667 .727 .800 .400 .200 .100 	Colorado A&M Denver Utah Utah State BYU Utah Colorado A&M Denver Utah State BYU	5 4 2 2 1 0 Con W 5 4 2 2 1 0 0
	Colorado A&M Utah Wyoming Denver Utah State Montana New Mexico BYU Denver Wyoming Utah State New Mexico Utah	W 6 4 5 5 3 2 1 0 Co W 6 5 4 3 3	nfe L 1 1 2 2 4 4 5 7 1 1 3 3 3 3	0 0 0 0 0 0 0 0 0 0 0 0 0 0 0 0 0 0 0	nce Pct	Ov W 8 6 8 8 4 3 2 1 Ov W 9 6 4 5 4	era L 2 3 2 6 7 8 9 era L 1 4 6 5 7	III	Pct	Colorado A&M Denver Utah Utah State BYU Utah Colorado A&M Denver Utah State BYU Wyoming	V 5 4 2 2 1 1 0
	Colorado A&M Utah Wyoming Denver Utah State Montana New Mexico BYU Denver Wyoming Utah State New Mexico Utah Colorado A&M	W 6 4 5 5 3 2 1 0 Co W 6 5 4 3 3 3 3	nfe L 1 1 2 2 4 4 5 7 1 1 1 3 3 3 4	0 0 0 0 0 0 0 0 0 0 0 0 0 0 0 0 0 0 0	nce Pct857 .800 .714 .429 .333 .167 .000 .714 .857 .833 .571 .500 .500 .429	Ov W 8 6 8 8 4 3 2 1 Ov W 9 6 4 5 4 3	era L 2 3 2 6 7 8 9 era L 1 4 6 5 7 7	III	Pct800 .400 .300 .100 .100 .400 .400 .364 .300	Colorado A&M Denver Utah Utah State BYU Utah Colorado A&M Denver Utah State BYU Wyoming Utah	5 4 2 2 1 0 W 5 4 2 2 1 0 0 Con W 5 4 2 2 1 0 0 0 0 0 0 0 0 0 0 0 0 0 0 0 0 0
	Colorado A&M Utah Wyoming Denver Utah State Montana New Mexico BYU Denver Wyoming Utah State New Mexico Utah Colorado A&M Montana	W 6 4 5 5 3 2 1 0 Co W 6 5 4 3 3	nfe L 1 1 2 2 4 4 5 7 11 1 3 3 3 4 5	0 0 0 0 0 0 0 0 0 0 0 0 0 0 0 0 0 0 0	nce Pct. .857 .800 .714 .714 .429 .333 .167 .000 .714 .857 .833 .571 .500 .500 .429 .167	Ov W 8 6 8 8 4 3 2 1 Ov W 9 6 4 5 4 3 3	era L 2 3 3 2 6 7 8 9 era L 1 4 6 5 7 7 6	III	Pct	Colorado A&M Denver Utah Utah State BYU Utah Colorado A&M Denver Utah State BYU Wyoming	W 5 4 2 2 1 0 Con W 5 4 2 2 1 0 Con W 6 3
	Colorado A&M Utah Wyoming Denver Utah State Montana New Mexico BYU Denver Wyoming Utah State New Mexico Utah Colorado A&M	W 6 4 5 5 3 2 1 0 Co W 6 5 4 3 3 3 1	nfe 1 1 2 2 4 4 5 7 1 1 3 3 3 4 5 6	0 0 0 0 0 0 0 0 0 0 0 0 0 0 0 0 0 0 0	nce Pct857 .800 .714 .714 .429 .333 .167 .000 .714 .857 .857 .857 .813 .571 .500 .429 .167 .143	Ov W 8 6 8 8 4 3 2 1 Ov W 9 6 4 5 4 3	era L 2 3 2 6 7 8 9 era L 1 4 6 5 7 7	III	Pct800 .400 .300 .100 .100 .400 .400 .364 .300	Colorado A&M Denver Utah Utah State BYU Utah Colorado A&M Denver Utah State BYU Wyoming Utah Denver Utah Colorado A&M Denver Utah State Colorado	W 5 4 2 2 1 0 5 4 2 2 1 1 0 Con W 6 6 3 3 3 3
	Colorado A&M Utah Wyoming Denver Utah State Montana New Mexico BYU Denver Wyoming Utah State New Mexico Utah Colorado A&M Montana BYU	W 6 4 5 5 3 2 1 0 Co W 6 5 4 3 3 3 1 1	nfe L 1 1 2 2 4 4 5 7 1 1 3 3 3 4 5 6 1	0 0 0 0 0 0 0 0 0 0 0 0 0 0 0 0 0 0 0	nce Pct857 .800 .714 .714 .429 .333 .167 .000 .714 .857 .833 .571 .500 .500 .429 .167 .143	Ov. W 8 6 8 8 4 3 2 1 Ov. W 9 6 4 5 4 3 3 1	era L 2 3 3 2 6 7 8 9 era L 1 4 6 5 7 7 6 8	0 0 0 0 0 0 0 0 0 0 0 0 0 0 0 0 0 0 0	Pct	Colorado A&M Denver Utah Utah State BYU Utah Colorado A&M Denver Utah State BYU Wyoming Utah Denver Utah State Colorado A&M Denver Utah State Colorado Colorado A&M	V 5 4 2 2 1 1 0 5 5 4 2 2 1 1 0 Con W 6 3 3 3 3 2
	Colorado A&M Utah Wyoming Denver Utah State Montana New Mexico BYU Denver Wyoming Utah State New Mexico Utah Colorado A&M Montana BYU	W 6 4 5 5 3 2 1 0 Co W 6 5 4 3 3 3 1 1 Co W	nfe L 1 1 2 2 4 4 5 7 1 1 3 3 3 4 5 6 1	0 0 0 0 0 0 0 0 0 0 0 0 0 0 0 0 0 0 0	nce Pct857 .800 .714 .714 .429 .333 .167 .000 .714 .857 .857 .857 .813 .571 .500 .429 .167 .143	Ov W 8 6 8 8 4 3 2 1 Ov W 9 6 4 5 4 3 3	era L 2 3 3 2 6 7 8 9 era L 1 4 6 5 7 7 6 8	0 0 0 0 0 0 0 0 0 0 0 0 0 0 0 0 0 0 0	Pct	Colorado A&M Denver Utah Utah State BYU Utah Colorado A&M Denver Utah State BYU Wyoming Utah Denver Utah State Colorado A&M Wyoming	V 5 4 2 2 1 1 0
	Colorado A&M Utah Wyoming Denver Utah State Montana New Mexico BYU Denver Wyoming Utah State New Mexico Utah Colorado A&M Montana BYU Utah	W 6 4 5 5 3 2 1 0 CO W 6 5 4 3 3 3 1 1 CO W 5	nfe L 1 1 2 2 4 4 5 7 11 1 3 3 3 4 5 6 11 nfe L 0	0 0 0 0 0 0 0 0 0 0 0 0 0 0 0 0 0 0 0	nce Pct857 .800 .714 .714 .429 .333 .167 .000 .714 .500 .61 .620 .631 .67 .633 .67 .631 .67 .631 .67 .631 .67 .631 .67 .631 .67 .631 .67 .631 .67 .631 .67 .631 .67 .631 .67 .631 .67 .631 .67 .631 .67 .631 .67 .631 .67 .631 .67 .631 .67 .631 .67 .631 .631 .631 .631 .631 .631 .631 .631	Ov W 8 6 8 8 4 3 2 1 1 Ov W 9 6 4 5 4 3 3 1 1 Ov W 8	era L 2 3 2 6 7 8 9 era L 1 4 6 5 7 7 6 8 8	0 0 0 0 0 0 0 0 0 0 0 0 0 0 0 0 0 0 0	Pct	Colorado A&M Denver Utah Utah State BYU Utah Colorado A&M Denver Utah State BYU Wyoming Utah Denver Utah State Colorado A&M Denver Utah State Colorado Colorado A&M	V 5 4 2 2 1 1 0 5 5 4 2 2 1 1 0 Con W 6 3 3 3 3 2
	Colorado A&M Utah Wyoming Denver Utah State Montana New Mexico BYU Denver Wyoming Utah State New Mexico Utah Colorado A&M Montana BYU Utah Utah Utah State	W 6 4 5 5 3 2 1 0 CO W 6 5 4 3 3 3 1 1 CO W 5 5 5	nfe L 1 1 2 2 4 4 5 7 1 1 3 3 3 4 5 6 1 1 1 0 2	0 0 0 0 0 0 0 0 0 0 0 0 0 0 0 0 0 0 0	Pct	Ov W 8 6 8 8 4 3 2 1 Ov W 9 6 4 5 4 3 3 1 Ov W 8 8	era L 2 3 3 2 6 7 8 9 era L 1 4 6 5 7 7 6 8 era L 2 3	II	Pct	Colorado A&M Denver Utah Utah State BYU Utah Colorado A&M Denver Utah State BYU Wyoming Utah Denver Utah State Colorado A&M Wyoming	V 5 4 2 2 1 1 0
	Colorado A&M Utah Wyoming Denver Utah State Montana New Mexico BYU Denver Wyoming Utah State New Mexico Utah Colorado A&M Montana BYU Utah Utah Utah State Wyoming	W 6 4 5 5 3 2 1 0 CO W 6 5 4 3 3 3 1 1 CO W 5 5 4	nfe L 1 1 2 2 4 4 5 7 11 1 3 3 3 4 5 6 11 nfe L 0 2 2	0 0 0 0 0 0 0 0 0 0 0 0 0 0 0 0 0 0 0	Pct857 .800 .714 .429 .333 .167 .000 .714 .500 .500 .429 .167 .143 .642	Ov. W 8 6 8 8 4 3 2 1 Ov. W 9 6 4 5 4 3 3 1 Ov. W 8 8 8 5	era L 2 3 3 2 6 7 8 9 era L 1 4 6 5 7 7 6 8 era L 2 3 4	III	Pct	Colorado A&M Denver Utah Utah State BYU Utah Colorado A&M Denver Utah State BYU Wyoming Utah Denver Utah State Colorado A&M Wyoming	V 5 4 2 2 1 1 0 Con W 6 3 3 3 2 2 1 Con
	Colorado A&M Utah Wyoming Denver Utah State Montana New Mexico BYU Denver Wyoming Utah State New Mexico Utah Colorado A&M Montana BYU Utah Utah Utah State	W 6 4 5 5 3 2 1 0 CO W 6 5 4 3 3 3 1 1 CO W 5 5 5	nfe L 1 1 2 2 4 4 5 7 1 1 3 3 3 4 5 6 1 1 1 0 2	0 0 0 0 0 0 0 0 0 0 0 0 0 0 0 0 0 0 0	Pct	Ov W 8 6 8 8 4 3 2 1 Ov W 9 6 4 5 4 3 3 1 Ov W 8 8	era L 2 3 3 2 6 7 8 9 era L 1 4 6 5 7 7 6 8 era L 2 3 4 3	II	Pct	Colorado A&M Denver Utah Utah State BYU Utah Colorado A&M Denver Utah State BYU Wyoming Utah Denver Utah State Colorado A&M Wyoming	V 5 4 2 2 1 1 0
	Colorado A&M Utah Wyoming Denver Utah State Montana New Mexico BYU Denver Wyoming Utah State New Mexico Utah Colorado A&M Montana BYU Utah Utah State Wyoming New Mexico Colorado A&M Montana	W 6 4 5 5 3 2 1 0 Co W 6 5 4 3 3 3 1 1 Co W 5 5 4 3 3 2	nfe L 1 1 2 2 4 4 5 7 1 1 3 3 3 4 5 6 1 nfe L 0 2 2 4 4	0 0 0 0 0 0 0 0 0 0 0 0 0 0 0 0 0 0 0	nce Pct857 .800 .714 .714 .429 .333 .167 .000 .714 .857 .833 .571 .500 .500 .429 .167 .143 .714 .714 .714 .714 .714 .714 .714 .714	Ov W 8 6 8 8 4 3 2 1 Ov W 9 6 4 5 4 3 3 1 Ov W 8 8 5 5 4 3	era L 2 3 3 2 6 7 8 9 era L 2 3 4 3 5 5	0 0 0 0 0 0 0 0 0 0 0 0 0 0 0 0 0 0 0	Pct800 .400 .300 .200 .100 .400 .364 .300 .333 .111	Colorado A&M Denver Utah Utah State BYU Utah Colorado A&M Denver Utah State BYU Wyoming Utah Denver Utah State Colorado Colorado A&M Wyoming BYU Utah State Denver	W 5 4 2 2 1 0 Con W 6 3 3 3 2 2 1 Con W 4 4
	Colorado A&M Utah Wyoming Denver Utah State Montana New Mexico BYU Denver Wyoming Utah State New Mexico Utah Colorado A&M Montana BYU Utah Utah State Wyoming New Mexico Colorado A&M Montana BYU	W 6 4 5 5 3 2 1 0 CO W 6 5 4 3 3 3 1 1 CO W 5 5 4 3 3 2 1	nfe L 1 1 2 2 4 4 5 7 1 1 1 3 3 3 4 5 6 1 nfe L 0 2 2 4 4 5	0 0 0 0 0 0 0 0 0 0 0 0 0 0 0 0 0 0 0	nce Pct857 .800 .714 .714 .429 .333 .167 .000 .714 .857 .833 .571 .500 .500 .429 .167 .143 .714 .714 .714 .714 .714 .714 .714 .714	Ov W 86 88 43 21 Ov W 96 45 43 31 Ov W 88 85 55 43 22	era L 2 3 3 2 6 7 8 9 era L 2 3 4 3 5 5 7	0 0 0 0 0 0 0 0 0 0 0 0 0 0 0 0 0 0 0	Pct800 .400 .300 .200 .100 .500 .364 .300 .333 .111	Colorado A&M Denver Utah Utah State BYU Utah Colorado A&M Denver Utah State BYU Wyoming Utah Denver Utah State Colorado Colorado A&M Wyoming BYU Utah State Colorado Colorado A&M Utah Utah Colorado A&M Utah C	W 5 4 2 2 1 0 Con W 6 3 3 3 2 2 1 Con W 4 4 4 4
	Colorado A&M Utah Wyoming Denver Utah State Montana New Mexico BYU Denver Wyoming Utah State New Mexico Utah Colorado A&M Montana BYU Utah Utah State Wyoming New Mexico Colorado A&M Montana	W 6 4 5 5 3 2 1 0 Co W 6 5 4 3 3 3 1 1 Co W 5 5 4 3 3 2	nfe L 1 1 2 2 4 4 5 7 1 1 3 3 3 4 5 6 1 nfe L 0 2 2 4 4	0 0 0 0 0 0 0 0 0 0 0 0 0 0 0 0 0 0 0	nce Pct857 .800 .714 .714 .429 .333 .167 .000 .714 .857 .833 .571 .500 .500 .429 .167 .143 .714 .714 .714 .714 .714 .714 .714 .714	Ov W 8 6 8 8 4 3 2 1 Ov W 9 6 4 5 4 3 3 1 Ov W 8 8 5 5 4 3	era L 2 3 3 2 6 7 8 9 era L 2 3 4 3 5 5	0 0 0 0 0 0 0 0 0 0 0 0 0 0 0 0 0 0 0	Pct800 .400 .300 .200 .100 .400 .364 .300 .333 .111	Colorado A&M Denver Utah Utah State BYU Utah Colorado A&M Denver Utah State BYU Wyoming Utah Denver Utah State Colorado Colorado A&M Wyoming BYU Utah State Denver	W 5 4 2 2 1 0 Con W 6 3 3 3 2 2 1 Con W 4 4

		1		79				
				nce	Ov			_
	W		<u>T</u>	Pct.	W	L	T	Pct.
Utah New Mexico	5 5	0	0	1.000	6 7	3	1	.667 .778
Colorado A&M	5	2	0	.714	6	4	0	.600
Wyoming	4	3	Ö	.571	5	4	Ö	.556
BYU	3	4	0	.429	4	6	0	.400
Utah State	3	4	0	.429	3	7	1	.318
New Mexico	2	4	0	.333	5	6	0	.454
Montana	1	4	0	.200	2	7	0	.222
	<u></u>	nfo		기기 nce	Ov		Ш	-
	W			Pct.	W			Pct.
Utah	4	1	0	.800	7	4	0	.636
Wyoming	5	1	1	.786	7	2	1	.750
Denver	4	3	0	.571	6	4	0	.600
Colorado A&M BYU	3	3	1	.500	5	4	1	.550
Utah State	2	3	1	.417 .357	6 3	3 5	1	.650 .388
New Mexico	2	4	0	.333	5	6	0	.454
Montana	1	4	0	.200	2	7	0	.222
		Л	E)	3 (1)				
		nfe	ere	nce	Ov			-
Wyoming	<u>W</u>	<u>L</u>	<u>T</u>	Pct. 1.000	W 10	0	_ <u>T</u>	Pct.
1.000	٦	Ů	٠	1.000	10	٠	٠	
Colorado A&M	4	1	0	.800	6	3	0	.667
Denver	2	2	1	.500	2	7	1	.250
Utah BYU	1	2	2	.400	2	4	3	.388
Utah State	0	5	0	.000	2	5 9	0	.181
Otan State	U	1	<u> </u>	.000 4	2	9	U	.101
	Co		$\overline{}$	nce	Ov	era	II	
	W			Pct.	W			Pct.
Wyoming	5	0	0	1.000	9	1	0	.900
Colorado A&M	4	1	0	.800	9	1	0	.900
Denver Utah	2	2	0	.500 .400	4 2	6 7	0 1	.400 .250
Utah State	1	3	0	.250	3	7	0	.300
BYU	Ö	5	0	.000	0	11	-	.000
		I	94	48				
				nce	Ov			
Utah	W		<u>T</u>	Pct. 1.000	<u>W</u>	<u>L</u> 1	<u>T</u>	Pct.
Colorado A&M	5 4	0	0	.800	8	2	0	.850
Denver		2	0	.500	4	5	1	.450
Utah State	2	3	0	.400	5	6	Ö	.455
BYU							0	.455
DIO	1	3	0	.250	5	6	U	. 755
Wyoming	1 0	5	0	.250 . 000	5 4	6 5	0	
	0	5 ¶	0 <u>=</u>]4	.250 . 000	4	5	0	
	0 Co	5 ¶ nfe	0 <u>:</u>	.250 .000 .77 nce	4 Ov	5 era	0	.444 _
	0	5 ¶	0 <u>=</u>]4	.250 . 000	4	5	0	
Wyoming	0 Co W 6 3	5 nfe L 0 2	0 erei T	.250 .000 .77 nce Pct. 1.000 .583	4 Ov W	5 era L	0 III T	.444 - <u>Pct.</u>
Utah Denver Utah State	0 W 6 3	5 nfe L 0 2 3	0 erei T 0 1 0	.250 .000 .77 nce Pct. 1.000 .583 .500	Ov W 8 4 6	5 era L 1 4	0 III T 0 1	.444 - .888 .500 .600
Utah Denver Utah State Colorado	0 W 6 3 3	5 nfe L 0 2 3 3	0 erei T 0 1 0	.250 .000 .77 nce Pct. 1.000 .583 .500	Ov W 8 4 6 4	5 era L 1 4 4 5	0 III T 0 1 0 0	.444 Pct. .888 .500 .600 .444
Utah Denver Utah State Colorado Colorado A&M	0 W 6 3 3 2	5 nfe L 0 2 3 3	0 rei T 0 1 0 0	.250 .000 	Ov W 8 4 6 4 5	5 era 1 4 4 5 4	0 III T 0 1 0 0	.444 - .888 .500 .600 .444 .550
Utah Denver Utah State Colorado Colorado A&M Wyoming	0 W 6 3 3 2 2	5 nfe L 0 2 3 3 4	0 erei T 0 1 0 0 1 0	.250 .000 .77 nce Pct. 1.000 .583 .500 .500 .417	Ov W 8 4 6 4 5 4	5 L 1 4 4 5 4 5	0 III T 0 1 0 0 1 0	.444 - .888 .500 .600 .444 .550
Utah Denver Utah State Colorado Colorado A&M	0 W 6 3 3 2	5 nfe L 0 2 3 3 4 5	0 erei T 0 1 0 0 1 0	.250 .000 	Ov W 8 4 6 4 5	5 era 1 4 4 5 4	0 III T 0 1 0 0	.444 - .888 .500 .600 .444 .550
Utah Denver Utah State Colorado Colorado A&M Wyoming	0 W 6 3 3 2 2	5 nfe L 0 2 3 3 4 5	0 erei T 0 1 0 0 1 0	.250 .000 .000 .77 nce Pct. 1.000 .583 .500 .500 .417 .333 .167	Ov W 8 4 6 4 5 4 3	5 era L 1 4 5 4 5 7	0 III T 0 1 0 0 1 0	.444 - .888 .500 .600 .444 .550
Utah Denver Utah State Colorado Colorado A&M Wyoming	0 W 6 3 3 2 2	5 nfe L 0 2 3 3 4 5	0 erei T 0 1 0 0 1 0	.250 .000 	Ov W 8 4 6 4 5 4	5 era L 1 4 5 4 5 7	0 III T 0 1 0 0 1 0	.444 - .888 .500 .600 .444 .550 .444 .300
Utah Denver Utah State Colorado Colorado A&M Wyoming	Co W 6 3 3 2 2 1	5 nfe L 0 2 3 3 4 5 nfe L 1	0 erei T 0 1 0 0 1 0 0 0 1 erei T	.250 .000 .77 nce Pct. 1.000 .583 .500 .500 .417 .333 .167 	Ov W 8 4 6 4 5 4 3 Ov W 7	5 era L 2	0 III T 0 1 0 0 1 0 0	.444 888 .500 .600 .444 .550 .444 .300 750
Utah Denver Utah State Colorado A&M Wyoming BYU Utah State Denver	Co W 6 3 3 2 2 1	5 nfe L 0 2 3 3 4 5 nfe L 1	0 2 rei 1 0 0 0 0 0 0 1 0 rei T 1 1	.250 .000 .77 nce Pct. 1.000 .583 .500 .500 .417 .333 .167 	Ov W 8 4 6 4 5 4 3 Ov W	5 era L 2 5	0 III T 0 0 0 0 0 1 0 0	.444 - .888 .500 .600 .444 .550 .444 .300 - Pct. .750 .500
Utah Denver Utah State Colorado Colorado A&M Wyoming BYU Utah State Denver Utah	0 W 6 3 3 2 2 1	5 nfe L 0 2 3 3 4 5 nfe L 1 1 2	0 2 erei 7 0 1 0 0 0 1 0 0 0 1 1 1 0 0 1 1 1 0 1	.250 .000 	Ov W 8 4 6 4 5 4 3 Ov W 7 5 8	5 era 1 4 5 4 5 7 era 2 5 3	0 III T 0 1 0 0 1 0 0	.444 .888 .500 .600 .444 .550 .444 .300 - .750 .500 .727
Utah Denver Utah State Colorado A&M Wyoming BYU Utah State Denver Utah Colorado	0 W 6 3 3 2 2 1 Co W 4 4 4 4 3	5 nfe L 0 2 3 3 4 5 nfe L 1 1 2 2	0 2 rei 1 0 0 0 1 0 0 0 2 rei 1 1 0 1 1 0 0	.250 .000 .277 nce Pct. 1.000 .583 .500 .417 .333 .167 .750 .750 .667	Ov W 8 4 6 4 5 4 3 Ov W 7 5 8 5	5 era L 2 5 3 4	0 11 0 0 0 1 0 0 0	.444 .888 .500 .600 .444 .550 .444 .300 - .750 .500 .727 .550
Utah Denver Utah State Colorado Colorado A&M Wyoming BYU Utah State Denver Utah	0 W 6 3 3 2 2 1	5 nfe L 0 2 3 3 4 5 nfe L 1 1 2	0 1 0 1 0 0 1 0 0 0 1 1 1 1 1 0 1 1 0 0 1 1 1 1 0 1	.250 .000 	Ov W 8 4 6 4 5 4 3 Ov W 7 5 8	5 era 1 4 5 4 5 7 era 2 5 3	0 III T 0 1 0 0 1 0 0	.444 .888 .500 .600 .444 .550 .444 .300 - .750 .500 .727

				194				-		
No fe	ootl	bal	_	Norld	War	II)				
南京中央1	Co	_	$\overline{}$	nce	Ov	era	II			
	W	L	T	Pct.	W	L	T	Pct.		
Utah	5	1	0	.833	6	3	0	.666		
Colorado Denver	5 3	1	0	.833 .583	7 6	2	0 1	.777 .650		
Utah State	2	3	1	.416	6	3	1	.650		
Colorado State	2	3	0	.400	4	3	0	.571		
BYU	1	4	0	.200	2	5	0	.286		
Wyoming	1	5 ¶	0 <u> </u>	.166 <mark>ДД</mark>	3	5	0	.375		
	Col			nce	Ov	era	Ш	_		
	W	L	Т	Pct.	W	L	т	Pct.		
Utah	4	0	2	.833	6	0	2	.875		
BYU	3	1	2	.666	4	3	2	.625		
Denver Colorado	3	1	2	.666 .583	4 3	3 4	2	.625 .483		
Colorado State	3	2	1	.583	4	2	1	.643		
Wyoming	1	5	0	.166	2	7	1	.250		
Utah State	0	6	0	.000	0	8	0	.000		
		1	$\overline{}$	40			7	_*		
				nce		era				
Utah	W 5	<u>L</u>	T	.833	W	<u>L</u>	T	Pct. .777		
Colorado	4	1	0	.750	7 5	3	1	.611		
Denver	4	1	1	.750	7	2	1	.750		
BYU	2	3	1	.417	2	4	2	.375		
Utah State	2	4	0	.333	2	5	1	.312		
Colorado State Wyoming	1	3	2	.333	3	5 7	2	.400 .1 66		
Try on mig		A		3F)		۲,	i.			
	Co	_		nce	Ov	era	II	98.		
	W	L	T	Pct.	W	L	T	Pct.		
Colorado	5	1	0	.833	5	3	0	.625		
Utah Denver	4 3	1	1	.750 .583	6 5	1 3	2	.722 .611		
BYU	2	2	2	.500	5	2	2	.666		
Utah State	2	3	1	.416	3	4	1	.437		
Colorado State	2	4	0	.333	2	7	0	.222		
Wyoming	0	5	1	.083	0	7	1	.063		
		1		<u> </u>				:		
			re	nce Pct.		era L		Pct.		
Utah	4	0	2	.833	7	1	2	.800		
Colorado	3	2	1	.583	3	4	1	.483		
BYU	3	2	1	.583	4	3	1	.563		
Denver Utah State	3	2	1	.583 .500	4 4	4	1 0	.500		
Wyoming	1	4	1	.250	2	5	1	.417		
Colorado State	0	4	2	.166	1	5	2	.250		
								1.00		

ALL-TIME CONFERENCE STANDINGS

ROCKY MOUNTAIN ATHLETIC CONFERENCE

1 %		11	9	437/				
V 4	Со	nfe	re	nce	Ov	era	II	
	W	L	T	Pct.	W	L	Τ	Pct.
Colorado	7	0	0	1.000	8	1	0	.888
Western State	3	1	0	.750	5	3	0	.625
Denver	5	2	0	.714	6	3	0	.667
Utah	5	2	0	.714	5	3	0	.625
BYU	5	2	0	.714	6	3	0	.667
Colorado College	3	3	0	.500	5	4	0	.555
Utah State	2	4	1	.357	2	4	2	.375
Wyoming	2	4	0	.333	3	5	0	.375
N. Colorado	2	4	0	.333	2	6	0	.250
Colorado Mines	1	5	0	.166	2	5	0	.286
Colorado State	1	6	0	.143	1	7	0	.125
Montana State	0	3	1	.125	3	4	1	.437
		\mathbf{q}		70				

		Co	nfe	ere	nce	Ov	era	Ш	
	_	W	L	Т	Pct.	W	L	Т	Pct.
	Utah State	6	0	1	.857	7	0	1	.938
	Denver	6	1	1	.813	7	1	1	.833
	Utah	5	2	0	.714	6	3	0	.667
	Colorado	4	2	0	.667	4	3	0	.571
	N. Colorado	4	3	0	.571	5	4	0	.556
	BYU	4	4	0	.500	4	5	0	.444
	Colorado State	3	4	1	.438	4	4	1	.500
	Colorado College	3	4	0	.429	3	4	1	.438
	Wyoming	2	4	1	.357	2	5	1	.313
	Montana State	1	4	0	.200	3	5	0	.375
	Western State	1	5	0	.167	1	6	0	.143
	Colorado Mines	0	6	0	.000	2	6	0	.250
			4 1		77 -				

		<u> </u>						_
	Co	nfe	re	nce	Ov	era		
8.	W	L	Т	Pct.	W	L	Τ	Pct.
Colorado	5	1	0	.833	5	4	0	.556
Utah State	5	1	1	.786	5	2	1	.688
Utah	4	1	1	.750	4	3	1	.563
Denver	5	2	0	.714	6	3	0	.667
N. Colorado	2	1	0	.667	4	3	0	.571
Colorado College	4	2	1	.643	4	3	1	.563
BYU	3	4	0	.429	4	4	0	.500
Wyoming	3	4	0	.429	4	4	0	.500
Colorado State	2	4	1	.357	3	4	1	.438
Montana State	1	5	0	.166	2	6	1	.278
Colorado Mines	1	6	0	.143	1	6	0	.167
Western State	0	4	0	.000	1	6	0	.167
		1		343				

								_
	Co	nfe	re	nce	Ov			
	W	L	Т	Pct.	W	L	Т	Pct.
Colorado	6	_1	0	.857	6	1	2	.778
N. Colorado	6	1	0	.857	6	1	0	.857
Colorado State	6	1	1	.813	6	2	1	.722
Utah State	5	1	1	.786	5	1	1	.786
Utah	4	2	0	.667	5	3	0	.625
Denver	4	4	0	.500	5	5	1	.500
BYU	3	5	0	.375	4	5	0	.444
Wyoming	2	4	0	.333	3	5	0	.375
Colorado Mines	1	6	0	.143	1	6	0	.143
Colorado College	1	6	0	.143	1	7	0	.125
Western State	0	3	0	.000	2	5	0	.286
Montana State	0	4	0	.000	2	5	0	.286

		1	9	33				_ ''
	Co	nfe	ere	nce	Ov	era		
	W	L	Т	Pct.	W	L	Τ	Pct.
Utah	5	1	0	.833	5	3	0	.625
Colorado State	5	1	1	.786	5	1	1	.786
Denver	5	1	1	.786	5	3	1	.611
Colorado	5	2	0	.714	7	2	0	.778
BYU	5	3	0	.625	5	4	0	.556
Utah State	4	3	0	.571	4	4	0	.500
N. Colorado	3	3	0	.500	4	3	0	.571
Colorado College	2	4	1	.357	2	5	1	.313
Montana State	1	3	0	.250	3	5	0	.375
Colorado Mines	1	5	0	.167	1	5	0	.167
Wyoming	1	6	1	.188	2	6	1	.278
Western State	0	5	0	.000	0	5	0	.000
		1	9	32				_
	<u></u>	nfc	ro	nce	Ov	ora	ш	

		П		<u> </u>				_
	Со	nfe	re	nce	Ov	era	П	
	W	L	Т	Pct.	W	L	Τ	Pct.
Utah	6	0	0	1.000	6	1	1	.813
BYU	5	1	0	.833	8	1	0	.889
Denver	4	1	1	.750	4	3	1	.563
Colorado College	5	2	0	.714	5	2	0	.714
Colorado State	4	3	1	.563	4	3	1	.563
Utah State	3	3	0	.500	4	4	0	.500
Colorado	2	4	0	.333	2	4	0	.333
Wyoming	1	4	1	.250	2	6	1	.277
Colorado Mines	1	5	0	.167	1	7	0	.125
Montana State	0	3	0	.000	3	3	1	.500
Western State	0	5	0	.000	1	5	0	.167
N. Colorado*	2	1	1	.500	4	2	1	.643
*Northern Colora	do i	nel	igib	le for tit	tle			
		$\overline{}$						

				<u>- 15 (-</u>				_
	Co	nfe	ere	nce	Ov	era		
	W	L	Т	Pct.	W	L	Т	Pct.
Utah	6	0	0	1.000	7	2	0	.778
Utah State	5	2	0	.714	6	2	0	.750
Colorado State	5	2	0	.714	5	4	0	.556
Colorado	3	2	0	.600	5	3	0	.625
Wyoming	3	2	0	.600	6	4	0	.600
Colorado College	4	3	0	.571	4	4	0	.500
BYU	2	3	0	.400	4	4	0	.500
Denver	3	5	0	.375	4	6	0	.400
N. Colorado	2	4	1	.357	2	4	1	.357
Western State	1	5	0	.200	1	6	0	.143
Colorado Mines	0	4	1	.100	1	5	1	.214
Montana State	0	2	0	.000	1	5	1	.214
		1	9	₹ }(∏				

		_	$\overline{}$	$\overline{}$				
	Co	nfe	ere	nce	Ov	era		
	W	L	Т	Pct.	W	L	Т	Pct.
Utah	7	0	0	1.000	8	0	0	1.000
Colorado	5	1	1	.786	6	1	1	.813
BYU	4	1	1	.750	5	2	4	.636
Denver	4	3	0	.571	5	4	0	.556
Montana State	1	1	0	.500	6	3	0	.667
N. Colorado	2	2	3	.500	2	2	3	.500
Colorado State	3	3	1	.500	3	5	1	.389
Utah State	3	4	1	.438	3	5	1	.389
Colorado College	2	4	2	.375	2	4	2	.375
Wyoming	1	5	1	.214	2	5	1	.313
Colorado Mines	1	4	0	.200	1	5	0	.167
Western State	0	5	0	.500	0	6	0	.000

116746											
J. P.	Co	nfe	re	nce	Ov	era					
1969	W	L	Т	Pct.	W	L	Т	Pct.			
Utah	6	0	0	1.000	7	0	0	1.000			
Colorado	4	1	1	.750	5	1	1	.786			
Denver	4	1	1	.750	5	1	1	.786			
Montana State	2	1	0	.667	6	2	0	.750			
BYU	4	2	0	.667	5	3	0	.625			
N. Colorado	3	2	0	.600	4	3	0	.571			
Colorado College	4	3	0	.571	4	3	0	.571			
Colorado State	4	4	0	.500	5	4	0	.556			
Utah State	3	4	0	.429	3	4	0	.429			
Colorado Mines	1	5	0	.167	2	5	0	.286			
Western State	0	5	0	.000	2	5	0	.286			
Wyoming	0	7	0	.000	1	7	0	.125			
		1	9	28				_			
	Co	Ov	era	П							

	Co	nfe	re	nce	Ov			
	W	L	Т	Pct.	W	L	Т	Pct.
Utah	4	0	1	.900	5	0	2	.857
Colorado	5	1	0	.833	5	1	0	.833
Colorado State	6	2	0	.750	6	2	0	.750
Utah State	4	2	1	.643	5	3	1	.611
Colorado College	5	3	0	.625	5	3	0	.625
Montana State	3	2	0	.600	4	4	1	.500
Denver	3	4	1	.438	4	4	1	.500
N. Colorado	3	4	0	.429	4	4	0	.500
Colorado Mines	2	4	0	.333	2	5	0	.286
BYU	1	3	1	.300	3	3	1	.500
Wyoming	0	5	0	.000	2	7	0	.222
Western State	0	6	0	.000	0	7	0	.000
		1		הה				

Conference Overall										
64	W	L	Т	Pct.	W	L	Т	Pct.		
Colorado State	7	1	0	.875	7	1	0	.875		
Denver	5	1	0	.833	5	2	0	.714		
Colorado College	5	2	0	.714	6	2	0	.750		
Montana State	3	1	0	.750	4	4	0	.500		
Utah	3	1	1	.700	3	3	1	.500		
Colorado	4	4	0	.500	4	5	0	.444		
Utah State	3	3	1	.500	3	4	1	.438		
BYU	2	4	0	.333	2	4	1	.357		
Colorado Mines	2	5	0	.286	2	5	0	.286		
Wyoming	1	4	0	.200	4	5	0	.444		
Western State	1	5	0	.167	1	6	0	.143		
N. Colorado	1	6	0	.143	2	7	0	.222		
4000										

		Coi	nfe	re	nce	Ov	era	II	
		W	L	Т	Pct.	W	L	Т	Pct.
	Utah	5	0	0	1.000	7	0	0	1.000
)	Montana State	4	0	0	1.000	4	2	1	.643
	Utah State	4	1	2	.714	5	1	2	.750
	Colorado State	5	2	0	.714	6	2	1	.722
	Colorado College	5	2	0	.714	5	2	0	.714
	N. Colorado	3	3	0	.500	6	4	0	.600
	Denver	4	4	0	.500	4	4	0	.500
4	Wyoming	1_	2	2	.400	2	4	2	.375
	Colorado	2	5	1	.313	3	5	1	.389
	BYU	1	4	1	.250	1	5	1	.214
	Colorado Mines	1	5	0	.167	1	6	0	.143
	Western State	0	7	0	.000	1	8	0	.111



RECORDS & HISTORY

ALL-TIME CONFERENCE STANDINGS

	And)	– ų	J	<u> </u>	•	
· ·		ก		ا ا	1			
A -	<u></u>	nfo		nce	Ov	0		_
47	W	nre L	T	Pct.	W	era L	T	Pct.
Colorado State	8	0	0	1.000	9	1	0	.900
Utah	5	1	0	.833	6	2	0	.750
Utah State	5	1	0	.833	6	1	0	.857
Colorado	5	2	0	.714	6	3	0	.667
Wyoming	4	3	0	.571	6	3	0	.667
BYU	3	3	0	.500	3	3	0	.500
Colorado College	4	4	0	.500	5	4	1	.550
Western State	2	4	0	.333	3	4	0	.429
Colorado Mines	2	6	0	.250	2	7	0	.222
Montana State	1	4	0	.200	6	5	0	.545
Denver	1	6	0	.143	1	6	0	.143
N. Colorado	0	6	0	.000	2	6	1	.278
9		П	9	744				_
	Co	nfe	re	nce	Ov	era	Ш	
	W	L	T	Pct.	W	L	T	Pct.
Colorado	5	0	1	.917	8	1	1	.850
Colorado State	4	2	0	.667	4	2	0	.667
Montana State	2	1	1	.625	5	1	1	.786
Utah State	3	2	1	.583	4	2	1	.625
Denver	3	2	2	.571	4	2	2	.625
Colorado College	4	3	0	.571	5 3	3 4	0	.625
Utah Colorado Mines	2	4	1	.500 .438	3 4	4	1	.438 .500
BYU	3 1	3	1	.300	2	3	1	.417
Wyoming	2	6	0	.2 50	2	6	0	.250
	_	-	_		_			
N. Colorado	0	4	0	.000	2	6	0	.250

WENDY, VY	Co	nfe	ere	nce	Ov	era				
	W	L	Т	Pct.	W	L	Т	Pct.		
Colorado	8	0	0	1.000	9	0	0	1.000		
Colorado College	5	1	1	.786	6	1	1	.813		
Colorado State	5	1	1	.786	5	2	1	.689		
Utah State	4	2	0	.667	5	2	0	.689		
Denver	4	3	0	.571	6	3	0	.667		
Utah	2	3	0	.400	4	3	0	.571		
Montana State	1	2	0	.333	5	4	0	.556		
BYU	1	5	0	.167	2	5	0	.286		
Colorado Mines	1	5	0	.167	2	5	0	.286		
N. Colorado	0	2	0	.000	2	3	1	.417		
Wyoming	0	7	0	.000	0	8	0	.000		
		$\overline{}$								

: 3/	Со	nfe	re	nce	Ov				
	W	L	Т	Pct.	W	L	Т	Pct.	
Utah	5	0	0	1.000	7	1	0	.938	
Colorado State	5	1	1	.786	5	2	1	.688	
Denver	4	1	1	.750	6	1	1	.813	
Colorado Mines	4	2	1	.643	4	2	1	.643	
Utah State	3	3	0	.500	5	4	0	.556	
Colorado	3	3	0	.500	4	4	0	.500	
Colorado College	2	3	1	.417	3	3	1	.500	
BYU	1	4	0	.200	1	5	0	.167	
Montana State	0	1	0	.000	4	4	0	.500	
New Mexico	0	2	0	.000	3	4	0	.429	
Wyoming	0	7	0	.000	1	8	0	.111	
* ** 4000									

16921											
Conference Overall											
. A.A. L. W.	W	L	Т	Pct.	W	L	Т	Pct.			
Utah State	3	0	0	1.000	7	1	0	.875			
Colorado	4	0	1	.900	4	1	1	.750			
Utah	2	1	1	.625	3	2	1	.583			
Denver	2	2	1	.500	4	2	1	.643			
Colorado State	2	2	1	.500	2	3	1	.417			
Colorado College	2	4	0	.333	4	4	0	.500			
Wyoming	1	3	2	.333	1	4	2	.290			
Colorado <mark>Mine</mark> s	1	5	0	.167	1	5	9	.167			

I			1	9	21				_ ``
		Co	nfe	rei	nce	Ove	II		
		W	L	Т	Pct.	W	L	Т	Pct.
	Colorado State	5	0	1	.917	6	1	1	.813
	Colorado College	4	1	1	.750	5	1	1	.786
	Colorado	3	1	2	.667	4	1	2	.714
	Utah State	2	1	0	.667	4	2	1	.643
	Denver	2	3	0	.400	3	4	0	.429
	Utah	1	2	1	.375	1	5	1	.214
	Wyoming	1	4	1	.250	4	5	1	.450
1919									
		Col	nfe	rei	nce	Ove	era	II	

	Co	ere	nce	Ov	era			
	W	L	Т	Pct.	W	L	Τ	Pct.
Colorado State	6	1	0	.857	7	1	0	.875
Utah	3	1	0	.750	5	2	0	.714
Colorado College	3	1	1	.700	4	2	1	.643
Utah State	2	2	0	.500	5	2	0	.714
Wyoming	2	2	0	.500	3	5	0	.375
Colorado	2	3	1	.417	2	3	1	.417
Denver	0	4	1	.100	1	5	1	.214
Colorado Mines	0	4	1	.100	0	4	3	.214
		1		$\mathbf{q}_{\mathbf{\Omega}}$				

	Co	nfe	ere	nce	Ov	era				
	W	L	T	Pct.	W	L	Т	Pct.		
Colorado Mines	2	0	0	1.000	4	0	0	1.000		
Denver	3	1	0	.750	3	2	0	.600		
Colorado	1	2	0	.333	2	3	0	.400		
Colorado College	1	2	0	.333	1	2	0	.333		
Colorado State	0	2	0	.000	0	2	0	.000		
(Wyoming played no games due to an influenza epidemic)										

		<u>11</u>		<u>לנו</u>				_
	Conference			Overall				
	W	L	Т	Pct.	W	L	Τ	Pct.
Denver	5	0	0	1.000	9	0	0	1.000
Utah State	4	0	0	1.000	7	0	1	.938
Colorado	4	2	0	.667	6	2	0	.750
Colorado Mines	3	2	0	.600	5	3	0	.625
Colorado College	2	3	0	.400	3	3	0	.500
Utah	2	3	0	.400	2	4	0	.333
Wyoming	1	4	0	.200	3	4	0	.429
Colorado State	0	7	0	.000	0	7	1	.063

	Conference			Ov	Overall			
	W	L	Т	Pct.	W	L	Т	Pct.
Colorado State	6	0	1	.929	6	0	1	.929
Colorado College	4	1	0	.800	6	1	0	.857
Denver	3	2	0	.600	4	2	1	.643
Utah	2	2	0	.500	3	2	0	.600
Colorado Mines	2	2	1	.500	3	2	1	.583
Wyoming	1	4	0	.200	1	4	0	.200
Colorado	1	5	0	.167	1	5	1	.214
Utah State	0	3	0	.000	1	5	1	.214



UW ASSITANT COACHES

WYOMING ASSISTANT FOOTBALL COACHES THROUGH THE YEARS

(The following list began with the 1947 season, when such records began to be kept.)

Alford, Aaron, 2002 Applewhite, Bryan, 2003-08 Arnsparger, David, 2001 Arroyo, Marcus, 2009-10

Bailey, Bob, 1979-80
Bailey, John W., 1947-52
Baker, Bill, 1962-70
Barone, Clancey, 1997-99
Barrett, Steve, 1977
Bath, Mike, 2014-18
Bohl, Aaron, 2020-present
Bossard, Bryan, 2000-01
Boyd, Benny, 2020-present
Brandon, Gregg, 1987-90, 2011-12
Bratkowski, Bob, 1986
Bray, Craig, 1986
Bray, Craig, 1986
Bray, Craig, 1986
Brown, David, 2014
Brown, Greg, 1987-88
Brown, Sterling, 1977-79
Bruning, Scott, 1990
Burke, Tim, 1995-96
Burns, Kenni, 2014
Burns, Rusty, 2000-01
Burtnett, Leon, 1972-73
Butterfield, Dave, 1987-94
Byleveld, Justin, 2000-02

Cafego, George, 1949-52
Cain, Jamar, 2013
Calloway, Neil, 1980
Chaney, Jim, 1994-96
Cockerham, Bill, 1988-90
Cockhill, Bill, 2003-07
Coffman, Leonard, 1947-51
Cole, Bob, 2008
Cooper, AJ, 2014-19
Corgan, Mike, 1957-61
Crowe, Jack, 1981

Daniel, Clarence, 1971 Danielson, Nick, 2013 Davis, Bob, 1981 Davis, Phil, 1984-85 Delaney, Tom,1970, 1972-74 Deti, John Jr., 1974 Dickert, Jake, 2017-19 Downing, Scott, 1987-96

Easterbrook, John W., 1971-74 Eaton, Lloyd, 1957-61 English, Marty, 2003-11, 2020-2022 Everson, Tom, 1986, 1989-94

Falks, Frank, 1977-79 Fanoga, Mike, 2009-10 Frazier, Derek, 2021 Frazier, Robert, 1974-77 Fuchs, Scott, 2014-18 Fuller, Leon, 1975-76

Garza, Willie Mack, 2019 Gatling, Bob, 1977-79 Germer, Chad, 2003-08 Gesser, Jason, 2013 Gilbert, Gary, 1984 Giles, Oscar, 2022-present Gilmore, Ted, 1997-98 Glenn, Casey, 2007-08 Godette, Cary, 1980-82 Grant, Mike, 2016-present Grinch, Alex, 2009-11 Gustafson, Burt, 1962-70

Hall, Wayne, 1980
Hammerschmidt, Dan, 2009
Harding, Jim, 2009-13
Hartman, Jeff, 1974
Haug, Gordie, 2015-present
Hazelton, Scottie, 2017-18
Hendricks, Brian, 2023-present
Henry, Robert, 2002
Hernandez, Frank, 2000
Hewgley, C.T., 1971-73
Hewgley, Wimp, 1960-63
Hicks, Bob, 1953-55
Hill, Renaldo, 2013
Hitt, Dick, 1947-52
Hope, Danny, 1996
House, Jim, 1976-85
Howard, Ermel, 1953-55
Huey, Gene, 1972-73



The 1967 Cowboy Coaching Staff (Back Row left to right: Burt Gustafson, Jack Taylor, Paul Roach, Bill Baker and Fritz Shurmur. Kneeling in front is Head Coach Lloyd Eaton.)



Jayn<mark>e</mark>s, Oval, 1978-80 <mark>Julian</mark>, Don, 2002-06

Kaligis, Pete, 2009-2021 Kennedy, Bobby, 1993-94 Kincaid, Al, 1980 King, Jim, 1981-83 Klaus, Larry, 1957 Klinker, Walt, 1980-82 Knaus, David, 1977-79 Knutsen, Chris, 1997-99, 2003-08 Koegel, Warren, 1978-83 Koenning, Vic, 1997-99 Korpitz, Larry, 1984-88, 1991-96

Lappano, Tim, 1986, 1996 Lawrence, Rich, 1983-85 LeBlanc, Derrick, 2012-13 Linta, Ed, 1962 Livingston, Lawrence, 2001-02 Long, Rocky, 1981-85 Lovat, Tom, 1989 Lowry, Alan, 1975-76 Luginbill, Al, 1978

Mallory, Curt, 2015-16
Manly, Leon, 1975-76
Marshall, Jim, 2000
Matsakis, George, 1997-99
Matsakis, Manny, 1999
McCall, Mick, 2001-02
McCullough, Lou, 1953-56
McIntosh, Tim, 1984-85
McMahon, Tom, 1979
Melton, John, 1957-61
Melvin, Randy, 1995-96
Miller, Bart, 2019-2020
Miller, Burnie, 1955-56
Montgomery, Jerry, 2009-10
Moore, Shannon, 2019-present
Murry, Don, 1977-79

Parker, Mike, 1975-76
Patera, Herb, 1973-74
Patton, Harvey Jr., 2003-07
Phenicie, Rob, 2000-02
Pierce, Leroy, 1950
Pletcher, Jim, 2000
Plunk, Max, 1984
Polasek, Tim, 2021-present
Pride, Travis, 1999

Rahl, Matt, 2010-13 Ramunno, Joe, 1988 Ray, Jason, 2009-2013 Raye, Jimmy, 1976 Richardson, John, 2014-19 Roach, Dick, 1971-72 Roach, Paul, 1962-69 Roberts, Al, 1987 Robinson, Danilo, 2011-13 Robinson, Lance, 2003-08 Rondeau, Steve, 1981 Ross, Jim, 1957-61 Ross, Robin, 2012-13

Sage, Derek, 2010-13
Sawvel, Jay, 2020-present
Schaake, Jay, 1980-85
Selmer, Carl, 1957-61
Shaw, Gordy, 1990-92
Shepard, Derrick, 1999
Shurmur, Fritz, 1962-70
Smith, Gregg, 1986
Smith, John L., 1986
Spack, Brock, 1995-96
Stanard, Steve, 2014-16
Stapleton, Clayton, 1953-54
Steinmark, Sammy, 1981
Stevens, Wilbur, 1953-56
Stoops, Mark, 1997-99
Sumlin, Kevin, 1991-92
Swenson, Paul, 1989

Taylor, Jack, 1967-74 Tiller, Joe, 1987-88 Tobin, John, 1957-60 Tommerdahl, Mark, 1987-94 Tormey, Chris, 2012-2013 Townsend, John, 1951, 1953-56 Tripodi, Joe, 2022-present Turchetta, Tom, 2000-02

V<mark>an Die</mark>st, Mike, 1978-79, <mark>1991-98</mark> Va<mark>ugh</mark>n, Tom, 1983-84 Vigen, Brent, 2014-2020 Vogt, John, 1984-85

Wallace, Bobby, 1980
Wallerstedt, Matt, 1997-2002
Walstad, George, 1982
Warmack, Bob, 1975-76
Weatherbie, Charlie, 1982-83
Whitten, Todd, 1997-98
Wiegandt, Ardell, 1983
Wight, Del, 1986-90
Wilson, Barry, 1985
Wilson, Kirby, 1993-94
Wisniewski, Ron, 2003-08
Wood, Alex, 1985-86
Wright, Ardell, 1984
Wyatt, Darrell, 1995

Zenger, Dr. Sheahon. 1997-99











Below listed alphabetically are the University of Wyoming's football players from 1893 through 2020 Prior to 1930 all squadsmen are listed. From 1930 through 2020 only lettermen are listed.

Abojei, Eric, 2018-19-20-21-22
Abraham, Gerald, 1984-85-86-87
Abram, DaShawn, 2000-01
Adams, Casey, 2000-01-02-03
Adams, Dick, 1895
Adams, Stephen, 1952
Adamson, Stephen, 1967-68-69
Addison, Stephen, 1967-68-69
Addison, Stephen, 1967-68-69
Adison, Stephen, 1967-68-69
Adison, Jonathan, 2010
Aimone, Jon, 2000-01-02
Akeson, Roy P., 1905-07-08
Albora, Hugh, 1979
Alers, Perry, 1919-20-21-22
Alexander, Alvester, 2009-10-11
Alford, Hugh, 1948
Alleman, Darryl, 1964-65
Allen, John C. 1957-58
Allen, John C. 1957-58
Allen, John C. 1957-58
Allen, John C. 1957-58
Allen, John C. 1964-65
Allen, John C. 1964-65
Almon, D. Scott, 1997-98
Allsman, Lewis, 1924-25
Amedro, Robert, 1942
Amos, Jason, 2003
Amundson, Josh, 1996-97-98
Anderson, Joe, 2000
Anderson, Joe, 2000
Anderson, Joe, 2000
Anderson, Luke, 2011-12
Andre, Walter, 1946
Answine, Fred, 1957
Appleby, Chase, 2014-15
Armah, Derek, 2000-01-02-03
Arndt, Patrick, 1985-86-87
Arnold, John, 1975-76-78
Arnold, Orlando, 2008-09
Arnold, Patrick, 2018-19
Arnold, Russ, 2006-07-08-09
Asmussen, John, 1985-86
Atkins, Jesse, 1949
Atwater, T.J., 2006, 2008-09
Atwell, M.M., 1901
Avery, Brandon, 2002, 2004
Aytward, Robert W., 1965-66-67

Bach, Luis, 2015 Baginski, Vic, 1977-78-79 Bailey, Triston, 2015 Baker, Blayne, 2019-20 Baker, William C., 1949-50-51 Baker, William M., 1974 Baker, Dennis, 1975-76-77 Baker, Derek, 1990-91 Balkacci, Peter D., 1983-84-85-86
Ball, Willis, 1936
Balls, Mack, 1961-62-63
Banks, Joseph, 1916 Banks, Seth, 1939 Barella, Matt, 2006-07 Barge, Josh, 2002-03-04-05 Barker, Alan, 1928-29 Barnes, Cortney, 1997-98-99 Barnes, Harry, 1929-30 Barnes, Howard, 1919-20 Barnes, Trent, 1976 Barnett, Caden, 2022 Barnett, Dennis, 1971-72 Barrows, Jim, 1968-69 Barry, Richard, 1962-63-64 Barry, Richard, 1962-63-64 Bartlett, Jason, 1994-95 Bartlett, Leroy, 1932 Bash, Homer, 1932-33 Bash, Howard, 1933 Bash Howard, 1933 Bashford, Len, 1961 Bassford, Norman, 1935-36-37 Bath, Al, 1900 Bath, Robert L., 1947-48 Bath, Robert L., 1947-48
Bath, Fred, 1901-02
Bath, Louis, 1896-98
Bauer, Keith, 1964
Baumberger, Brad, 1982-83
Beasley, Tim, 1996-97-98-99
Bebout, Nick 1970-71-72
Beckett, Robert, 1946-47-48-49
Bechning, Eichard A. 1989-60-61 Behning, Richard A., 1959-60-61 Belei, Robert J., 1968 Belel, KODERT J., 1968 Bell, Brandon, 2004-05 Bell, Peter, 1977 Bena, Steve, 1986-87-88 Benadom, Ron, 1965 Benedetti, Peter, 1982-83-84-85 Benjamin, Robert, 2009 Bennett, Dorman, 1913-14 Bennett, Owen, 1958 Bennett, Anthony, 1927-28 Benson, Gene, 1946 Benson, Wa<mark>r</mark>ren, 1946 Benson, Wa<mark>r</mark>ren, 1955-56-57 Bentley, Wa<mark>l</mark>ter, 1939-40-41 Berg, Zach, 2012 Berger, Justin, 2012-13, 2015 Bergman, Damon, 1989-92 Bergstrom, Einar, 1929-30 Berner, Frederick, 1926

Bernthaler, Justin, 2012-13 Berry, Reggie, 1986-87 Bertagnole, Jordan, 2020-21-22 Bertelson, Daniel, 1980-81-82 Betschart, Wade, 2004-05-06-07 Bettencourt, Doug, 1970 Bettencourt, Richard, 2016 Beuhler, Chad, 2000-01-02 Bible, Latrell, 2020-21 Biezuns, Josh, 2008-09-10-11 Bigelow, Jevon, 2018 Billingsley, Ronald, 1964-65-66 Binkowski, Dennis, 1969-70-71 Birkeness, Matt, 2010-11 Bisacre, Robert Jr., 1959-60-61 Bishop, Bud, 1959 Black, Thomas, 1942 Blanchard, Claire, 1922-23-24 Blankenbaker, Keyon, 2018-19-20-21 Bloom, Keith, 1947 Bohlinger, Rob, 1995-96-97 Bojakowski, Stan, 1977 Boleski, Anthony L., 1964 Bolger, Zach, 2009-10 Bolick, Bill, 1960 Bolling, Greg, 2006-07-08-09 Bolte, Bill, 1980-81-82 Bommer, Breton, 1986-87 Bond, Lee, 1934-35-36 Bond, Tim, 2005-06-07-08 Bonde, Jacob, 2001-02-03-04 Bonde, Jacob, 2001-02-03-04 Bonds, Franklin, 1955-56-57 Bordelon, Ray, 1952 Borgs, Alex, 2011-12-13-14 Boris, Ken, 1993-94-95 Borkowski, Daniel, 1974-75 Borton, Justus, 2019-20 Boston, Adrian, 1997-98 Bostwick, Richard, 1940-41 Bouknight, Jovon, 2002-03-04-05 Bowen, John C., 1965-66-67 Bowens, Nathaniel, 1980 Bowers, Richard J., 1950-51-52 Bowker, Brian, 1990-91 Rowman Sean 2001 Boyd, Curtis, 1973-74-75 Boyd, Neal T., 1917 Boyer, Jack, 2020 Boyland, Troy, 2014-15 Boyle, Jeff, 1997-98-99-00 Bradbard, Max, 1938-39-40 Bradfield, Gilbert, 1974 Bradtheld, Gilbert, 1974 Bradford, Charles L., 1979-80 Bradshaw, Kit, 2001-02 Bramlet, Casey, 2000-01-02-03 Bramlet, Corey, 2002-03-04-05 Brasee, John, 1987-88 Bratcher, James D., 1954-55 Brecht, Harold, 1940 Brace, Epol Brees, Fred, 1897-98-99 Brees, Herbert, 1894-95-96-97 Brennan, Sean, 2000 Brenton, Brett, 2019-20 Brenton, George, 1931-32 Brewer, Chris, 2005 Bridgeman, Allen, 1999-00 Bridges, Eric, 1998 Brigham, Marques, 1995-96-97-98 Bromel, Bert, 1895 Brook, Mark, 1992-93-94-95 Brook, Mark, 1992-93-94-95 Brooks, Adam, 2004-05 Brooks, Richard L., 1956-57 Broussard, Leon III, 1974-75-76-77 Brousseau, Nick, 2007 Browder, Kenny, 2009-10-11 Brown, Alex, 2020-21-22 Brown, Boyd, 1985 Brown, Brian, 1996-97-98 Brown, Greg, 1988-89-90 Brown, Henv, 1940-41 Brown, Henry, 1940-41 Brown, Leon, 1939 Brown, Patrick, 1978 Brown, Stephen, 1971-72 Brown, Tramaine, 2008-09 Brown, Wrook, 2022 Brownlee, Theodore, 1958-59-60 Bruce, Spencer, 2010, 2012-13 Bruley, John, 1990-91-92 Bruley, John, 1990-91-92 Brunk, Montey, 2004-05-06 Brunson, Marcus, 1996-97 Brush, Robert, 1952-53 Brye, Cliff, 1999 Bublitz, James, 1962-63 Buckley, Ben, 1929 Bullert, Bill, 2000-01 Bunce, Udell, 1936 Burgess, C.Q., 1910-11 Burke, Steve, 1973-74-75 Burkhalter, Travis, 2007-08-09-10 Burnett, Craig, 1986-87 Burns, Blair, 2011-12-13-14

Burns, Bob, 1980-81-82-83 Burns, Robert H., 1919 Burrough, John, 1992-93-94 Burroughs, Jeff, 2018-19-20 Bushala, Tony, 1977 Bussey, Rickey 1978-79 Butchart, Ross, 1998 Butler, Irwin, 1940 Butler, Maynard, 1894 Butler, Terrance, 2003-04-05 Butscher, Robert, 1936 Butz, Jack, 1946 Buza, Richard, 1970 Byrd, Solomon, 2019, 2021

Cafferty, Phil, 1994

Cain, Connor, 2015-16-17 Caires, Leo, 1998-99-00-01 Calahan, Ryan, 2000-01-02 Caldwell, Tony, 1979 Calhoun, Mike, 1976 Camino, Dennis, 1975-76 Campbell, Richard, 1948-49-50 Campbell, Tony, 1980 Cantrell, Caleb, 2017 Capellen, Warren, 1942-46 Caraway, James, 2009-10-11 Carducci, Anthony, 1969-70-71 Carlson, Nick, 2009-10-11-12 Carroll, Robert L., 1954-55 Carroll, Glyn, 1949 Carta-Samuels, Austyn, 2009-10 Carter, Clarence, 1953-54-55 Carter, Lee, 1988 Carter, Lou, 1980 Carter, Mick, 1969-70-71 Carter, Mick, 1969-70-71
Carter, Sam, 1955-56
Carter, Thomas, 1979
Casavan, Brandon, 1999-00-02-03
Casey, Edward, 1903
Cashman, James, 1932-33
Cassidy, Joseph, 1966-67-68
Cetak, Brian, 1983-84-85-86
Cetak, Brian, 1983-84-85-86 Chalman, Mark, 1972-73 Chambers, Sean, 2019-20-21 Champion, Frank, 1895 Chase, Leo, 1894 Chase, Lev, 1834 Chase, Luke, 2004-05-06-07 Chase, Matt, 2002-03-04-05 Chavers, Lawrence, 1985-86-87 Chenoweth, Edward, 1942-46-47-48 Chesley, Francis, 1975-76-77 Childs, Joe, 1967-68 Christensen, Carl, 1971-72 Christensen, Carl, 1971-72
Christensen, Micah, 1997
Christensen, Parker, 2020-21-22
Christensen, Wesley, 1933-34
Christofferson, LeGrand, 1934-35-36
Christopherson, Ryan, 1991-92-93-94
Christopulos, Daniel, 1976-77-78
Christopulos, Louis, 1974-75
Childware, Partick, 1007-08-00-00 Chukwurah, Patrick, 1997-98-99-00 Chytka, Gregory, 1977-78 Chytka, Paul, 1983-84 Ciarvella, Bernard, 1970-71-72 Cichosz, Chris, 1997-98-99 Claffey, Sean, 2004-05-06-07 Claiborne, Jalen, 2012-13-14 Clanton, Ray, 1980 Clark, Cameron, 2004-05 Clark, Julius, 1901-02-03 Clash, Emory Darnell, 1980-81-82 Clausen, Elmer, 1930 Clayton, Don, 1975-76-77-78 Clayton, James, 1942-46 Clayton, Steve, 1986-87 Clements, David, 1975-76-77 Clemons, Jayden, 2022 Cleveland, Lloyd K., 1914 Cliveralid, Lloyd K., 1919 Cline, Chuck, 1919 Clooten, Steve, 1990-91 Cobb, William B., 1914 Cobbs, Josh, 2020-21 Coburn, Harold, 1895-96-08 Cockreham, Steve, 1971-72-73 Coffman, Cameron, 2015 Cogdill, Jon, 1986-87-88 Cogdill, Scott, 2005 Cohoon, Chad, 1991-92 Coldon, C.J., 2018-19-20-21 Cole, Bobby, 1994 Cole, Chris, 1999 Cole, Claude, 2019 Cole, Claude, 2019 Cole, James, 1957-58-59 Coleman, Eric, 1985-86-87-88 Coleman, Karl, 1972-73-76 Coleman, R., 1929 Colling, Howard, 1959-60-61 Collins, Bob, 1949-50

Connor, Francis, 1947-48
Constance, Wade, 1992-93
Conway, Austin, 2016-17-18-19
Cook, Eldon, 1942
Cook, H.A., 1894
Cook, Jay, 1977
Cook, Kenneth, 1940-41
Cook, Ralph, 1936-37
Cooley, Caleb, 2021-22
Connes Scrit 1985-86 Coonce, Scott, 1985-86 Cooper, Robert, 1946 Corbett, Jack, 1922-23-24 Cordiner, A.H., 1894 Cordiner, Douglas, 1902-03 Corontzos, Thomas, 1988-89-90-91 Corrigan, William, 1936-37 Corriveau, Scott, 1979 Corthell, Irving, 1914-15 Corthell, Morris E., 1904-05-06-07-09 Corthell, William, 1936-37 Costello, Rick, 1974 Cottingham, Andrew, 1983-84-85 Cotton, Buell, 1923 Couch, Davis K., 1953 Coughlin, Charles, 1928-29 Coulter, Richard, 1951-52 Cousins, Marc 1976, 1978 Cousins, Marc 1976, 1978 Cousins, Michael, 1974-75-76 Covert, Dean Forbes, 1917 Covington, Lyle, 1951 Cox, Avanté, 2017 Cox, Chris, 2002-03-04 Cox, Chris, 2002-03-04 Craig, Chuck, 1974 Craig, Harry, 1913-15-16 Crall, Garrett, 2017-18-19-20-21 Cramer, Gordon, 1965-66-67 Crater, Ernest, 1900 Crawford, Jay, 1937 Crawford, James L., 1954-55-56 Crawford, Leslie, 1917-19 Criss, Jack, 1946 Cronk, David, 1960-61 Crooks, Dan, 2014 Crow, Dontae, 2017-18-19-20 Crowley, Edwin Kenneth, 1908 Crowley, Edwin Renneth, 190 Crum, Dax, 2008, 2010 Crum, Earl, 1940 Crum, Frank, 2019-20-21-22 Crum, Gary, 1979-80-81 Crum, Ross, 1992 Cryder, Keegan, 2018-19-20-21 Cudworth, Daniel, 1988-89-90 Cumberlander, Dexter, 1986-89-90 Cumberlander, Dexter, 1974-75-76 Cummings, Joe, 1992-93-94-95 Cummings, Ryan, 2014-15-16-17 Curry, Edward, 1971-73 Curtis, Neal, 1957-58 Cushing, K.C., 1979

Daffer, Jay, 1988-89-90 Danczyk, Lou, 1934-35 Daniels, Ed, 1973 Darden, Donald, 1940 Daum, Mitch, 1982-83-84-85 Davenport, Mike, 1964-65-66 Davies, Ray, 1973-74-75-76 Davis, Bob, 1976-77-78 Davis, C.R., 2002-03-04 Davis, James, 1912-13-14 Davis, Jason, 2020 Davis, Jerry, 1954 Davis, John, 1995 Davis, Michael, 1980-81 Davis, Oliver, 1982-83-84 Davis, Phil, 1979-80-81 Davis, Roger, 1901-02-03 Davis, Walter, 1912 Dawson, Dabby, 1988-89 Day, Dana, 1992 Dean, Stinson, 2005 DeAndrea, Jimmy, 2006-07-08 DeBolt, Ray, 1940 DeForrest, Franklin, 1924-25 DeFusco, Marc, 1994 Deland, Roger, 1930 Delaney, Tom, 1961-62-63 Delario, Charles, 1903 Delcorio, Dan, 1996-97-98-99 DeMarzo, Cole, 2022 DeMontbreun, Bill, 1952-53 Demos, Trifon, 1996-97-98-99 Dempsey, Dave, 1970-71 Dempsey, Joe, 1958-59-60 Dennis, Mike, 1978-79 Denton, Chad, 1991-92 Denton, Wortham, 1924 Depew, Mark, 1981-82-83 DePoyster, Jerry, 1965-66-67 Deroncourt, Brahms, 1995-96-97 DeSarro, Joe, 1966-67-68 DeSarro, Matt, 1997

DeSelms, Andy, 2000-01-02 Desjardins, Pierre, 1964-65 Desmarais, Rick, 1961-62-63 Desmond, Lawrence, I 922 Deti, John, 1933-34-35 Devine, Bob, 1941 Devlin, Dennis, 1966-67-68 Dewberry, Curtis, 1992 Dickson, Howard, 1936-37-38 Dickson, Howard, 1936-37-38 Dickinson, LaVerne, 1968 Diehl, Adam, 2003-04-05-06 DiGiorgio, Joe, 1979-80-81-82 Dillowry, O., 1900 Dinges, Bob, 1963-64-65 Dir, Carl, 1930-31-34 Dirks, Jay, 2000 Dirks, Marion G., 1965-66-67 DiVenere, Doug, 1986-87 Dixon, Andy, 1973-74-75 Dixon, Chris, 2002-03 Dobbs, Ward 2005-06-07-08 Dobbs, Ward, 2005-06-07-08 Dobler, Conrad, 1969-70-71 Doctson, Josh, 2011 Dodd, Bill, 1964 Dodson, Arthur, 1930 Domzalski, Gene, 1957 Donahue, Mitch, 1987-88-89-90 Donahue, Mitch, 1987-88-89-90 Donnelly, Darion, 2006 Donnelly, Rick, 1983-84 Donovan, Kolton, 2017 Donovan, Luke, 2001-02-03 Dorrington, George, 1937-38-39 Doss, Jacob, 2005-06-07 Dowler, John, 1963-64 Dowler, John, 1963-64 Dowler, Walter, 1931-32-33 Downey, Owen, 1899-1900-01 Downey, Stephen, 1902-03-04 Downey, Stephen, 1902-03-04 Doyle, Raymond, 1934-35-36 Dozier, George, 1988-89 Drace, Stephen E., 1971 Dragt, Tom, 1977-79 Drake, Dorell, 1989-91-92 Dreessen, Jason, 1996-97-98-99 Dreusicke, Kenneth, 1952 Drew, Herbert, 1914-15 Drewes, Ethan, 2022 Driskill, Caleb, 2021-22 Driver, Dwight, 1990-92 Drost, Tom, 1949-50 Drube, Kirby, 1995-96-97-98 Drube, Kolby, 2000-01 Drube, Kolby, 2000-01
Ducker, George, 1922-23
Dudley, James C., 1976-77
Duke, Paul, 1974-75
Dunayski, Gavin, 2019
Dunbar, Robert, 1937-38
Duncan, Floyd, 1926-27-28
Duncan, Robbie, 1996-97-98-99
Dunker, Floyd, 1927-28
Dunn, Darwin, 1949-50-51
Dunn, Ed, 1931-32-34
Dunn, John, 1972-73-74
Dunn, Lonnie, 1960-61-62
Dunnington, Louis, 1939-40 Dunnington, Louis, 1939-40 Durbin, Ben, 2010-11 Durling, Jerrold, 1965-66 Dussett, Freddie, 1986-88 Dutmer, Danny, 2005-06-07-08 Duweke, Lawrence, 1939-40 Duyn, Allen, 1972-73-74 Dyke, Barney, 1935-36-37

Earl, Craig, 1984-85-86
Easton, Tedder, 2012-13
Ebbesen, DurRyan, 2016
Berhardt, Ayden, 2017-18-19-20-21
Echtermeyer, Jim, 1959
Eckdall, Jess Boyce, 1928-29
Edeen, Dave, 1986-87-88
Edeen, Seth, 2014
Edenfield, Buck, 1968-69-70
Edmond, Eric, 1991-92
Edmunds, Jake, 2005-06-07-08
Edwards, Steve, 1974-75-76
Egloff, Rick, 1964-65-66
Ekeler, Wyett, 2021-22
Eldder, Buster, 1954-55-56
Eliopulos, Jim, 1980-81
Eliopulos, Jim, 1980-81
Eliopulos, Marty, 1984-85-86
Eliot, D. J., 1997
Elling, Aaron, 1998-99-00
Elliott, Mark, 1990-91-92
Ellis, Garrold, 1985-86
Ellis, Jordan, 2014-15-16
Ellison, Jaland, 2018
Elmere, Reggie, 1978
Emery, Bob, 1980-81-82
Emery, Frank, 1923
Emick, Glenn, 1919
Engel, Greg, 1982-84-85

Engel, John, 1959-60-61 Engleright, Brent, 1967-68-69 English, Alex, 1999-00 English, Jacob, 2014-15 Engstrom, Melvin, 1934 Engstrom, William, 1931-32-33 Epis, Marcus, 2015-16-17-18 Erb, Fritz, 1921-22 Frickson, John, 1933-34-35 Erickson, Oscar, 1924-25-26 Erving, Alan, 2004-05 Erzinger, Frank, 1971-72-73 Eure, Jerry, 1977-78-79 Evanoff, Michael, 1980 Evans, Dave, 1983-84 Evans, Nico, 2015-16-17-18 Evers, Joe, 2007-08-09 Ewan, Zach, 2011-12 Ewing, Dan, 1974 Excelby, Leon C., 1911 Ezel, Earland, 1963-64-65

Fairclough, Scott, 1972-73-74-75 Fantetti, Ken, 1975-76-77-78 Farmer, Harold, 1952-57 Farnsworth, Rick, 1979-80-81-82 Farrell, Bard, 1926 Farris, John, 1937-38 Faurie, George W., 1924 Fawaz, Ralph, 2021 Fedore, Dan, 1971-72-73 Feeley, Dominic, 1940-41-42 Felker, Marcus, 2008 Feris, M.M., 1915-17 Fields, Dalton, 2014-15-16-17 Fiero, Kenneth, 1931-33 Filbert, Greg, 1976 Finch, Jim, 1955-56-57 Finley, Tyran, 2014-15 Finn, Jacque, 2000-01-02-03 Finnerty, Albert, 1930 Fisher, Daniel, 2002, 2004 Fitch, E.E., 1894-96 Fittje, Tyrone, 1987-88-89-90 Fitzgerald, Mike, 1991-92-93 Fitzke, Bob, 1920-21 Fitzpatrick, John, 1980 Flagg, George Oscar, 1913 Flanagan, Rick, 1984-85 Fleming, Grant, 1978-79 Fleming, Sean, 1988-89-90-91 Fletcher, John, 2006-07-08-09 Flora, John, 2002-03-04-05 Florentine, Ben, 2022 Floyd, Antwan, 2000-01 Floyd, Malcom, 2000-01-02-03 Folsom, Ryan, 1992-93-94 Foos, Mark, 1986-87-88 Foos, Mark, 1986-87-88 Ford, J.B., 1946-47 Fond, Marcus, 1999-00-01 Ford, Michael, 2004-05-06-07 Fordyce, Homer, 1938-39 Foreback, Ray, 1960 Fort, Austin, 2016-17-18 Fort, Cortland, 2013 Fowler, J.C., 1976-80 Fowler, Reggie, 1978-79-80-81 Fox, Gary, 1969-70-71 Francis, Theodore, 1958-59-61 Franklin, Forrest, 1969-70-71 Franz, Trenton, 2001-02-03-04 Fratto, Sam, 1936-37-38 Frazier, Guy, 1977-78-79-80 Frazier, Guy, 1977-78-79-80 Frazier, Paul, 1964-65 Frazier, Tom, 1964-65-66 Freeman, Davion, 2016 Freeman, Harold R., 1968 Freeman, Scott, 1970-71-72 Fresques, Bobby, 1988-89 Fritzler, Leon, 1952-54 Froehlich, Ed, 1964-65-66 Frude, Aaron, 1998-99 Frude, Allen, 1963 Fuller, S. M., 1909-10-11 Fulton, Allan, 1953 Fulton, Kevin, 2002, 2004

Gadlin, Jerry, 1971
Gaer, Jay, 1928-30
Gage, Herbert, 1931-32-33
Gage, Herbert, 1931-32-33
Gagne, Greg, 1970
Gafford, Rico, 2016-17
Gaines, Charlie, 1979-80-81-82
Gaines, Lawrence, 1973-74-75
Gaines, Mike, 1991
Gale, Vern, 1949-50
Gallu, Randy, 1973-74-75
Galovich, Ryan, 2018-19
Galuska, George, 1952-53-54-55
Gamble, Trent, 1996-97-98-99
Gandy, Esaias, 2017-18-19-20-21
Garbutt, Jim, 1983

11

ECORDS &

Garcia, Larry, 1970-71-72 Garner, Leroy, 1976-77 Garner, Leroy, 1976-77 Garrett, Kerry, 1993 Garvey, Mike, 1983-85-86 Gary, Shamiel, 2009-10 Gatoloai-Faupula, Ryan, 2017-18 Geldien, Harry, 1950-51-52 Genho, Greg, 2006-07-08-09 Gentry, Gunner, 2018-19-20 Gentry, Tanner, 2013-14-15-16 George, Ted, 1926-27 Gernentz, Tom, 1964-65-66 Gerszewski, Chuck, 1970 Ghaifan, Youhanna, 2016-17 Gibbs, Easton, 2020-21-22 Gibbs, Hank, 2020 Gibson, Daniel, 2001 Gibson, Scott, 1987-88 Gidley, Jim, 1961-63 Gilbert, Harold, 1922-23-24-25 Gillespie, Joe, 1901-04 Gillette, L.R., 1895-98 Gilliland, Brent, 2016 Gilmore, Ted, 1988-89 Gilstrap, Jeremy, 1992-93-94-95 Gipson, Marcell, 2008-09-10 Gipson, TaShaun, 2008-09-10-11 Gish, Bob, 1924-25-26 Givens, Fred, 2006-07-08-09 Gladwin, Dennis, 1971 Glann, Brent, 1981-83-84-85 Glasper, Derrick, 2002 Glasser, Shane, 1994-95-96-97 Gleason, Dan, 1968-69 Gleeson, Tim, 2012 Glenn, Art, 1953 Glenn, Joe, 1939-41 Glinton, Keonte, 2020-21 Glinton, Keonte, 2020-21 Glover, Eric, 1982-86 Glynn, Tim, 1998-99-00-01 Goad, Willard, 1975 Godbout, Cole, 2019-20-21-22 Godfrey, Jim, 1950 Goffgan, Walter, 1980-81-82-83 Goldberg, Adam, 1999-00-01-02 Golston, Dorsey, 2004-05-06 Goodwin, Aric, 2006 Goodwin, Reamy, 1979 Goodman, Art., 2006 Goodwin, Reamy, 1979 Gorman, Tom, 1968-69-70 Gosar, Tim, 1983-84-85 Gosar, Gaston, 1986-87-88 Gosar, Pete, 1987-88-89-90 Gosnell, Dave, 1983-84-85 Gottberg, Tim, 1965-66-67 Gottschalk, Tyler, 2000-01-02-03 Gough, David, 2001-02-03-04 Gough, David, 2001-02-03-04 Goza, Jasper, 1930 Grace, George, 1947-48 Gragert, Brian, 1992-93-94-95 Graham, Michael, 1995-96-97 Granderson, Carl, 2015-16-17-18 Grant, Bob, 1964-65-66 Grant, Tyrese, 2021 Grant, U.S., 1910-11 Grath, Karl, 1923-24 Gray, Archie 1977-73-74 Gray, Archie, 1972-73-74 Gray, Gregory, 1971-72 Gray, Thomas, 1894 Greenburg, Roy, 1923-24-25 Greener, Trent, 1987-88 Grego, Dan, 1959-60-61 Grey, Martin, 1971 Griffin, Allyn, 1981-83-84-85 Griffin, John, 1970 Grignon, Gregory, 1972 Groover, Michael, 2003-04-05-06 Grosskopf, Todd, 1996 Grossnicklaus, Jan, 1959 Groves, John, 1924 Gruden, Frank, 1942 Guild, Robert Evans, 1908 Guill, Howard, 1958-59 Guinta, Vince, 1954-55-56 Gunn, Peter, 1985-86-88-89 Gustafson, Bob, 1980-82-84 Gustin, John, 1991-94 Guy, George, 1923 Gyllenborg, John Michael, 2022

Haack, Fred, 1941 Haile, Charles, 1956-57 Haining, John, 1981-82 Haitt, Mike, 1980 Hala'api'api, Siaosi, 2012-13-14-15 Hale, Lloyd, 1929-30 Halley, Eric, 2000 Hall, Austin, 2003-04-05-06 Hall, Jamichael, 2009 Hall, Josiah, 2016-17-18-19 Hall, Milo, 2016-17 Hall, Feece, 2010 Hall, Iyler, 2016-17-18-19

Halliburton, Alijah, 2016-17-18-19 Hamby, Clarence, 1937-38 Hamilton, Demetrius, 1997-98 Hamilton, Dick, 1958-59-60 Hamilton, Martin, 1958-59-60 Hamilton, Mel, 1966 Hampton, Dave, 1966-67-68 Hampton, William, 1933 Hansen, Carl, 1974 Hansen, Dan, 1957 Hanser, Scott, 1984-85-86-87 Hanson, Nate, 1992 Hanson, Stuart, 1994-95-96-97 Hanson, Stuart, 1994-95-96-9 Hardemann, Myron, 1977-78 Hardy, Harold, 1979 Hardy, Sam, 2014 Harkins, Don, 1926-27-28 Harp, Bob, 1949-50-51 Harrill, Deron, 2022 Harris, Amaicure, 1990-91 Harris, Dayl, 1986-87-88-89 Harris, Daylonge, 2070-21-27 Harris, DeVonne, 2020-21-22 Harris, Devyn, 2010-11, 2013-14 Harris, Fred, 1989-90 Harris, Joseph, 2004, 2006 Harris, Logan, 2017-18-19-20-21 Harris, Marcus, 1993-94-95-96 Harris, Taft, 1933 Harris, Walter, 1896 Harrison, Carlos, 2020 Harrison, Ivan, 2003-04-05-06 Harsh, Sebastian, 2021 Harshman, Josh, 2015-16-17,19 Harshman, Josh, 2015-16-17,1 Hart, Lawrence, 1926-27-28 Hartford, Patrick, 2010-11-12 Hartman, Jeff, 1962-63-64 Haskins, Ray, 1946-47-48 Hastings, Walter, 1908 Haugen, Brandon, 2005-06-07 Haupt, Dale, 1951-52-53 Hawkins, Eagar 1997 Hawkins, Isaac, 1992 Hawkins, Jakorey, 2022 Hayes, Bob, 1961 Hayes, Tim, 2013-14 Haymore, Efrem, 1990 Haynes, Jay, 1982 Haynes, Jerel, 1996, 1998-99 Haze, P., 1904 Hearn, Azizi, 2019-20-21 Heasler, Richard, 1942 Heaton, Lee, 1936-37-38 Heaton, Lee, 1936-37-38 Heber, Mike, 1972-73 Hector, Jim, 1975 Hedegard, Stan, 1970 Hegewald, George, 1919-20-21-22 Heidemann, Jarrod, 1990-91-92-93 Heldt, Don, 1961 Henderson, Vaughn, 1985-88-89 Hendricks, Brian, 2008-09-10-11 Hendricks, Terry, 1991-92-93-94 Hendrik, Steve, 1993-94 Henke, Rudolph, 1894 Herrick, George, 1969-70-71 Herrick, George, 1969-70-71 Herron, Robert, 2010-11-12-Hesse, Fred, 1894-95 Hester, Jermaine, 1991 Hester, Jermaine, 1991 Hestera, Dave, 1979 Hetrick, Ian, 2007-08 Hewgley, C.T., 1949-50 Hewgley, Claude W., 1952-53-54 Hickey, Bob, 1962 Hicks, Charles, 2019-20 Hicks, Elzy, 1934-35 Higgins, John, 1955-56-57 Highleyman, Frank, 1921-22 Hileman, William, 1951-52 Hill, Adrian, 1998-99-00 Hill, Brian, 2014-15-16 Hill, Jerry, 1958-59-60 Hill, H.H., 1904-08-10 Hill, Jim, 1961-62-63 Hill, John, 1905-06-07-08 Hill, Mike, 1983-84-85-87 Hill, William, 1965 Hillen, Travis, 2011 Hilpp, Eugene V., 1948-49-50 Hilton, David Butler, 1904 Hinman, Dale, 1929 Hinton, Jim, 1970-71 Hirsch, Pat, 1997-98-00 Hirst, Jim, 1927-28-29 Hitchcock, Ernest J., 1912-13-14 Hladky, Fred, 1935-36-37 Hladky, Fred, 1935-36-37 Hobbs, Harold, 1924 Hoffman, Bill, 1986-87 Hoffman, Malcolm, 1926 Hoffschneider, Dusty, 2004-05 Holanda, Jason, 1994-95 Holden, Tyler, 2004-05-06 Holiday, A.E., 1894-95-96 Holladay, Dan, 1970-71-72 Holland, William, 1993 Hollingsworth, Jeremy, 2020-21

Hollister, Jacob, 2014-15-16
Hollway, Rob, 2005-06-07-08
Holmes, Marco, 1990
Holt, Ravontae, 2017-18, 20-21
Honig, Tom, 1970
Hooker, Julian, 1994, 1997-98
Hooper, Jesse, 2018-19
Hopkins, Glen, 1961-62
Hopkins, Ty, 1991-92-93-94
Horne, Jim, 1979-80
Horton, Louis, 1999
Hostad, Fred, 1935
House, Jayburn, 1934-36
House, Rayburn, 1934-36
Houser, Robert, 1956-57-58
Houser, Robert, 1956-57-58
Houston, Harry, 1895-96-97-98-99
Hover, Glen, 1976-77
Hover, Lynn, 1976-77
Howard, Brian, 1981-82-83-84
Howard, Kyle, 2005-06-07-08
Howard, Walter, 1974-76-77
Howell, Dan, 1953
Hoyland, John, 2020-21-22
Hubbard, Don, 1928
Hudman, James, 1971-72-73
Huey, Gene, 1966-67-68
Huff, Marqueston, 2010-11-12-13
Hughley, Randy, 1976-77-78
Hughes, Joe, 1992-93
Hull, Antonio, 2015-16, 2018
Hultquist, Kyle, 1981-82-83
Hunter, Don, 1941
Hustad, Ken, 1969-70-71
Hutchinso, John, 1999

Immel, Ralph, 1916 Ingham, W.S., 1896-98 Ingram, Francis D., 1981-82-83-84 Irish, Gilbert, 1910-11 Irvin, Mike, 1999-00-01-02 Irving, Christian, 2015 Irwin, C.L., 1912-13-14-15 Isernhagen, Dennis, 1967 Ismail, Jr., Raghib, 2018-19 Izzo, James, 1971-72-73

Jackson, Ernie, 1973-74 Jackson, Harvey, 1985 Jackson, Javaree, 2017-18-19 Jackson, Javanee, 2017-16-19 Jackson, Je'Ney, 1994-95-96-97 Jackson, Kaden, 2015-16-17-18 Jackson, Keith, 1984-86-87 Jackson, Roderrick, 2000-01-02-03 Jackson, Terry, 1980 Jacobo, Kyle, 2005-06-07-08 Jacobs, Bob, 1968-69-70 Jacobsen, Brady, 1987-89 Jacobsen, Skip, 1967-68 James, D.Q., 2022 James, Lamar, 2000-01 James III, Lewis, 2001 Jarnagin, Jared, 1996-97-98-99 Jeffers, Roger Jeff, 1955-56 Jefferson, George, 1955-56 Jeleca, Joe, 1940 Jenkins, Derrin, 1978-79 Jenkins, Jay, 1993-94-95-96 Jenkins, Michael, 1997 Jennings, Anthony, 1900 Jennings, C.J., 2015 Jennings, Devin, 2020 Jennings, Jon, 1997-98-99 Jensen, Walter, 1917-21 Jensen, Don, 1941 Jessie, Don, 1978-79 Jester, Jerry, 1954-55 Jett, J.D., 1940 Johnson, Alan, 1962 Johnson, Brian, 1998 Johnson, C.J., 2016-17 Johnson, Chase, 2003-04-05-06 Johnson, Chris, 2007-08 Johnson, Cody, 1988 Johnson, Craig, 1980-81-82 Johnson, David, 1931 Johnson, Eddie, 1999 Johnson, Frank, 1930-32-33 Johnson, Glen, 1997 Johnson, Jere S., 1960 Johnson, Kenny, 1992-93 Johnson, Rex, 1974-75

Johnson, Weston, 2006-07-08-09
Johnston, Leslie, 1920-22-25
Johnstone, George, 1958-59-60
Jolly, Brinkley, 2015-16-17
Jones, Adonis, 1978-79
Jones, Alan, 1996-97-98-99
Jones, Anthony, 2001-02-03-04
Jones, Brandon, 1999
Jones, Bruce, 1903-04
Jones, Charles A., 1905-06-07-08-10-11
Jones, Dewaine, 1987-88-89
Jones, George, 1905-06-07
Jones, Jun, 1950
Jones, Jake, 2012-13-14
Jones, Jack, 1925
Jones, Jake, 2012-13-14
Jones, John, 1903-04
Jones, Michael, 1993-94
Jones, Mick, 1991-92-93
Jones, Victor, 2018-19-21
Jones, Walker, 1948-49
Joseph, Scott, 1986-87
Joyce, Ben, 1928-29-30
Jozwaik, Gary, 1988-59-60
Juergens, Mike, 2005-06-07-08

Kadel, Dan, 1962 Kaegebein, Alvin T., 1962-63-64

Kagel, Bob, 1955-57

Kamana, Tim, 2014-15-16-17 Kanwetz, Alex, 1981-83 Kankolongo, Nehemie, 2012-13-14 Kapushion, Tony, 1987-88 Karcher, Jason, 2003-04-05-06 Karliner, Randy, 1994-95 Karpuk, Phil, 1968-69-70 Katana, Antone, 1942-46 Kaufman, Al, 1977 Keen, Jim, 1967-68-69 Keiter, Zach, 1996-97-98 Kellerman, George, 1967-68-69 Kellerman, Rob, 1999-00-01-02 Kellum, Luke, 2014 Kelly, Cody, 1990-91-92-93 Kelley, Earl, 1941 Kendrick, Walt, 1984-85 Kennedy, Herbert, 1941 Kennedy, Zack, 2007-08-09 Kepler, Kenneth, 1926 Kern, Edward, 1969-70 Kern, Edward, 1969-70 Kidd, Dave, 1928-29 Kiely, Rafe, 2013-14-15 Kihei, Sterling, 1996-97-98-99 Kiick, Jim, 1965-66-67 Kilpatrick, Tom, 1985-86-87-88 Kimbrough, Chuck, 1986-87 Kinder, Adam, 2015-16 King, Arthur, 1922-23 King, Garrett, 2007 King, Jeffy, 1930-31 King, Ledru, 1939 King, Ledru, 1939 King, Stephon, 2002 King, Willie, 1997-98-99 Kingham, Walter, 1929-30-31 Kirkegaard, Colby, 2012, 2014 Kirven, Clayton, 2008-09-10-11 Kissack, Arthur R., 1963-64-65 Kite, Byra, 1966-67-68 Kite, Byra, 1966-67-68 Kizzire, Lee, 1934-35-36 Klacking, Don, 1964-65-66 Klaren, Bob, 1955 Klaver, Bob, 1962-63-64 Kleman, Louis, 1984 Klohs, Dick, 1965-66 Klohs, Lad, 1926 Klotz, Matt, 1998-99-00-01 Knapton, Gabe, 2008-09-10-11 Knapton, Jeff, 1984-85-86-87 Knestis, Taylor, 2014 Knight, Bob, 1961-62 Knight, Todd, 2011-12 Knox, Yancy, 1993 Koch, Scott, 2005-06 Koch, Scott, 2005-06 Kocker, William, 1924 Kofron, Scot, 1993 Kolasinski, Henry, 1946-47 Kolodziejski, Chris, 1979-80-82-83 Korth, Jay, 1994-95-96-97 Kosich, John, 1946-47-48-49 Kowalski, Dan, 1970-71-72 Kramer, Tom, 1989-90-91-92 Krill, J.D., 2013-14 Krpan, Martin, 1936-37-38 Krpan, Nick, 1939-40 Kuczewski, Leonard, 1957-58-59

Kuhn, Greg, 1994, 1996 Kunce, Mitch, 1978-79 Küster, C.F., 1894-95 Kutches, Pete, 1953-54-55 Kutterer, Brennan, 2018-19-20 Kyle, Aaron, 1972-73-74-75 Kyranakis, Bill, 1967-68-69

Lack, Wendell, 1939-40 Ladd, Marion, 1950 Lafaele Leevi, 2019 LaHood, Mike, 1965-66-67 Lambert, Derrick, 1986 Lambert, Tom, 1952 Lamson, Charles, 1960-61 Land, Emory, 1894-95-96-97 Landenberger, Carol, 1895 Landess, Nick, 2008 Landman, Gary, 1939 Lane, Tom, 1958 Lane, 10m, 1958 Lange, Riley, 2011-12-14 Langford, Jack, 1954-55-56 Langley, Aron, 1996-97-98 Lankheldt, Harry E., 1904-05-06-07-09 LaNoue, Francis D., 1924-26 Lantz, Everett, 1934-35-36 Lark, Jeff, 2014 Larson, Bob, 1956 Larson, Oscar, 1971 Larson, Pat, 1993-94-95-96 Lawrence, Russell Edward, 1912 Lawson, Eric, 2010 Layman, Fred W., 1917-19-20 Layman, Edward R., 1950-51-52 Leake, Mike, 1969-70-71 Leddige, Nathan, 2013 Lee, Brian, 1994-95-96-97 Lee, Eric, 2000-01 Lee, William, 1958 Legette, Jeff, 1982-83-85 -86 Lehning, Matt, 1998-99 Leick Jeff, 1990 Leister, Harold, 1958 Leitelt, Bob, 1978-79 LeMarr, Taber, 2004-05 Lenardson, Faunt Valentine, 1911-12 Lenihan, John, 1952-53-54 Lentz, John, 1952-53-54 Leonard, David, 2007-08-09-10 Leonard, Jeff, 1996-97 Leonard, Josh. 2009-10-11-12 Legore, Kevin, 1976 Lester, Bill, 1924 Lester, DeJay, 2010-11 Lett, Ken, 1975-76-78 Leu, Brent, 1994-95-96 Levin, Rob, 1992-93 Levine, Bill, 1961-63-64 Levingston, Waymon, 1993-94-95-96 Levy, Derrick, 2006 Lewis, Keith, 2007-08-09-10 Lewis, Sidney, 2000 Lewis, Troy, 2006-07 Lewis, Xavier, 2013-14 Linck, Grant, 1975-76-77 Lindsey, Hub, 1965-66-67 Linton, Claude, 1925 Linton, Wayne, 1961-62-63 Lintz, Tom, 1967-68-69 List, Matt, 2015-16-17 Liufau, Teagan, 2021 Liufau, Teagan, 2019 Lockyer, George, 1971-72-73 Loeffler, Richard, 1936 Loftus, George E., 1984-86-87 Logan, William, 1931-32 Lohlein, John, 1900 Lohlein, Joseph, 1895 Lohanc, Al, 1940-41 Lokanc, Al, 1940-41 Lolohea, Nela, 2016 Long, Frank, 1915-16-20 Loop, John, 1946-47 Lopez, Austin, 2017-18 Lopiccolo, Mike, 1971-73-74 Loving, James, 1986-87 Loving, Roger, 1942 Lowe, Kevin, 1981-82-83-84 Lubarsky, Morris, 1942-46 Lucas, Bill, 1951-52 Lucey, Jack, 1946-47 Lutterman, Ray, 1950-51-54-55 Lybarger, Glen, 1966-67-68 Lyons, Terrance, 1984-85

Mabee, George, 1924-26 Mace, Corey, 2005-06 Machado, Marco, 2020-21-22 Mack, Crandelle, 1987-88 Mackay, Steve, 1977-78 Madden, Ted, 1920-21-22 Madden, Walker, 2013 Madia, Dave, 1961-62 Maffoni, John, 1954-55 Magagna, Chick, 1953-54-55 Magnuson, Kyle, 2011-12 Maguire, Bill, 1940 Maier, Dick, 1975 Maier, Dick, 1975
Makransky, Anthony, 2015-16
Malauulu, Sidney, 2015-16-17-18
Maley, Mike, 1979
Maluia, Cassh, 2016-17-18-19
Manchak, Al, 1949-50-51
Mankus, Louis, 1941-42
Mann, Steve, 1988-89
Mara, Tim, 1989-90
Mara, Tim, 1989-90 Marcellus, Junior, 1991-92 Marcotte Jackson, 2019-20-21-22 Marion, Dave, 1962 Marion, Jerry, 1964-65-66 Marion, Joe, 1973-74-75 Markley, Jack, 1930-31-32 Marquez, Ryan, 2020-21-22 Marsh, Justin "Hoost", 2004-05-06-07 Marshall, Bob, 1955-56 Marshall, Dan, 2003 Marshall, Hank, 1955-56 Marshall, Rick, 1968 Martin, Anthony, 1912 Martin, Derrick, 2003-04-05 Martin, Jim, 1949-50 Martin, Justin, 2012, 2016 Martin, Sam, 1974-75-76 Martin, Terry, 1976 Martinez, Steve, 1979-80-81-82 Martinsen, Gunnar, 1961 Martoglio, Lawrence, 1946-47-48 Mastrogiovanni, Joe, 1953-54-55 Mather, Russ, 1957 Mathis, Jon, 1998-99 Matteson, Clyde, 1915-16 Matthews, Daryl, 1960-61 Mau, Albert, 1914-15-16 Mau, Herman, 1929 Maulhardt, Jake, 2013-14-15-16 Maushart, Greg, 1956-57 Maushart, Greg, 1956-57 Mawhinney, John, 1961 Maxwell, Jerry, 1959-60 Maxwell, Meredeth, 2000 May, D.J., 2012, 2014-15-16 Mayes, Jake, 2003-04-05-06 Mayfield, Tyree, 2015-16-17-18 Mazurie, Vir, 1989 Meadows, Don, 1970-71 Meadows, Mel, 1971-72 Medford, Doug, 1983-84-85-86 Medford, Doug, 1983-84-85-86 Medina, Michael, 2004-05-06-07 Meggert, Sandy, 1959-60 Melosky, Andy, 1959-60-61 Melton, John, 1948-49-50 Memmelaar, Dale, 1956-57-58 Memmelaar, Fred, 1958-59-60 Memmelaar, Herman, 1962-63-64 Menninger, Charles, 1941 Merchant, Rodd, 1989-90-91 Meredith, Andrew, 2010-11-12 Merrill, Pete, 2000-01 Mertens, Patrick, 2010, 2012-13-14 Merz, Julius, 1900-01-02-03 Metzler, Jeff, 1928 Meyer, Gavin, 2020-21-22 Michel, Miraldo, 2012 Midgett, Robert, 1987-88-89-90 Mike, Charlie, 1981 Miknis, Francis 1958-59-60 Miles, Nick, 2021-22 Miller, Bert, 1899-1900-01 Miller, Brandon, 2010-11-12-13 Miller, Robert E., 1955-56 Miller, Craig, 1981-82 Miller, Dudley, 1948 Miller, Ed, 1923-24-25-26 Miller, Johnny, 1975-76-77-78 Miller, Ken, 1978 Miller, Rich, 1984-85-87-88 Miller, Skyler, 2019-20 Mills, George, 1965-66-67 Mills, Keith, 1977-78 Mimnaugh, Scott, 1992-93 Mindlin, Kris, 1992-93 Miner, Lee, 1939 Mireske, Bob, 1956 Mirich, Rock, 1983-84-85-86 Mitchell, Fric, 2008-09-10-11 Mitchell, Perry, 1954-55 Mitchell, Lee, 1978-79-80-81 Mitteness, Todd, 1984-85 Moir, Clarence D., 1905-06-07 Moir, Frank, 1894 Moncini, August, 1936 Moncini, August, 1936 Moncini, Lucien, 1937-38-40 Mondragon, Matt, 2001-02 Monroe, Scott, 1993 Montague, Saunders, 1977-78-79 Montalbasa Davis 4730 Montalbano, Dave, 1970 Montgomery, Keenan, 2011-12-13-14 Montgomery, Tayton, 2015 Montgomery, Wendell, 1996-97-98-99

Moody, Eli, 2016 Mooney, Bryan, 1987, 1989-90 Moore, Charles D., 1979-80-81-82 Moore, Devin, 2005-06-07-08 Moore, E.N., 1939 Moore, Jahmari, 2017-18-19-20 Moore, JR, 2005 Mora, Mario, 2019 Morales, Isaac, 2001-02-03 Morgan, Donate, 2008 Morgan, Eric, 1984 Morris, John, 1951 Morris, Rodney 1962-64 Morris, Zachary, 2001-02-03-04 Moudy, Ross, 1896-97-98 Mowry, Bruce, 1982-83-84 Mowry, J. Earl, 1925-26 Mucho, Ed, 1930-31 Muhammad, Ghaali, 2009-10-11-12 Muhammad, Hasan, 1994, 1996 Muhammad, Malkaam, 2013-14 Mullen, Chris, 1980 Mullen, Chris, 1980 Muma, Chad, 2018-19-20-21 Muma, Ty, 1990-91 Munson, Larry, 1961 Muratore, Paul, 1956-57-58 Murphy, Ben, 1999 Murphy, Charles, 1903 Murphy, Frank, 1900 Murphy, Justice, 2015 Murray, Cameron, 2019-20-21 Murray, Walter, 1942 Murry, Jordan, 2019

McCarthy, Bill, 1981
McClain, Kevin, 1974-75-76
McClellan, Leo, 1954-55-56
McClendon, Ryan, 1997-98
McComb, Donovan, 1994, 1997
McConnell, Dewey, 1949-50-51
McCoy, Austin, 2008-09-10-11
McCrindle, Bruce, 1981
McCenald, Hugh, 1899
McGee, Jack, 1942
McGee, Lee, 1937-38
McGee, Lee, 1937-38
McGei, John M., 1956-57-58
McGrath, Roy, 1909
McGraw, Mike, 1972-73-74
McGraw, Win, 1939
McGuffey, Ryan, 2000-01-02-03
McKenna, Devin, 2015-16
McLaughlin, Charles, 1900-01-02
McKenna, Devin, 2015-16
McLaughlin, Charles, 1900-01-02
McMillon, Steve, 1984-85-87-88
McMullen, Royal, 1949-50
McNamara, William, 1940
McNeel, Jay, 2002-03
McNeely, Dawaiian, 2020-21-22
McNeill, Chris, 2009-10-11-12

Nash, Tommy, 1997-98-99
Neal, Jim, 1950
Neff, Orion, 1920
Neff, Sam, 1919-20-21
Neill, Brandon, 1999-00
Nels, Larry, 1967-68-69
Nelson, Albin, 1904
Nelson, Arthur J., 1917
Nelson, B.J., 1904
Neuson, B.J., 1904
Neuson, Mike, 2005, 2007-08-09
Nevermann, Oscar, 2013-14
Newman, Mike, 1978-80
Newton, Mike, 1968-70-71
Neyor, Isaiah, 2020-21
Nickla, Dan, 1954-56
Nida, Gary, 1967
Nighswonger, Steve, 1981-82-83
Nipper, Odwin, 1937-38
Noland, Erek, 1992-93-94-95
Norman, Trey, 2011-12-13-14
Norris, Tim, 1971
Norvelle, Floyd R., 1983-84
Novacek, Jay, 1982-83-84
Novacek, Jay, 1982-83-84
Novacek, Jay, 1982-83-84
Novacek, Jay, 1981-75-76
Nussbacher, Karl, 1936
Nzeocha, Eric, 2013-14-15-16
Nzeocha, Mark, 2011-12-13-14

O'Brien, Colin, 2021-22 O'Brien, James C., 1946-47-48 O'Brien, Joe, 1954 O'Brien, Matt, 1988 O'Bryan, Paul, 1924 Ochenschlager, Dave, 1953 O'Connor, Dean, 1931-32-33 Offerle, Thomas, 1946-47 Ogbonna, Mazi, 2010-11
O'Grady, John, 1958
Ogrin, Pat, 1976-77-78-79
Okwoli, John, 2016-17-18-19
Olind, Norb, 1970-71-72
Olive, Uso, 2013-14-15
Oliver, Mark, 2008
Oman, Ryan, 1994-95
Onacki, Bill, 1973-74
O'Neal, Jack, 1952-53-54
Orkish, John, 1979-80
Ormsby, Lawrence, 1925
Orr, Donald, 1957-58
Ortiz, Jalen, 2016-17
Osburn, Carl, 1926-27-28
Oswald, Paul, 1967-68-69
Ottem, Tyler, 2004-05
Otterson, Ryan, 2006-07-08-09
Overstreet, Kellen, 2015, 2017
Oviatt, C.J., 1909-10

Pace, Jeff, 1979

Pagano, Chuck, 1980-81-82

Page, Grover, 1955
Palmer, Derek, 1991-92
Parham, Scott C., 1974-75-76
Parker, Jerry, 1949-50

Parker, Joseph, 2015-16 Parker, R., 1901-02

Parker, Scott, 2002-03-04-05 Parks, Fred, 1919 Patridge, Blake, 1915-16 Pate, Jaylen, 2020-21 Patolo, Mike, 1996-97 Patrick, Ethan, 2016 Pattison, Charlie, 1979-80-81-82 Patton, John, 1978-79 Patton, Marshall, 1977 Paul, Michael, 1982 Pauley, Erick, 2005 Paulson, Paul, 1897-98-99 Peace, Richard, 1993-94-95-96 Pearce, Leroy, 1946-47-48-49 Peasley, Andrew, 2022 Pederson, Selmer, 1949-50-51 Pelissier, Will, 2021-22 Pennington, Jim, 1991 Peprah, Kwabena, 1996-97-98-99-00 Perez, Albert, 2013 Perkins, Darrell, 1986-87-89 Perkovich, Victor, 1938 Pernula, Dale, 1968-69-70 Perry, Monti, 1994-95 Perry, Monti, 1994-95 Peryam, George, 1907-08 Pescatore, Frank, 1966-67-68 Peters, Gregg, 1989-90-91-92 Peters, John N., 1950-51 Peterson, Charles, 1946-47-48-49 Peterson, Heath, 1995 Peterson, John, 1939-40 Peterson, Mick, 1981-82 Petrie, Doug, 1968 Petty, Ralph, 1959-60 Pfeifer, Dave, 1971-72 Phelan, Lawrence, 1931 Phillips, Ed, 1955 Pierce, Art, 1950-51-52 Pierce, John T., 1913-14 Pilapil, Adam, 2015-16-17-18 Pilch, Dick, 1953-54-55 Pinnick, Jeff, 1991-92-93-94 Pitt, James, 1940 Pitt, James, 1940 Pittman, Dan, 1978-79 Pitz, A.L., 1909-10-11 Planch, Harry, 1946 Platt, John, 1903 Pleasant, Dustin, 2002, 2004 Plummer, Andre, 1978-79 Podmajersky, Paul, 1941 Polson, Chuck, 1993-94-95-96 Ponting, Charles, 1898-99 Popeck, Stan, 1961 Poppinga, Casey, 1996 Porter, Joe, 1929-30 Posa, Ed, 1954-55 Posas, Matthew, 2022 Powell, Gale, 1946 Powell, Shane, 2001-02-03 Pownell, Chavez, 2015-16-17-18 Prater, John, 2003-04, 2006-07 Pratt, Eddie, 1993-94 Pratt, Kelley, 1995-96 Pregnon, Emmanuel, 2022 Presley, Jim, 1950-51-52 Prevo, Dan, 1963-64-65 Price, Dan, 1978 Price, H.H., 1909 Price, James, 2015-16-17-18 Price, W.W., 1908 Priester, Robert, 2014-15-16-17 Prine, Glynn, 1937 Prosinski, Chris, 2007-08-09-10

Prosser, Kevin, 2015-16-17-18 Prout, Bill, 1962-64-65 Pruitt, Tam, 1999-00-01-02 Pruzina, Joe, 1980-81 Puletasi, Sonny, 2011-12-13-14 Purcell, Michael, 2009-10-11-12

Quinlan, J.J., 2012-13 Quinn, Don, 1961-62-63 Quiring, Brad, 1988

Rabold, Pat, 1984-86-87-88 Rabou, Ray, 2019-20 Radella, Frank, 1952-53-54 Radosevich, Wilbert, 1962-63-64 Rafferty, Mike, 1975-76-77 Ragan, Jeff, 1983 Raife, Carl, 1899 Rains, Connor, 2013-14 Rainwater, John, 1946-48 Raish, Curtis, 1932 Ralph, Brett, 2000 Ralph, Brock, 1999-00-01-02 Ralph, Dustin, 1999-00 Ramunno, Joe, 1981-82-83-84 Randle, Henry, 2001-02-03 Raterink, J.J., 2001-02-03-04 Rathbun, Rob, 1994-95-96 Ratliff, Jack, 1946-47 Rauh, Jim, 1980 Rawls, Kendrick, 1997, 1999-00 Ray, Donald, 1942 Ray, Earl, 1941-42-47 Ray, Michael, 2005-06-07-08 Rease, Wallie, 1897 Redhair, Irvin, 1924-25 Reed, Harry R., 1962-63-64 Rees, Don, 1976-77 Reese, Chad, 2011-12 Reeves, John D. Jr., 1949-50-51 Reeves, Trey, 1975 Reidy, Mike, 1983-84-85-86 Reilman, Neil, 1925 Reinwald, Andy, 1993 Renfree, Charlie, 2014-15 Renshaw, Alex, 2004-05 Renshaw, Alex, 2004-05 Rhone, Prentice, 1992-93 Rice, Fred, 1924 Rice, Henry, 1901-02-03 Rich, Alfred, 1997-98-99-01 Richards, Hunter, 2004-05-06 Ricks, Don, 1956 Ricks, Ed, 1970-71-72 Rigby, Doug, 1988-89-90-91 Rigdon, Charles, 1897-1900 Rigdon, John, 1897-98 Riley, Tim, 2002 Ringenberg, Jason, 1997 Rivers, Robert, 1990-91 Roark, Damon, 2000-01 Roary, Darmell, 1992-93 Robb, H., 1897 Robbins, Aaron, 2002-03-04, 2006 Robbins, AJ, 1929-30-31 Robbins, RJ, 2002 Roberts, Albert, 1952 Roberts, Corky, 1953 Roberts, Edward Noel, 1908 Roberts, Elton, 1924 Robertson, John, 1947 Robinson, Caleb, 2020-21-22 Robinson, Mandel, 1979-80 Robinson, Roland, 1993 Robinson, Koland, 1993 Robinson, Troy, 1981-82-83 Rockett, Ron, 2004-05 Rodin, Roy, 1921 Roe, Steve, 1990 Rogers, Harold, 1898-99 Rogers, Harry, 1911-12-13-14 Rogers, Neal, 1911-12-13-14 Rogers, R.C., 1940 Rogers, Quincy, 2005-06-07-08 Rogers, V., 1912 Rohn, Henry, 1946 Rollins, Carl, 1947-48-49 Rollins, Harold, 1947-48-49 Rollins, Josh, 2001-02 Rosales, Marcial, 2003-04-05-06 Rosamond, Ivan, 1948 Rose, Dallas, 1995 Rosebrough, Mitch, 1988-89-90-91 Rosener, Dick, 1970-71 Ross, Dennis, 1990-91 Ross, Ed, 1929-30-31 Rothe, Cooper, 2016-17-18-19 Roueche, Jeff, 2012 Roullier, Chase, 2013-14-15-16 Rowe, Peter, 1989-90-91 Ruel, Peter, 1980-81-82

Ruff, Charlie, 1996 Ruff, Luke, 2009-10-11-12 Ruffan, Dominic, 2011-12-13-14 Rugg, Kenneth, 1930 Rulon, Pat, 1981-82 Runyan, Scott, 1984-85-86-87 Rupp, Dave, 1965-66-67 Rush, Gavin, 2016-17 Rushing, Zach, 2011 Russell, Brandy, 2002 Russell, Harry M., 1926-27 Ryan, Kelly, 1991

Saffell, Jerry, 1964-65 Salisbury, Grant, 1986-87-88 Salley, John, 1979-80-81-82 Samilton, Ivor, 1989 Sampson, Jesse, 2013-14 Sandoval, Jerry, 1991 Sandstrom, Carl, 1949-50 Saraf, David, 1995-96 Salyards, Jesson, 2006-07-08-09 Sargent, Anthony, 1986-87 Sasa, Rano, 2000-01 Sauls, Richard, 1988-89 Sawyer, Clifford, 1900 Sawyer, Bob, 1957-58 Saxton, Joseph S., 1899 Saydjari, Greg, 2010 Scanlan, Greg, 1991-92-93 Schaake, Jay, 1977-78 Schaap, Marshall, 2001, 2003 Schafer, Steve, 1973 Schaffer, Ted C., 1952 Schenbeck, Mike, 1985-86-87-88 Schertus, Hurley, 1931-32 Schieffer, Brent, 1991-92-93-94 Schiefter, Brent, 1991-92-93-94 Schiffner, Jake, 2014 Schildgen, Bob, 1949-50-51 Schilldinger, Tom, 1975 Schlichting, Craig, 1986-87-88-89 Schmidt, Ed, 1970-71-72 Schmitt, Charles, 1960-61-62 Schnell, Richard, 1958-59-60 Scholer, Richard, 1958-59-60 Schober, Oliver, 2010 Scholz, Dale, 1936-37-38 Schoomaker, Pete, 1966-67-68 Schulien, John, 1972-73 Schutt, Dave, 1987 Schutte, Mike, 1961-62 Schuttet, John, 1972-74 Schutterle, John, 1973-74 Schwab, Pahl, 2017-18 Schwartz, Vincent Joseph, 1930 Schwarz, Mark, 2004-05 Schwarz, Mark, 2004-05 Sciffres, Jim, 1988-89-90 Sciffres, Steve, 1993-94-95-96 Scoggan, Warren, 1934-35 Scott, Glenn, 1899-1900 Scott, Jary, 1923 Scott, Jake, 2006, 2008-09 Scott, Jared, 2017-18 Scott, Jared, 2017-18 Scott, John P., 1928-29 Scott, Leonard, 1942 Scott, Nate, 2000-01 Scott, Samuel, 2022 Scott, Samuei, 2022 Scott, Shane, 1985-86-87 Sedar, Dan, 1935-36 Sedar, David, 1951-52 Sedar, Mike, 1936-37 Seldon, Wynel, 2005-06-07-08 Self, Brandon, 2010-11 Selk, Nate, 1996-97-98-99 Selmer, Carl, 1947 Severn, Drew, 2002-03-04-05 Sewell, Trent, 2014 Sexton, Len, 1995-96 Seymour, Mark, 1973-74-75 Shaft, Mike, 1976-78-79-80 Shanor, Dick, 1950 Shapiro, Jay, 1967-68 Shaw, Charles, 1972-73-74 Shaw, Charles, 1972-73-74 Shay, Connor, 2021-22 Sheahan, Gene, 1968-69-70 Shelby, Craig, 1976-77 Sheldon, George, 1897 Sheldon, Harry, 1919 Sheller, Mark, 1997-98-99-00 Shelton, Charles, 1964-65-66 Shelton, Dale, 1930-32 Short, Travis, 2000 Shrum Jee, 1938-39 Shrum, Lee, 1938-39 Shuck, Kofi, 1996-97-98-99 Shurley, Bill, 1947-48 Siders, Braden, 2022 Silcox, Jeremy, 1996-97 Silvanic, Tom, 1968-69-70 Simmons, LaFran, 1974-75-77-78 Simmons, Lawrence V., 1913 Simonton, Darrell, 1981 Simpson, Alan, 1952 Simpson, Milward, 1917-19-20 Simpson, Tanner, 2014 Sims, Dave, 1986

Sittner, Kelly, 1975-76-77 Sjogren, Kevin, 2022 Skarohlid, Brian, 1981 Skavdahl, Scott, 1988 Skinner, Quentin, 1989-90-91 Slay, Steve, 1986-87-88-89 Small, Bruce, 1980-81 Smeltzer, Sky, 1984 Smith, Arlen, 1998-99-00 Smith, Ben, 2006-07 Smith, Braden, 2017-18-19-20-21 Smith, Brett, 2011-12-13 Smith, Clarence, 1922-23 Smith, Clarence, 1931-32 Smith, Gregg, 1919-20-21 Smith, Jeff, 1996-97-98 Smith, Josh, 2012-14 Smith, Marlin, 1949-50 Smith, Mike, 1976-77-78-79 Smith, Nick, 2015-16-17-18 Smith, Robert, 1897 Smith, Sherman, 1981 Smith, T.J., 2010-11 Smith, Trey, 2019-20-21 Smith, Truitt, 1949 Smolinski, Mark, 1958-59-60 Smyth, Pat, 1957-58-59 Smyth, Walter, 1914-15 Snell, Leroy, 1916 Snyder, Clifford, 1958-59-60 Solyder, Cliniont, 1936-39-80 Sohasky, Larry, 1973-74 Sorenson, Scott, 2001-02 Sorenson, Taylor, 1994 Sorino, John, 1962-63 Soule, J.F., 1895 Soule, Robert Holmer, 1917 Spaulding, Chuck, 1950-51-52 Spears, Walter, 1923-24-25 Speights, Dick, 1965-66-67 Spicer, Bud, 1961-62 Spicer, Les, 1941 Spires, Ken, 1962-63 Spires, Ken, 1962-63 Squires, George, 1962-63-64 Staggs, Terry, 1997-98 Stankus, Jim, 1966-67-68 Stanley, Donnie, 1980 Stanton, Chris, 1998 Stanton, Glenn, 1925-26-27 Stanton, Jordan, 2013-14 Stapleton, Charles O., 1954-55-56 Stapleton, Charles O., 1954-55-5 Starr, Scott, 1982 Stawowy, Ray, 1975-76 Steele, T.W., 1996-97-98 Steinmark, Sammy, 1976-77-78 Steinbraeber, Steve, 1976-77 Stephenson, Melvin, 1932 Sterner, Sam, 2007-08-09-10 Stevenson, Robert, 1952 Stewart, Brandon, 2008-09 Stewart, Brandon, 2008-09 Stewart, Clayton, 2022 Stewart, Ralph, 1927-28-29 Stewart, Sidney, 1923 Stinson, Julius, 2004-05-06-07 Stirneman, Kurtis, 2015-16 Stofer, Rudy, 2018-19-20-21 Stone, Cameron, 2020-21 Stoner, Jay, 1997-98-99-00 Storey, Jim, 1950 Storrie, Walt, 1909 Story, Ted, 1983-84-85 Stover, Alex, 2008-09 Stover, Omar, 2014 Straits, Bob, 1947-48 Strannigan, Bill, 1940 Stratton, Sam, 2011, 2013-14 Strauch, Marvin, 1950 Stronach, Sean, 2003 Strong, Tyler, 2010-11-12-13 Strube, Edward, 1952 Strudnicka, Bryson, 2008-09-10 Studie, Timothy S., 1987 Studie, Himothy S., 1987 Sturman, Kenneth, 1937-38-39 Stutzriem, Chris, 2008 Sudduth, Neil, 1895-96-97-98 Suganuma, Larry, 1967-68-69 Sujanunoa, Shae, 2020-21-22 Sullivan, Bernard J., 1935-36 Sullivan, Daniel, 2011 Sumter, B.J., 2011-12 Sundberg, Chris, 2005-06, 2008 Sunn, Read, 2020, 2022 Suter, Earl, 1941 Sutton, Delbert, 1936 Svoboda, Jeff, 1979 Swondoa, Jeff, 1979 Swanke, Ray, 1942 Swanson, Matt, 1998-99-00 Sween, Karsten, 2006-07-08-09 Sweeny, Rich, 1998-99 Swen, Titus, 2019, 2021 Swenson, Matt, 1989-90-91-92 Synakowski, Ed, 1968-69 Szpor, Nick, 2016-17-18-19 Szucs, Joe, 1964-65-66

Taimani, Mana, 2021 Tal<mark>bert, William, 1916-19 Tal<mark>boo</mark>m, Edward, 1948-49-50 Talbot, Bill, 1919</mark> Talich, Cory, 1990-91-92-93 Talich, Jim, 1994-95-96-97 Talich, Nicolas, 2022 Tapley, Terry, 1983 Tapscott, Josh, 2014-15 Tatham, Harry, 1927 Tatnall, Jeff, 2002-03-04-05 Taufail, Jeff, 2002-03-04-03 Taucher, Fred, 1946-47-48-49 Taufa'Asau, Kurt, 2011-12 Taylor, Gregg, 1979-80 Taylor, Herbert 1957-58 Taylor, Howard, 1953 Taylor, Jerry, 1950 Taylor, John, 1983 Taylor, Kearnice, 1991 Taylor, Kolbey, 2022 Taylor, Nimmo, 1942 Taylor, Paul, 1968-69 Taylor, Robert, 1903 Taylor, Tom, 1982-83-84 Taylor, Toriano, 1985 Teeter, Josh, 2013 Templeman, Harold, 1930-31 Tennant, Jack, 2008-09-10 Terry, Darius, 2007-08-09 Tesinsky, Darth, 1998-99-00 Tesone, John, 1981-82 Thatcher, Zach, 2018 Thaxton, Galand, 1984-85-86-87 Thiele, Jarod, 1989-90-92 Thiele, Jarod, 1989-90-92 Thobro, Clayton, 1937-38 Thomas, Mark, 1983-84-85-86 Thompson, Bill, 1904-05-06-07 Thompson, Charles, 1927 Thompson, Charles Lynn, 1911-12-13 Thompson, Don, 1919-20-21-22 Thompson, Fay, 1933-38 Thompson, Jason, 2012 Thompson, Norris, 1986 Thompson, Ray, 1926-27 Thompson, Tom, 1966 Thompson, Wedge, 1927-28-29 Thornton, Tom, 2014-15 Thornton, 10m, 2014-15 Thorpe, Lou, 1939-40 Tichac, Mike, 1941 Tidball, Volney, 1900-01-02-03-04 Tillman, Brent, 1991-93-94-95 Timmer, Mark, 1987-88-89-90 Tipton, Brian, 1979 Tobiasson, Chad, 1994 Tobiasson, Chad, 1994
Tobiasson, Chad, 1994
Tobiasson, Chad, 1994
Tobiasson, Chad, 1994
Toney, Alex, 2007, 2009-10
Tonkovich, Frank, 1994
Tooley, David, 2009
Toscano, Paul, 1965-66-67
Totten, Clifton, 1958
Tottenhoff, Harry, 1932
Toucher, Verbon, 1927-28
Townsend, John, 1949-50
Trabing, George, 1896-97-98-1900
Traphagan, Austin, 2012-14
Trautwein, J.C., 2003
Trautwein, Rich, 1967-68-69
Travis, Jack, 1964
Trbovich, Milan, 1964
Troseth, Jack, 1946-47
Trullinger, Lyle, 1952-53-54 Trullinger, Lyle, 1952-53-54 Trusso, Steve, 1974-75 Tscharner, Randy, 2003-04 Tucker, Claire, 1917-19-20-21 Tucker, Greg, 1979-80 Tucker, Jerry, 1955-56 Tucker, Tom, 1967-68-69 Tuell, Guy, 2001-02-03-04 Tulafono, Nofoafia, 2020-21-22 Tullock, Tom, 1973 Tullous, Mark, 1974-76-78 Turelli, Brendan, 2013-14-15-16 Turner, Cole, 2016-17 Turner, Fritz 1971-72-73 Turner, James, 1894 Turner, John H., 1930 Tutein, William, 2014-15

Ulibarri, John, 2005 Ulowetz, Fred, 1983 Umbach, Paul, 1930-31 Underwood, Kalim, 1997 Unrein, Mitch, 2006-07-08-09

Vagner, Carl, 1902-03 Valladay, Xazavian, 2018-19-20-21 Vana, Steve, 1983-84-85-87 VanDerloo, Wayne, 1979 Vander Waal, Tyler, 2018-19 Vandeyveer, George, 1922-23-24 Van Diest, Mike, 19/1-/2-/4
Van Emmerik, Brian, 1996-97-98-99
Van Leer, Greg, 1994-95, 1997-98
Van Maanen, Drew, 2014-15-16-17
Vannoy, Fred, 1935
Van Roekel, Kirk, 1991-92
Van Royen, Jordan, 2009-10
Van Winkle, D., 1897
Vasilion, Pete, 1962-63-64
Vaughn, Lee, 1993-94-95-96
Vaughn, Leon, 1951
Velasquez, Alonzo, 2017-18-19, 2021
Villasenor, Sergio, 1980
Vincent, Tom, 2001-02
Viner, Richard, 1951-52-53
Vines, Scottie, 2001-02
Vinnendge, Billy, 2006-07
Vinson, Terrell, 2003
Vitale, Joe, 1961-62
Volna, Jean, 1903
Voris, Ron, 1970-71-72
Vowers, Ryan, 1989-90-91

Wacha, Lucas, 2013-14-15-16 Waddell, Stan, 1982-83-84-85 Waddell, Tim, 1977-78-79

Wadkowski, John, 2004-05 Wagstaff, Mal, 1965-66 Wahlgren, Joe, 1990-91-92 Wahlstrom, Michael, 2000 Wahlstrom, Michael, 2000 Waite, John, 1978 Walden, Jimmy, 1958-59 Walker, John W., 1958 Walker, Mike, 1961-62 Wallace, Jason, 2004-05 Wallace, Paul, 1989-90-91-92 Wallace, Zach, 2015-16-17-18 Wallwork, Josh, 1995-96 Wallum, Jarvis, 2001 Walsh, John, 1988 Walsh, John, 2022 Walses, Gary, 1972 Wandler, Jay, 1990 Ward, Kevin, 1959-60-61 Ward, Kevin, 1959-60-61 Ward, John, 1948-49 Waring, Tom, 1999-00 Warren, Eddie, 1980 Washington, Jr., Sydney, 2018 Washington, Vic, 1966-67 Waters, George, 1946-47-48 Watlington, Edward, 1950-51-52 Watson, Jaylon, 2016-17-18-19 Watts, John E., 1954-55-56 Watts, John E., 1954-55-56 Watts, John E., 1954-55-56 Watts, John E., 1954-55-56 Watts, Zach, 2019-20-21-22 Weatherspoon, Evan, 2006 Webb, Jace, 2017 Webb, Mike, 1975-76-77-78 Weber, Rome, 2019, 2021 Wedel, Cory, 1994-95-96-97 Wedepohl, Steve, 1969 Wehrer, Darren, 1989 Wehrer, Shawn, 1985-86-87-88 Weil Jark 1980-81-83-83 Weil, Jack, 1980-81-82-83 Weingartner, Bob, 1967 Weinman, Nate, 2018-19-20 Weisenger, Leonard, 1930 Weitzel, Elwood, 1952 Welch, Scott, 1947 Welch, Treyton, 2019-20-21-22 Wells, Melvin, 1988-89 Wells, Paul J., 1988-89-90 Wells, Paul J., 1988-89-90 Wells, Pearley, 1946-47 Wells, Rick, 1970-71 Wells-Ross, Davon, 2019 Welniak, Randy, 1985-86-88 Wendling, John, 2003-04-05-06 Wentworth, Dave, 1970-71-72 West, Willard, 1932-33-34 Westphal, Jeff, 1983-84-85 Wewel, Mike, 1983 Wheeler George 1905-06-07 Wheeler, George, 1905-06-07 Wheeler, M.M., 1905-06-07-09 Whipp, Zeb, 2006-07-08 Whipple, John, 1949 White, Chad, 2002 White, Darrenn, 2011-12-13-14 White, Ed, 1935-36 White, Herman, 1998-99-01-02 White, Hugh L., 1900-01 White, Isaac, 2021-22 White, Lloyd, 1938-39 Whitehead, Kurt, 1990-91-92-93 Whiteside, Walter, 1952-53 Whitman, J.L., 1911-12 Whitman, Louis, 1925-26-27 Wick, Shaun, 2012-13-14, 2016 Wiedeman, Mike, 1982-83 Wieland, Wyatt, 2019, 2021-22 Wiggins, Shawn, 1987-88-89-90 Wight, Delman, 1958-59-60 Wilcox, Horace, 1913-14-15-16

Wilhelm, Jason, 1997 Wilkes, Tom, 1940-41 Wilkinson, Jerry, 1957-58 Wilkinson, Tom, 1963-64-65 Williams, Allan A., 1973 Williams, Bruce, 1973-75 Williams, J.P., 1996-97-98 Williams, James, 1980-81-82 Williams, Joe, 1967-68 Williams, Levi, 2020-21 Williams, Lewis, 1925 Williams, Marvin, 1991 Williams, Miles, 2018-19-20-21-22 Williams, Richard, 1959-60-61 Williams, Stuart, 2012-13-14 Williams, Thomas, 1989-90-92-93 Williams, Tom, 1965-66-67 Williams, Tony, 1972-73-74 Williams, Tyrone, 1991-92-93-94 Willis, A.W., 1914-15-19 Willis, Mark, 2010-11-12 Wilmot, Joe, 1940 Wilson, Aaron, 1994-95 Wilson, Anthony, 2007 Wilson, Bob, 1919-20-21 Wilson, Charles, 1969 Wilson, Charles B., 1977-79 Wilson, Cliff, 1954-55 Wilson, Doug, 1973-74-76-77 Wilson, John, 1999-00-01-02 Wilson, Logan, 2016-17-18-19 Wilson, Sam, 1894-95-96-97-98 Wilson, Wayne, 1971-72 Windholz, Frank, 1963-64-65 Windsor, Shiloh, 2016 Winfield, Cliff, 1974-76-77 Winfield, Scott, 1978-79 Wingard, Andrew, 2015-16-17-18 Winston, A.P., 1930 Winterholler, John, 1936-37-38 Winters, Gil, 1980-81-82 Winters, Ryon'e, 2014 Wisdorf, Ben, 2016-17-18-19 Wise, Helmut, 1977-78 Wissler, Cliff, 1904 Wittenbraker, Charles, 1920-21-22-23 Wojtkiewicz, Jay, 1997-98 Wood, Ethan, 2013-14-15-16 Wood, Gary, 1972-73-74 Wood, Gordy, 1987-88-89-90 Woods, D., 1905-06-07 Woods, Trey, 2017 Woods, Wilbur, 1935 Woods, Zollie, 1923-24 Woodson, Armand, 2002 Worden, Eric, 1988-89-90-91 Worden, Neil, 1991 Worker, Greg, 1986-87 Worman, Darrell, 1963 Worthington, Harold, 1908 Wright, Bruce, 1961-62 Wright, Gary, 2001 Wright, Michael, 1960-62 Wright, Robbie, 1974-75-76 Wright, Willie, 1987-88-89-90 Wroblewski, Tommy, 2021

Wilhelm, Herbert, 1940

Yarborough, Ryan, 1990-91-92-93 Yarbrough, Eddie, 2012-13-14-15 Yamall, Francis, 1896 Yaussi, Deric, 2002-03-04-05 Yeaman, Fred, 1941 Yelland, Rob, 1978-79-80 Yonkee, Lawrence, 1957 York, Carson, 2022 Youker, Ray, 1960 Young, Aaron, 2015 Young, Charles, 1937 Young, Micah, 2022 Young, Mate, 2002

Zalanka, Rob, 1982-83-84-85 Zaleski, Tim, 2017-18 Zellner, Adolph, 1951-52-53 Zellner, Robert, 1958 Zerfoss, Al, 1967-68-69 Zimmer, Vince, 1961-62 Zimmerman, Richard, 1930 Zowada, Larry, 1955-56-57

COWBOYS IN THE NFL DRAFT

		- 4		
Sa.	<u>Year</u>	Round/Choice/Overall	<u>Player</u>	<u>Team</u>
		23/2/207	Hank Kolasinski	Boston Yanks
7	1947	21/6/191	Jim Clayton	Philadelphia Eagles
٠.	1950 1951	28/7/359 27/10/325	Walker "Sonny" Jones Jerry Taylor	Chicago Cardinals Chicago Bears
, A	1951	13/2/149	Dick Campbell	Washington Redskins
	1952	3/12/37	Dewey McConnell	Los Angeles Rams
	1952	19/12/229	Harry Geldien	Los Angeles Rams
	1953	12/2/135	Chuck Spaulding	Chicago Cardinals
	1955	25/3/292	Frank Radella	Washington Redskins
	1955	23/11/276	George Galuska	Detroit Lions
	1956	17/5/198	Joe Mastrogiovanni	Philadelphia Eagles
	1957 1959	14/6/63	Jim Crawford	Pittsburgh Steelers New York Giants
	1959	11/11/131 21/2/242	Bob Sawyer Dale Memmelaer	Chicago Cardinals
e B	1960	16/8/188	Jim Walden	Cleveland Browns (NFL)
	1960	U	Jim Walden	Denver Broncos (AFL)
	1961	3/7/35	Jerry Hill	Baltimore Colts (NFL)
	1961	2/2/9	Jerry Hill	Denver Broncos (AFL)
	1961	16/17/124	Chuck Lamson	Oakland Raiders (AFL)
	1961 1961	4/1/43	Chuck Lamson Dick Schnell	Minnesota Vikings (NFL)
	1964	19/8/260 22/21/171	Will Radosevich	St. Louis Cardinals (NFL) New York Jets (AFL)
	1964	16/2/212	Will Radosevich	Philadelphia Eagles (NFL)
	1966	15/9/224	Darryl Alleman	St. Louis Cardinals (NFL)
	1966	6	Jerry Durling	Denver Broncos (AFL)
	1966	10/3/143	Jerry Marion	Pittsburgh Steelers (NFL)
	1966	11	Jerry Marion	Boston Patriots (AFL)
. 4	1967 1967	1/14/14	Ron "Pedro" Billingsley	San Diego Chargers (AFL) Pittsburgh Steelers (NFL)
94	1967	17/9/428 6/22/155	Mike Davenport Rick Egloff	Oakland Raiders (AFL)
	1967	8/18/203	Don Klacking	Philadelphia Eagles (NFL)
	1968	2/10/37	Jerry DePoyster	Detroit Lions (NFL)
/	1968	5/11/122	Mike Dirks	Philadelphia Eagles (NFL)
	1968	5/7/118	Jim Kiick	Miami Dolphins (AFL)
	1968	2/24/51	Mike LaHood	Los Angeles Rams (NFL)
	1968 1969	7/22/187 10/6/240	Paul Toscano Dennis Devlin	Houston Oilers (AFL) Boston Patriots (AFL)
	1969	9/12/220	Dave Hampton	Green Bay Packers (NFL)
1	1969	5/19/123	Gene Huey	St. Louis Cardinals (NFL)
N	1970	12/12/297	Larry Nels	New York Giants
6	1970	12/23/309	Joe Williams	Dallas Cowboys
	1970	4/9/87	Vic Washington	San Francisco 49ers
	1971 1972	7/14/170 5/6/110	Bob Jacobs Conrad Dobler	Cleveland Browns St. Louis Cardinals
	1973	6/12/142	Nick Bebout	Atlanta Falcons
	1973	11/19/279	Scott Freeman	Detroit Lions
	1973	16/23/413	Jerry Gadlin	Oakland Raiders
	1975	10/26/260	Archie Gray	Pittsburgh Steelers
	1975	10/21/255	Mike McGraw	St. Louis Cardinals
	1976	1/16/16	Lawrence Gaines	Detroit Lions
	1976 1978	1/27/27 6/19/157	Aaron Kyle Francis Chesley	Dallas Cowboys New Orleans Saints
	1979	2/9/37	Ken Fantetti	Detroit Lions
	1980	4/7/90	Danny Pittman	New York Giants
	1981	4/10/93	Guy Frazier	Cincinnati Bengals
	1981	12/17/321	Mandel Robinson	Denver Broncos
	1982	11/25/303	Gary Crum	Miami Dolphins
9	1982 1983	3/26/81 11/16/295	Jim Eliopulos John Salley	Dallas Cowboys Atlanta Falcons
	1983	10/13/264	James Williams	New England Patriots
	1984	2/23/52	Chris Kolodziejski	Pittsburgh Steelers
~	1985	6/18/158	Jay Novacek	St. Louis Cardinals
	1986	8/11/205	Allyn Griffin	Detroit Lions
	1988	6/27/165	Jeff Knapton	Los Angeles Raiders
	1989	2/15/43	Eric Coleman	New England Patriots
	1989	5/16/128	Dave Edeen	Phoenix Cardinals
DSA Nag	1989 1990	9/26/249 8/22/214	Pat Rabold Craig Schlichting	Buffalo Bills Minnesota Vikings
	1990	4/12/95	Mitch Donahue	San Francisco 49ers
	1991	9/15/239	Shawn Wiggins	Cleveland Browns
				10 The

<u>Year</u>	Round/Choice/Overall	<u>Player</u>	<u>Team</u>
1992	11/18/298	Doug Rigby	Kansas City Chiefs
1994	2/12/41	Ryan Yarborough	New York Jets
1995	7/37/245	John Burrough	Atlanta Falcons
1995	5/35/169	Ryan Christopherson	Jacksonville Jaguars
1996	7/27/236	Brian Gragert	Denver Broncos
1997	7/31/232	Marcus Harris	Detroit Lions
1997	3/23/83	Steve Scifres	Dallas Cowboys
1997	6/24/187	Lee Vaughn	Dallas Cowboys
2001	5/26/157	Patrick Chukwurah	Minnesota Vikings
2004	7/17/218	Casey Bramlet	Cincinnati Bengals
2006	6/39/208	Derrick Martin	Baltimore Ravens
2007	6/10/184	John Wendling	Buffalo Bills
2011	4/24/121	Chris Prosinski	Jacksonville Jaguars
2014	4/22/122	Marqueston Huff	Tennessee Titans
2014	6/19/185	Robert Herron	Tampa Bay Buccaneers
2015	7/19/236	Mark Nzeocha	Dallas Cowboys
2017	5/12/156	Brian Hill	Atlanta Falcons
2017	6/15/199	Chase Roullier	Washington Redskins
2018	1/7/7	Josh Allen	Buffalo Bills
2019	6/18/191	Marcus Epps	Minnesota Vikings
2020	3/1/65	Logan Wilson	Cincinnati Bengals
2020	6/25/204	Cassh Maluia	New England Patriots
2022	3/6/70	Chad Muma	Jacksonville Jaguars

U=Information Unavailable



JOSH ALLEN
Buffalo Bills
2018-present



GARL GRANDERSONNew Orleans Saints
2019-present



LOGAN WILSONCincinnati Bengals
2020-present



COWBOYS IN THE MEL

Name, Lettered at Wyoming	Pro Team(s), Years
Alvester Alexander, 2009-11	Indianapolis Colts, 2013
Josh Allen, 2016-17	Buffalo Bills, 2018-present
John Arnold, 1975-78	Detroit Lions, 1979-80
Nick Bebout, 1970-72	Atlanta Falcons, 1973-75; Seattle Seahawks, 1976-80
Ron Billingsley, 1964-66	San Diego Chargers, 1967-70; Houston Oilers, 1971-72
Rob Bohlinger, 1995-97 Jovon Bouknight, 2002-05	Carolina Panthers, 1998 Carolina Panthers, 2006-07
Casey Bramlet, 2000-03	Cincinnati Bengals, 2004-05; Atlanta Falcons, 2007; Miami Dolphins, 2007
John Burrough, 1992-94	Atlanta Falcons, 1995-98; Minnesota Vikings, 1999-2000; St. Louis Rams, 2002
Francis Chesley, 1975-77	Green Bay Packers, 1978
Ryan Christopherson, 1991-94 Patrick Chukwurah, 1997-2000	Minnesota Vikings, 2001-02; Denver Broncos, 2004-06;
Eric Coloman 100E 00	Tampa Bay Buccaneers, 2007-08
Eric Coleman, 1985-88 Garrett Crall, 2017-21	New England Patriots, 1989-90 Miami Dolphins, 2022-
Jim Crawford, 1954-56	Boston Patriots, 1960-64
Keegan Cryder, 2018-21	Tampa Bay Buccaneers, 2022-
Joe Cummings, 1992-95	San Diego Chargers, 1996; Buffalo Bills, 1998-99
Mike Dennis, 1978-79	New York Giants, 1980-83; New York Jets, 1984;
	San Diego Chargers, 1984
Jerry DePoyster, 1965-67	Detroit Lions, 1968; Oakland Raiders, 1971-72
Mike Dirks, 1965-67	Philadelphia Eagles, 1968-71
Conrad Dobler, 1969-71	St. Louis Cardinals, 1972-77; New Orleans Saints, 1978-79; Buffalo Bills, 1980-81
Mitch Donahue, 1987-90	San Francisco 49ers, 1991-92; Denver Broncos, 1993-94
Rick Donnelly, 1980-84	Atlanta Falcons, 1985-88; Seattle Seahawks, 1990-91
Jim Eliopulos, 1980-81	St. Louis Cardinals, 1983; New York Jets, 1983-85
Aaron Elling, 1998-2000 Marcus Epps, 2015-18	Minnesota Vikings, 2003-04; Tennessee Titans, 2004; Baltimore Ravens, 2005-06 Minnesota Vikings, 2019; Philadelphia Eagles, 2019-2022;
0 1901	Las Vegas Raiders, 2023-present
Ken Fantetti, 1975-79	Detroit Lions, 1979-85 San Diego Chargers, 2004-15
Malcom Floyd, 2000-03 Austin Fort, 2016-18	Denver Broncos, 2019
Guy Frazier, 1977-80	Cincinnati Bengals, 1981-84; Buffalo Bills, 1985-86
Rico Gafford, 2016-17	Oakland Raiders, 2018-20; Arizona Cardinals, 2021;
	Green Bay Packers, 2022
Lawrence Gaines, 1973-75	Detroit Lions, 1976-79
Trent Gamble, 1996-99	Miami Dolphins, 2000-03
Tanner Gentry, 2013-16	Chicago Bears, 2017-19; Buffalo Bills, 2021-22
Tashaun Gipson, 2008-11	Cleveland Browns, 2012-15; Jacksonville Jaguars, 2016-17; Houston Texans, 2019; Chicago Bears, 2020-21; San Francisco 49ers, 2022-present
Adam Goldberg, 1999-2002	Minnesota Vikings, 2004-05; St. Louis Rams, 2006-11
Carl Granderson, 2015-18	New Orleans Saints, 2019-present
Tyler Hall, 2016-19	Atlanta Falcons, 2020; Los Angeles Rams, 2021; Las Vegas Raiders, 2022-
Dave Hampton, 1966-68	Green Bay Packers, 1969-71; Atlanta Falcons, 1972-76; Philadelphia Eagles, 1976
Logan Harris, 2017-20	Detroit Lions, 2022-present
Robert Herron, 2010-13 Brian Hill, 2014-16	Tampa Bay Buccaneers, 2014-15; Miami Dolphins, 2016 Atlanta Falcons, 2017; Cincinnati Bengals, 2017-18;
Jerry Hill, 1958-60	Atlanta Falcons, 2017, Chichinat bengais, 2017-18, Atlanta Falcons, 2019-20; Tennessee Titans, 2021 Baltimore Colts, 1961, 1963-70
Jake Hollister, 2014-16	New England Patriots, 2017-18; Seattle Seahawks, 2019-20;
value fromster, 2011 10	Buffalo Bills, 2021; Jacksonville Jaguars, 2021; Las Vegas Raiders, 2022-present
Gene Huey, 1966-68	San Diego Chargers, 1969
Marqueston Huff, 2010-13	Tennessee Titans, 2014-15; Baltimore Ravens, 2016; Kansas City Chiefs, 2017; Dallas Cowboys, 2018
Jim Kiick, 1965-67	Miami Dolphins, 1968-74; Denver Broncos, 1976-77; Washington Redskins, 1977
Lee Kizzire, 1934-36	Detroit Lions, 1937
Chris Kolodziejski, 1979-83	Pittsburgh Steelers, 1984
Aaron Kyle, 1972-75	Dallas Cowboys, 1976-79; Denver Broncos, 1980-82

	6.) ***
Name, Lettered at Wyoming	<u>Pro Team(s), Years</u>
Mike LaHood, 1965-67	Los Angeles Rams, 1969, 1971-72; St. Louis Cardinals, 1970
Chuck Lamson, 1960-61	Minnesota Vikings, 1962-63; Los Angeles Rams, 1965-67
Hub Lindsey, 1965-67	Denver Broncos, 1968
Corey Mace, 2005-06	Buffalo Bills, 2007-09
Cassh Maluia, 2016-19	New England Patriots, 2020
Jerry Marion, 1964-66	Pittsburgh Steelers, 1967
Derrick Martin, 2003-05	Baltimore Ravens, 2006-08; Green Bay Packers, 2009-10;
	New York Giants, 2011; New England Patriots, 2012;
T M C 11 2045 40	Chicago Bears, 2013
Tyree Mayfield, 2015-18	San Francisco 49ers, 2019
Dewey McConnell, 1949-51	Pittsburgh Steelers, 1954
Tony McGee, 1968	Chicago Bears, 1971-73; New England Patriots, 1974-81; Washington Redskins, 1982-84
Mike McGraw, 1972-74	St. Louis Cardinals, 1976; Detroit Lions, 1977
Dale Memmelaar, 1956-58	Chicago Cardinals, 1959; St. Louis Cardinals, 1960-61;
,	Dallas Cowboys, 1962-63; Cleveland Browns, 1964-65;
	Baltimore Colts, 1966-67
Devin Moore, 2005-08	Indianapolis Colts, 2010
Chad Muma, 2018-21	Jacksonville Jaguars, 2022-present
Jay Novacek, 1980-84	St. Louis Cardinals, 1985-87; Phoenix Cardinals, 1988-89;
	Dallas Cowboys, 1990-96
Eric Nzeocha, 2013-16	Tampa Bay Buccaneers, 2017
Mark Nzeocha, 2011-14	Dallas Cowboys, 2015; San Francisco 49ers, 2017-20
Pat Ogrin, 1976-79	Washington Redskins, 1981-82
Ryan Otterson, 2006-09	San Diego Chargers, 2010-11
Danny Pittman, 1978-79	New York Giants, 1980-83; St. Louis Cardinals, 1983-84
Chris Prosinski, 2007-10	Jacksonville Jaguars, 2011-2014; Philadelphia Eagles, 2014; Chicago Bears, 2015
Mike Purcell, 2009-12	San Francisco 49ers, 2014-16; Los Angeles Rams, 2017; Kansas City Chiefs, 2018; Denver Broncos, 2019-present
Chase Roullier, 2013-16	Washington Football Team, 2017-present
Steve Scifres, 1992-96	Dallas Cowboys, 1997; Carolina Panthers, 1998; Miami Dolphins, 1998; New Orleans Saints, 1999
Truitt Smith, 1949	Pittsburgh Steelers, 1950-51
Mark Smolinski, 1958-60	Baltimore Colts, 1961-62; New York Jets, 1963-68
Dick Speights, 1965-67	San Diego Chargers, 1968
Galand Thaxton, 1984-87	Atlanta Falcons, 1989; San Diego Chargers, 1991
Mitch Unrein, 2006-09	Houston Texans, 2010; Denver Broncos, 2011-2014;
	San Diego Chargers, 2015; Chicago Bears, 2015;
Lee Vaughn, 1992-96	Tampa Bay Buccaneers, 2018 Dallas Cowboys, 1997
Scottie Vines, 2001-02	Detroit Lions, 2004-06
Lucas Wacha, 2013-16	Dallas Cowboys, 2017
Vic Washington, 1966-67	San Francisco 49ers, 1971-73; Houston Oilers,
vic washington, 1500 07	1974; Buffalo Bills, 1975-76
Jack Weil, 1980-83	Denver Broncos, 1986; Washington Redskins, 1987
John Wendling, 2003-06	Buffalo Bills, 2007-09; Detroit Lions, 2010-13
Joe Williams, 1967-68	Dallas Cowboys, 1971; New Orleans Saints, 1972
Thomas Williams, 1989-93	Atlanta Falcons, 1994
Logan Wilson, 2016-19	Cincinnati Bengals, 2020-present
Andrew Wingard, 2015-18	Jacksonville Jaguars, 2019-present
Willie Wright, 1987-90	Phoenix Cardinals, 1992
Ryan Yarborough, 1990-93	New York Jets, 1994-95; Baltimore Ravens, 1997-98
Eddie Yarbrough, 2012-15	Buffalo Bills, 2017-19; Minnesota Vikings, 2020-21



MALCOM FLOYD San Diego Chargers 2004-2015

ACADEMIC ALL-AMERICANS



MARTY HAMILTON RE, 1960




FRAN MIKNIS G, 1960



BOB DINGES *DE, 1965*



GEORGE MILLS OG, 1967




MIKE LOPICCOLO OT, 1973



BOB GUSTAFSON OT/TE, 1984



PAT ARNDT OG, 1987




RYAN CHRISTOPHERSON RB, 1994



JOE CUMMINGS DE, 1995



JAY KORTH OL, 1996 & 1997



CORY WEDEL K, 1996 & 1997



BRIAN LEE FS, 1997



BRIAN BROWN MLB, 1998



TRENTON FRANZ C, 2004



LUKE RUFF FS, 2013

NCAA POST-GRADUATE SCHOLARSHIPS



STEVE COCKREHAM QB, 1974



BOB GUSTAFSON OT/TE, 1985



RANDY WELNIAK QB, 1989



JOE CUMMINGS DE, 1995



RECORDS & HISTORY

JAY KORTH OL, 1997



CORY WEDEL K, 1997




TRENTON FRANZ C, 2004



LUKE RUFF FS, 2013

RECORDS & HISTOR

OLAR-ATHLEI



TOM CORONTZOS QB, 1991



RYAN **CHRISTOPHERSON** RB, 1994



J0E **CUMMINGS** DE, 1995



BRIAN GRAGERT



PAT SMYTH OL, 1959



MARTY ELIOPULOS QB, 1986



TRENTON FRANZ C, 2004



JOHN WENDLING DB, 2006




CRAIG BOHL 2016 Mountain West Coach of the Year



DAVE CHRISTENSEN 2011 Mountain West Coach of the Year



JOE TILLER 1993 Kodak/Football Coaches Association Region V Coach of the Year 1996 WAC Coach of the Year 1996 Region 4 Coach of the Year (AFCA) Regional Coach of the Year, 1987-88



PAUL ROACH 1988 WAC Coach of the Year 1987 WAC Coach of the Year Football Coaches Association UW Athletics Hall of Fame, 1999



FRED AKERS 1976 WAC Coach of the Year 1976 AFCA District 8 Coach of the Year



LLOYD EATON 1968 WAC Coach of the Year 1967 WAC Coach of the Year 1967 American Football Coaches Assoc. District 6 Coach of the Year



BOB DEVANEY 1959 Skyline Conference Coach of the Year 1958 Skyline Conference Coach of the Year COLLEGE FOOTBALL HALL OF FAME Bob Devaney, Inducted 1981 UW Athletics Hall of Fame, 1995



BOWDEN WYATT 1950 Skyline Conference Coach of the Year COLLEGE FOOTBALL HALL OF FAME Bowden Wyatt Inducted 1972 (player) Inducted 1997 (coach) UW Athletics Hall of Fame, 1994

EBILETNIKOFFAWA



Honoring the Nation's Top Receiver

HARRIS, MARGUS

Marcus Harris is presented with the Biletnikoff Award as the nation's top receiver in 1996.

One of Wyoming's most decorated football players, Marcus Harris was a consensus All-American in 1996, being selected First Team All-American by the Associated Press, Football Writers Association of America, American Football Coaches Association, Walter Camp Football Foundation, and Football News. In 1996, he won the Biletnikoff Award (named after former Oakland Raiders receiver Fred Biletnikoff), symbolic of the nation's top receiver. He also finished ninth in the Heisman Trophy balloting in 1996. During his college career, Harris became the NCAA's all-time leader in receiving yards with 4,518 career yards, and he remains the only receiver in NCAA history to have three 1,400 yard receiving seasons. With his 1,650 yards in 1996, Harris led the nation in receiving yards, earned First-Team All-Western Athletic Conference honors for the third straight year, and was named the WAC Co-Offensive Player of the Year.



CLASS OF 1993 (INAUGURAL YEAR)

Dick Ballinger, Wrestling, 1958-60 Fennis Dembo, Basketball, 1985-88 Mike Dirks, Football, 1965-67 Jerry Hill, Football, 1958-60 Jerry Hill, Fotodali, 1998-80 Glenn "Red" Jacoby, Athletic Director, 1946-73 Jay Novacek, Football & Track, 1982-84 Kenny Sailors, Basketball, 1941-46 Ev Shelton, Basketball Coach, 1939-59 Johnny Winterholler, Baseball, Basketball, Football, 1936-39 1943 NCAA Championship Basketball Team

CLASS OF 1994

Paul N. Carlin, Track, 1951-53 Dr. George "Duke" Humphrey, UW President, 1945-64 Dr. Everett D. Lantz, Wrestling Coach, 1937-65 Flynn J. Robinson, Basketball, 1963-65 Mary F. Shea, Volleyball, 1980-83 William Strannigan, Basketball Coach, 1960-73 Kenneth Sturman, Football, 1937-39 Edward Talboom, Football, 1948-50 Bowden Wyatt, Football Coach, 1947-52 1950 Gator Bowl Champion Football Team

CLASS OF 1995

Jack B. Aggers, Athletic Trainer, 1958-84 James L. Crawford, Football, 1954-56 John C. Corbett, Coach/Administrator, 1915-39 Robert S. Devaney, Football Coach, 1957-61 John J. Kosich, Baseball, Football, 1946-49 Dewey L. McConnell, Football, 1949-51 Patricia L. Miller-Davis, Track & Field 1980, 1982

CLASS OF 1996

Lawrence V. Birleffi, "Voice of the Cowboys", 1947-86 Charles W. "Tub" Bradley, Basketball, 1979-81 Glenn R. "Bud" Daniel, Baseball Coach, 1951-71 Michele D. Hoppes, Basketball, 1984-87 James F. Kiick, Football, 1965-67 Mark S. Miller, Swimming, 1985-88 Milward L. Simpson, Football, Basketball, Baseball, 1917-21

CLASS OF 1997

Joseph W. Alexander, Rodeo, 1968-69 C. Keith Bloom, Basketball, Football, Baseball, 1947-50 Stig Hallingbye, Skiing, 1974-77 Ronda K. Munger, Volleyball, 1984-87 Joseph N. Nzau, Track, 1977-82 1967 Sugar Bowl Football Team

CLASS OF 1998

Curt Gowdy, Basketball & Tennis, 1940-42 Bob Jingling, Baseball, 1952-55 Eric Leckner, Basketball, 1985-88 Joe Mastrogiovanni, Football & Baseball, 1953-55 Kathy Van Heule-Romsa, Track, 1983-85

CLASS OF 1999

Darcy Cudaback White, Volleyball, 1986-89 John Pilch, Basketball, 1947-48-49 Paul Roach, Football Coach, 1987-90 Galand Thaxton, Football, 1984-87 Paul Toscano, Football, 1965-67 Tony Windis, Basketball, 1957-59

CLASS OF 2000

Amy Burnett, Basketball, 1992-95 Jim Brandenburg, Basketball Coach, 1978-87 Bill Ewing, Baseball, 1974-76 Lee Kizzire, Football, 1934-36 Larry Nels, Football, 1967-69 Curtis & Marian Rochelle, Special Achievement

CLASS OF 2001

Nick Bebout, Football, 1970-72 Joe Capua, Basketball, 1954-56 Ken Cook, Special Achievement Mickey Dunn, Track and Field, 1949-51 Bill Garnett, Basketball, 1979-82 Jean Jackson, Administration 1956 Football Team

CLASS OF 2002

Greg Brock, Baseball, 1976-79 Mitch Donahue, Football, 1987-90 Christine Fairless, Basketball, 1986-89 Margie Hunt McDonald, Women's Basketball Coach, 1974-83 George "Moe" Radovich, Basketball, 1950-52 Reginald Slater, Basketball, 1989-92

CLASS OF 2003

Ken Fantetti, Football, 1975-78 Ken Yantetti, Football, 19/5-/8 Norma Hughes, Swimming, 1990-94 Willard A. "Dutch" Witte, Basketball Coach, 1931-39 John Wodny, Cross Country, 1986-89 Ryan Yarborough, Football, 1990-93 Bill Young, Administration, 1960-82

CLASS OF 2004

Reese Andy, Wrestling, 1994-96 Leon Clark, Basketball, 1963-66 Marcus Harris, Football, 1993-96 Bill Levine, Football, 1961, 1963-64 Jimmi Jo Martin Ripsam, Rodeo, 1988 Pat Rabold, Football, 1984, 1986-88 Andy Welsh, Diving, 1981-85

CLASS OF 2005

Ryan Butler, Track & Field, 1995-96 Phil Dickens, Football Coach, 1953-56 Joe Dowler, Wrestling Coach, 1973-87 Ann Melander, Skiing, 1984-85 Theo Ratliff, Basketball, 1991-94 Vic Washington, Football, 1966-67 1989 Volleyball Team

CLASS OF 2006

Ryan Christopherson, Football, 1991-94 Jerry Depoyster, Football, 1965-67 Stan Dodds, Basketball, 1967-70 Bob Hammond, Special Achievement Milo Komenich, Basketball, 1942-43, 1946 Stacey Ward Straley, Skiing, 1980-81 1956 Baseball Team

CLASS OF 2007

Elsie Jo Bonger, Football Secretary, 1962-78 Brenday Graham Gray, Track & Field, 1980-84 Jerry Jester, Football, 1953-55 Dave McCleave, Golf, 1989-92 Dick Sherman, Basketball, 1963-66 Randy Welniak, Football, 1985-88 1968 Ski Team

CLASS OF 2008

Tom Garrison, Track & Field, 1987-91 Walker "Sonny" Jones, Jr., Football, 1948-49 Geir Kvemmo, Skiing & Track, 1979-80 Brian Lee, Football, 1994-97 Dave Myers, Wrestling, 1989-92 Steve Sciffres, Football, 1993-96 1978-79 Cowgirl Basketball Team

Inductees by Year **CLASS OF 2009**

Jesseca Cross, Basketball, 1994-98 Sean Fleming, Football, 1988-91 Quincy Howe, Track & Field, 1999-2002 Gene Huey, Football, 1966-68 Mike Jackson, Basketball, 1980-83 Al & Pete Simpson, Special Achievement 1961 Rodeo Team

CLASS OF **2010**

Staale Engen, Skiing & Track, 1970-75 Jerry Frude, Wrestling, 1959-62 Steiner Hybertsen, Skiing, 1973-75 Bob Jacobs, Football, 1968-70 Chuck Lamson, Football, 1961-62 Karen Sanford Gall, Track & Field, 1979-82 1966 Football Team

CLASS OF 2011

Mike English, Volleyball Coach, 1986-89, 1991-93 Wesley Maiyo, Track & Field, 1974-75 Dr. Robert Mason, Wrestling, 1949-51 Shauna Smith, Track & Field, 2002-05 Statt Usher, Swimming, 2002-05 Jim Walden, Football, 1958-59 1986-87 "Sweet 16" Men's Basketball Team

CLASS OF **2012**

Dick Campbell, Football, 1948-50 Len Kuczewski, Football, 1957-59 Jordan Lintz, Golf, 1997-2000 Chris Lull, Volleyball, 1985-89 Selmer Pederson, Football, 1949-51 Ray Sanchez, Wrestling, 1967-68 1985 Ski Team

CLASS OF 2013

Carrie Bacon, Basketball, 1999-2000, 2002-03 Josh Davis Baskethall 1999-2002 Jason Gervais, Track & Field, 1999-2001 Jim House, Football, 1966-68 Mike LaHood, Football, 1965-67 Kevin McKinney, Administration 1959 Football Team

CLASS OF 2014

Dennis Baker, Football, 1975-77 Becky Simning Eriksson, Skiing, 1979-81, 1984-85 LeRoy Gabriel, Administration, 1961-95 Harry Hall, Basketball, 1966-69 Duane Schopp, Track & Field Coach, 1984-97 Mark Smolinski, Football, 1958-60 Jack Weil, Football, 1980-83 1933-34 Men's Basketball Team

CLASS OF 2015

Marcus Bailey, Men's Basketball, 1999-2003 Ashley Elliott, Women's Basketball, 2002-05 David Hearn, Men's Golf, 1998-2001 Jeff Huson, Baseball, 1984-85 Don Miller, Wrestling, 1965-68 Joe Ramunno, Football, 1981-84 Quentin Skinner, Skiing Coach, 1971-80

CLASS OF 2016

Jerry Durling, Football, 1965-66 Aaron Kyle, Football, 1972-75 Frank Shepperson, Rodeo, 1961-64 Lynn Stetson, Men's Swimming, 1980-83 Dave Walsh, Special Achievement John Watst, Football, 1954-56 Hanna Zavecz, Women's Basketball, 2005-08 1976 Cowboy Football Team

CLASS OF 2017

Dr. Robert Curnow and Dr. David Kieffer, Special Achievement Vince Guinta, Football, 1954-56 Mike Hamel, Wrestling, 1983-86 C.T. Hewgley, Football, 1949-50 Jim Weir, Men's Basketball, 1941-43, 1946 1991 National Champion Cowgirl Rodeo Team 2007 WNIT National Champion Cowgirl Basketball Team

CLASS OF 2018

Sean Dent, Men's Basketball, 1984, 1986-88 Jessica Fox, 2003-05, Track & Field Art Howe, Baseball, 1967-69 Steven Suder, Westling, Athlete 1975-79, and Coach, 1989-2008 Cory Wedel, Football, 1994-97 1987 WAC Champion Football Team

CLASS OF 2019

Andrea Everett Blocher, Cross Country and Track, 1982-83 Wes Gasner, Wrestling, 1983-84 Jay Martin, Skiing, 1965-67 Mack Peyton, Basketball and Baseball, 1947-49 Courtney Stapp Pool, Basketball, 1995-98 Larry Zowada, Football, 1955-57 1966-67 Men's Basketball Team

CLASS OF 2020-21

Jon Cogdill, Football & Wrestling, 1986-90 Dennis Dreher, Special Category Brandon Ewing, Men's Basketball, 2006-09 Wiles Hallock, Administration, 1949-60 Kevin Mannon, Track & Field, 1998-99 Mike Schenbeck, Football, 1985-88 Tom Wilkinson, Football & Baseball, 1964-65

CLASS OF 2022

Walter Goffigan, Football, 1980-83 Wayne Jensen, Track & Field, 1969-71 Mary Johnson, Administration Mary Johnson, Administration Erin Kirby, Volleyball & Track, 2011-15 Grant Salisbury, Football, 1986-88 Les Witte, Men's Basketball, 1931-34 1988 WAC Championship Football Team CLASS OF 2023

Kenneth "Dabby" Dawson, Football, 1988-89 Chad Lavin, Women's Basketball Coach, 1986-98 Larry Nance Jr., Men's Basketball, 2012-15 Audrey Vandiver. Women's Basketball, 2007-11 1968-69 Men's Basketball Team 1984-85 and 1985-86 Wrestling Teams

Inductees by Sport

FOOTBALL

Dennis Baker, 1975-77 Nick Bebout, 1970-72 C. Keith Bloom, 1947-50 Dick Campbell, 1948-50 Jick Campbell, 1948-50 Ryan Christopherson, 1991-94 Jon Cogdill, 1986-90 Jim Crawford, 1954-56 Kenneth "Dabby" Dawson, 1988-89 Jerry DePoyster, 1965-67 Bob Devaney, 1957-61 (coach) Phil Dickens, 1953-56 (coach) Mike Dirks, 1965-67 Mitch Donahue, 1987-90 Jerry Durling, 1965-66 Ken Fantetti, 1975-78 Sean Fleming, 1988-92 Walter Goffigan, 1980-83 Vince Guinta, 1954-56 Marcus Harris, 1993-96

C.T. Hewgley, 1949-50 Jerry Hill, 1958-60 Jim House, 1966-68 Gene Huey, 1966-68 Bob Jacobs, 1968-70

Jerry Jester, 1953-55 Walker "Sonny" Jones, Jr., 1948-49 Jim Kiick, 1965-67

Lee Kizzire, 1934-36 John Kosich, 1946-49 Len Kuczewski, 1957-59 Aaron Kyle, 1972-75 Mike LaHood, 1965-67 Chuck Lamson, 1960-61 Brian Lee, 1994-97 Bill Levine, 1961, 1963-64 Joe Mastrogiovanni, 1953-55

Dewey McConnell, 1949-51 Larry "Bo" Nels, 1967-69 Jay Novacek, 1982-84 Selmer Pederson, 1949-51 Pat Rabold, 1984, 1986-88 Joe Ramunno, 1981-84 Paul Roach, 1987-90 (coach)

Grant Salisbury, 1986-88 Mike Schenbeck, 1985-88 Steve Scifres, 1993-96 Milward Simpson, 1917-21 Mark Smolinski, 1958-60 Ken Sturman, 1937-39 Eddie Talboom, 1948-50 Galand Thaxton, 1984-87 Paul Toscano, 1965-67

Jim Walden, 1958-59 Vic Washington, 1965-67 John Watts, 1954-56 Cory Wedel, 1994-97 Jack Weil, 1980-83 Randy Welniak, 1985-88 Tom Wilkinson, 1964-65

Johnny Winterholler, 1936-39 Bowden Wyatt, 1947-52 (coach) Ryan Yarborough, 1990-93 Larry Zowada, 1955-57

1950 Gator Bowl Championship Team

1956 Team 1959 Team

1966 Team 1967 Sugar Bowl Team

1976 Fiesta Bowl Team 1987 WAC Champion Team 1988 WAC Champion Team

GOLF (MEN'S) David Hearn, 1998-2001

David McCleave, 1989-92 GOLF (WOMEN'S)

Jordan Lintz, 1997-2000

RODEO

Joseph W. Alexander, 1968-69 Jimmi Jo Martin Ripsam, 1988-90 Frank Shepperson, 1961-64 1961 Rodeo Team 1991 Cowgirl Rodeo Team



BASEBALL

C. Keith Bloom, 1947-50 Greg Brock, 1976-79 Glenn R. "Bud" Daniel, 1951-71 (coach) Bill Ewing, 1974-76 Art Howe, 1967-69 Jeff Huson, 1984-85 Bob Jingling, 1952-55 John J. Kosich, 1946-49 Mack Peyton, 1947-49 Milward L. Simpson, 1917-21 Tom Wilkinson, 1964-65 Johnny Winterholler, 1936-39 1956 Baseball Team

BASKETBALL (MEN'S)

Marcus Bailey, 1999-2003 C. Keith Bloom, 1947-50 Charles W. "Tub" Bradley, 1979-81 Jim Brandenburg, 1978-87 (coach) Joe Capua, 1954-56 Leon Clark, 1963-66 Josh Davis, 1999-2002 Fennis Dembo, 1985-88 Sean Dent, 1984, 1986-88 Stan Dodds, 1968- 70 Brandon Ewing, 2006-09 Bill Garnett, 1979-82 Curt Gowdy, 1940-42 Harry Hall, 1966-69 Mike Jackson, 1980-83 Milo Komenich, 1940-43 Eric Leckner, 1985-88 Larry Nance Jr., 2012-15 Mack Peyton, 1947-49 John Pilch, 1947-49 George "Moe" Radovich, 1950-52 Theo Ratliff, 1992-95 Flynn Robinson, 1963-65 Kenny Sailors, 1941-46 Everett Shelton, 1939-59 (coach) Dick Sherman, 1940-43 Milward Simpson, 1917-21 Reginald Slater, 1989-92 Bill Strannigan, 1941-42 Jim Weir, 1941-43, 1946 Tony Windis, 1957-59 Johnny Winterholler, 1936-39 Les Witte, 1931-34 Willard Witte, 1930-39 1933-34 Helms Foundation National Championship Team 1943 NCAA Championship Team 1966-67 Team 1968-69 Team

1980-81 WAC Championship Team 1986-87 "Sweet 16" Team BASKETBALL (WOMEN'S)

RECORDS & HISTO

Carrie Bacon, 1999-2001, 2002-03 Amy Burnett, 1992-95 Jesseca Cross, 1994-97 Michelle Hoppes Daum, 1984-87 Ashley Elliott, 2002-05 Christine Fairless, 1986-89 Chad Lavin, 1986-98 (coach) Margie Hunt McDonald, 1975-83 (coach) Courtney Stapp Pool, 1995-98 Audrey Vandiver, 2007-11 Hanna Zavecz, 2005-08 1978-79 Cowgirl Basketball Team 2007 Cowgirl Basketball Team

SKIING

Staale Engen, 1971-74 Stig Hallingbye, 1974-77 Steinar Hybertsen, 1973-75 Geir Kvernmo, 1977-80 Jay Martin, 1965-67 Ann Melander, 1984-85 Rebecca Simning Eriksson, 1979-81, 1984-85 Ouentin Skinner, 1971-80 (coach) Stacy Ward Straley, 1979-84 1968 National Championship Team 1985 National Championship Team

SWIMMING & DIVING

Norma Hughes, 1990-92, 1994 Mark S. Miller, 1985-88 Lynn Stetson, 1980-83 Scott Usher, 2002-05 Andy Welsh, 1981-85

TRACK & FIELD

Andrea Everett Blocher, 1982-83 Ryan Butler, 1995-96 Paul Carlin, 1951-53 Jesseca Cross, 1994-97 Mickey Dunn, 1949-51 Staale Engen, 1971-74 Jessica Fox, 2003-05 Karen Sanford Gall, 1979-82 Tom Garrison, 1987-91 Jason Gervais, 1999-2001 Brenda Graham Gray, 1980-84 Quincy Howe, 1999-2002 Wayne Jensen, 1969-71 Erin Kirby, 2011-15 Geir Kvernmo, 1977-80 Wesley Maiyo, 1974-75 Kevin Mannon, 1998-99 Patricia Miller Davis, 1980, 1982 Jay Novacek, 1982-84 Joseph Nzau, 1977-82 Duane Schopp, 1984-97 (coach) Shauna Smith, 2002-03 Kathy Van Heule Romsa, 1983-85 John Wodny, 1986-90

VOLLEYBALL

Darcy Cudaback White, 1986-89 Mike English, 1986-90, 1992-93 (coach) Erin Kirby, 2011-15 Christine Lull Terjeson, 1985-89 Ronda Munger, 1984-87 Mary Shea, 1980-83

WRESTLING

Reese Andy, 1994-96 Dick Ballinger, 1958-60 Joe Dowler, 1973-87 (coach) Jerry Frude, 1959-62 Wes Gasner, 1983-84 Mike Hamel, 1983-86 Everett Lantz, 1937-65 (coach) Bob Mason, 1949-51 Don Miller, 1965-68 Dave Myers, 1989-92 Ray Sanchez, 1967-68 Steven Suder, 1975-79 (athlete) and 1989-2008 (coach) 1984-85 Team 1985-86 Team

ADMINISTRATION

Jack Aggers, 1958-84 Elsie Jo Bonger, 1962-78 John Corbett, 1915-1939 LeRoy "Gabe" Gabriel, 1958-99 Wiles Hallock, 1949-60 Dr. George "Duke" Humphrey, 1945-64 Jean Jackson Glenn J. "Red" Jacoby, 1946-73 Mary Johnson Kevin M. McKinney Bill Young, 1960-81

SPECIAL CATEGORY

Larry Birleffi Ken Cook Dr. Robert Curnow Dennis Dreher **Bob Hammond** Dr. David Kieffer Curtis & Marian Rochelle Al and Pete Simpson Dave Walsh

MOUNTAIN WEST



MOUNTAIN WEST

This is the Mountain West

From its inception in 1999, the Mountain West has been committed to excellence in intercollegiate athletics, while promoting the academic missions of its member institutions. Progressive in its approach, the MW continues to cultivate opportunities for student-athletes to compete at the highest level while fostering academic achievement and sportsmanship. Now in its 25th year, the MW has been assertive in its involvement with the NCAA governance structure and has taken a leadership role in the overall administration of intercollegiate athletics.





History

The Mountain West was conceived on May 26, 1998, when the presidents of eight institutions — Air Force, BYU, Colorado State, New Mexico, San Diego State, UNLV, Utah and Wyoming - decided to form a new NCAA Division I-A intercollegiate athletic conference. The split from a former 16-team conference re-established continuity and stability among the membership within the new league and signaled the continuation of its tradition-rich, long-standing athletic rivalries. Three of the MW's eight original members have been conference rivals since the 1960s (New Mexico, Wyoming and Colorado State), while San Diego State (1978) and Air Force (1980) were longtime members as well. UNLV and TCU entered the fold in 1996 and the Rebels continued as one of the original eight institutions that formed the MW in 1999. TCU re-joined the group with its first year of competition in the Mountain West in 2005-06. With conference realignment sweeping the nation in recent years, the MW has been proactive in addressing membership changes. Boise State University joined the Mountain West in 2011-12, followed by Fresno State and the University of Nevada on July 1, 2012. Also on July 1, 2012, the University of Hawai'i became a football-only member of the Conference. On July 1, 2013, the Mountain West further expanded when San José State University and Utah State University joined the Conference, bringing to 11 the number of full-time member institutions and 12 football-playing members. On July 1, 2014, the Colorado College women's soccer program became the first non-football affiliate member of the Mountain West, expanding that sport to 12 Conference participants.

When the Mountain West officially began operations on July 1, 1999, the new league had in place a seven-year contract with ESPN, giving the broadcast entity exclusive national television rights to MW football and men's basketball, and three-year agreements to send the league's football champion to the Liberty Bowl and a second team to the Las Vegas Bowl. Commissioner Thompson also arranged a third bowl tie-in each of the first three seasons (1999 Motor City, 2000 Silicon Valley, 2001 New Orleans) before securing a four-year deal with the Emerald Bowl in San Francisco in 2002.

Entering the 2021 season, the MW has nine (9) postseason opportunities, including a spot in a New Year's Six Bowl (highest ranked non-autonomous 5 champion), six (6) primary bowl positions with the Jimmy Kimmel Los Angeles Bowl, Arizona Bowl, Famous Idaho Potato Bowl, New Mexico Bowl, SoFi Hawai'i Bowl and an ESPN Events-operated bowl, likely to be held in the Dallas-Fort Worth Metroplex - and two (2) secondary positions.

An innovator in the postseason bowl structure, the MW engineered many "firsts," as league teams have participated in seven inaugural bowl games (2000 Silicon Valley, 2001 New Orleans, 2002 San Francisco (Emerald), 2005 Poinsettia, 2006 New Mexico, 2015 Arizona, 2015 Cure), as well as placing the first non-automatic-qualifying FBS team into a BCS bowl game with Utah's appearance in the 2005 Tostitos Fiesta Bowl and into the College Football Playoff (CFP) with Boise State's selection to the 2014 Tostitos Fiesta Bowl.



Bret Gilliland
Deputy Commissioner



Javon HedlundAssociate Commissioner,
External Strategy



John Sullivan Associate Commissioner, Football

Mountein West Commissioner Glorie Neverez

Gloria Nevarez, a 25-year veteran of intercollegiate athletics, is the second Commissioner in the history of the Mountain West Conference.

Nevarez comes from the West Coast Conference (WCC), where she served as Commissioner since 2018. While at the WCC, Nevarez shaped nearly every facet of the internal and external operations of the WCC. She directed significant overhauls to the conference's branding, expanding the league's national television contracts, adding a long-term title sponsor for the men's and women's basketball tournaments, and launching groundbreaking social justice initiatives.



After an exhaustive and collaborative six-month review with WCC stakeholders, the brand, reflective of the mission and values of the WCC schools was refreshed with a new brand, identity. The WCC also embarked on a comprehensive rebranding initiative to bring consistency across all platforms. In her second full year on the job, Nevarez renegotiated the media rights agreement for the conference, resulting in unprecedented levels of national exposure for the league, including an updated eight-year agreement with ESPN and the addition of two national television partners in CBS Sports and Stadium. The exposure of WCC's men's basketball has nearly doubled from coast-to-coast.

The WCC became the first Division I conference to adopt a diversity hiring initiative with the groundbreaking "Russell Rule" adopted in July 2020. The "Russell Rule" required all WCC schools to include a member of a traditionally underrepresented community in the final candidate pool for every athletic director, senior administrator, head coach, and full-time assistant coaching search.

Nevarez currently serves on the NCAA's Division I Transformation Committee, the NIT Men's Basketball selection committee, the NCAA Division I Men's Basketball Oversight Committee, and the Board of Directors of USA Basketball, Women Leaders in College Athletics and is a member of the Knight Commission.

Before her commissioner role at the WCC, Nevarez had a successful stint as the Senior Associate Commissioner, Senior Woman Administrator at the Pac-12 Conference. In her role at the Pac-12, Nevarez oversaw all conference sports and championships except football. She also served as the conference liaison for men's basketball and tournament director of the men's basketball tournament in Las Vegas. Nevarez led all-star teams to China and Australia and brought conference teams to China for the first-ever NCAA regular season game. During her tenure at the Pac-12, Nevarez was instrumental in league expansion, the relocation and success of both the men's and women's basketball tournaments, the creation and operation of the Pac-12 Networks, the development of international initiatives, and advanced the conference's sustainability efforts.

Prior to joining the Pac-10 staff, Nevarez served as Senior Associate Athletic Director at the University of Oklahoma. Her responsibilities were wide-ranging, including sport administration duties and overseeing the department's strength and conditioning, marketing, and human resources units. She also served as the sport administrator for men's and women's basketball, men's and women's cross country, soccer, men's and women's track and field, softball, and women's rowing. Nevarez served Oklahoma as the senior woman administrator and oversaw the Student-Athlete Advisory Committee, the department's Staff Council, Title IX compliance, and worked with the fundraising group, the Sooner Stilettos.

Before her time at Oklahoma, Nevarez spent five years working in compliance at the WCC, joining the conference in January 2002. During her first stint at the WCC, her primary emphasis was to direct the conference's compliance efforts. In that role, she was involved in education efforts at all member institutions and the league office. She assisted the schools with their certification efforts, violations, waivers, and rule interpretations.

Prior to the WCC, Nevarez was at the University of California, where she served in multiple roles. She was the lone compliance officer and served as an executive officer for the department and its 29 intercollegiate athletics teams. She conducted NCAA and Pac-10 rules education workshops for student-athletes, coaches, and department staff on an annual basis. Nevarez was also involved with legal matters involving the department, including lawsuits, serving as the department's campus liaison. She was responsible for processing all departmental contracts, including game contracts, and served as the department's campus contact for all athletic-related contracts. Her efforts at Cal went beyond the legal realm as she served as co-coordinator of the team that conceived and ran the first Cy-Bear auction, the first time a collegiate entity had partnered with an online group — Yahoo! — to host an online auction, raising more than \$180,000.

Nevarez began her athletics administrative career at San José State University, where she was the first full-time Director of Compliance in school history and developed and implemented an NCAA compliance program

A graduate of the NCAA Fellows Program and the NACWAA Executive Institute, Nevarez completed five years as an adjunct faculty member at the University of San Francisco's Sport Management Master's program, teaching sports law.

Nevarez received her Juris Doctorate from the University of California. A four-year scholarship athlete and letter-winner in basketball at the University of Massachusetts, she graduated cum laude from UMass. While a student, Nevarez served on the La Raza Law Journal and was a co-founder of the Boalt Hall Sport and Entertainment Law Society. She served on the board of advisors for the UMass sports management department, a division of the Isenberg School of Business.

A native of Santa Clara, California, Nevarez is married to fellow Berkeley Law graduate Richard Young.

OUNTAIN WEST

WYOMING ALL-GONFERENCE PLAYERS

Mountain States Athletic Conference

(Skyline Conference)

1938

John Winterholler HB

1939 None

1940

1941 Al Lokanc. G

1942 None

1943 (No official league play due to World War II)

1944 (Unofficial league play only) None

1945 (Unofficial league play only) None

1946

Jim Clayton, T Henry Kolasinski, HB

1947 Larry Martoglio, G

1948 Eddie Talboom, HB

1949

Charles Peterson, T Fred Taucher, C Eddie Talboom, HB Walker "Sonny" Jones, FB

1950

Dick Campbell, LB Tom Drost, DE C. T. Hewgley, T Dewey McConnell, WR Selmer Pederson, S Doug Reeves, C Marlin Smith, G Marvin Strauch, DT John Townsend, DL Eddie Talboom, HB

1951

Dewey McConnell, WR Jim Martin, T Selmer Pederson, DB Doug Reeves, C Bob Schildgen, DT

1952

Bill Hileman, LB Ted Layman, DE Chuck Spaulding, HB

1953

Dale Haupt, G Wimp Hewgley, T Joe Mastrogiovanni, HB

1954

Clarence "Bugs" Carter, WR Ray Lutterman, T

1955

Clarence "Bugs" Carter, WR Joe Mastrogiovanni, QB

1956

Jim Crawford, HB Buster Elder, WR John Watts, FB Larry Zowada, QB

1957 (first official All-Skyline team) Wimp Hewgley, End

1958 None

1959

Len Kuczewski, G Jim Walden, QB

1960

Marty Hamilton, E Jerry Hill, HB Chuck Lamson, QB Mark Smolinski, FB

1961

First Team: Chuck Lamson, OB Mike Walker, HB Bob Bisacre, FB Second Team: Chuck Schmitt, E Dan Grego, T

Howard Colling, T Daryl Matthews, G Honorable Mention: Bob Knight, E Lonnie Dunn, E Kevin Ward, E Bill Levine, G Stan Popeck, C Vince Zimmer, C Dick Williams, C

Western Athletic Conference

1962

Glen Hopkins, T Joe Vitale, G

1963

Mack Balls, E Don Quinn, T Bill Levine, G

1964

Darryl Alleman, E Herm Memmelaar, T Bill Levine, G

1965

Jerry Durling, G Jim Kiick, HB

1966

Jerry Marion, E Mike LaHood, T Dave Rupp, G Jim Kiick, TB Jerry DePoyster, K Tom Frazier, E Ron Billingsley, T Jerry Durling, Dick Speights, HB Vic Washington, HB

1967

Mike LaHood, T Paul Toscano, QB Jim Kiick, TB Gene Huey, FL Jerry DePoyster, K Tim Gottberg, E Mike Dirks, Jim House, LB Vic Washington, HB Dick Speights, HB

1968

Tommy Tucker, G Byra Kite, T Bob Jacobs, K Larry Nels, T Jim House, LB Gene Huey, HB

1969

Tommy Tucker, G Al Zerfoss, T Bob Jacobs, K Brent Engleright, LB Larry Nels T Rich Trautwein, T

1970

Tom Gorman, LB

1971

Scott Freeman, FL Nick Bebout, T Don Meadows, G

1972 Fritz Turner, CB

1973

Al Duyn, S Frank Erzinger, LB

1974 None

1975

Dennis Baker, T Aaron Kyle, S Lawrence Gaines, FB

1976

Dennis Baker, T Walter Howard, TE Paul Nunu, LB Ray Stawowy, T Kevin McClain, S

1977

Ken Fantetti, LB Walter Howard, TE Dennis Baker, T Myron Hardeman, RB

1978

414

Johnny Miller, T Greg Chytka, C Myron Hardeman, RB

Dan Christopulos, K Don Clayton, P Ken Fantetti, LB Michael Dennis, S

1979

Dan Pittman, WR Mike Shaft, OG Chuck Bradford, NG Jerry Eure, DB Mike Smith, P

1980

Guy Frazier, DE Chuck Bradford, NG John Salley, CB Mandel Robinson, RB Gregg Taylor, C

1981

Jim Eliopulos, LB Darnell Clash, SPEC Walter Goffigan, RB James Williams, TE Joe DiGiorgio, OC Gary Crum, OL

1982 Joe DiGiorgio, OL

1983 Walter Goffigan, RB Joe Ramunno, OG

Jack Weil, P 1984

Joe Ramunno, OL Jay Novacek, TE Pete Benedetti, DB Rick Donnelly, P Dave Evans, RB Kevin Lowe RR Paul Chytka, DL

1985

1986 Galand Thaxton, LB

1987 Anthony Sargent, WR Bill Hoffman, TE Tony Kapushion, OT Gerald Abraham, RB Jeff Knapton, DT Galand Thaxton, LB Tom Kilpatrick, P

1988 Grant Salisbury, C Randy Welniak, QB Dabby Dawson, RB Pat Rabold, DT Mitch Donahue, DE David Edeen, DE Mike Schenbeck, LB Eric Coleman, CB

1989

Mitch Donahue, DE

1990

Mitch Donahue, DE Tyrone Fittje, OG Paul Wallace, CB

1991 Robert Rivers, RS

1992 Ryan Yarborough, WR Prentice Rhone, RS

1993

Mike Jones, TE Kurt Whitehead, DE Ryan Yarborough, WR

1994

Ryan Christopherson, RB Brian Gragert, P Marcus Harris, WR

1995

Joe Cummings, DE Brian Gragert, P Marcus Harris, WR Steve Scifres, OL Cory Wedel, K

1996

Marcus Harris, WR Steve Scifres, OT Jim Talich, LB Lee Vaughn, DB Josh Wallwork, QB Cory Wedel, PK

1997 Jay Korth, C

Stuart Hanson, DT/DE Je`Ney Jackson, CB

Brian Lee, FS Cory Wedel, PK

1998

Marques Brigham, RB Julian Hooker, TE Wendell Montgomery, WR Al Rich, FS

Mountain West Conference

1999 First Team Offense: WR Wendell Montgomery Second Team Offense: OL Dan Delcorio First Team Defense: LB Patrick Chukwurah DB Matt Lehning

2000 First Team Defense: DL Patrick Chukwurah Second Team Offense OL Adam Goldberg Honorable Mention: PK Aaron Elling DB Lamar James WR Ryan McGuffey LB Kwabena Peprah QB Jay Stoner

2001 First Team Offense: WR Ryan McGuffey OL Adam Goldberg Second Team Offense: QB Casey Bramlet PK Jarvis Wallum Second Team Defense: LB Leo Caires
Honorable Mention: WR Malcom Floyd DB Eric Lee

DB Guy Tuell 2002 First Team Offense: OT Adam Goldberg Honorable Mention: WR-PR/KR Jovon Bouknight QB Casey Bramlet P Luke Donovan DB Jacque Finn C Trenton Franz LB Tyler Gottschalk WR-PR/KR Scottie Vines DB Nate Young

2003 econd Team Defense: DL Brandon Casavan Honorable Mention: WR/KR Jovon Bouknight QB Casey Bramlet DB Chris Dixon WR Malcom Floyd C Trenton Franz LB Tyler Gottschalk WR Ryan McGuffey OL Issac Morales TE Aaron Robbins PK Deric Yaussi

2004 First Team Offense: C Trenton Franz PK Deric Yaussi PR/KR Hoost Marsh First Team Defense: DL Zach Morris Second Team Offense TE John Wadkowski PR/KR Jovon Bouknight Second Team Defense: DL Dusty Hoffschneider P Adam Brooks DB Derrick Martin Honorable Mention: QB Corey Bramlet WR Jovon Bouknight OL Chase Johnson DB John Wendling

2005

First Team Offense: WR Jovon Bouknight Second Team Offense: PR/KR Jovon Bouknight econd Team Defense: DL Dusty Hoffschneider Honorable Mention: LB Ward Dobbs DL John Flora OL Chase Johnson

OL Jason Karcher DB Derrick Martin DB Ron Rockett DB John Wendling

2006

OT Chase Johnson First Team Defense: SS John Wendling Second Team Offense: TE Wade Betschart C Jason Karcher Second Team Defense: LB Ward Dobbs DE Corey Mace Honorable Mention: WR Michael Ford FS Dorsey Golston DE Aaron Robbins CB Julius Stinson

First Team Offense:

2007 First Team Defense: CB Julius Stinson Second Team Offense: TE Wade Betschart Second Team Defense: DT John Fletcher Honorable Mention: LB Ward Dobbs OT Kyle Howard DE Mitch Unrein P Billy Vinnedge

2008 First Team Offense: RB Devin Moore First Team Defense: LB Ward Dobbs Second Team Defense:
DT John Fletcher Honorable Mention: C Tim Bond OG Kyle Howard FS Chris Prosinski

DE Mitch Unrein 2009 First Team Defense: DT John Fletcher Second Team Defense: LB Brian Hendricks FS Chris Prosinski Honorable Mention: WR David Leonard P Austin McCoy DE Mitch Unrein

2010 Second Team Defense: DE Josh Biezuns FS Chris Prosinski Honorable Mention: RB Alvester Alexander C Nick Carlson CB Tashaun Gipson LB Brian Hendricks DE Gabe Knapton P Austin McCoy

2011 Second Team Defense: DE Josh Biezuns S Tashaun Gipson LB Brian Hendricks DE Gabe Knapton S Luke Ruff Honorable Mention: CB Blair Burns Second Team Offense: G/C Nick Carlson T Clayton Kirven WR Chris McNeil Honorable Mention: G Tyler Strong

2012 First Team Offense: C Nick Carlson Second Team Offense: WR Chris McNeill First Team Defense: DT Mike Purcell Honorable Mention: QB Brett Smith WR Robert Herron LB Ghaali Muhammad P Tim Gleeson

2013 First Team Defense: DE Eddie Yarbrough Second Team Defense: FS Marqueston Huff Honorable Mention: OB Brett Smith

WR Robert Herron LB Jordan Stanton

2014

First Team Defense: DE Eddie Yarbrough Honorable Mention: **OG** Chase Roullier

2015 Second Team Defense: DE Eddie Yarbrough S Andrew Wingard Second Team Offense: RB Brian Hill OG Chase Roullier

2016

First Team Offense: **RB Brian Hill** TE Jacob Hollister C Chase Roullier Second Team Offense: QB Josh Allen WR Tanner Gentry PR/KR D.J. May First Team Defense: S Andrew Wingard Honorable Mention: LB Lucas Wacha

2017 Honorable Mention Team Offense: QB Josh Allen KR Tyler Hall First Team Defense: DT Youhanna Ghaifan DE Carl Granderson S Andrew Wingard Second Team Defense: CB Rico Gafford LB Logan Wilson

2018 First Team Offense: RB Nico Evans First Team Defense: S Andrew Wingard First Team Specialist: K Cooper Rothe (ST POY) Second Team Defense: DE Carl Granderson Honorable Mention: LB Logan Wilson DB Tyler Hall

2019 First Team Defense: S Alijah Halliburton LB Logan Wilson First Team Offense: RB Xazavian Valladay Second Team Offense: C Keegan Cryder Second Team Special Teams: PR Austin Conway Honorable Mention: CB Tyler Hall OG Logan Harris LB Cassh Maluia

2020 First Team Offense: RB Xazavian Valladay C Keegan Cryder First Team Defense: LB Chad Muma Second Team Specialist: K John Hoyland Honorable Mention: S Esaias Gandy OG Logan Harris WR Isaiah Neyor

2021 First Team Defense: LB Chad Muma Second Team Defense: CB C.J. Coldon Second Team Offense: C Keegan Cryder WR Isaiah Neyor RB Xazavian Valladay Honorable Mention: DE Garrett Crall OG Logan Harris NT Cole Godbout

2021

First Team Defense: Easton Gibbs, LB Second Team Special Teams: John H<mark>o</mark>yland, K Honorable Mention: DeVonne Harris, DE Andrew Peasley, QB Clayton Stewart, P Cam Stone CB Treyton Welch, TE

Ed Froehlich, B 1967 George Mills, G 1971 Conrad Dobler, DT Forrest Franklin, TB 1972 Steve Cockreham, QB Carl Christensen, OG 1973 Steve Cockreham, OB John Dunn, TE 1974 John Dunn, TE Mike Lopiccolo, OL 1975 Mike Cousins OI Joe Marion, LB 1976 Dan Christopulos, K Mike Cousins, OL Mike Rafferty, DB **1977** Mike Rafferty, DB

Western Athletic

Conference

1962 Dan Kadel, E

John Dowler F

John Dowler, E

Bob Dinaes, E

Ed Froehlich, B

Pierre Desjardins, T Bob Klaver, T

Dan Kadel, E Dale Nash, G

1963

1964

1965

1966

John Orkish, OL Rob Yelland, DL 1982 Bob Gustafson, OL

Dan Christopulos, K

Dan Christopulos, K

Saunders Montague, DB

Mitch Kunce, OL

Jay Schaake, DB Rob Yelland, DL

Rob Yelland DI

1978

1979

1980

1983

Dave Gosnell, QB Bob Gustafson, OL Joe Ramunno, OL

1984 Paul Chytka, DL Dave Evans, RB Dave Gosnell, QB

Bob Gustafson, OL 1985 Pat Arndt, OL Marty Eliopulos, LB

1986Pat Arndt, OL Marty Eliopulos, LB Randy Welniak, QB Greg Worker, K

1987 Pat Arndt, OL Mike Hill, DB

1988 John Brasee, TE Randy Welniak, QB

1989 Tom Corontzos, QB Pete Gosar, LB Vaughn Henderson, LB Jim Scifres, OL

1990 Tom Corontzos, QB Pete Gosar, LB Jim Scifres, OL P.J. Wells, DB

1991 Ryan Christopherson, RB Tom Corontzos, QB Jarrod Heidemann, OL Rodd Merchant, LB Gregg Peters, DL

Jeff Pinnick, OL Quentin Skinner, OL

1992

Ryan Christopherson, RB Jeremy Gilstrap, TE Jarrod Heidemann, OL Jeff Pinnick, OL

1993

Ryan Christopherson, RB Joe Cummings, LB Jeremy Gilstrap, TE Brian Gragert, P Jarrod Heidemann, OL Michael Jones, TE Waymon Levingston, WR Jeff Pinnick, OL

1994 Ryan Christopherson, RB Joe Cummings, DE Jeremy Gilstrap, TE Jay Korth, OL Jeff Pinnick, C Cory Wedel, PK

1995 Joe Cummings, DE Jeremy Gilstrap, TE Shane Glasser, OG

Jay Korth, OG Brian Lee, SS Erek Noland, SS Kelley Pratt, QB Cory Wedel, K

1996 Brian Brown, LB Jason Dreessen, DL Shane Glasser, OL Jay Korth, OL Brian Lee, FS Kelley Pratt, QB Jim Talich, LB Cory Wedel, PK

1997 Brian Brown, LB Jason Dreessen, DL Trent Gamble, SS Shane Glasser, OL Jay Korth, C Brian Lee, FS Jim Talich, LB

Cory Wedel, PK 1998 Brian Brown, LB Jason Dreessen, DL Aaron Elling, K Aaron Frude, RB Trent Gamble SS Zach Keiter, LB Matt Klotz, LB Jay Stoner, QB Darth Tesinsky, FB

Mountain West Conference

1999 Brandon Casavan, DT Trifon Demos, OT Jason Dreessen, NG Aaron Elling, K Aaron Frude, RB Trent Gamble, SFY Justin Hopkin, SFY Eddie Johnson, SFY Matt Klotz, LB Al Rich, SFY Jay Stoner, QB Darth Tesinsky, FB John Wilson, LB

2000 Casey Adams, DE Casey Bramlet, QB Ryan Calahan, CB Andrew Deselms, S Aaron Elling, K Jacque Finn, S Aaron Frude, RB Tim Glynn, DE Eric Haley, TE Matt Klotz, LB Pete Merrill, S Dustin Ralph, WR Al Rich, S Mark Sheller, S Jay Stoner, QB Darth Tesinsky, FB Michael Wahlstrom, P

John Wilson, LB 2001 Casey Adams, DE* Casey Bramlet, QB* Ryan Calahan, CB

Tom Waring, P

Andrew Deselms, S* Luke Donavan, P Jacque Finn, S* Trenton Franz, OC Tim Glynn, DE* Mike Irvin, OG Matt Klotz, LB* Pete Merrill, S⁴ Josh Rollins, DE John Wilson, LB**

2002

Casey Adams, DT** Casey Bramlet, QB** Ryan Calahan, CB** C.R. Davis, RB Andrew Deselms, S** Luke Donovan, P Jacque Finn, S** Trenton Franz OC* Michael Irvin, OG* Scott Parker, K J.J. Raterink, QB Josh Rollins, DE* Jeff Tatnall, LB John Wilson, LB***

2003 Casey Adams, DT*** Casey Bramlet, QB*** C.R. Davis, RB* Luke Donovan, P* Jacaue Finn, S* John Flora, DL Trenton Franz, C** Michael Groover, DE Jake Mayes, DL Scott Parker, K* Jeff Tatnall, LB* J.J. Raterink, QB* John Wendling, S

2004 Corey Bramlet, QB Adam Brooks, P Luke Chase, LB Sean Claffey, LB Cameron Clark, SS C.R. Davis, RB Trenton Franz, C*** Mike Groover, DT* Tyler Holden, WR Jake Mayes, NG LL Raterink OB Jeff Tatnall, LB* John Wadkowski, TE John Wendling, S*

2005 Corey Bramlet, QB* Adam Brooks, P* Luke Chase, LB* Sean Claffey, LB* Cameron Clark, SS* Jacob Doss, QB Mike Groover, DT**
Brandon Haugen, LB
Tyler Holden, WR* Scott Koch, TE Jake Mayes, NG* Michael Medina, CB Scott Parker, K Michael Ray, SS Marcial Rosales, S/LB Mark Schwarz, OL Drew Severn, C Chris Sundberg, TE Jeff Tatnall, LB*** John Wendling, S**

2006 Russ Arnold, OG Luke Chase, LB** Sean Claffey, LB** Jacob Doss, QB* Jake Edmunds, LB Aric Goodman, K Mike Groover, DT*** Brandon Haugen, LB* Tyler Holden, WR** Weston Johnson, LB Weston Johnson, LB Jake Mayes, NG** Michael Medina, CB* Michael Ray, SS* Marcial Rosales, S/LB* Jesson Salyards, TE Chris Sundberg, TE* Billy Vinnedge, P John Wendling, S*** 2007

Russ Arnold, OG3 Luke Chase, LB*** Sean Claffey, LB*** Jake Edmunds, LB* Brandon Haugen, SLB** Weston Johnson, LB* Michael Medina, CB** Michael Ray, SS**

Jesson Salyards, TE* Sam Sterner, OG Alex Toney, SS Billy Vinnedge, K/P*

2008

MOUNTAIN WEST

WYOMING AGADEMIG ALL-GONFERENGE PLAYERS

Russ Arnold, OG** Dax Crum, QB Ward Dobbs, LB Jake Edmunds, LB** Joe Evers, TE Kyle Howard, OG Weston Johnson, LB** Clayton Kirven, OT Nick Landess, K Chris Prosinski, FS Michael Ray, SS** Jesson Salyards, TE** Jake Scott, K Alex Stover, DT Chris Sundberg, TE**

2009 Russ Arnold, OG*** Nick Carlson, OG Austyn Carta-Samuels, QB Weston Johnson, LB*** Clayton Kirven, OT* Chris Prosinski, FS* Luke Ruff, CB Jesson Salyards, TE*** Jake Scott, K³ Alex Stover, DT*
Karsten Sween, QB
Alex Toney, LB*

2010 Austyn Carta-Samuels, QB* Dax Crum, QB* Clayton Kirven, OT** Chris Prosinski, FS** Luke Ruff, CB* Greg Saydjari, DE Oliver Schober, LB Alex Toney, LB*

2011 Alex Borgs, LB Nick Carlson, C/G* Clayton Kirven, T*** Keenan Montgomery, WR Luke Ruff, S** Dominic Rufran, WR Daniel Sullivan, K

2012 Alex Borgs, LB* Nick Carlson, OC** Jake Jones, OG Justin Martin, PK Keenan Montgomery, WR*
Mark Nzeocha, S
Luke Ruff, S***
Oliver Schober, LB* Jason Thompson, QB Austin Traphagan, OT Stuart Williams, PK

2013 Justin Bernthaler, DT/DE Justin Bernthaler, DT/DE Alex Borgs, LB** Spencer Bruce, TE/H-Back Jake Jones, OG* Rafe Kiely, C J.D. Krill, TE/H-Back Nathan Leddige, OT Xavier Lewis, SS Navier Lewis, SS Patrick Mertens, NT/DT Keenan Montgomery, WR** Eric Nzeocha, WR Chase Roullier, OG Sam Stratton, WR/Holder Brendan Turelli, LS Stuart Williams, PK*

2014 Jacob English, C Dalton Fields, DT Jake Jones, OG ** Rafe Kiely, C * J.D. Krill, TE * Xavier Lewis, FS *
Partrick Mertens, DT/NT *
Keenan Montgomery, WR ***
Oscar Nevermann, LB
Eric Nzeocha, TE * Mark Nzeocha, LB *
Chase Roullier, OG * Sam Stratton, QB/Holder * Austin Traphagan, OT * Drew Van Maanen, FB Stuart Williams, PK **

2015 Luis Bach, LB Cameron Coffman, QB Jacob English, DT * Dalton Fields, DT * Carl Granderson, DE

Josh Harshman, TE Tim Kamana, LB Rafe Kiely, C **
Anthony Makransky, CB
Tayton Montgomery, WR
Eric Nzeocha, LB **
Kellen Overstreet, RB Adam Pilapil, FS Chase Roullier, OG ** Nick Smith, QB Drew Van Maanen, FB * Zach Wallace, OT Aaron Young, QB

2016 Nico Evans, RB* Dalton Fields, DT* Austin Fort, TE Youhanna Ghaifan, DT Josiah Hall DF Tyler Hall, CB Alijah Halliburton, S Josh Harshman, TE* Taniela Lolohea, DE Eric Nzeocha, LB** John Okwoli, WR Adam Pilapil, LB* Cooper Rothe, K Chase Roullier, C Gavin Rush, G Nick Szpor, QB Drew Van Maanen, FB* Zach Wallace, OT

Logan Wilson, LB 2017 Nico Evans RB** Dalton Fields, DT** Esaias Gandy, S Youhanna Ghaifan, DT * Josiah Hall, DE * Logan Harris, OL Josh Harshman, TE** Jahmari Moore, LB Adam Pilapil, LB**
Cooper Rothe, K* Pahl Schwab, OT Nicholas Smith, QB* Nick Szpor, QB* Drew Van Maanen, FB** Sidney Washington, CB Logan Wilson, LB* Andrew Wingard, S

2018 Jevon Bigelow, RB Keegan Cryder, OL Ayden Eberhardt, WR Nico Evans, RB *** Youhanna Ghaifan, DT ** Josiah Hall, DE ** Jesse Hooper, LS * Jahmari Moore, FB * Chad Muma, LB Adam Pilapil, LB *** Cooper Rothe, K ** Pahl Schwab, OL ** Jared Scott, WR Nick Smith, QB ** Nick Szpor, H Zach Thatcher, OL Tyler Vander Waal, QB Sidney Washington, CB ** Logan Wilson, LB ** Andrew Wingard, S ** Ben Wisdorf, LB Tim Zaleski, P

2019 Patrick Arnold OI Justis Borton, DL Brent Brenton, RB Jeff Burroughs, FB Claude Cole, DL Austin Conway, WR Frank Crum, OL Keegan Cryder, OL* Gavin Dunayski, OL Ayden Eberhardt, WR* Josiah Hall, DE *** Josh Harshman, TE*** Jesse Hooper, LS Tegan Liufau, DL Jackson Marcotte, TE Skyler Miller, FB Jahmari Moore, FB * Chad Muma, LB* John Okwoli, WR Cooper Rothe, K *** Nick Szpor, H *** Tyler Vander Waal, QB Jaylon Watson, FB Treyton Welch, TE Wyatt Wieland, WR Logan Wilson, LB Ben Wisdorf, LB*

2020 Alphonzo Andrews Jr. Blayne Baker Gavin Beerup Latrell Bible Brady Bohlinger Akili Bonner Justis Borton Jack Boyer Joseph Braasch **Brett Brenton*** Jeff Burroughs* Parker Christensen Claude Cole* Buck Coors Frank Crum* Keegan Cryder* Taylor Dodd Caleb Driskill Ayden Eberhardt** Tom Erwin Ralph Fawaz Maeson Gallegos Hank Gibbs Luke Glassock Keonte Glinton Blake Harrington Kohl Herbolsheimer Chance Hofer John Hoyland Devin Jennings Brennan Kutterer Teagan Liufau*
Jack Lookabaugh Marco Machado Jackson Marcotte Ryan Marquez Max Mazurie Nick Miles Skyler Miller* Jahmari Moore* Chad Muma* Jaylen Pate Will Pelissier Ray Rabou Gavin Rush Connor Shay Trey Smith Brent VanderVeen Zach Watts Treyton Welch*
Isaac White
Wyatt Wieland*

2021 Blayne Baker* Jordan Bertagnole Latrell Bible* Parker Christensen Caleb Cooley
Frank Crum**
Keegan Cryder* Caleb Driskill* Ayden Eberhardt*** Wyatt Ekeler Ralph Fawaz* Keonte Glinton John Hovland³ Gavin Meyer Chad Muma** Jaylen Pate* Will Pelissier* Trey Smith* Zach Watts* Treyton Welch* Isaac White* Wyatt Wieland**

2022 Wrook Brown Parker Christensen* Caleb Cooley Buck Coors Frank Crum Cole DeMarzo Ethan Drewes Wyatt Fkeler* Keonte Glinton**

John Michael Gyllenborg Deron Harrell John Hoyland* Marco Machado Jackson Marcotte* Rvan Marquez Gavin Meyer* Nick Miles Andrew Peasley Will Pelissier** Sam Scott Connor Shay Kevin Siogren Clayton Stewart Read Sunn Nick Talich Kolbey Taylor Jack Walsh Zach Watts* Treyton Welch***
Isaac White**
Wyatt Wieland***1

- four-time honoree ** - three-time honoree * - two-time honoree

UW ADMINISTRATION



UWADMINISTRATION

DR. EDWARD SEIDEL

University of Wyoming, President

Ed Seidel began service as the University of Wyoming's 28th president July 1, 2020. The distinguished scholar has led academic, research and innovation programs at multiple universities.

Before coming to UW, Seidel was the vice president for economic development and innovation for the University of Illinois System, building and supporting programs that engage university, public and private partners -- and strengthening the links among higher education, research and business to stimulate economic development across that state.

His long record of leadership experience includes more than three years as director of the National Center for Supercomputing Applications at the University of Illinois at Urbana-Champaign, where he was among the original co-principal investigators for Blue Waters, a federally funded project that brought one of the world's most powerful supercomputers to Urbana-Champaign.

Seidel spearheaded the creation of the Discovery Partners Institute and the Illinois Innovation Network, for which \$500 million was appropriated by the State of Illinois. He also oversaw the University of Illinois System's commercialization pipeline, including the Offices of Technology Management at Urbana-Champaign and Chicago, and the early-stage technology investment firm Illinois Ventures, which has catalyzed over \$1.7 billion in venture funding for companies.

Previously, he was the senior vice president for research and innovation for the Skolkovo Institute of Science and Technology in Moscow, Russia, in collaboration with the Massachusetts Institute of Technology. There, he was responsible for building research capacity, guiding the institute's strategic focus on innovation and entrepreneurship, establishing international partnerships, directing the development of 21st century research facilities and programs, and overseeing quality and compliance.

Before that, he directed the Office of Cyberinfrastructure and led the Directorate of Mathematical and Physical Sciences as National Science Foundation assistant director. The MPS Directorate possesses an annual budget of more than \$1.4 billion. Within the Directorate, he oversaw national programs in astronomy, chemistry, materials science, mathematical sciences and physics. The Office of Cyberinfrastructure is responsible for national programs supporting advanced computing environments, software, computer networking and their application for addressing complex problems in science and engineering. He led the launch of new programs in computational and data-intensive science and engineering and the NSF-wide Cyberinfrastructure Framework for 21st Century Science and Engineering. At NSF, he also led emerging activities on data, public access to publications, and catalyzed development of interdisciplinary research programs, including the development of grand challenge programs to attack complex problems in science and engineering.

Prior to joining NSF, he held senior appointments as Floating Point Systems Professor in Physics and Astronomy, and Computer Science at Louisiana State University, where he founded and directed the interdisciplinary Center for Computation and Technology, an interdisciplinary research and innovation center involving more than four dozen faculty across the entire university. He had an integral part in the \$50 million Louisiana Optical Network Initiative, connecting six research universities and two medical schools across the state of Louisiana

Seidel also directed the numerical relativity group at the Max Planck Institute for Gravitational Physics (Albert Einstein Institute) in Germany.

Seidel has played central roles in launching international and regional research consortiums in Europe and the U.S., including the EU Astrophysics Network and GridLab projects that collectively involved a dozen countries.



Dr. Edward Seidel

Seidel is a fellow of the American Physical Society and of the American Association for the Advancement of Science, and has earned a number of awards, including the 2006 IEEE Sidney Fernbach Award, the Association for Computing Machinery's 2001 Gordon Bell Prize, and the 1998 Heinz Billing Prize of the Max Planck Society for his work in research, and the 2018 Business Leadership Award of the America-Israel Chamber of Commerce for work in economic development.

Seidel has supervised dozens of graduate students and postdocs in physics, astronomy, computer science and other disciplines, and has published about 200 papers in professional journals. His work in general relativity and scientific computing is widely cited in scientific literature. His research has focused on Einstein's equations, applications to black holes and gravitational waves, and algorithms for high-performance computing.

Seidel received his Ph.D. in relativistic astrophysics from Yale University, earned a master's degree in physics at the University of Pennsylvania, and received a bachelor's degree in mathematics and physics from the College of William and Mary.

UW ADMINISTRATION TOM BURMAN

University of Wyoming, Director of Athletics



Tom Burman

UN ADMINISTRATION

MINISTRATIO



MARKET WITH STATES

Deputy Director of Athletics



Taylor Studies

Associate A.D. for Internal Ops./SWA



FAMA AGEBRAND

Assistant Director for Event Management & Game Operations



NIEK CORBIN

Director of Event Management and Game Operations



Same Passyan

Director of Development/ Donor Relations



CHUNER HORITHAN

Assistant Director of Equipment



Senior Associate A.D. for Development and Revenue Enhancement



MATTER CHARMAN

Assistant A.D. for Ticketing & Sales



Dद्रश्राद क्षामालका

Director for Athletic **Business Operations**



MUGE COUPLERMAN

Director of Sports Performance (Olympic Sports)



JAREN FRIEZ

Assistant Director of Graphic Design



Mबनारा रीक्सनका

Associate Athletic Trainer



Sam "Dieser" \square_{ROOTE}

Associate A.D. for Budget and Financial Management



िस्त्रमम्बर सिवण<u>्या</u>का

Assistant A.D. for Marketing & Branding



शिक्षमञ्जलस अञ्चलका

Office Associate, Senior



HIRETON? **HUNNINGHAM**

Financial Aid Coordinator



Fernando Carem-Villegas

Assistant Sports Performance Coach



AHEMEU SEHA

Director of Athletic Development



Tyson Drew

Associate A.D. Facility Operations and Event Management



JU Jornan

Assistant A.D. for Equipment Operations



CHARLIE BRAYMANL

Assistant Director of Creative Services



CHOPAUS DECHARISE

Assistant Sports Performance Coach (FB)



Kavin Corr

Director of Performance Dietetics - Football



DANA JORGENSIAN

Assistant Ticket Office Manager



<u> शिक्सकर शिरातनः</u>

Associate A.D. for Compliance



BILL MILLER



Assistant A.D. for Technology & Project Coordination



SCORT CHAMBERUM

Faculty Athletics Representative



Dawn Doareas

Assistant Director, Concessions



JACKIE HAWKS

Director of Graphic Design



Scort Knerr

Director of Sports Medicine



TRACY RICHARDSON

Associate A.D., Trademark & Licensing



DANKE TRACKE

Assistant A.D. for Audio-Visual Production & Digital



RAISTON COMPTON

Assistant CJC Director for Development & Premium Seating



Kayın Fakuri

Assistant Athletic Trainer



THERROY HERRAY

Assistant Athletic Trainer



AMBER LAYTON

Office Associate-Trademark & Licensing, Rodeo

MINISTRATIO



Kasae La Assistant Athletic Trainer



MANERS THATE Insurance Coordinator/Sport Medicine Office Manager



THE MARKOY Office Associate



Karen Marr Cowboy Joe Club Accountant



CARL MILLER Associate Head Sports Performance Coach (FB)



Goor Moon Assistant Athletic Trainer



DEPARTE MUTHING Academic Coordinator



ALLISON PISANO Office Associate Sr.



PAGE ROBINSON Director of Marketing



CHRIS PRASIDASI Director of Student Athlete Well-Being



GAVIN RUSH Asst. Sports Performance Coach



Rugganii Rugganii Director of Rodeo Operations & Marketing



Dayner Sengior **Equipment Coordinator**



Assistant Sports Performance Coach



Simmen Academic Coordinator



-140707033 Director of Performance



ARXITHE SYTHER Development Officer, Internal Ops.



JUAN SOM Development Coordinator, Cowboy Joe Club



Assistant Athletic Trainer



GJ. Swas Asst. Director of Dining Services



Art Toliursi Assistant Sports Performance Coach



ासमा VANDERVERN Academic Coordinator



137177 VANDEWATTE Director of Creative Video



COHN VICKERS Director of Concessions



HEATHER WARREN Assistant Director for Athletic Business Operations

UW ADMINISTRATION



W HAD BY WIND

Assistant Manager, Ticket Office



Assistant Athletic Trainer

ZACH WISNIEWSKI

UWADMINISTRATION

2023-24 UNIVERSITY OF WYOMING HEAD COACHES



Beand Beneauth

Men's & Women's Track & Field/Cross Country



Dave Dennish

Men's and Women's Swimming and Diving



GRAIG BOHL

Football



HIMATHIAR FARAL

Women's Basketball



MARK BRANGE

Wrestling



नुवार नुकारकार

Director of Men's



Kavause Prices

Women's Volleyball



Jase Luxora

Men's Basketball



Dean Grower

Women's Tennis



रीवनका निवक्षणका

Women's Golf



GOLLERN GORBIN

Women's Soccer

UNIVERSITY OF WYOMING ATHLETICS MISSION STATEMENT & GUIDING PRINCIPLES

MISSION STATEMENT

The University of Wyoming Department of Intercollegiate Athletics is committed to the development of tomorrow's leaders by creating an environment that promotes personal growth, academic and athletic excellence in a progressive, inclusive, and transparent manner. The Department of Intercollegiate Athletics will support the overall University of Wyoming mission, provide an outstanding fan experience, encourage community engagement, and serve as a source of pride for alumni, supporters, and the state of Wyoming.

CORE VALUES

Dedication to Student-Athletes

We will promote the well-being of student-athletes and provide opportunities for academic, athletic, and personal success. We will foster academic excellence, graduate student-athletes, support their development as citizens, and prepare them to be leaders.

Integrity

We will demonstrate integrity in all areas. We are dedicated to financial stability, rules compliance, diversity, and personal accountability.

Respect

We will celebrate a climate of mutual respect, inclusiveness, loyalty, and sportsmanship by recognizing contributions to our teams, our department, and the university.

Competitive Success

We will endeavor to be the very best when representing the University of Wyoming and our state. We are committed to providing the resources and personnel for our teams to achieve success.

Tradition

The legacy of the University of Wyoming athletics is proud and strong. We will honor our outstanding tradition.

Excellence

We believe in a spirit of comprehensive excellence. We will strive for excellence in all we do.